12782

12782 Japanese trade & industry.

SERVANTS OF INDIA SOCIETY'S LIBRARY, POONA 4

Cl. No.

Date of release for loan

Ac. No.

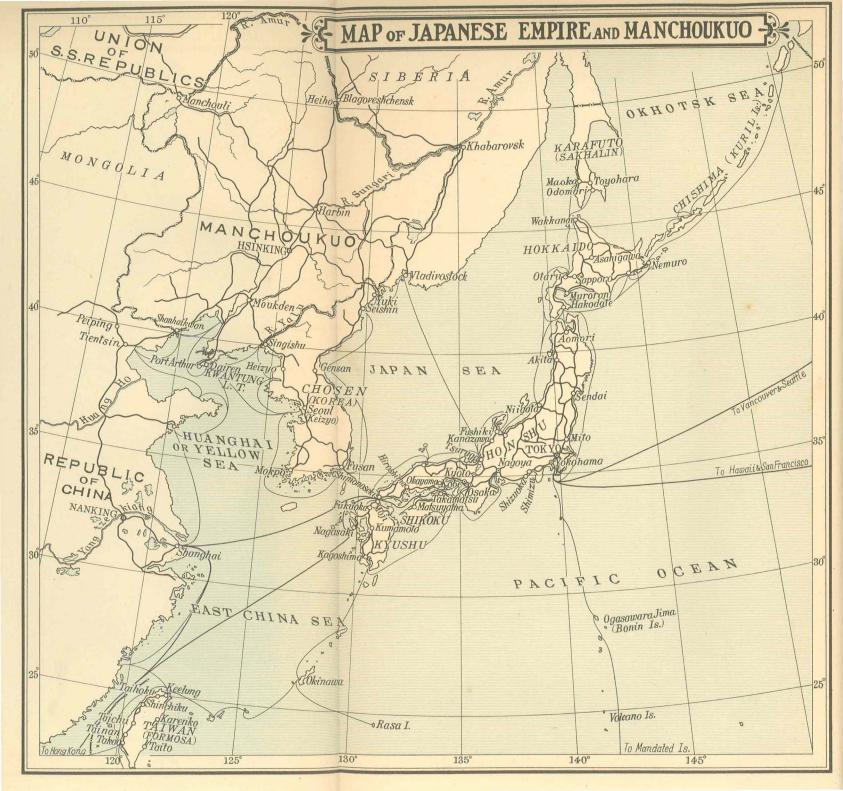
This book should be returned on or before the date last mentioned below.

An overdue charge of 5 naye Paise will be levied for each day the book is kept beyond this date.

L 4 DEC 1963

· Dhananjayarao Gadgil Library

JAPANESE TRADE AND INDUSTRY

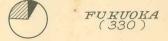


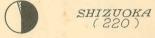


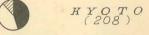
INDUSTRIAL PRODUCTION BY PREFECTURES (Unit; Million yen) O SAKA (1,382) TOKYO (1,124) HYOGO

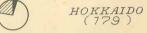


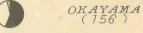


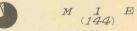


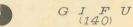












Metals and OtherManufactures

Metals and OtherManufactures

JAPANESE TRADE AND INDUSTRY

PRESENT AND FUTURE

BY

MITSUBISHI ECONOMIC RESEARCH BUREAU TOKYO

MACMILIAN AND CO., LIMITED ST. MARTIN'S STREET, LONDON 1936

COPYRIGHT, 1936 MITSUBISHI ECONOMIC RESEARCH BUREAU TORYO, JAPAN.

X9:54.42.N3 G6 12782

PRINTED IN JAPAN BY HOSOKAWA PRINTING CO., LTD., TOKYO

PREFACE

The Mitsubishi Economic Research Bureau was founded in April, 1932 by Baron Koyata Iwasaki, President of the Mitsubishi Goshi Kaisha, as an independent institution, succeeding to the Economic Research Department of the said company. The Bureau is conducted on strictly scientific lines, with the main object of investigating and interpreting economic problems in Japan and foreign countries. The results of its investigations are compiled in a number of periodical as well as special publications.

The following analysis of the expansion of Japanese trade and industry is a translation of a Japanese edition which appeared last December. The publication of the English version in May, 1936 has permitted the insertion of the newest statistical data which cover in most instances the whole of the year 1935.

The world is rapidly awakening to the great driving force inherent in the economic development of Japan. There is therefore good reason for the publication of this book, which endeavours to give an impartial explanation of the recent advance and of the present trend of economic conditions. Compensation for its great bulk will be found in the inclusion of a wealth of reliable data from official and private sources.

May 1st, 1936.

FOREWORD TO JAPANESE EDITION

Ar this moment when 1935 is about to merge into 1936, we look back upon the march of events of the past twelve months, and review with some sense of satisfaction the general prosperity the year has brought to Japan.

The great advance in rice and raw silk prices has conferred upon the agricultural classes financial benefits which have gone far to alleviate the distress caused by the preceding unfavourable years. Continued activity in the various branches of industry has contributed, through increased production and rising profits, to the prosperity of the country.

In overseas trade, the progress in construction activities and steady development in Manchoukuo has brought about greater promise of satisfactory economic relations between the two countries, while the prospect of settled conditions in North China has favourably affected the trade and commerce with Eastern Asia.

In the Netherlands East Indies, despite the uncertainty as to the outcome of the trade negotiations now pending, our trade has not suffered to a perceptible degree, and the same may be said as regards our commercial relations with British India. The year has been marked by a considerable advance in the interchange of commodities with Australia.

Although trade negotiations between Egypt and Japan, which became necessary after the abrogation of the commercial treaty, are being watched with no small anxiety, yet the Continent of Africa offers a wide field for our merchandise. Japan's trade with Europe continues to flourish, and the change in the Canadian political outlook shows some indication of a possible solution of outstanding questions. The economic improvement in the United States has favourably affected Japan's export trade, especially in silk, and her trade relations with Central and South America have on the whole been well maintained.

Under these circumstances, trade and industry have proved better

than could be anticipated earlier in the year, and there are signs that, excepting unforeseen complications in the international situation, the coming year will be equally prosperous for Japan. It is becoming increasingly evident that, no matter how high the artificial trade barriers, low cost of production and superior quality cannot fail to compete successfully in the world's markets.

It appears that the world is rapidly awakening to the productive energy and economic capacity of Japan, and that an increasing interest is now taken abroad in the development of Japanese trade and industry. In the course of the last summer we had visits from two eminent foreign economists who came to Japan for the purpose of investigating financial and economic conditions.

One of these gentlemen was especially desirous of investigating the causes contributing to the recent expansion of Japanese trade in foreign markets. The four chief points he wished to elucidate were:— (a) whether the low cost of production was entirely due to low wages, (b) whether Japanese industry was subsidized by the Government, (c) whether the depreciated rate of exchange was responsible for low export prices, and (d) whether the present expansion was merely a temporary phenomenon or not.

He also went deeply into the possibility of a continuation of the present financial policy, which aims at meeting emergency expenditure through the issue of bonds. The fullest information was placed at his disposal, and everything done to enable him to grasp the present state and peculiar features of the industry and economy of Japan.

With reference to the annual issue of deficit loans, his attention was drawn to the method of issue, as being largely in accordance with market and trade conditions, the clear-sightedness and unbiassed judgment of the financial authorities being especially emphasized. Care was taken to demonstrate the necessity for such issues from the present needs of our national security, depending mainly as they do upon the attitude of the other Powers, which is naturally beyond the control of Japan. The hope was expressed that other nations might come to recognize the problem of overpopulation in Japan and understand her effort in attempting to solve the problem, so that a fuller comprehension may remove the causes of possible friction and consolidate the foundation of permanent peace. The fact was stressed that Japan, being debarred from all possibility of relieving the congestion by emigration to other lands, has been compelled to seek an antidote in intensified industrialization.

The other economist came to Japan with several questions of

importance—(a) deficit finance, (b) whether the Government intended to maintain the yen at the present level, (c) whether Japan stands for free trade, and like England, endeavoured to become highly industrialized, while depending for the bulk of her foodstuffs upon overseas supplies, and (d) Japan's attitude towards the Chinese boycott.

In reply to the second question it was stated that the exchange value of the yen is primarily dependent upon the degree of confidence placed in it elsewhere and upon the Anglo-American cross rate, and for these reasons is more or less beyond the sole control of Japan, and that Japan would rather prefer to stabilize the exchange at the present level. As regards the third question, while it is true that the rapid industrial expansion of Japan bears some resemblance to that of England in former days, it may be said that in the matter of foodstuffs, particularly rice, Japan aims at selfsufficiency. This object can be achieved by more intensified farming in a way as to make it possible for the farming classes not only to exist, but also to furnish a reserve of labour for the factories. Owing to the fortunate circumstance that the fishing grounds in Japanese waters are considered to be amongst the most prolific in the world, the fishing industry constitutes one of Japan's most important sources of income. Thus to whatever pitch her manufacturing industry may be carried, it will still be of vital importance to maintain the agricultural and fishing industries in the highest possible state of efficiency. On the other hand, Japan is lacking in raw material for her manufacturing industries, and, having no such vast overseas resources as Great Britain, must depend on importation on a large scale of iron, cotton, wool and oil. Owing to her geographical position, Japan naturally seeks an outlet for her manufactures and products in the surrounding continents and islands, so that she is obviously interested in the removal of excessive tariff barriers, Therefore, it is not unnatural that Japan should be a whole-hearted supporter of the old and time-honoured British free-trade doctrine.

The obstacles put in the way of Japanese goods in China, as evidenced by the boycott movement, have had a reflex action, which has been felt by that country in two ways. Firstly, Chinese trade has been badly affected by its self-imposed inability to buy in the lowest market, and, secondly, the diversion of Japanese exports to other parts of Asia has transferred much trade from the local Chinese merchants to Japanese traders, causing a substantial decrease in remittances by the former to the mainland of China. It has been credibly stated that these remittances tended largely to equalize the adverse balance in the foreign trade of China, and that the ruin of

JAPANESE TRADE AND INDUSTRY

x

Chinese merchants in South Asiatic markets, in conjunction with the perpetual state of civil war, the unfortunate recurrence of floods, bad harvests and the exodus of silver, has further aggravated the already intolerable financial burden of China. Thus it will be seen that the policy of boycotting Japanese goods has not only dealt a severe blow to the maintenance of amicable economic relations between the two countries, but has been injurious to China's own interests.

The present book has been in course of preparation since the commencement of this spring, when the compilation was decided upon. Its object is to enable the public to trace the rise and expansion of our trade and industries and point out the direction in which they must naturally advance.

T. NAGAOKA, Managing Director,
Mitsubishi Economic Research Bureau.

CONTENTS

PART ONE RECENT ECONOMIC DEVELOPMENT OF JAPAN

		C	HAP	TEI	3 I						,	PAGE
Intr	ODUCTION											
		C	HAP	TEF	ıı							
Pre	ENT ECONOMIC CONDITION	is .			-							
1,	Industrial and Econom	ic C	ondit	ions	after	the	Rei	mpos	ition	of	the	
	Gold Embargo .											6
2.	Capital and Labour .											g
3.	Production and Market	te.										13
4.	Prices and Wages .											17
5.	Money Market				•							21
6.	Foreign Exchange .											28
	Public Finance				•							32
		C	HAP'	rer	ш							
FAC	TORS AFFECTING RECENT	Econ	ожис	Dev	ELOPE	ENT						40
1.	Deflation and Reflation	ı .										40
2.	Improvement in Manu	factu	ring	Tec	hniqu	e.						42
3.	=											43
4.	Social and Educational											44
5.	Organization and Cont	rol o	f Ent	erpi	ises							45
6.	Industrial and Econom						•		•			46
		P	ART	' T '	wo							
	BACKGROUND O				ELOF TRY		NT (OF I	RAD	E		
		C	HAP'	rer	IV							
Fou	NDATION AND CHARACTERI	grics	or J	APA	NESE .	Indu	FTRY					53
	Land and Population											53
2,		of Ja	pane	se I	ndust	ry						61
3,	Essential Factors in the						Ind	lustri	es in	Jar	oan	69

xii JAPANESE TRADE AND INDUSTRY

			CE	LAP'	rer	V							AGE
Sour	CES OF RAW MATERIALS	3										٠, ٠	72
1.	Characteristics of Japa	ane	ese N	latu	ral R	esou	rces						72
2.	Relation between Hor	ne	Resc	ource	es an	d In	aport	eđ I	Mate	rials			74
3.	Importance of Manch	ou!	kuo :	as a	Sour	ce o	f Rav	v M	ateri	als			79
			CITI	LATON	rer	***							
A	TALIZATION		CH	AF.	LER	A T							81
		•	•	•	•	•	•	•	•	•	•	•	
1.	•		•	•	•	•	•	•	•	•	•	•	81
2.				 4-1 T	•			•	•	•	•	•	85
3. 4.	Recent Development					ımen	16.	•	•	. •	•	•	92
4,	Japanese investments	111	i Ma	цсці	iria	•	•	•	•	•	•	•	94
			CH	APT	ER	VII					,		
Ecor	OMIC FACTORS AFFECTI	1G	Cost	OF	Prop	UCTI	ON						94
1.	Cost of Materials												95
2.	Labour Conditions												96
3.	Fuel and Power .												103
4.	Capital and Taxation								•.				107
5.	Freight								•		٠.		111
			CH	ል ውጥ	ER '	VTTT							
Ттт	ORGANIZATION OF INDU	CMT			1310	* ***							114
	Development of Indu			Oliai		•	, •	· /-	•	•	•	•	114
2.						งไ	•	•	•	•	•	•	118
-	Reform Projects	що	LUSWI	Lan C	OLLUI	O1	•	•	•	• .	•	٠	127
٥.	reform Trojects	•	•	•	•	•	•	•	•	•	- •	•	141
			CE	IAP	TER	\mathbf{IX}							
THE	RATIONALIZATION OF I	NDT	(STRI	ES	•							•	130
	•		CH	IAP	TÉR	x							
Indu	STRIAL PROFITS .						•						136
1.	General Survey .			_									136
			•										139
3.	-		•				•				•		142
			TO A 1	рπ	тні	ਯਾਹ							
		_											
		В	ASIC) IN	DUS	TRI.	ES			•			
			CE	IAP'	rer	XI							
AGR	ICULTURE						•	•	•	•	•	•	149
1.	General Characteristi			•									149
2.		on	and	Tra	ade				•		•	•	155
3.	_	of	Agr	icult	ural	Prod	lucts	•		•	•	•	157
4.	Present Agricultural	Sit	uatio	n				•	•	-	•	٠	168
	Agricultural Policies												175

•	C	ONT	ENT	rs						:	xiii
CHAPTER XII										AGE	
FISHERIES											182
1. General Survey											182
2. Classification of Fishe											183
3. Foreign Trade in Aqu		rođu	cts								190
-	CH.	A 12:T T	ER X	7777							
THE MINING INDUSTRY	OII		DIC 2								195
	•	•	•	•	•	•	•	•	•	-	
1. General Survey 2. Iron and Steel	•	•	•	•	•	٠.	•	•	•		195 199
3. Coal	•	•	•	•	•	•	•	•	•		205
4. Petroleum	•	•	•	•	•	•	•	•	•	-	210
4. retroieum	•		· 		•	•	•	•	•	•	210
		APT	ER 2	ΧIV							
THE ELECTRIC POWER INDUS		•	•	•	•	•	•	٠	•	-	217
1. General Survey		•	•	•	•	•	•		•		217
	•	. •		•	•	•	•	• .	•		219
3. Power Plants and Tra					•	•	•	•	•		220
4. Electric Power Consur 5. Management and Bus	nption	•	•	•	•	•	•	•	•	•	222
5. Management and Bus	iness I	Resul	ts	•	•		•	•	•	•	224
PART FOUR PRINCIPAL MANUFACTURING INDUSTRIES											
PRINCIPAL	MANU	JFAC	CTUI	RING	in	DUS	TRI	ES			
	MANU CH	JFA(RING	IN	DUS	TRI	ES			
PRINCIPAL THE TEXTILE INDUSTRY—GE	MANU CH	JFA(CTUI	RING	IN	dus	TRI	ES	•	•	. 229
	MANU CH	JFA(IAPI	CTUI	XV	in	DUS	TRI	ES .			229
	MANU CH	JFA(TUI TER	XV		DUS	TRI	es		•	229 234
THE TEXTILE INDUSTRY—GE	MANU CH	JFA(TUI TER	XV		DUS	TRI			•	
THE TEXTILE INDUSTRY—GE	MANU CH CH CH	JFA(IAPI APT	TUI TER	XV	: IN	DUS	TRI			•	234
THE COTTON INDUSTRY—GE 1. General Survey	MANU CH CH .	JFA(IAPT APT .	CTUI	XV	: IN		TRI				234 234
THE COTTON INDUSTRY 1. General Survey 2. Sources of Raw Cotton 3. Cotton Spinning 4. Cotton Weaving	MANU CH CH .	JFA(IAPT APT	CTUI PER :	XV	: IN		TRI			•	234 234 236
THE COTTON INDUSTRY—GE THE COTTON INDUSTRY 1. General Survey 2. Sources of Raw Cotton 3. Cotton Spinning	MANU CH CH .	JFA(IAPT APT	CTUI PER :	XV							234 234 236 237
THE COTTON INDUSTRY 1. General Survey 2. Sources of Raw Cotton 3. Cotton Spinning 4. Cotton Weaving	MANU CH CH	JFA(IAPT	CTUH	XV XVI							234 234 236 237 241
THE COTTON INDUSTRY 1. General Survey 2. Sources of Raw Cotton 3. Cotton Spinning 4. Cotton Weaving 5. Control in the Cotton	MANU CH CH	JFA(IAPI	CTUH	XV . XVI							234 234 236 237 241 246
THE COTTON INDUSTRY 1. General Survey 2. Sources of Raw Cotton 3. Cotton Spinning 4. Cotton Weaving 5. Control in the Cotton	MANU CH CH	JFA(IAPI	CTUI	XV . XVI							234 234 236 237 241 246
THE COTTON INDUSTRY—GE THE COTTON INDUSTRY 1. General Survey 2. Sources of Raw Cotton 3. Cotton Spinning 4. Cotton Weaving 5. Control in the Cotton 6. Future Prospects of the	MANU CH Indus ne Japa CH	IAPT APT try anese	CTUI	XV . XVI						•	234 234 236 237 241 246 249
THE COTTON INDUSTRY—GE THE COTTON INDUSTRY 1. General Survey 2. Sources of Raw Cotton 3. Cotton Spinning 4. Cotton Weaving 5. Control in the Cotton 6. Future Prospects of the	MANU CH Indus ne Japa CH.	JFAC	CTUI	XV . KVI	(ndu						234 234 236 237 241 246 249
THE COTTON INDUSTRY—GE THE COTTON INDUSTRY 1. General Survey 2. Sources of Raw Cotton 3. Cotton Spinning 4. Cotton Weaving 5. Control in the Cotton 6. Future Prospects of th THE SILE INDUSTRY 1. General Survey	MANU CH CH Indus CH CH Indus CH CH Indus	JFAC	CTUI	XV . KVI	(ndu						234 234 236 237 241 246 249
THE TEXTILE INDUSTRY—GE THE COTTON INDUSTRY 1. General Survey	MANU CH CH Indus CH CH Indus CH CH Indus	JFA(IAPI APT ttry anese APT Silk	CTUH FER :	XV							234 234 236 237 241 246 249 251 251 253
THE TEXTILE INDUSTRY—GE THE COTTON INDUSTRY 1. General Survey	MANU CH CH Indus ne Japa CH	JFA(IAPI APT APT Silk	CTUH FER :	XV							234 234 236 237 241 246 249 251 251 253 255
THE TEXTILE INDUSTRY—GE THE COTTON INDUSTRY 1. General Survey	MANU CH CH Indus L CH CH Indus L CH	JFA(IAPI APT APT Silk	CTUH FER :	XV XVI Control 1 Co							234 234 236 237 241 246 249 251 251 253 255 258
THE COTTON INDUSTRY 1. General Survey 2. Sources of Raw Cotton 3. Cotton Spinning 4. Cotton Weaving 5. Control in the Cotton 6. Future Prospects of th THE SILE INDUSTRY 1. General Survey 2. Recent Development i 3. Cocoon-Raising 4. Silk-Reeling 5. Raw Silk Trade 1. Gaw Silk Trade	MANU CH CH Indus CH CH Indus CH Indus	JFA(IAPT APT APT Silk	ER 2	XV . XVI							234 234 236 237 241 246 249 251 251 253 255 258 263

xiv	JAPANESE	TRADE	AND	INDUSTRY

		СНА	PTE	RХ	VII	[
Отн	ER TEXTILE INDUSTRIES				•							PAGE 272
1.	The Rayon Industry					_		_				272
2.	The Woollen Industry											281
3.	Manufactures of Hemp,	Jute		Sim	ilar	Pro	lucts			Ċ	Ī	289
								-	•	•	•	
_	~		APTE	CR X	XL							
	NEERING AND SHIPBUILDIN		•	•	•		•	٠	•	•	•	294
1.	General Survey		•	•	• ,	•	•	•	•	•		294
2.	The Shipbuilding Indus	stry		•	•		•			•		300
3.		•		•								302
4.	The Electrical Engineer			try		•						310
5.	Other Mechanical Indus	stries	•			•		•	•			317
		CH.	APT)	er i	XX				•			
Тне	CHEMICAL INDUSTRY .											326
1.	General Survey									_	_	326
	Production				-					-		327
	Exports and Imports	•				·						333
	Raw Materials	•	•	•	•	•	•	•	•	•	•	337
***			•	•	•	•	•	•	•	•	•	٠.
		CHA	APTE	ER 3	XI							
THE	CERAMIC INDUSTRY .	•	•		•		•		•	•	•	341
1.	The Glass Industry .											341
2.	The Cement Industry											348
3.	The Pottery Industry	•					•					355
		CHA	PTE	r v	χπ							
W	STUFFS AND PROVISIONS M											362
		LANUF	ACTU.	RING	TND	USTR	1 ES	•	•	•.	•	
1.		•	•	•	•	•	•	•	•	•	•	362
2.		-		•	•	•	•	•	•	•	•	367
3.		•	•	•	•	• 1	•	•	•	•	•	373
	Canned Foods	•	•	•	•	•	•	٠	•	•	•	377
5.	The Tea Industry .	•	•	•	•	•	•	•	. •	•	•	381
		CHA	PTE	R X	XII	τ						
Отн	ER INDUSTRIES											385
1.	The Paper Industry .											385
2.	The Rubber Industry											393
3.								•				399
		DΛ	RT	riv.	TE!							
-	NUTTO THE TOTAL AND THE					A 877	n mn	A BT	edo.	OM A	TIY ()	NT.
BA	INKING, INSURANCE,	WAF	(EH)	เดอา	LING	ANI) TK	AN	orui	A I A	IIO	74
		CHA	PTE	R X	XIV	•						
BANE	KING											407
1.		nt Sit	uatio	n								407
					-	-	-	-				

				ENT								X. PAG
-	Development of Bank 1											41
	Function of the Bank of					acial	Cor	itrol	•	-		41
	Employment of Bankin							•	•	•	•	41
	Employment of Funds	of Otl	her	Fina	ncial	Ins	titut	ons	•	•	•	42
6.	Trade Financing .	•	٠	•	•	•	•	•	•	•	•	42
		CHA	PT:	ER 2	XXV							
INSC	TRANCE	•		•			•					43
	Life Insurance		•			•		•	•	•		43
2,	Marine, Fire and other	Non-	life	Insu	rance	Э.	•	•	٠	•	٠	44
		CHA	PTI	er x	(XV	Ī						
WAI	REHOUSING	•	•	•	•	•				•	•	45
		CHA	PTE	er x	xvi	I						
TRA	NEPORTATION							. •				45
1.	Land Transportation											45
2.	Marine Transportation											46
	EXPANSION OF FOREIGN	CHAF	TE		XVII	I					NAL	477
1.	EXPANSION OF FOREIGN ' ECONOMY General Survey	CHAF Trade	PTE	R X	XVII s Br	II ARIN					VAL	47 47
1. 2.	EXPANSION OF FOREIGN ' ECONOMY General Survey Trade Balance and Int	CHAF Trade ernati	TE AN	R X	XVII s Br	II ARIN	GAR O				1AL	47 48
1. 2.	EXPANSION OF FOREIGN ' ECONOMY General Survey	CHAF Trade ernati	TE AN	R XX	XVII s Be count roduc	ARIN s. ction	GAR O				NAL	47
1. 2. 3.	EXPANSION OF FOREIGN ' ECONOMY General Survey Trade Balance and Int	CHAP TRADE ernati d Indi	ODA	R X	xVII s Be count roduc	ARIN s . ction	GAS O	N TH	E N.		NAL	47 48
1. 2. 3.	EXPANSION OF FOREIGN ' ECONOMY General Survey Trade Balance and Int Trade Development and	CHAF TRADE . ernati d Inde	Onal ustri	R XX	xVII s Be count roduction	ARIN s. ction	GAS O	N TH	E N.		NAL	47 48 48
1. 2. 3. CHA	EXPANSION OF FOREIGN ' ECONOMY General Survey Trade Balance and Int Trade Development and	CHAF TRADE . ernati d Inde CHA DUCTS	onal ustri	R XX	XVII s Be count roduct XIX GIONA lities	ARIN s. ction	GAS O	N TH	E N.		• • • • • • • • • • • • • • • • • • •	47 48 48
1. 2. 3. CHA	EXPANSION OF FOREIGN ' ECONOMY General Survey Trade Balance and Int Trade Development and Indees in Constituent Pro Foreign Trade by Grou	CHAP TRADE cernati d Inde CHA DDUCTS ips of for For	onal ustri	R XX	XVII s Be count roduc XIX GIONA dities	ARING s. ction	GAS O	N TH	E N.		**************************************	47 48 48 49
1. 2. 3. CHA 1. 2.	EXPANSION OF FOREIGN ' ECONOMY General Survey Trade Balance and Int Trade Development and Indees in Constituent Pro Foreign Trade by Grou	CHAP TRADE cernati d Inde CHA DUCTS ips of CHA	onal ustri	R XX	XVII s Be count roduc XIX GIONA dities	ARING s. ction	GAS O	N TH	E N.		• • • • • • • • • • • • • • • • • • •	47 48 48 49
1. 2. 3. CHA 1. 2.	EXPANSION OF FOREIGN ' ECONOMY General Survey Trade Balance and Int Trade Development and INGES IN CONSTITUENT PRO Foreign Trade by Groun Regional Distribution of	CHAP TRADE cernati d Inde CHA DUCTS ips of CHA	onal ustri	R XX	XVII s Be count roduc XIX GIONA dities	ARING s. ction	GAS O	N TH	E N.			47 48 48 49 49 50
1. 2. 3. CHA 1. 2.	EXPANSION OF FOREIGN ' ECONOMY	CHAP TRADE	onal ustri Ani Con eign	R XX	XVIII s BE count roduc XIX GION de XXX Ms ls, F	II ARIN 8	GIS O	BUTIO	E N	ATION	als,	47 48 48 49 49 50
1. 2. 3. CHA 1. 2. Exp	EXPANSION OF FOREIGN ' ECONOMY General Survey Trade Balance and Int Trade Development and MGES IN CONSTITUENT PRO FOREIGN Trade by Grou Regional Distribution of CORTS AND IMPORTS BY CON EXPORT Trade (1) General Survey. Machinery and Veh tures and Paper. (1)	CHAFTRADE	onal ustri Con eign APT. Te (4	R XX R XX I Acc III I Acc	S VIII S BE COUNT	ARIN ss. stion anufs ats, factu	GS O	BUTIC	E N	Met (anuf	als,	47 48 48 49 49 50

xvi JAPANESE TRADE AND INDUSTRY

	CHAPTER XXXI	
Exp	ORTS AND IMPORTS BY DESTINATIONS AND SOURCES; COMPETITIVE CON-	PAGE
	DITIONS IN IMPORTANT MARKETS	542
1.	East Asia	542
	(1) General Survey. (2) Manchoukuo. (3) China. (4) Hong Kong.	
2.	South Asia	553
	(1) General Survey. (2) British India. (3) Netherlands East	
	Indies. (4) Strait Settlements. (5) Philippine Islands. (6) Siam.	
	(7) French Indo-China.	
3.	West Asia	567
	(1) General Survey. (2) Principal Markets.	
4.	Oceania	573
	(1) General Survey. (2) Australia. (3) New Zealand.	
5.	Europe	578
	(1) General Survey. (2) Leading Industrial Countries in West	
	Europe. (3) Other European States.	
6.	North America	591
•	(1) United States. (2) Hawaii. (3) Canada.	001
7.	Central and South America	597
••	(1) General Survey. (2) South American Countries. (3) Central	001
	American Countries.	
8.	Africa	609
	(1) General Survey. (2) Egypt and Sudan. (3) East Africa.	
	(4) Union of South Africa. (5) French Morocco.	
	CHAPTER XXXII	
Japa	NESE FOREIGN TRADE POLICIES	615
1.	General Survey	615
	Tariff System	616
	Facilities for Trade Promotion	617
4.	Control of Exports and Imports	618
5.	Trade Protection Law	620
	CHAPTER XXXIII	
		400
	NOMIC RELATIONS BETWEEN CHINA, MANCHOUKUO AND JAPAN	622
	General Survey	622
	Fundamental Conditions of Economic Co-operation	623
3.	Problems in Mutual Trade	629
	PART SEVEN	
	FARI SEVEN	
	CHAPTER XXXIV	
Con	CLUSION	637
-		
LIS	T OF PRINCIPAL STATISTICAL SOURCES	641
TATE	TEV	647

MAPS AND CHARTS

MAP OF JAPANESE EMPIRE AND MANCHOUKUO	Frontispiece
MAP OF JAPAN	22
CHARTS:	Po. 100
International Comparison of Industrial Profits	Page 138
Price Movement of Agricultural Products and of Commodities Purchased by Farmers	
Seasonal Variation in Production and Prices of Cotton Yarn .	241
Development of Production and Foreign Trade	489
Foreign Trade by Groups of Commodities	497
Foreign Trade by Continents	

JAPANESE WEIGHTS AND MEASURES AND THEIR EQUIVALENTS

LINEAR MEASURE											
(1) Land measure											
1 ri (36 cho)	=	3-927	km.	=	2-44028	miles					
1 cho (60 ken)	=1	09-09	m,	= :	119-3032	yds.					
1 ken (6 shaku)	=	1.81	>>	=	1-98838	,,					
(2) Artisans' measure											
1 jo (10 shaku)	=	3-03	m,	=	3-31398	yds.					
1 shaku (10 sun)	=	0-30	**	=	11-93032	inches					
1 sun (10 bu)	=	3.03	cm.	=	1.19303	**					
(3) Cloth measure											
1 shaku drapers' (10 sun)=	0.378	m.	=	14-91287	inches					
1 sun (10 bu)		3-78	cm.	=	1-49129)					
•											
S	QŪ.	ARE M	EASUR	Œ							
1 sq. ri (1,555-2 cho)	=	15-42347	sq. km	. =	5-95526	sq. miles					
1 cho (10 tan)	=	99-17355		=	2.4507	acres					
1 tan (10 se)	=	9-91736	,,	=	0.24507	, ,,,,,,,,,,,,,,,,,,,,,,,,,,,,,,,,,,,,,					
1 se (30 bu)	=	0-99174	22	=	0-0245	,,					
$1 \ bu \ (=1 \ tsubo, 10 \ go)$	=	3-30578	.m.pa	=	3 ·95383	sq. yds.					
CAPAC	ΉT	Y (Dry	and liq	uid)						
		7 00001	•		. 90.70990	Imp. gallons					
1 koku (10 to)	=	1-80391 he	ctolitre	s=	47.654	U.S. "					
1 to (10 sho)	=	18-03907	litres	=	3-9703	gallons					
1 sho (10 go)	=	1-80391	,	=	0-39703	, ,					
	WEIGHT										
1 kwan (1,000 momme)	=	3.75	kg.	=	8-26719	lbs. (Avoir)					
1 kin (160 momme)		500	g.	=	1.32275	,,					
i momme (10 fun)	_	3-75	,,	=	57-8703	gra.					
1 fun (10 rin)	=	0-375	"	=	5-7870	**					
1 picul (100 kin)	=	60	kg.	=	132-275	lbs.					

[Note:-T indicates tables. Italic figures following T give table numbers]

Accident insurance, 446 Actual wage earnings, 20-21, T 12, 44, 97, 98, T 63 Aden. Japanese trade with, 568, T448 Advances, 25, T 14, 418-426, T 324-\$30; to manufacturers, 426, T \$31; to merchants, 427, T 331 Africa, Japanese trade with, 609-614 Agar-agar, 191, T 126, 193, T 128 Agricultural and industrial banks, 412, 420, 423, 424; debentures issued by, 421, T 327 Agricultural countries, Japanese trade with, 504, T 579 Agricultural depression, 168-169 (chart) Agricultural Economic Recovery Scheme, 180 Agricultural economy, policies with reference to, 178-179 Agricultural finance, 432-433 Agricultural households, economy, 170-174, T 113-116; number of, 152, T98 Agricultural indebtedness, 175 Agricultural products, production of, 14, T 6, 152-153, 155-157, T 100, 503, T 569; foreign trade, 157, 158, T 101, 490-492, T 569 Agricultural warehouses, 66, 460 Agriculture, 149-182; fundamental conditions, 149, 151; importance, 151-155; mechanization, 154; companies and capital in, 88, 90, T 55, 54

Aluminium, 74, 75, 531, T 409 Alunite, 74, 76 Ancestor-worship, 61 Animal fats. 74, 77, T 42 Antimony, 74, 75, 513, T 388 Aquatic products, foreign trade, 190-T 253-254; exports, 523; production, 184, T 118; See also FISHERY Aquatic resources, 80, 183-184 Arabia, Japanese trade with, 568, T448 Area of Japanese Empire, 54 Argentine, Japanese trade with, 599, T 474, 601-603, T 476 Arsenic, 74, 76 Artificial fertilizers, See Fertilizers Artificial silk. See RAYON INDUSTRY Asahi Glass Co., 347 Asbestos, 74, 76 Asia, Japanese trade with, 542-572; East Asia, 542-553; South Asia, 553-567; West Asia, 567-572 Asphalt, 79 Australia, Japanese trade with, 574-576, T 454, T 455 Austria, Japanese trade with, 585-586, T 463 Automobile insurance, 446 Automobiles, See Moror Cars

Balance of payments, 8, T 1, 485-488, T 366 Bank of Chosen, 27, 413, 414, 420, 632 Bank of Japan, 4, 22, 26; note cir-

culation, 27-28, T 17, 41, 414; note issue, 8, 9, 10, 22, 26; function of, 413-414; national bond holdings of, 41, 414, T 323

Bank of Taiwan, 420

Banking crisis, See FINANCIAL CRISIS of 1927

Banking institutions, See FINANCIAL Institutions

Banking Law, 21, 22, 409, 412

Banking policy, 433-434; and export trade, 429

Banks, 25, T 14, 407-421; Banking funds, 411, 415, 420, T 321, 324, 327; debentures, 91, 92, T 56; development, 407-409; fusions, 411-413; classification, 416-421; number and capitalization, 413, T 322; operations, 410; loss compensation, 427-428

Barley, 55, 160, T 104, 376-377

Baryte, 74, 76 Beans, 55, T \$1, 156, T 100, 160-162,

T 104

Beer industry, 374-377; brewing companies, 379, T293; business results 375-376, T 294; development, 378; export of beer, 376, T 295; organized control, 121, 377; production and consumption of beer, 374-375, T 292; raw materials, 376-377

Belgium, Japanese trade with, 584-585, 586, T 463

Bicycles, 308-309, production, 308, T 237; exports and imports, 304, T 235, 309, T 237

Birthrate, 58

Bismuth, 74, 75

Boilers, 319, 320, 321, T 247, 248, 249 See also Prime movers

Boiler and engine insurance, 446 Bonded warehouses, 456

Brazil, Japanese trade with, 599, T 474, 603-604, T 477

Brewing industry, 373-377

Bristles, 74, 77

British Empire, Japanese trade with, 503, T 378

British India, Japanese trade with, 556-559, T 434-437; Indo-Japanese commercial convention, 510, 557,

British Malaya, See STRAITS SETTLE-MENTS

Budget, 33, T 21, 34, 37; See also PUBLIC FINANCE

Burglary insurance, 447

Business dissolutions, 91, 92, T 55 Business results, 8, T 1, 142-145; international comparison of, 137-139, T 88

Camel hair, import of, 282, T 207 Camphor, 74, 77, 78

Canada, Japanese Trade with, 594-597, T 471, 472

Cane sugar, See Sugar

Canned foods, 377-381; exports of, 380-381, 523-524, T 299, 400; aquatic products, 191-193, T126; labour conditions, 380, T 298; production cost of, 379-380

Canned Foods Association of Japan, 379

Canned fruits and vegetables, 156, T 100, 378-379, T 296, 297, 381, T 299; pineapples, 379, T 297

Canned salmon, 192, 377, 378, T 296 Capital, cost of, 107-109; accumulation of, 85-89; analysis of C, in industrial companies, 139, 140, T 90; classified according to business, 88-89, T 53; Foreign capital, 9-10. 82-84, T 48; in the dependencies, 86, 87-89; of all companies, 10, 85, 86, T 50, 51; reductions of, 91, 92, T 55: sources of, 81-85

Capital Flight Prevention Law, 10, 23,

Capitalization, 9-11, 81-93; according to business, 89, T 53; development of, 85, T 50; increase of, 89-92, T 54 Cargo insurance, 449

- Cartels, 45, 116-117, 127-129, cartel agreements, 122, T84, 119, T85; control through 118-123; regulation of, 133
- Celluloid, 328, T 253, 330, 334-335, T 261
- Cement industry, 348-355; consumption of, 350-351, T270, 271; control of, 353-355; cost of production, 352-353, T273; export of; 351-352, T272; manufacturers associations, 353-355; production curtailment, 354 T274; production of, 349-350, T269, 354, T274

Census, 11, 58-61

- Central America, Japanese trade with 597-601, 607-609; adjustment of trade relations with, 620
- Central Bank of Co-operative Societies, 262, 428; funds of, 411, T 321 Ceramic industry, 341-361
- Ceramic manufactures, export of, 494, T 571; 521-522, T 599
- Charter rates, 474, T 361
- Chemical industry, 326-340; business results, 326, T 252; production, 327-333, T 253; raw materials 337-440, T 263, 264
- Chemical manufactures, export, 334-336, T 260, 261, 518-519, T 394; import, 336-337, T 260, 338-340, T 262, 263, 264; output, 327-329, T 253, 254
- Chile, Japanese trade with, 599, T 474, 603-604
- China, agricultural and industrial conditions, 624-625; Japanese investments, 92, T 67, 630-631; Japanese trade with, 549-552, 627-628, T 428-430, 622; monetary problems, 632-633; natural resources, 627; tariff policy, 631
- Chinese Eastern Railway, sale of, 587 Chosen, capital invested, 87; external trade 484-485, T 366; population, 57; production, 14, T 6; trade of Japan proper with, 481-484, T 364

- Chosen Industrial Bank, 420; debentures issued, 421, T 327Chosen Life Insurance Bureau, 434
- Chromium, 74, 75
- Cigarettes, imports and exports of, 408, *T 319*; production of, 407, *T 318* Clay, 74, 76
- Clearing of bills, 410-411, T 320
- Coal, 105, 200, 205-210, T 132, 135, 137, 143-150; business results of coal companies, 207-208, T 148; cost of production, 206-207, T 146; consumption by State railways, 460, T 347; foreign trade, 209-210, T 149, 160; prices, 207, 208, T 147; production, 55, T 31, 206, T 143, 145; resources 206, T 144; self-sufficiency 74, 78, 79, T 44
- Cocoons, 164-166, T 100, 108, 254, 257-268; disposal of, 257-268; number of sericultural households, 255, T 186; production, 55, T 31, 164-166, T 108, 256 T 187; prices, 259, T 188; production cost, 257-258, T 188; See also Mulberry Leaves
- Colonial Rice Import Regulation Law, 178
- Colombia, Japanese trade with, 599, *T* 474, 604, 605, 479, *T* 477 Commercial Associations, 46, *T* 28,
- Law, 46, 118
 Commercial conventions, See Trade
 Agreements and Conventions
- Commodity prices, 6-7, 17-21, T8; comparison with world market prices, 17-18, T9; retail, 19-21, T
- 12; wholesale, 18–19, 21, T 9, 10, 11 Companies, according to business, 88, 90, T 54; dissolutions of, 90–91, T 55; debentures, 25, T 15, 83, T 48, 85, T 50, 91, T 66, 92; number and paid-up capital of, 85–87, T 50–52; by capitalization, 88, T 58
- Control, 114-129, 131, by Exporters' Associations, 125-127, T 86; by Industrial Associations, 125, T 86,

131; financial, 417-418; in export trade, 117-118; in industry, 118-127; in small-scale industry, 115-116, 131

Control Commission, 129

Control organs, as specified by the Major Industries Control Law, 119, T83; not under the Major Industries Control Law, 122, T84 Convertible notes, 420; 415, T324

Co-operative mills, in silk-raising industry, 261

Co-operative societies, growth of, 65-67; important functions of, 66, 67; co-operative credit societies, 429

Co-operative Society Law, 65, 66, 118, 428

Copper, 55, T \$1, 74, 75, 195, T 132 197, T 134, 513, T 388

Cost of living, 62, 65; of farmers, 68, 99, T 37, 172, 173, T 114, 115

Cost of production, 5; comparison of cost elements, 94–95, T^{59} ; economic factors affecting, 94–113; in Great Britain and U.S.A., 95

Cottage industries, 179

Cotton industry, 234-250; consumption of raw cotton, 236, T 175; control in, 246-249; development and present conditions, 234-235; factory equipment of, 235, T 173; future prospects of, 249-250; international position of, 235, T 174

Cotton spinning industry, characteristics of, 238; companies, mills and operatives, 237-239, T176; curtailment of operations, 246; labour efficiency, 240, T178; organized control in, 119, 246-247; productivity in, 101, T67; production cost, 239-240, T178; scale of enterprises, 237-239, T176; wage cost, 240, T178

Cotton tissues, Anglo-Japanese trade negotiations, 619; Dutch-Japanese trade negotiations, 619; export of, 242-246, T 181, 182, 509-511, T 584; export to British India 509, T 584, 556-557, T 455, 456, 457; export to China, 549, T 429, 628; export to Manchoukuo, 545, T 450, 627; export to the Netherlands East Indies, 560, T 440, 562, T 441; export to the Philippines, 575, 619; production of, 241-242, T 180, 246, T 181

Cotton weaving industry, 241-246; establishments and looms in, 242, mills and operatives, 231, T171; T179; production, 231, T171, 241-242, T180; control of, 249-251

Cotton yarn, export and import, 232, 233, 234, T 172, 507, T 881; production, 239, T 177; prices, tion and 241 (chart showing seasonal variation)

Crude oil, import, 37, 533-534, T 412; self-sufficiency, 74, 78, 79, T 44, See also Petroleum

Crude rubber, import, 38, 534, *T413*Cuba, Japanese trade with, 607-608, *T482*

Cultivated area, 54,56 150, T 96, 97, 99; rate of augmentation, 56

Culture, 68, level of, 67; expenses for, 69

Currency Law of Manchoukuo, 682 Customs duties, international comparison of, 111, T 79; import, 110, 111, T 79; rate of, 110

Customs Tariff Law, 620 Customs tariff system, 616-617 Cut tobacco, 407, T 315, 316 Cyanamide, 74, 76

Czechoslovakia, Japanese trade with, 584-585, 586, T 463

Dairy products, 156, T 100, 163-164, T 106, 107

Debentures, 82,83, T 46, 47, 419, T 323; conversion of, 25-26, T 15, 107; clas-

· INDEX 651

import of, 312, T 241, 316, T 244,

sified by rates of interest, 108, T 75; issues and redemptions of, 25-26, T 15, 91, 92, T 56; issued by special banks, 421, T 327; yield of, 24, T 15, 107, T 74, 108, T 75 Deflation, 4, 22, 40-41; policy, 18 Denmark, Japanese trade with, 581, T 459, 588-590, T 466 Deposit Bureau of the Ministry of Finance, 10, 81, 411, 424-426, T 550 Depreciation of currency, 4-5, 6-8, 18, 20, 23, 28-32, T 20, 40-42, 634 Diesel engine, 303 Discount rate, 8, T 1, 22-24, T 15, 107, 108, T 74, 76, 417 Dividends, 143-145, T 94, 95 Dolomite, 74, 76 Domestic products, See National Products. Dupion silk, annual output of, 259 T 189 Dyeing and finishing industry, 231, T 171 Dyestuffs, production, 329-330, T 255, port, 336-337, T 262

335-336; export, 518, T \$94; im-Earthquake of 1923, 5, 9, 21, 41; relation to marine and fire insurance, 444; Settlement Bill, 413 East Asia, Japanese trade with, 542-553 Economic development, factors affecting, 40-50 Ecuador, Japanese trade with, 599, T 474, 606 Education, 44, 67 Egypt, Japanese trade with, 610-612, T 485-487 Electrical machinery, 312-314; export and import of, 312, T 241, 313, T 242, 516, T 392; production of, 311, T 238, 240 Electric apparatus, production of, 311, T 240 Electric bulbs, 315-316; export and

525-526, T 402; organized control, 316; production, 310, T 238, 311, T 240, 316, T 244 Electric cables and wires, 311, T 240, 312, T 241, 316-317, T 245 Electric engineering industry, 296, 310-317; business results, 297, T 225; foreign capital in, 84; production and cost factors, 311, T 239 Electric meters, 311, 313 Electric motors, 311, 313 Electric power industry, 217-226; power companies 224-226, T 167, 169; power consumption, 106, T 73, 222-224, T 165, 164; power consumption by state railways, 460, T \$47; power generation, 219-220, T 158, 161; power output, 220, T 160, 161; power plants, 220-222, T 159; price of, 106; power resources, 65; power transmission, 221-222, T 162 Electric Power Association, 219 Electric tools, production of, 312 Electrification, 223, T 165, 166 Emergency Relief, 16, 34-36, T 22, 179-180 Employment, 11-13, T2-4, 98-100, T63 Engineering and shipbuilding industry, 294-325; business results. 297, T 225; development of, 294-296; factories and workers, 296, T 222; production and cost factors, 296, T 224; See also Machines and Tools Europe, Japanese trade with, 578-590, T 458, 459 Exchange Control Law, 30, 416 Exchange rates, 29-31, 41, T 19, 20 Export, banking policy in support of, 433; by commodities, 505-526, T \$80; comparison of new and old markets, 503, T 577; compensation system, 433, 434; control of, 117, 118, 129, 618-620; relation to industrial production, 492-495, T. 871, Export Compensation Law, 430

Exporters' Associations, 46; control by, 125-127; function of, 126, 618; legistertion, 46, T 28, 117, 118, 125, 126, 433, 618

Export goods inspection, 618

Export industries, regulation of pro-

duction of, 14 Export Industrial Association, 115

Export raw silk regulation, 118, 264, 268-269

Factory Mortgage Law, 426
Family allowances, 103
Family labour, in cocoon-raising industry, 257; in pottery industry, 357

Family system, 61-62

Fats, See Oils and Fats

Federation of Coal Mine Owners' Associations, 206, 208

Federation of Muslin Weavers' Associations, 288

Female labour, 99 T93; in textile industry, 230; number of spindles and looms per, 100, T64

Ferro-alloys, production and self-sufficiency in, 74, 75

Fertilizers, consumption, 170; exports and imports, 335, T 261, 337, T 262, 518, T 394, 520, T 396, output, 331–332, T 257, 258

Fidelity guarantee, 450

Financial accomodation, agricultural, 428-429; trade, 411-412, 430-434; industrial, 426-428; export trade, 433-434

Financial crisis (of 1927), 4, 21, 41, 413, 415, 422, 430, 437

Financial institutions, 409-410; for commerce 409; for foreign trade, 410; for immovables and agriculture, 414; for industry, 409; for medium and small manufacturers and merchants 410; for the colonies, 414; funds of, 411, T 320

Finished manufactures, foreign trade in, 500-501, T \$75

Fire-arms, import, 320, output, 319 Fire insurance, 444, 448, T 559

Esh meel 100 / 100 100

Fish meal, 193, T 126, 130

Fishery, 182–194; coastal, 183, 185, T
118, 119; in foreign waters, 187–190,
T 118, 121; number of companies
and paid-up capital, 88, 90, T 53,
54; pelagic, 185–187, T 118, 120;
persons employed in, 183, production, 182, T 6, 118; See also
AQUATIC PRODUCTS

Fish oil, 74, 77, 193, T 126, 129

Fixed assets, of industrial companies, 141

Flannel, cotton, 243, *T 180*, wool, 286, *T 213*

Flax, See Hemp, etc.

Floating canneries, 187-190, T 118, 122, 123, 382; in Northern waters 378

Flour milling industry, 161, *T* 104, 367-373; business conditions, 372, *T* 295; imports and exports of flour, 373-375, *T* 288, 524, *T* 400; principal factories, 369; production of, 368, *T* 285, 286

Fluorite, 74, 76

Foodstuffs, 54-55, 157-164, T 101; foreign trade, 496-498, T 572, 573, 523-524, T 400, 539-541, T 419; manufacturing industry, 362-384
Ford Automobile Company of Japan,

307 Foreign capital, 9–10, 82–84, T 48, 49,

Foreign exchange, 28-32, T 18, 19, 20 Foreign loans, 84, T 49

Foreign trade, balance of, 485-488, T 366; by agricultural and industrial countries, 504, T 379; by commodities, 509-545; by countries, 542; by groups of commodities, 496-501, T 372; by political units, 503, T 378; of Dependencies, 484-485, T 365; with Dependencies, 481-484, T 364,

index chart, 489; in finished

manufactures, 500-501, T 575; in foodstuffs 496-498, T 575; in raw materials and semi-manufactures. 499-500, T 574; regional distribution of, 501-504, T 576; relation to primary production, 490-492, T 369; relation to industrial production, 492-495, T 571; development of, 479-482, T 565, 488-490 Foreign trade policy, 49-50, 615-620; adjustment of trade relations with Central and South America and Africa, 620; customs tariff system, 616-617; economic co-operation of Japan, Manchoukuo and China, 629-633; export compensation system, 617; export goods inspection, 618; Exporters' Associations, 618; promotion of exports, 617-618, 620-621; trade agreements, 618-Forestry, production, 14, T6 France, Japanese trade with, 582, 584, T 461 Freight rates, 111-113, T 80, 81; Shipping, T 80, 81; Railways, T 82; 478, T 361 French Indo-China, Japanese trade with, 566-567, T 447

Gas, consumption of, 105, T71
Gasoline, degree of self-sufficiency, 74, 79, T 45; production, 211, T 151, 213, T 154; exports and imports, 214, T 156
General Motors of Japan, 310
Germany, Japanese trade with, 582-

Fruits, production, 155-157, T 100;

Fuel, 103-104; consumption in indus-

Fuji Cotton Yarn Spinning Co. 238

trial production, 104, T70

Fuji ailk, 267

583, 585, T 468

exports and imports, 161-163, T

Glass and glassware, T 264, 265,
 production, 342-343, T 265;
 imports and exports, 350-353;
 522, T 399
 Glass industry, 341-348, development

Glass industry, 341-348, development and importance, 341, 344; imports and exports, 346-348; production, 342-343, T265; cost of pro-duction, 345; rationalization and technical progress in 344-345,

Glass insurance, 447

Gold, balance of export and import, 487, T 366; production, 55, T 31, 195-196, T 132, 134; promotion of production, 48

Gold embargo, 3-4, 29; removal of, 4, 13, 28, 32, 40, reimposition of, 3, 4, 7, 8, 11, 16, 18, 20, 21, 22, 26, 29-31

Gold Replenishment Law, 27
Government control, See Control.
Government Railways, See State
Railways

Government Rice Purchase Notes, 38, T 25 Government Tobacco Monopoly, 400

Great Britain, import duties in, 111, T 79; commodity prices, 18, T 9; cost of production, 95; freight rates, 112-113, T 81; Indian imports of textile goods from, 559, T 436, 437; Japanese trade with, 582, 583, T 460; rayon production, 273, T197, 279, T 205; trade negotiations with Japan, 619; wages in, 102, T 68

Greece, Japanese trade with, 590, T467 Green tea, production of, 382, 383, T500; export of, 383, T501 Graphite, 74, 76

Gunny bags, 293, T 222 Gypsum, 74, 76

Habutae, 267 Haiti, Japanese trade with, 599, T 474, 608, T 434, 609 Heavy chemicals, 327-329, T 253, 254, 334, 335, T 261, 837, T 267

Heavy oil, 74, 79, 533-534, T 412, See also Petroleum

Hemp, Jute, Flax and Ramie, development of industry, 289-292; export and import, 232, T 172, 292-293, T 222; production, 74, 78, 166, T 109, 110, 290-299, T 219; production of tissues, 291-292, T 221

Hides and leather, 74, 77; import, 533, T 411

Hokkaido Colonial Bank, 410, 420, 428, 429; debentures issued, 421

Hong Kong, Japanese trade with, 552-553, T 481

Hops, 381

Hours of work, 98-100; international comparison of, 103; output per, 101, T66; per day, 100, T65

Household industries 63, 65 Hull insurance, 448

Hull Insurers' Union, 445

Humidity, 54, 67

Hypothec Bank of Japan, 408, 410, 412, 420, 425, 427, 428, 429; debentures issued by, 421, T \$26

Illiteracy, 67

Immovables mortgages, financial institutions for, 410; Loss Compensation Law, 180, 429

Imports, by commodities, 526-541, T 404; excess of, 480; quota system, 604 (Chile), 572 (Netherlands East Indies), 562 (Straits Settlements), 606 (Peru); tariff system 616-617

Important Products Trade Association Law, 118

Indo-Japanese Commercial Convention, 118, 510, 557, 618

Industrial Association Law, 46, T 28, 115, 117, 118, 122, 123, 247, 248, 433, 128

Industrial Associations, 42, 123-125,
 131; central bank of, 132; control
 by, 123, T 85; Federation of, 116,
 131

Industrial Bank of Chosen, debentures issued by, 424

Industrial Bank of Japan, 408, 409, 410, 426, 428; debentures issued by, 421, T 327

Industrial capital, 9, 10

Industrial companies, analysis of capital employed by, 139, 140, T90; assets and liabilities of, 139-141, T90-91; dividends of, 144, T94-95; profit of, 142, T94

Industrial countries, Japanese trade with, 504, T 379

Industrial policy, 46-48, 70-71, 114-118 Industrial profits, 136-144

Industrial production, 14, T6, 43, T 27, 492-495, T371

Industrial products, foreign trade in, 492-495, T 371

Industrialization, 5, 15, 496, 642

Inflation, 6, 26-28, 34-36

Insurance, 431-451; life, 431-440; nonlife, 440-451

Insurance companies, 435-437, T 335; as financial organs, 411, T 321, 423-424, T 329

Insurance Law, 435, 441

Interest rates, 5, 23, 24, T 13, 25, T 15, 107-109, T 74-76, 414

Internal combustion engines, 319, 320, 321, T 247-249 See also PRIME MOVERS

Investment, national, 81, 82, T 46; 89-92; T 54; in China 336; in Manchoukuo and China, 92-93, T 67, 68, 630-631, T 497, 635

Iran, Japanese trade with, 568, T 448, 572

Iraq, Japanese trade with, 568, T 448, 570

Iron and steel, 199-205; export, 514-515, T \$89; import, 530-532, T \$10; companies, 204, T 142; consump-

Land transportation, 458-468

tion, 202-203, T 140; organized control, 120, 121, 204-205; prices, 203 T 141; production, 201-202, T 139, raw materials in, 199-201
Iron ore, production, 74, 75, 199-200, T 136; import, 531, T 410
Iron pyrites, 74, 76, 196, T 138
Ironware, export of, 515-516, T 391
Italy, Japanese trade with, 584-585, 586, T 463

Japan Amalgamated Floating Canneries Co., 378

Japan Central Silk Society, 269

Japan Raw Silk Association, 268

Japan Steel Manufacturing Company, 47, 205;— Law, 47, 118

Joint Fire Insurance Association of Japan, 445

Joint-stock companies, number and paid-up capital of, 86, 87, T51; new capitalization, 90

Joint-stock limited partnerships, new capitalization, 90; number and paid-up capital, 86, T51

Jute; See Hemp, etc.

Kanegafuchi Cotton Yarn Spinning Co., 238
Kaoline, 74, 76
Kawasaki Dockyard Co., 305
Kerosene, 74, 79, See also Petroreum
Knitted goods, 233, T171, 494, T571, 506, T380
Kokura-ori, production of, 243, T180
Kwantung Leased Territory, Japanese trade with, 543, T422, 545-549

Labour, conditions, 11-13, 43-44 96-103; cost of, 43; efficiency, 43, T27, 100, 635; in silk-reeling industry, 258-263; productivity of, 100-101, T 66, 67

Land, 53-56; policy to promote purchase of, 179, T 117

Large-scale industry, control in, 116-117; financing of, 430 Latin-America, Japanese trade with, 597-609 Lead, 74, 75, 196, T 132, 197, T 134, 531, T 409 Leaf tobacco; consumption of, 402; imports and exports of, 401, T\$17; production, 400, T 109, 316 Leather, 74, 77 Lebanon, See Syria Legislation: Agricultural Movable Property Credit, 180 Banking, 409, 412 Bank of Japan, 413 Capital Flight Prevention, 10, 23, 30 Chosen Industrial Bank, 420, 421 Colonial Rice Import Regulation, 178 Commercial Association, 46, 118 Co-operative Society, 65, 66, 118, 428 Customs Tariff, 616-617 Exchange Control, 30, 416 Export Compensation, 430, 617 Export Raw Silk Marketing, 115 Exporters' Association, 46, 117, 118, 125, 126, 618 Factory Mortgage, 426 Gold Replenishment, 27 Immovables Mortgage Loans and Loss Compensation, 180, 429 Imperial Railway Special Account, 461 Important Products Trade Association, 118 Industrial Association, 46, 115, 117, 118, 122, 123, 128, 247, 248, 429 Insurance, 431, 440 Japan Industrial Bank, 421 Japan Steel Manufacturing Company, 47, 118 Light Railway, 463 Local Railway, 463 Major Industries Control, 45, 114,

117, 118, 119-123, 127, 128, 381, 354, Petroleum Industry, 47, 118, 216 Railway Construction, 459 Railway Nationalization, 463 Raw Silk Industry, 118, 267 Raw Silk Industry Association. 267 Rice Adjustment Special Account, 176 Rice Control, 118, 177, 456 Savings Banks, 420 Shipping Subsidy, 469 Silk Reeling Industry, 118, 268 Silkworm Eggs Control, 118, 268 Special Loans through the Central Bank of Cooperative Societies and Loss Compensation 180 Tobacco Monopoly, 400 Trade Protection, 597, 620-621 Trust Business, 421 Warehousing, 457 Life insurance, 431-440; contracts in 434, 435; development of, 431; present condition of, 434-437 Life insurance companies, 411, T321, 424, T 329; application of assets in, 437-440; business conditions. 436, T 335; premium receipts 435, 439, T 338; rate of net returns of assets, 439, T 338; working assets, 438, T 337 Light oil, 74, 79, T 45, See also Petro-LEUM Light railways, 463, 464, 465, T 852, 353 Limestone, 74, 76 Limited partnership concerns, 87; number and paid-up capital of, 86. 326. T 51 Live-stock and poultry 163-164, 106-107, 14, T 6, 491, T 369 Loans, See Advances Local Railway Law, 463 Long-term loans, by special banks, 428, T 332

Long-term money market, 410

Lubricating oil, 74, 79, See also Petro-LEUM Machine-reeled silk, annual output of, Machine tools, 536, T 416; 318 T 246. 319, T 247, 320, T 248; 322-323, T 250 Machinery, demand and supply, 298-299, T 226-228; exports of, 516-517. T 392; imports of, 537-538, T 416-417 Magnesite,, 74, 76 Major Industries Control Law, 45, 114, 117, 118, 119, 121, 127-129, 381, 358, 359 Manchoukuo, agricultural and industrial conditions in, 623-624; as a source of raw materials, 79-80; foreign trade of, 629-630; imports by principal articles and sources, 548, T 427; imports of building materials, 547, T 426; Japanese trade with, 545-549, 543, T 422, 424-426; monetary problems, 632-633; Japanese investments, 92, 93, T 57, 58, 630, T 497; natural resources in, 625-626; population of, 623, T 493; tariff policy, 631 Manchurian Central Bank, 632 Manchurian incident, 16, 29, 33, 41, 64, 80, 545, 623, 629 Mandated Islands. See South SEA MANDATED ISLANDS Manganese, 74, 75, 196, T 132 Manufacturing industries. 14, T6, 229-409 Manure. See Fertilisers Marine insurance, 440-451; development, 440-444; tariff rate, 445-446; present conditions, 447-451; business results of companies, 450-451, T 340, 341; Underwriters' Association, 445 Marine transportation, 468-475 Meat, production of, 163, T 106, export and import of, 158, T 101,

163, T 107

Medicines, See PHARMACRUTICAL PRO-DUCTO Medium and small industries, See MINOR INDUSTRIES Meiji Life Insurance Co., 431 Metals, exports of, 513-516, T 388; imports of, 530-532, T 409; production, 75, T 40 Mexico, Japanese trade with, 599, T 474, 608, T 485, 609 Mica, 74, 76 Military expenditure, 35-36, T 23, 136 Mineral hydrocarbons, production, 78-79, T 44 Mineral oil, imports of, 533-534, T 412 Minerals, 72, 73, T 38; exports and imports of, 198, T 155; production, 195-198, T132-134; resources, 72-Mining industry, 195-216; number of companies and paid-up capital, 88, 90, T 63, 54; production, 14, T 6, 195-198, T 132-134 Minor industries, importance, 45, 63-65; organization of, 115-116 Mitsubishi:-Heavy Industries, Ltd. 300, 305, 307; Petroleum Co., 215; Warehouse Co., 453 Molybdenum, 74, 75 Monetary organs in colonies, 408, 410 Money rates, 24, T 13, 107, 109, 110, T 76 Money market, 7, 8, T1, 15, 21-23; control over 417 Monopoly Bureau, 400, 401 Morocco (French), Japanese trade with, 614 Mortality rate, 58, 67, 68 Motor bus services, 307, 466, T 354, Motor cars, 306-306; production, 306, T \$56; export and import, 304, T 235, 538-539, T 418 Motor Car Industrial Co., 307 Motor car transportation, 467-468, T 355 Non-life insurance, 440-451; control of. Motor cycles, 308-309, T 257

Mozambique, Japanese trade with, 612-613, T 488 Mulberry leaves, cost of, 259, area under cultivation, 255, T 186 Muslin, export, 286, T 215; production 285, T 213 Mutual aid financial associations. 408, 409 410 National products, 131, 132, 133, 134 National income, 8, T 1, 9, 82, T 46 National investment, See Investment National loans, 26-27, T 16, 38-39, T 16, 38-39, T 25, 81, 82, T 46 Natural resources, 54-56; characteristics of, 72-73 National savings, 9, 81, 82, T 46 Net profits, international comparison of, 138, T 88, 89; of industrial companies, 139, 142, T 92 Net worth, of companies, 137, T87, 140, T90 Netherlands, Japanese trade with, 584-585, 586, T 463 Netherlands East Indies, Japanese trade with, 554, T 432, 559-562, T 438-441, imports from Japan. Great Britain and the Netherlands, 560, T 459; imports of tissues, 562, T 441: Dutch-Japanese negotiations, 619 New Zealand, Japanese trade with. 573, T 453, 576-578, T 456, 457 Nickel, 84, 75, 513, T 588, 531, T 409 Nippon-Egypt Commercial Association, 612 Nippon Keori Kabushiki Kaisha, 71 Nippon Petroleum Company, 214-215 Nippon Salvage Company, 446 Nippon Yusen Kaisha, 112, 469, 623; business results, 475 Nitrates, 74, 76 Nitrogen, 74, 76

444; development of, 440; legal

provisions of, 440; tariff rates, 444; companies, 428, 443; business results of, 450, T 340, 451, T 341

Non-metals, 75-76, T 41

North America, Japanese trade with, 591-597

North China, foreign trade of, 628, T 495, Japanese investments in, 92, T 57; Japanese trade with, 629, T 496; natural resources, 628

North Manchuria Railway, 30

Norway, Japanese trade with, 588-590, T 466

Notes issue, 27-28, T 17, 413

Oats, production of, 156, T 100

Oceania, Japanese trade with, 573-578

Oil and fats, exports, 335, T261
339-340, 518, T394, 519; import,
340, T262; output, 333, T259; See
also Vegetable oils and Animal
FATS
Oil seeds, 74, 75, 78, 166, T109, 167, T
111, 168, import, 535-536, T414
Oji Paper Manufacturing Co. 390, 392
Ordinary banks, 25, T14, 407, 408, 409,
413, T322, 416-418; funds of, 417,
T325; investment of, 417; number
and capitalization, 413; paid-up

Osaka Shosen Kaisha 475 Outsiders, 128; in export trade, 117– 118; in large-scale industries, 116– 117; in small-scale industries, 115

capital, 417

Paint, vanish and pigment, 328, *T* 253, 330, 331, *T* 256, 335, 337, *T* 261, 262

Palestine, Japanese trade with, 568, 571, T 448

Panama, Japanese trade with, 599, T 474, 608, T 484, 609

Paper and paper board, 385, T 303, 304; exports, 387-388, T 306, 520-521, T 598; import, 387, T 505; production, 385, 386, T 503, 304

Paper industry, 385-392; Manufacturers' Association, 392, T 508; organized control, 119, 392; technical progress, 390; sources of raw materials, 388-390

Paraffin, 79

Passenger traffic, 462; of State railways, 459, 462, T 346, 349; of private railways, 464; of State railways' motor service, 467, T 355

Peppermint, 74, 77, 78

Personal accident insurance, 451

Peru, Japanese trade with, 606, T 481
Petroleum, 196, 210-216, T 132, 135, 151-157; foreign trade, 211-214, T 152, 155, 156; Government policy 216; prices, 215, T 157; production, 55, 196, T 31, 132, 212, T 153, 154, companies, 214-215; Industry Law, 47, 118, 216; degree of self-sufficiency, 74, 79, T 45

Pharmaceutical products, production, 328, T 263, 329, foreign trade, 335, T 261, 337, T 262

Philippine Islands, Japanese trade with, 564-565, T444, 445

Phosphorite, 241-242, 338, T263; production, 74, 76, 196, T132

Pig iron, import of, 531, 532, T410; production, 55, T31, 74, 75, 201-202, T189

Pigment, See PAINT

Pisciculture, 184, T118, 124, 190

Plate and sheet glass, output, 342–343, T 265; imports, 346–347, T 266–267 Poland, Japanese trade with, 590, T 467 Population, 53, 56–61; agrarian, 61, 62, 152; by age groups, 58, 59, 61, T 36; density of, 54, 56; future of, 57, 58, 59, T 33, 638; rate of increase of,

59, T33, 638; rate of increase of, 57, T32, 58; of productive age, 59; with occupations, 59, T34; working, 11, T2, 3

Portugal, Japanese trade with, 590, T 467

Post office life annuity, 436, T 336, 437, 438

Post office life insurance, 83, T 47, 431, 436, T 336 Postal savings, 83, T 47, 409, 415, 424-425, 429 Potash, import of, 341-342, T 263 Potatoes, 156, T 100 Pottery industry, 355-361, costs of production, 359, T 276; connection with wholesale dealers, 356; export, 360, T 277, 278, 521-522, T 399; labour conditions, 357; mechanization, 357; organized control, 359-360; production, 358-359, T 275; scale of enterprise, 355-356 Pottery Manufacturers' Associations, Federation of, 360 Poultry, See Live-stock and Poultry Precious metals, production of, 55, T Pregnancy, rate of, 58 Premiums, in life insurance companies, 435, T 354, 335; in various non-life insurance companies, 448 Prices, See Commodity PRICES Primary products, output of and foreign trade in, 14, T 6, 490-492, T 369 Prime movers, 42, T 26, 318, T 246,

319, T\$47, 320, T\$48, 321-322, T\$49

Private railways, 463-466; business results of, 465, T\$55; capital and length of lines, 464; government subsidies for, 466; traffic returns of, 465, T\$58

Production, control of, 117, 123, 129;

in Japanese empire, 13-15, T 6
Provisional Industrial
Council, 114, 130, 131, 133
Public bonds 28-8 Tes 24 25 412

Public bonds, 36-8, T 25, 24, 25, 413-414, 415, 417

Public finance, 33-39, T 21, 22; expansion of government expenditures, 34-37, T 22, 23

Pulp, demand and supply, 388, 390, *T 807*; import, 536, *T 415*; production, 78

Pyrethrum, export of, 520, T 397

Quicksilver, 74, 75

Railway cars, 306, T 255, 307-308, T 254

Railways, 15-16, 458-466; Construction Law, 459; freight rates, 113,
 T 82; Nationalization Law, 463, 467; private, 463-466; State, 459-463, 467

Ramie, See HEMP, etc.

Rationalization, Bureau of, 114-116, 133; in cotton spinning industry, 239; in railway traffic, 462; in the glass industry, 344; movement, 114, 130-135; result of, 97, 100

Raw cotton, consumption, 237, T 173; imports, 236-237, T 175, 528, T 406, 529, T 407; imports from U.S.A. 592, 593; imports from British India, 557-558; domestic production, 74, 77, 78, 167

Raw materials, 491, 493, T 370; agricultural, 166-168, T 109, 110, 111; cost of, 493; imports of, 535, T 414; foreign trade, 499-500; self-sufficiency in, 74-79, T 39-45; sources of, 72-80; used in industrial production and import ratio, 493, T 370

tion and import ratio, 493, T 370
Raw silk, domestic consumption, 265, 266, T 195; examination for, 264; export of, 253, 263-265, T 194, 508, T 382; export to U.S.A., 592, T 469; foreign trade, 232, T 172; government control of, 269; output of, 252, T 184; production of, 259, T 189; quotation of, 265, T 193; trade, 263-266; system of transaction, 263-265

Raw wool, See Wool

Rayon industry, 272-281; Rayon Manufacturers' Association, 280; business results, 281, T 206; international position, 273, T 197; organized control, 119, 280; productive capacity of principal manufacturers, 280; restriction of

production, 278; structure of, 279–281; raw material, 232

Rayon tissues, 275-277; exports of, 276-277, T 203, 511-512, T 385; foreign trade of, 232, T 172; production of, 275, T 201, 202

Rayon yarn, cost of production, 278, T 205; domestic consumption, 275, T 200; export, 274-275, T 199, 512, T 386; import, 274-275, T 200; output, 272-274, T 197, 198, 275, T 201, 276, T 202, price, 277-278, T 204 Refrigerating plants, 460

Resins, 340, T 264

Rice, 378, consumption per capita 56; import from Chosen and Taiwan, 484; rice policy, 176-178; production, 156, T 100, 157-160, T 108, 103; Control Law, 118, 177, 456; Investigation Council, 176; Adjustment Special Account Law, 176

Rising Sun Petroleum Co., 215 Rubber belting, 398, 394

Rubber shoes, 397, 398
Rubber industry, 393-399; Japanese plantations, 395, T \$10; organized control, 397; labour conditions, 395-397, Manufacturers' Association, 397; sources of raw material, 394-395

Rubber manufactures, export and import of, 397-399, T 812-314; production, 393-394, T 809
Rural indebtedness, 174
Rye, production of, 156, T 100

Sake, output of, 373, T 291
Salt, 56, 55, T 31, 74, 76, 337-339, T

Salvador, Japanese trade with, 610, T 415

Savings banks, 409, 410, 418-419; funds of, 419, T 326; investments by, 419, T 326; legislation, 420; number and capitalization, 413, T 322

Scandinavian countries, Japanese trade with, 588-590, T 466
Scientific management, 130, 133
Scrap iron, 200, T 138, 532, T 410
Sea freight rates, 112, T 80, 113, T 82
Semi-manufactures, foreign trade in,

499-500, T 374

Serge, production of, 285 Sericulture, 164–166, *T* 108, 255–258 See Cocoons

Shell of mollusca, 74, 77 Shellac, 74, 78

Shibaura Engineering Works, 305 Ship improvment plan, 48, T. 30, 300, 470; society, 471

Shipbuilding industry, 300-302, building capacity, 303; business results, 296-298, T 225; control, 133; cost of construction, 301, 302

Shipping, business results of companies, 475, T 362; present conditions, 471, T 358; subsidies, 470, 471, T 357

Siam, Japanese trade with, 554, T 432, 565-566, T 446

Silica sand, 74, 76

Silk industry, 251-271; characteristics, 251-252; control organs, 267-269; future prospects, 269-271; development and present situation, 253-254; government policy, 267; organized control, 119

Silk-reeling industry, 258-263; capitalization, 261-262; control, 268; financial results, 262, 263, *T* 192; legislation, 118, 268; number of tives, 261, *T* 191; production, 231, *T* 171

Silk tissues, export, 232-233, 266, T 196, 269, 512, T 383; production, 266, T 196

Silkworm eggs, State control of, 267 Silver, 74, 75, 196–197, T 132, 134 Simplification, industrial, 131–134 Sino-Japanese Reciprocal Tariff, 642

Small-scale industries, importance of, 63-65; control of, 115-116, 131; financial facilities for, 132, 410, 427

Social conditions, 44-45, 69-70 Soda, 74, 76, 329, T 254

South Africa, Union of, Japanese trade with, 610, T 485, 613-614, T 490

South America, Japanese trade with, 597-606; adjustment of trade relations, 620

South Manchuria Railway Co., 87, 89, 93

South Sea Mandated Islands, area of, 54; trade with, 482, 483, T 364

Soviet Russia, Japanese trade with, 581, T 469, 585-588, T 464, 465

Soya beans, import of, 161, *T 104*, 539, *T 420*; production, 156, *T 100*, 161, *T 104*

Spain, Japanese trade with, 594, T 467

Special banks, 420-421; employment of funds of, 421, T 327; investments by, 421, T 327; number and capitalization, 413, T 322

Spinning and weaving machines, 323-325, T 246, 247, 320, T 248, 325, T 251

Spun silk, 269

Standardization, industrial, 131, 132, 133, 134

Standard of living, 58, 68, 69, 73, 635

Standard-Vacuum Oil Co., 215

State railways, 459–463; capital and profits, 461, T 548; coal and electric power consumption, 460, T 547; goods traffic, 459, T 546, 550; passenger traffic, 459, T 546; traffic returns, 462–463

Steam turbines, 319, 323, 324, T 247, 249; See also Prime Movers

Steel, See IRON AND STEEL

Straits Settlements, Japanese trade with, 554, T 432, 562-564, T 442, 443
Straw products, production, 156, T 100
Subsidies, for industries, 47-48, T 28, 29; for association facilities, 46, T 28; for transportation, 48-49, T 30; for agriculture, 179-180, T 117, for ship improvement, 474-475, for shipping, 473-474, T 357; for private railways, 466

Sudan, Anglo-Egyptian, Japanese trade with, 612

Sugar industry, 362-367; business conditions, 367, T 281; cane production, 166, T 109; import and export, 365-366, T 280; in Taiwan, 363-364, T 279, 280; international position, 365, T 281; organized control, 120, 121; production, 55, T 31, 362-365, T 276, 277

Sulphate of ammonia, production, 74, 76; export, 520, T 396; import, 533, T 411

Sulphur, 74, 76, 196, T 132, 197, T 133
 Sulphuric acid, 196, T 132, 329, T 254
 Surtax, municipal and prefectural, 110

Sweden, Japanese trade with, 580, 581, T 459, 588-590, T 466

Switzerland, Japanese trade with, 580, 581, T 459, 585, 586, T 463

Syria, Japanese trade with, 568, *T 448*, 570-571

Taiwan, canned pineapple, 378-379, T227; capital invested, 87, 89; external trade of, 484-485, T365; population, 14, T6, 56, 57; sugar industry, 363-364, T279, 280; tea industry, 382, T300, 302; trade with Japan proper, 481-484

Tannin, 78, 340

Taxation, 109-111: business profit

tax, 109, 110, T78; emergency profit tax, 39; income tax, 109, 110, T78; in relation to corporation income, 110, T78; national, 109, 110, T77; prefectural, 110; local, 109, 110, T77

Tea, 381-384; export, 382-384, T 301, 302, 523, T 400, 524; production, 156, T 100, 382, T 300

Telegraphic and telephonic instruments, 310, T 238, 314; exports and imports, 314, T 243

Tenancy, 154-155, T 99, 179-180, T

Textile industry, 229-293, 492; exports, and imports, 230-233, T 172; number of factories and operatives, 229-231, T 171, production, 231, T 171; raw materials, 166, T 109, 526-530, T 404-408

Timber, export, 524-525, T 401; import of, 533, T 411; production, 74, 77, 78

Tin, 74, 77, 78, 196, T 132, 197, T 134, 531, T 409

Tinned and bottled foodstuffs, See CANNED FOODS

Tobacco, 399-403, cultivation, 400, T 316; Government monopoly, 400; imports and exports, 401, T 317, 403, T 319; production 116, T 109, 402, T 318; See also LEAF TOBACCO and CUT TOBACCO

Tokyo Electric Co., 316
Tokyo Electric Light Co., 218
Tokyo Marine and Fire Insurance
Co., 441, 442, 444, 445, 447
Tops, import of, 282, T 207

Toshin Warehouse Co., 457

Toyoda Automatic Weaving Machine Mfg. Co., 324

Toys, export of, 526, T 403

Trade conventions and agreements, 118, 618-620; with Australia, 624; with British India, 618; with Egypt, 610, 620; with Great Britain 619; with the Netherlands East Indies, 618; with United States, 619

Trade Protection Law, 620-621 Tramp shipping, 476-478, T 360

Transfer savings, 424, 425 Transformers, 313

Transportation, 48-49, 458-475; land, 458-468; marine, 468-475; number of companies and paid-up capital, 88, T 53, 54

Trawling, 184, T 118, 187, T 120 Trucks, 472, T 354

Trust Business Law, 421

Trust companies, 412, 413, 414, 421-423, 427; investment of funds, 422, T 328; money in trust, 83, T 47

Tungsten, 74, 75, 196, T 132

Turkey, Five-Years Industrialization Plan and Japanese exports, 572; Japanese trade with, 571-572, T 448, 451; Provisional Reciprocal Trade Agreement, 572

Tyres, 397, 398; export and import of, 402, T 310

Unemployment 13, T 5

United States, cost of production in, 95; customs duties in, 110; Japanese trade with, 591, T 468, 469; money rates in, 108; natural resources of, 72, 73; wages in, 102

Uruguay, Japanese trade with, 598,
 599, T 474, 600, 601, 605-606, T 480
 Varnish. See Paint. etc.

Vegetable oils, export of, 518, T 394, 519; materials, 167, T 111; production, 74, 77, 328, T 253, 333, T 259, 343

Vegetables and fruits, foreign trade, 162, T 105; production, 162, T 105

Vehicle industry, 302-309; business results, 299, T 225; development

302-305; number of factories and operatives, 303, T 232; production cost factors, 303, T 233; production, 303, T 232; exports and imports, 304, T 234

Vessels, launched, 301, T 228; prices for new tonnage, 302, T 231; See also Shipbulling industry

Venezuela, Japanese trade with, 610, T 415, 617

Wages, 19-21, 43, T12, 96-98; average, per hour, 97, T61; cost of, in cotton spinning industry, 242, T178; fixed, per day, 98, T62; international comparison of, 102, T68, 103, T69; of female labour, 98; per day, in principal industries, 98, T62; percentage to total production, 97, T61

Warehouses, bonded, 456; companies 453, T 342; business results 345, 455; business expansion and division of functions, 453; centralized control, 456-457; historical survey, 452; outline of present condition, 454; principal mooring equipment, 454, T 345; special, 456

Warehousemen's Association, 457, 461

Warehousing Law, 457

Water-power, resources, 55, 72; utili-

Weaving machines, See Spinning and weaving machines
Welfare work, 102; cost of, 103
Whaling, 184, T 118, 187, T 120

zed. 55

Wheat, 54-55; acreage 54; consumption per capita, 55; foreign trade, 161, T 104, 540-541, T 421; produc-

tion, 55, T31, 156, T100, 160-161, T104; imports sources of, 371-372, T289
Wheat flour, See Flour milling in-

DUSTRY
Window glass, 346–348, T 268
Wood, See TIMBER

Wool, 74, 77, 282, T 207, 529-530, T 408
 Woollen Industry Association, 283, 288
 Woollen industry, 71, 281-289; business results 288-289, T 218; forms

ness results, 288-289, T 218; forms of enterprise, 287-288; in Aichi prefecture, 290; raw material, 284; number of mills, operatives, and production, 231, T 171; number of spinning machines, 283 T 209; organized control, 288; wages, 288, T 217

Woollen and worsted tissues, exports, 286-287, T 215, 512-513, T 387; im-

286-287, T 216, 512-513, T 387; imports, 286, T 214; production, 285, 287, T 213, 216

Woollen and worsted yarns, 232-233, T 172; 283-285; export, 284, T 211; import, 284, T. 210

Workers, number of, 63, 64, T 36;

productivity of, 100-101, T 66, 67

Yield, on company debentures, 107, 108, *T 74*, 76
Yokohama Specie Bank 407, 408, 409, 410, 420, 614, 643

Zinc, 74, 75, 196, T 132, 197, T 134, 531, T 409 PRINTED: the 20th May, 1936. Published: the 25th May, 1936.

COMPILED BY

MITSUBISHI ECONOMIC RESEARCH BUREAU.
REPRESENTATIVE: MR. TOKUJI NAGAOKA,
MARUNOUCHI S, TOKYO, Japan.

PUBLISHERS: MACMILLAN & COMPANY, LTD., St. Martin's Street, London, W. C. England.

PRINTED BY HOSOKAWA PRINTING Co. Ltd., Gines 4, Tokyo, Japan.

DISTRIBUTORS IN JAPAN:

MITSUBISHI ECONOMIC RESEARCH BUREAU,
MATUROUCHI 3, TOKYO, Japan.