DEPARTMENT OF COMMERCIAL INTELLIGENCE AND STATISTICS, INDIA

ANNUAL STATEMENT

OF THE

Sea-Borne Trade of British India

WITH THE

British Empire and Foreign Countries

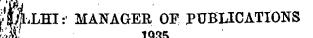
For the fiscal year ending 31st March, 1934

VOLUME II.

Abstract and detailed tables of the trade and shipping with each country and at each port, and tables relating to the trade of the French Possessions in India.

Published by order of the Governor-General in Council





[No. 2786.]

List of Publications of the Department of Commercial Intelligence and Statistics, India.

- Publications noted below are obtainable from-In India:-The Manager of Publications, Civil Lines, Delhi: Sale Depôt at 8, Hastings Street, Calcutta. In Europe and America:

 The Secretary to the High Commissioner for India, "India House," Aldwych, London, W. C. 2. Also from all Agents for the sale of Government publications. Remittances should be made either through a bank or by postal or money order and should include forwarding (i.e., Packing and Postage) charges as indicated in brackets after each price.
 - [All communications regarding supply on payment and subscriptions and all payments for subscriptions and advertisements should be made direct to any of the aforesaid officers as the case may be.]

WEEKLY.

1. Indian Trade Journal (Estd. 1906).—Issued on Thursdays.

Annual, half-yearly and quarterly rates of subscription with

Supplements and quarterly index:—Indian (including postage): R15 (without postage R13), R7-8, R3-12 and Foreign (including R15 (without postage R13), R7-8, R3-12 and Foreign (including postage): R19-8, R9-12, R4-14, respectively. Single copies (excluding postage):—Current issue As. 4 (la.); Back numbers, when available, for any number over three months old R1 each (la.); Foreign (including postage):—6 As. 6 p. and R1-2-6 for current and back issues respectively.

[Orders may be placed, with prepayment, for particular issues of the Journal, e.g., issues containing Crop Forecasts or those baring energial supplements.]

baving special supplements.]

MONTHLY.

- MONTHLY.

 2. Accounts relating to the Sea-borne Trade and Navigation of British India for April, 1935. R1-4 or 2s. 3d. (4a.) Yearly subscription R15 without postage and R18 post free.

 3. Monthly Statistics of Cotton Spinning and Weaving in Indian Mills, February, 1935. As. 2 or 3d. (1a.) Yearly subscription R1-8 without postage and R2-4 post free.

 4. Monthly Statistics of the Production of certain Selected Industries of India, December, 1934. As. 2 or 3d. (6p.)

 5. Indian Customs Revenue for May, 1935. One anna or 14d. (6p.) Yearly subscription R1-2 post free.

 6. Joint Stock Companies registered in British India and in the Indian States of Hyderabad, Mysore, Baroda and Travancore, March, 1935. As. 10 or 1s. (6p.).

 7. Trade at stations adjacent to Land Frontier Routes for March, 1935. As. 12 or 1s. 3d. (1a.)

 8. Raw Cotton Trade Statistics (Rail and River) for January, 1935. R1-10 or 2s. 9d. (2a.)

 9. Exports of Indian Artware and Sports Goods for August, 1934. R1 or 1s. 9d. (1a.)

 10. Kathiawar Trade Statistics, February, 1935. R3-2 or 5s. 6d. (1a.)

 11. Accounts relating to the Coasting Trade and Navigation of British India for March, 1935. R3-12 or 6s. 6d. (4a.)

 12. Accounts relating to the Inland (Rail and River-borne) Trade of India for January, 1935. R2 or 3s. 6d. (2a.)

 QUARTERLY.

QUARTERLY.

13. Wholesale prices of certain staple articles of trade at selected stations in India during the months of January to March, 1935. (No. 1 of 1935.) As. 5 or 6d. (6p.)

ANNUAL.

- 14. Review of the Trade of India in 1933-34 (60th issue). R2-8

- Review of the Trade of India in 1933-34 (60th issue). R2-8 or 4s. 6d. (7a.)
 Review of certain main items of foreign trade during the calendar year 1933. As 14 or 1s. 6d. (6p.)
 Accounts relating to the Sea-borne Trade and Navigation of British India for the calendar year 1934. R1-12 or 3s. (2a.)
 Annual Statement of the Sea-borne Trade of British India with the British Empire and Foreign Countries:

 Vol. I.—Abstract and detailed Tables of Imports and Exports for 1933-34 (68th issue). R19-12 or 31s. (R1-10.)
 Vol. II.—Abstract and detailed Tables of Trade and Shipping with each country and at each Port, and Tables relating to the trade of the French Possessions in India for the fiscal year ending 31st March, 1933 (67th Issue). R14 or 22s. 6d. (R1-8.)

 Statistical Abstract for British India (with Statistics, where available, relating to certain Indian States) from 1922-23 to 1931-32 (11th issue). R4-12 (10a.)
 Agricultural Statistics of India:

 Vol. I.—British India—for 1931-32 (48th issue). R5-8 or 9s. 10d. (4a.)
 Vol. II.—Indian States—for 1931-32 (48th issue). R4-8 or

- Vol. II.—Indian States—for 1931-32 (48th issue). R4-8 or 7s. 6d. (4a.)

 20. Agricultural Statistics of British India (Provisional), 1933-34

- 20. Agricultural Statistics of British India (Provisional), 1933-34 (20th issue). As. 4 or 5d. (1a.)
 21. Estimates of Area and Yield of Principal Crops in India, 1933-34. (36th issue). R1-2 or 2s. (3a.)
 22. Indian Tea Statistics, 1933. (39th issue.) As. 8 or 10d. (2a.)
 23. Indian Coal Statistics, 1933. (17th issue.) R1-6 or 2s. 3d. (2a.)
 24. Indian Rubber Statistics, 1932. (15th issue.) As. 4 or 5d. (6p.)
 25. Indian Coffee Statistics, 1932-33. (15th issue.) As. 6 or 8d. (1a.)
 26. List of cotton pressing factories with names of owners and particulars of marks allotted to them in the different provinces of British India and certain Indian States for the season 1934-35. (10th issue.) As. 12 or 1s. 3d. (1a.)

- Joint Stock Companies in British India and in the Indian States of Hyderabad, Mysore, Baroda, Gwalior, Indore and Travan-core, 1931-32 (18th issue). R6-12 or 10s. (6a.)
- 28. Statistical Tables relating to Banks in India, 1932 (19th issue). R1-12 or 3s. (3a.)
- Statistical Statements relating to the Co-operative Movement in India during the year 1932-33 (15th issue). R1-10 or 2e. 9d. (3a.)

BIENNIAL.

Large Industrial Establishments in India, 1931 (11th issue).
 R3-10 or 6s. 3d. (5a.)

QUINQUENNIAL.

- 31. Quinquennial Report on the average yield per acre of principal crops in India for the period ending 1931-32. R1-14 or 3s. 3d. (2a.)
- 32. Live-stock Statistics, India, 1929-30. As. 4 or 5d. (la.)
- 33. Index Numbers of Indian Prices, 1861—1931 (3rd issue). or 2s. (5a.) Addenda for 1932 and 1933 are available. Anna l each or 1½d. (1a.)
- 34. Accounts of the Trade of the Portuguese Possessions in India for the five calendar years 1921-25. (Supplement to Vol. II of the Annual Statement of the Sea-borne Trade of British India.) As. 12 or 1s. 3d. (2a.)

MISCELLANEOUS.

- 35. Crop Forecast. (Published in the Indian Trade Journal, the due months are in brackets.) Per copy of the Journal As. 4 (la.); and Foreign 6 Annas 6 pies post free. (Vide item No. 1.) Rice.—1st (October), 2nd (December), Final (February).
 - Wheat.—1st (January), 2nd (March), 3rd (April), 4th (May), Final (August).
 - Cotton—1st (August), 2nd (October), 3rd (December), Final (February), Supplementary (April).
 - Linseed, Rape and Mustard (Winter oilseeds)—1st (January), 2nd (March), Final (June).
 - Sesamum (til or jinjili)—1st (September), 2nd (October), Final (January), Supplementary (April).
 - Groundaut-let (August), 2nd (October), Final (February). Castorseed-February.
 - Sugarcane-lst (August), 2nd (October), Final (February).
- 36. Registration and Publication of Statistics relating to the Seaborne Trade and Navigation of British India. R3-2 or 4s. 9d. (Out of print.)
- A Manual on the preparation of Crop Forecasts in India. As. 8 or 9d. (Out of print.)
- Cotton Map of India, No. 1.—Showing the different varieties of cotton grown in the different districts and States in India. R1 or 1s. 9d. (1a.)
- [All communications relating to the supply of Maps on payment shoul! be addressed to the Officer-in-Charge, Map Record and Issue Office, 13, Wood Street, Calcutta.]
- 39. Crop Atlas of India. (1925 Edition.) R3-4 or 5s. 9d. (6a.)
- Alphabetical Index of the Commodities that enter into the Foreign Sea-Borne Trade of British India, R7-8 or 12s. (6a.)
 Quinquennial Catalogue of the Commodities that enter into the up to 30th April, 1932. Price Rs. 8 or 13s. 6d. First Supplement to the catalogue brought up to December, 1933. Price Rs. 6 or 2s. 3d. R1-6 or 2s. 3d.
- Directory of exporters of Indian produce and manufactures (8th edition). As. 8 or 10d. (3c.)
- *SPECIAL SUPPLEMENTS TO THE "Indian Trade Journal".
- Review of the Sugar Industry of India, 1932-33. As 5d. (la.) (Supplement to the issue of 5th July 1934.) Annas 4 or

- 5d. (1a.) (Supplement to the issue of 5th July 1934.)
 44. Note on Tobacco. As. 2 or 3d. (1a.) (Supplement to the issue of 24th September 1931.)
 45. Glossary of Raw Cotton Trade Terms. Anna 1 or 1½d. (1a.) (Supplement to the issue of 21st June 1928.)
 46. Glossary of Terms relating to Hand-made Cotton Fabrics. As. 2 or 3d. (1a.) (Supplement to the issue of 3rd July, 1930.)
 47. Glossary of Terms relating to Hides, Skins and Leather. As. 8 or 10d. (1a.) (Supplement to the issue of 12th January, 1933.)
 48. Indian Customs Tariff (11th issue). Reprint of the first and second Schedules appended to the Indian Tariff Act, XXXII of 1934 (as in operation on 1st January, 1935), showing the rates of Customs duty levied on goods imported into, and exported from, British India, together with the tariff values fixed for certain articles under Government of India, Commerce Department, Notification No. 73-T. (28), 34, dated the 15th December, 1934, for the purpose of assessment of Customs duties during the twelve months January to December, 1935. As. 4 or 5d. (2a.) (Supplement to the issue of 27th December, 1934.)

Publications issued by the Statistical Research Branch of the Department of Commercial Intelligence and Statistics, India. 49. Monthly Survey of Business Conditions in India, February, 1935. R1-8 or 2s. 6d.

[All communications relating to the free supply of Statistical Research Branch publications should be addressed direct to the Director-General of Commercial Intelligence and Statistics, Statistical Research Branch, Simla or New Delhi (during cold weather).]

DEPARTMENT OF COMMERCIAL INTELLIGENCE AND STATISTICS, INDIA

ANNUAL STATEMENT

OF THE

Sea-Borne Trade of British India

WITH THE

British Empire and Foreign Countries

For the fiscal year ending 31st March, 1934

VOLUME II.

Abstract and detailed tables of the trade and shipping with each country and at each port, and tables relating to the trade of the French Possessions in India.

Published by order of the Governor-General in Council



DELHI: MANAGER OF PUBLICATIONS

CHART 1.

(a) Variations in the Trade of British India with principal countries during the ten syears ending 1933-34 as compared with averages of the pre-war, war and post-war quinquennia.

IMPORTS (I).

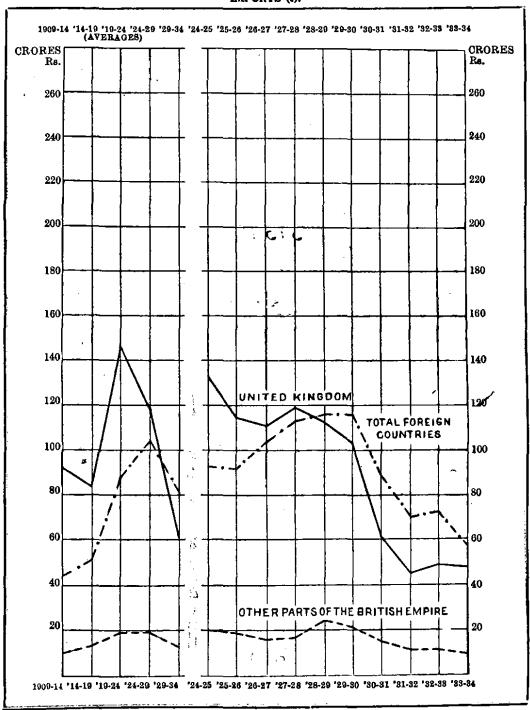


CHART 1.

(a) Variations in the Trade of British India with principal countries during the ten years ending 1933-34 as compared with averages of the pre-war, war and post-war quinquennia.

IMPORTS (II).

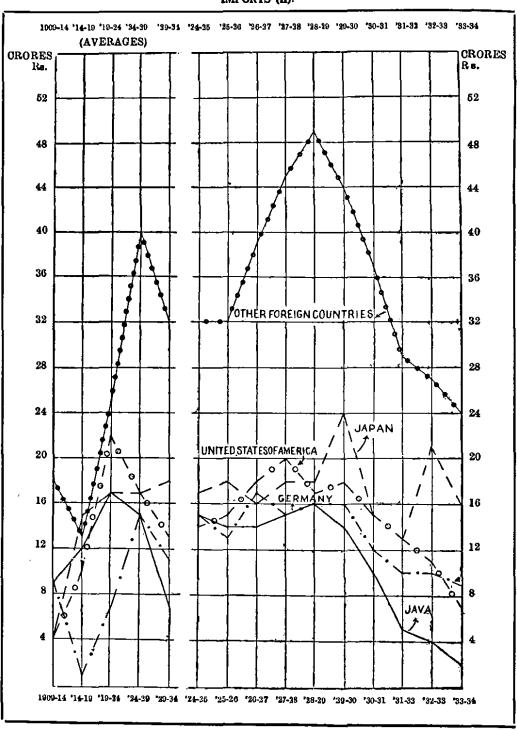


CHART 1.

(b) Variations in the Trade of British India with principal countries during the ten years ending 1933-34 as compared with averages of the pre-war, war and post-war quinquennia.

EXPORTS.

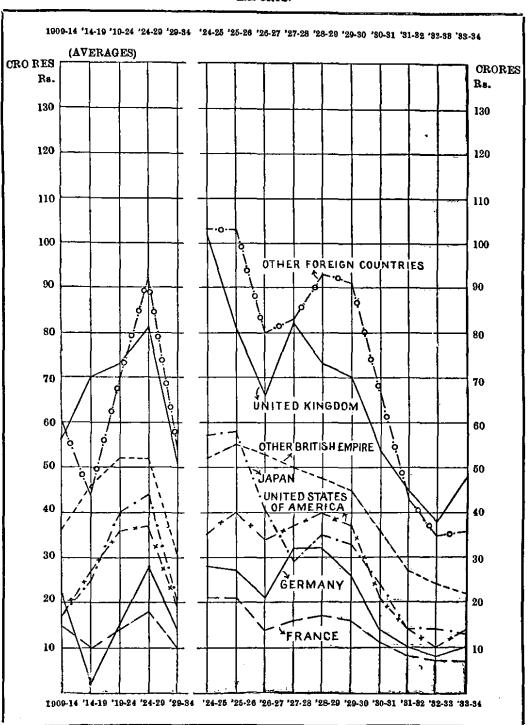


CHART 2.

(a) Variations in the shares of the principal countries in the import trade of British India during the ten years ending 1933-34 as compared with averages of the pre-war, war and post-war quinquennia.

IMPORTS.

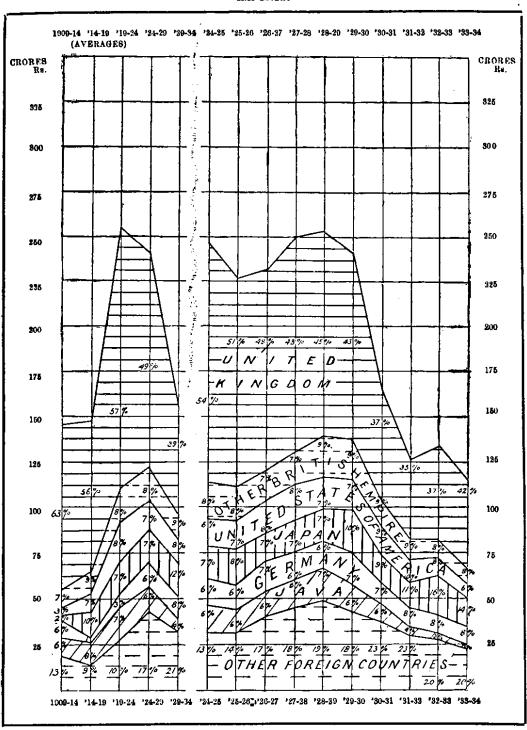
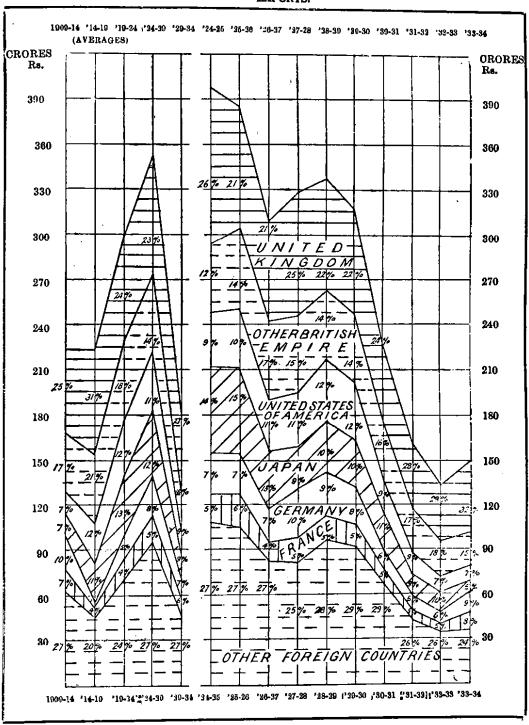


CHART 2.

(b) Variations in the shares of the principal countries in the export trade of British India during the ten years ending 1933-34 as compared with averages of the pre-war, war and post-war quinquennia.

EXPORTS.



INTRODUCTORY NOTE.

- 1. Scope of the Returns.—The object of this Volume is to arrange the statistics of the sea-borne trade of India according to the principal countries with which trade is carried on, and the principal ports in India through which such trade passes. Imports are classified as received from the countries from which they have been consigned and exports are credited to the countries of final destination. Detailed information regarding shipping is also given in this Volume.
- 2. Statistical year.—All tables given in this Volume cover the five official years, April to March, 1929-30 to 1933-34, except the shipping tables Nos. 8 and 9 which show figures for 1933-34 only.
- 3. Abstract Tables.—Tables 1 to 7 and 10 show for each of the years 1929-30 to 1933-34 the shares of each principal country in the total import, export, and re-export trade.

Table 1 shows the total value of the imports of merchandise and treasure from each principal country, table 2 gives similar details of the exports, including re-exports, and table 3 shows separately the total figures of the exports and re-exports of merchandise only. In these three tables the countries are grouped into (1) the British Empire and (2) Foreign countries.

In tables 4 to 7 are given the shares of each principal country in the totals, imports, exports, and re-exports of merchandise, the countries being grouped geographically within each Continent.

Table 8 shows the shares of each maritime province in the total imports and exports, including re-exports, of private merchandise and treasure. Similar details for Government stores and treasure are given in table 9.

In table 10 is shown the total trade in merchandise of each maritime province with each principal country.

Table 11 shows the total imports and exports of merchandise and treasure separately at each port.

- 4. Trade at Ports.—Table 12 shows the quantities and values of the principal articles of merchandise, imported into and exported from each of the chief ports (Calcutta, Balasore, Bombay, Karachi, Fort St. George and Rangoon). The information as regards the chief ports in this table relates to the quantities and values of the principal articles of merchandise entered for export or cleared for import by the Customs at the chief ports. Imported goods, though landed at the ports to which they are accredited, may afterwards be carried in coasting vessels to other ports before passing into consumption. Thus these returns are not, strictly speaking, an exact indication of the imports and exports passing through each port.
- 5. Trade with countries.—Table 13 shows the quantities and values of the principal articles of merchandise, imported from and exported to each principal country, the countries being arranged geographically within each Continent. The trade in each article is recorded separately when its value is R10,000 or more. If the value of the trade in any particular article is less than the limit stated, it is generally grouped under the head "all other articles of merchandise".

The articles are arranged in alphabetical order as in Volume I, provision being made for grouping together within the alphabetical order such articles as are related industrially or commercially.

6. Customs Revenue.—Tables 14, 15 and 16 give details of the Customs duty collected (a) on imports and exports at each port in each province, (b) in respect of the principal and other articles of imported merchandise, and (c) in respect of the dutiable articles of exported merchandise. In tables 15 and 16 the arrangement of articles follows the classification in the tariff schedules. Table 17 gives the amount of drawbacks paid and duties refunded on the principal and other articles imported and exported.

- 7. Dutiable articles allowed free of duty and Bonded goods.—Table 18 shows the dutiable articles of imported merchandise allowed free of duty for the use of private individuals and institutions, and table 19 shows the quantity of certain principal articles of merchandise imported, which remained in customs bonded warehouses on the last day of each of the official years 1929-30 to 1933-34. The figures do not, however, include duty-paid goods lying in the warehouses outside customs authority.
- 8. Trade of Aden.—The tables relating to the Trade and Navigation of Aden which used to be incorporated in this volume have been excluded therefrom; the statistics will, however, continue to be available from a separate publication entitled "Trade and Navigation report of Aden".
- 9. Trade of the French and Portuguese Possessions in India.—The trade is recorded in separate sets of tables, the trade of the French Possessions being for the five years ending 31st March, 1934. Accounts of the trade of the Portuguese Possessions in India for the five calendar years 1921 to 1925 were published as Supplement to the Annual Statement of the Sea-borne Trade of British India.
- 10. Shipping Foreign Trade.—Entrances and clearances of vessels.—Vessels bringing cargo from more than one Foreign Port are recorded as entering from the more distant port at which cargo for British India was embarked. Vessels with cargo departing from British India for more than one Foreign Port are recorded as clearing for the most distant port at which cargo from British India is to be disembarked.

Vessels in the Foreign Trade are recorded as entering on the voyage inwards at the first port at which cargo is discharged, and as clearing on the voyage outwards at the last port at which cargo is laden. If on their inward voyage they enter a port in British India to discharge only a part of their cargoes and then proceed to other ports in British India, their clearances and entries after arrival at the first port are recorded in the Coasting Trade, whether they ship "Coasting Cargo" or not, for the foreign voyage is deemed to have ended on arrival at the port where part of the cargo is first discharged. If vessels on the voyage outwards load with part cargo for a Foreign Port, and part for some other port or ports in British India, they are recorded at the first port of departure as cleared in the Coasting Trade and such vessels are again recorded as cleared in the Foreign Trade at the last British Indian port.

Vessels in ballast are recorded both as to entries and clearances in the same way as vessels with cargo.

The classes of vessels which are distinguished in the shipping tables are detailed below:—

British.—Steamers and square-rigged sailing vessels, flying the British flag and registered under the English Merchant Shipping Act, 1894, in any port in the United Kingdom or in a British Possession other than British India.

British Indian —Steamers and square-rigged sailing vessels, flying the British flag and registered under the Indian Merchant Shipping Act, X of 1841, or other enactment for the time being in force for the registration of ships in British India.

Native craft-

- (i) British.—Sailing vessels, not square-rigged, flying the British flag but not belonging to any port in British India or in Indian States.
- (ii) British Indian.—Sailing vessels, not square-rigged, belonging to ports in British India or in Indian States.
- (iii) Foreign.—Sailing vessels, not square-rigged, flying a flag other than the British flag or that of an Indian State.

Foreign.—Steamers and square-rigged sailing vessels flying a flag other than the British flag.

Abstract table 1 gives the total entries and clearances in each maritime province, and tables 2 and 3 show the countries from which the vessels entered or to which they cleared. In tables 4 and 5 is shown the nationality of these vessels. Tables 6 and 7 give the details of shipping at each port in each province. In tables 8 and 9 are shown for one year only the nationality as well as the countries

(from which entered or to which cleared) of vessels with cargoes and in ballast, respectively. Table 10 shows the number and tonnage of steam-vessels built at each port and table 11 gives similar details of vessels first registered.

- 11. Alteration in Countries.—The list of countries has been revised on the lines prescribed by the Committee set up in terms of Act 8 of the International Convention relating to Economic Statistics with effect from April 1933.
- 12 Charts.—Diagrams have been added, illustrating the variations in the import and export trade of British India with principal countries during the ten years ending 1933-34, as compared with averages of the pre-war, war and post-war quinquennia.

J. MATTHAI,

Director-General.

DEPARTMENT OF COMMERCIAL INTELLIGENCE AND STATISTICS, INDIA; Calcuta, 4th March 1935.

Volume II.

CONTENTS.

TABLES RELATING TO THE SEA-BORNE TRADE OF BRITISH INDIA.

No. of Table.		Pag
-	Charts illustrating (1) Variations in the Trade of British India with Principal Countries during the ten years ending 1938-34, as compared with averages of the pre-war, war and post-war quinquennia.	}fron piec
	(2) Variations in the shares of the Principal Countries in the Import and Export trade of British India during the ten years ending 1933-34, as compared with averages of the pre-war,	} "
	war and post-war quinquennia. Introductory Note	i—i
,	Contents	i⊽ —i2
ı	I.—ABSTRACT TABLES— Imports of Merchandise and Treasure (including Government transactions)—	
	From each Country. Value	
	Exports of Private Merchandise and Treasure—	
	To each Country. Value—	
2	(a) Total	
	(b) Indian Merchandise)	
3	(c) Foreign Merchandise	10
4	Total Trade (Imports, Exports, and Re-exports) in Private Merchandise with each	
	Continent	1
5	Import Trade in Private Merchandise with each Continent. Value	1
6	Export Trade in Private Merchandise (Indian) with each Continent	1
4	Re-export " " (Foreign) " " · · ·	2
:	Share of each Province in the Imports and Exports of Merchandise and Treasure . Value—	
ម	Private Trade	2
9	Government Stores and Treasure	2
10	Trade of each Province with each Country. Value	2
11	Trade at each Port. Value	3
	IL-DETAILED STATEMENT OF THE TRADE AT THE CHIEF PORTS-	
	Imports and Exports of Merchandise at Chief Port of each Province. Value—	
12	Calcutta	3
٠	Balasore	7(
1	Eombay	7
.	Karachi	114
_	Fort St. George	148
3	Rangoon	18(

No. of Table.			Pege.
	HI.—BETAILED STATEMENT OF THE TRADE WITH EACH COUNTRY—		
	I.—Europe—		}
13	United Kingdom (including Channel Islands)	•	209
:9	Irish Free State	•	248
es	U. S. S. R		249
••	Finland	•	250
21	Estonia	•	251
**	Latvia	•	252
#9	Lithuania	•	252
"	Sweden		253
"	Norway	•	258
"	Denmark	•	200
"	Poland (including Danzig)	•	263
**	Germany • • • • • • • • • • • • • • • • • • •	•	264
"	Netherlands • • • • • • • • • • • • • • • • • • •	•	285
,,	Belgium	•	297
.,	Luxemburg	•	309
. **	France , ,	• ,	310
"	Spain · · · · · · · · · · · · · · · ·	•	323
37	Gibraltar • • • • · · · · · · · · · · · · · · ·	•	325
,,	Portugal (including Azores and Madeira)	•	326
,,	Malta and Gozo • • • • • • • • • • • • • • • • • •	•	327
., }	Switzerland	•	328
,,	Italy (including Fiume)	•	332
,,	Austria		347
,,	Hungary		352
"	Czechoslovakia	.	352
P9	Jugo-Slavia (Kingdom of the Serbs, Croats and Slovenes)	.	356
"	Albania • • • · · · · · · · · · · · · · · · ·		357
	Bulgaria	.	357
,	Roumania	İ	358
;a {	Greece (including Crete)	,	359
**	Turkey, European	.	361
,,	Tuti cy, Asiatic	٠,	° 163
"	II.—Asia— Cyprus • • • • • • • • • • • • • • • • • • •		364
"	Syria	.	365
1	Palastina	•	
"	A CATOSOLILO	٠.	367

No. of Tables					,				•							Page.
	III.—DE	TAILED	STATI	SMEN.	r of 1	HE T	RADE V	HTIV	EAC	H COU	NTR	2- cor	utinue	 d.	-	
		-Asia-														
13		Aden a	and D	epend	enoies		,	,								368
**		Iraq			•		•									375
P 5		Maska	t Terr	itory	and T	rucial	Отар									382
**	1	Other 1	Native	State	s in .	Arabia	3.						1	:	,	38 7
**		Bahreir	ı Isla	nds							,					392
.,	ł	Iran	•	•	•	•			٠		ŧ		•		. }	396
,,		Henjar	n Isla	nd										د		403
n	1	Afghan	istan	•	•								•			404
**	1	Maldive	. BC			•	•							•	ŧ	405
29		Ceylon	(excl	uding	Maldi	ives)		-		,	٠		÷		.	406
,		Straits	Settle	ments			•						٨	,		420
13	l i	Federat	ed M	alay §	tates		•									434
"		Non-Fe	derat	ed Mai	lay St	ates										433
"		Sumatr	a .	٠		•	•					6		٠		436
,,		Java			•	•								3		438
**	ļ	Borneo	(Briti	sh and	Dutcl	h) .	,	4		ú			•	•		442
21		Celebes	and o	ther Is	lands	•	,									442
**	ł	Dutch N	ew G	uinea		e	v		•							443
**		Siam	•	•		•		•					,			448
,,		French-I	ndo-C	hina	•									-		446
,,		Philippn	es .		•		•								· .	448
97		Macâo	•								·	•		•		449
,,		Japan	•	•		• 1		•	•	•	•	•	•	•		450
99		Korea	•	•	• ,	•	•	•	•	•		•	•		•	463
"		Formosa.		• •		•		•	•	·	•	•	•	•	$ \cdot $	464
*		Hongkon	-	• •	• •	•	•	•	•	•	•	•	,	•	\cdot	46 4
" [China (ex Africa—	clusiv	e of H	ongkor	ig and	Macão		•	•	•	•	•	•	•	472
,		Egypt		_	_			ť								480
",		Tripoli (1	Libya!				•					•	•	•		485
	Life	Tonis .											•			486
.,	North Africa.	Algeria	ν.				•			•	•		•			487
"	ů,	Morocco	(Span	ish, F	rench,	and ?	l'angier			•	•					487
- is	ţ	Canary I	slands	в.	•	•	•		•	,	٠	•	•	•	$\cdot $	488
,,		Gold Coa	-		-							d) .	٠	•	\cdot	488
"	<u>_</u>	Nigeria (y of C	amero	one)	٠	,	•	• }	489
"	#	Belgian (•	· . •		•	•	•		490
"		British, F.		-	-						st Afri	ica.	i,	•	•	490
<u>"</u>	<u> </u>	Protector	ate of	: ≥outl	2 W est	Airi	;:B	•	•			•	•	•	•	490

o, of able.	j 1		Page
	III.—DE	TAILED STATEMENT OF THE TRADE WITH EACH COUNTRY—continued.	=
13	ш	Africa—continued. Union of South Africa	. 49
,,		Rhodesia	. 498
79		Portuguese East Africa	. 49
,,		Madagasear and Kerguelon	491
,,		Reunion	. 50
,,	•	Zanzibar and Pemba	. 50
,,	East Africa.	Kenya Colony	. 50
"	at A	Tanganyika Territory	50
,,	E	Uganda Protectorate	51
,,		Nyasaland Protectorate	. 51
"	i	Italian East Africa (Somáliland and Eritrea) . • • • • · ·	. 51
,,		Somáliland (British and French)	• 51
"		Abyssinia	. 51
,,		Anglo-Egyptian Sudan	- 51
n		Mauritius and Dependencies	• 52
"		Seychelles	. 52
,,		Socotra	. 52
	IV.—	America—	52
,		Pohomos	59
"		Bahamas Newfoundland and Coast of Labrador	F 0
"	أه		80
"	merics.	United States	. ً ا
"	< 4 <	Bermuda	
"	North	Cuba	55
"	22	Hayti and St. Domingo	.15
,		Porto Rico	55
"		West Indies (British and Foreign)	
,,		Mexico	. 65
,,	.	Gustemala	. 5 5
,,	meri	Honduras	- 55
,,	Central America.		• 5 5
,,	Cent		• 55
,,	'	•	. 55
"	•	Colombia	• 05:
,,			• 55
,,	.	Venezuela	. 5 5
,,	South America.	British Guiana.	. 55%
"	F qq	· · · · · · · · · · · · · · · · · · ·	558
,	Sot	Dutch Guiana	. E59
,,	ļ	Brazil	559
,,	·	Paraguay	560
,,		Uruguay	. 560

(viii)

No. of Table.								_									Page.
	IIL—	DETAI	LED S	TATE	MENT	r of	THE	TRA	DE 7	WITH	EAC	H O	DUNT	RY—	conclu	ded.	
	IV.	—Amer	ica—c	ontinue	d.												
13		Argent	ine Re	public (inclu	ding (the At	lantic	c Coa	st of I	Patago	o nia)					6 61
39 3	America	Chile (.	562
,,		Peru	•														5 62
"	South	Eouado	t .	•	•		•	•		٠	•	•	•	•	•		5 63
,,	82	Bolivia	•		•	•	•	•	•	•	•	•	•	•	•	٠	\$ 63
	· ▼-	-Austral	asia ar	id Ocea	nia	•				•						ļ	l
»	•	Com	nonwe	alth of	Austr	alia						•	. •	•			564
,,		Terri	tory o	f Papu	8		•	•			•	•	•	•	•	•	570
»		New .	Zealan	đ				•	•		•	•		•	•	•	571
,,		Fiji I	slands	, •	•	<i>,</i> •	•	•	•	•	•	•		•	•	•	572
,,		Haw	aii .	,•	.•	.•	·	,•	.•	.•	.•	•	•	•	•	•	573
,,		Other	Island	ts in the	Paci	fic	•	•	•	•	•	•	•	•	•	٠	574
	17 C	stoms	Duty.	Gross	amo	unt o	ollecte	ď—									
14 '	,	At e	ach Po	rt in ea	ich P	ZOV ÎD:	ce .		•		•		•				57ŏ
15		. On I	rincip	al and	other	Arti	cles in	aport	ed					•		.	579
16		On A	Article	expor	ted				•			•	•				603
	⊽Dr	awback:	and	Refund	is. A	Amou	nt—										,
17	+	On 1	rincip	al and	other	: Arti	cles im	porte	ed an	d exp	orted					. [605
18	VI. —D	utiable Valu		es of 2	Impe	rted A	dercha	ndise	allo	wed 1	Free '	of D	ıt y .	Quant	tity a	ind •	623
ļ	VIL-I	Bonded	Goods-	-	•												
19		Prin	cipal .	Articles	war	ehous	ed un	ler B	ond.	Qua	ntity	•.	•,	:	•	•	630
	νш.—:	TRADE:	of th	E FRE	nch	POSS:	ESSIO1	ns in	IND	IA (19	929-30	to 19	983-34)—		1	
1	IMPOR	TS ANI	EXP	ORTS	• 1		orne : reof	Fore:	ON A	ND C	DASTII	NG T	BADE-	_Tota	l Val	110	633
2	IMPOR	TS ANI	EXP	ORTS	•		ORNE . lue the		ign A	nd Co	ASTIN	o Tra	DE A	ВАСП	Port	<u>.</u>	633
. 3	IMPOR	TS .	•	•	•		ichand lia—V				h For	eign (Countr -	y and	Ports	in	634
4	EXPOR	TS .	•	•	•		HANDI:				'oreigi	a Cot	intry •	and l	Porta	ín	634
5	IMPOR	rs .	•	•	•	From disc	Forei	on Contity	ount and	ries – Value	-Prin	cipal .	Artiol	es of M	orcha	n• •	635
6	EXPOR	TS	•	•	• '	To Fo Ind	orrign lian Me	Cour	RTRIE idiso-	s—Pr –Qua	incipa ntity	d Arti and V	oles o alue	Forei	g n o n	d .	636
7	IMPOR'	rs .	٠	•	•	Fвом Que	INDIA antity	n Po and V	alue	Prino.	ipal A	rticle •	s of i	Meroha •	ndise		637
8	E XP OR	TS .	•	•	• '		rchand						f Fore	ign an	d Ind	ian •	638

(i**x**)

CONTENTS—concluded.

No. of Table,		Page.
	SHIPPING.	
	L-ABSTRACT TABLES-	
	Vessels Entered and Cleared with Cargoes and in Ballast. Number and Tonnage—	
1	Into and from each Province	640
	Trade with each Country—	
2	Vessels Entered with Cargoes and in Ballast. Number and Tonnage	642
. 3	,, Cleared ,, ,, ,, ,, ,, ,, ,, ,, ,, ,, ,,	646
	Nationality of Vessels—	V& 0
4	Vessels Entered with Cargoes and in Ballast. Number and Tonnage	0=
. 6	,, Cleared ,, ,, ,, ,,	65.
	Shipping at each Port	652
	Vessels Entered and Cleared. Number and Tonnage	-
6	(a) With Cargoes	A .
7	(b) In Ballast	654
		670
.	IL—DETAILED STATEMENT OF THE TRADE WITH EACH COUNTRY AND NATIONALITY OF VESSELS (1933-34)—	
	Vessels Entered and Cleared. Number and Tonnage—	
8	(a) With Cargoes	684
Ø	(b) In Ballast	696
, i	HI.—VESSELS BUILT (1929-30 to 1933-24). Number and Tonnage	0.0
10	At each Port	704
11	IV.—VESSELS REGISTERED (1929-30 to 1933-34). Number and Tonnage	
11	At each Port	708
	INDEX	713

INDEX TO TABLES 1 TO 13

COUNTRIES AND PURTS	Imports	Exports	COUNTRIES AND PORTS	Imports	Expo: ts
Abyssinia	Page 4, 5, 17, 617	Page 8, 9, 12, 18, 19, 21,	Dutch New Guines	Page 4, 5, 443	Page 8, 9, 12, 13, 14, 18,
Aden and Dependencies	2, 3, 16, 368-369	517 6, 7, 10, 11, 18, 20,	,, West Indies	4, 5	443
Adirampatnam	33	970-874 38	Ecuador	4, 5, 17, 563	19, 563
Afghanistan		8, 9, 12, 13, 18, 20,	Egypt	4, 5, 17, 480-481	8, 9, 12, 13, 19, 21,
Africa-	4 5 17 5 0	404-405	Estonia	2, 3, 16, 251	481-485 6, 7, 10, 11, 18, 251
Italian East	4, 5, 17, 513	8, 9, 12, 13, 19, 21, 514-516	Faikland Islands		19, 558
Portuguese East	4, 5, 17, 405-496	8, 9, 12, 13, 19, 21, 496-499	Federated Malay States	2, 3, 16, 484	6, 7, 10, 11, 18, 20, 434-4-6
" West	17, 490	6, 7, 8, 9, 10, 11, 12,	Fiji Islands	2, 3, 17, 572	6, 7, 10, 11, 19, 21, 572-573
Akyab	36	13, 19, 490 33	Finland	2, 3, 16, 250	6, 7, 10, 11, 18, 20, 250-251
Albanta	4, 5, 16, 357	6, 7, 12, 13, 18, 357	Formosa	4, 5, 16, 461	8, 9, 12, 13, 18,
Algeria	4, 5, 17, 487	8, 9, 12, 13, 19, 487	Fort Saint George	32, 148-173	32, 174-179
Ammapatnam	34	34	France	2, 3, 16, 310-317	6, 7, 10, 11, 18, 20, 317-322
Anglo-Egyptian Sudan	2, 3, 17, 517	6, 7, 10, 11, 19, 21, 517-519	French Indo-China	4, 5, 16, 446	8, 9, 12, 13, 18, 20,
Argentius Republic	4, 5, 17, 561	8, 9, 12, 13, 19, 21, 561	"West Africa	••••	493
Austria	4, 5, 16, 347-350	6, 7, 12, 13, 18, 20, 351	" Possessions in West Africa.	17, 490	490
Badagara	35	35	,, Somaliland	4, 5	8, 9, 12, 13
Bahamas	****	6, 7, 10,11, 529	Germany	2, 3, 16, 264-278	6, 7, 10, 11, 18, 20, 279-284
Bahrein Islands	2, 3, 16, 802	6, 7, 10, 11, 18, 20, 392-396	Gibraltar	2, 3, 16, 325	6, 7, 10, 11, 18, 20, 325-326
Balasore	30, 76	30, 76	Gold Coast	••••	480
Bassein	36	36	Gopalpur	32	32
Belgian Congo	490	490	Greece (including Crete)	4, 5, 16, 350	6, 7, 12, 18, 18, 20, 359-360
Belgium	2, 3, 16, 297-305	6,7, 10, 11, 18, 20, 306-809	Guatemala	,	8, 9, 12, 13, 19, 551
Bengal	22, 23, 30	22, 23, 30	Guiana (British)		6, 7, 10, 11, 19, 21, 558
Bermuda	*****	6, 7, 10, 11, 19, 551	,, (Dutch)		19, 559
Bihar and Orissa	22, 30	22, 80	Hawail	4, 5, 17, 573	8, 9, 12, 13, 19, 21, 574
Bimiipatam	32	32	Haytland St. Domingo	4, 5, 17, 552	21, 552
Bolivia	••••	19,563	Henjam Island . • •	4, 5, 16, 403	8, 9, 12, 13, 18, 20, 401
Bombay	22, 23, 80, 77-101	22, 23, 30, 102-117	Honduras	******	8, 9, 12, 13, 19, 555
Borneo	2, 3, 16, 442	18, 20, 442	Hongkeng	2, 3, 16, 464-468	6, 7, 10, 11, 18, 20, 469-472 31
,, British	2, 3, 16	6, 7, 10, 11, 18, 20	Honsvar	31	6, 7, 12, 13, 18, 20,
" Dutch	4, 5, 16	8, 9, 12, 13	Hungary	4, 5, 16, 352	352 8, 9, 12, 13, 18, 20,
Brazil	4, 5, 17, 559	559-560	Iran	4, 5, 16, 396-398 4, 5, 16, 375-376	398-403 8, 9, 12, 13, 18, 20,
British Guiana	••••	6, 7, 10, 11, 19, 21, 558	iraq · · · · · ·	4, 0, 10, 310-310	377-381
,, Hondurus	14 400	6, 7, 10, 11, 19, 555 19, 490	iriah Frec State	2, 3, 16, 248	6, 7, 10, 11, 18, 248
" Possessions in West Africa .	17, 490	0, 7, 10, 11	Islands in the Pacific	••••	8, 9, 12, 13, 19, 574
,, West India Islands	2, 3 31 •	31	Italian East Africa	4, 5, 17, 513	8, 9, 12, 13, 19, 21, 514-515
Broach	4, 5, 16, 357	6, 7, 12, 18, 18, 357	Italy (including Fiume)	4, 5, 16, 332-342	6, 7, 10, 11, 18, 20, 343-346
Bulgarla	22, 23, 36	22, 23, 36	Japan	4, 5, 16, 450-450	8, 9, 12, 13, 18, 20, 460-463
Burma	80, 38-63	30, 63-75	Java	4, 5, 16, 438-439	8, 9, 12, 13, 18, 20, 439-441
G- W - t	35	35	Jugoslavia (Kingdom of the Scrbs, Croat and Slovenes).	4, 5, 16, 356	6, 7, 12, 13, 18, 356
	32	32	Karachi	31, 118-139	31, 140-147
Calingapatam	2, 8, 17, 526-528	6, 7, 10, 11, 19, 21,	Karika)	33	33
Canary Islands	4, 5, 17, 488	628-629 8, 9, 488	Karwar	31	31
Caunanore	85	35	Kenya Colony	2, 3, 17, 501-505	6, 7, 10, 11, 19, 21,
Celebes and other Islands	4, 5, 16, 442	8, 9, 12, 13, 18, 20,		34	505-600 34
Ceylon	2, 3, 16, 406-411	6, 7, 10, 11, 18, 20,		4, 5, 16, 463	8, 9, 12, 13, 18, 464
Chile	4, 5, 17, 562	411-419 8, 9, 12, 13, 19, 21,	l '	34	34
		562	Kulasekharapatnam	85	35
China	4, 5, 10, 472-476	8, 9, 12, 13, 18, 20, 476-479	Кувикруи	36	36
Chittagong	30	30	Latvia	2, 3, 16, 252	6, 7, 10, 11, 18, 252
Cocanada	32	32	Lithuania	s, 3, 16, 252	••••
Cochin	35	36	Luxemburg	2, 3, 16, 309	20
Colombia	4, 5, 17, 556	19, 21, 556	Macao	4, 5, 14, 16, 419	.,
Commonwealth of Australia	2, 3, 17, 564-567	6, 7, 10, 11, 19, 21, 567-570	Madagascar and Kerguilou	4, 5, 17, 499	8, 9, 12, 13, 19, 21, 500
Coondapoor	35	36	Madras .	22, 23, 32	22, 23, 32-35
Costa-Rica	••••	8, 9, 12, 13, 10, 556	Maldives	2, 3, 16, 405	6, 7, 10, 11, 18, 20,
Cuba	4, 5, 17, 551	19, 651	Malpe	35	36
Cuddalore	82	32	Malta and Gozo	2, 3, 16, 327	6, 7, 10, 11, 18, 20, 328
Character	1	6, 7, 10, 11, 18,	Malwan	31	31 325
Сургав	2, 3, 16, 364	0, 1, 10, 11, 10,			F
Сургия	2, 3, 10, 364	20, 364	Mangalore	35	35
	2, 3, 10, 364 4, 5, 10, 352-355	20, 364 6, 7, 12, 13, 18, 20, 355		35 4, 5, 16, 382	8, 9, 12, 13, 15, 20,
Сургия		20, 364 6, 7, 12, 13, 18, 20, 355 6, 7, 10, 11, 18, 29,	Mangalore		
Czecho-Slovakia	4, 5, 10, 852-355	20, 364 6, 7, 12, 13, 18, 20, 355	Mangalore	4, 5, 16, 382	8, 9, 12, 13, 18, 20, 383-387

INDEX TO TABLES 1 TO 13-continued

COUNTRIES AND PORTS	Imports	Exports	COUNTRIES AND PORTS	Imports	Exports
	Page	Page		Page	Page
Mexico	4, 5, 554	8, 0, 12, 13, 19, 554	Siam	4, 5, 16, 443	8, 9, 12, 18, 18, 20, 444-446
Morocco	4, 5, 17, 487	8, 0, 12, 13, 19, 488	Sind	22, 23, 31	22, 23, 31
Moulmein	37	37	Socotra		6, 7, 10, 11, 19, 21, 525
Negapatam	83	\$ 3	Somaliland Protectorate	2, 3, 17, 615	6, 7, 10, 11, 515-516
Netherlands	2, 3, 16, 285-292	6, 7, 10, 11, 18, 20,	" British . · ·	2, 3, 17	0, 7, 10, 11, 19, 21
·		293-296	"French · · ·	4, 5	8, 9, 12, 13
Newfoundland and Coast of Labrador .		6, 7, 10, 11, 19, 580	Spain	4, 5, 10, 323	6, 7, 10, 11, 18, 20, 323-321
New Guinea (Dutch)	4, 5, 16, 443	8, 9, 12, 13, 14, 18,	Spanish Possosalons in West Africa .	490	490
New Zealand	2, 3, 17, 571	6,7, 10, 11, 19, 21,	Straite Settlements	2, 3, 16, 420-427	6, 7, 10, 11, 18, 20, 428-433
Nicaragua	***	571·572 8, 9, 12, 13, 19, 555	Sumatra	4, 5, 16, 486	8, 9, 12, 13, 18, 20, 437
Nigeria	*4.**	489	Sweden	2, 3, 16, 253-256	8, 7, 10, 11, 18, 20, 257
Non-Federated Malay States	2, 3, 16, 436]	Switzerland	4, 5, 16, 328-331	6, 7, 10, 11, 18, 20, 331-332
Norway	2, 3, 16, 258-259	6, 7, 10, 11, 20,	Syria	4, 5, 16, 365	8, 9, 12, 13, 18, 20, 365-366
hyasaland Protectorate	2, 8, 17, 513	25.0-260 6,7,10,11,19,21	Tanganyika Territory	2, 8, 17, 509	6, 7, 10, 11, 19, 21, 510-512
Other Wester Status to London	4 5 40 000	513	Tavoy	37	87
Other Native States in Arabia	4, 5, 16, 387	8,9, 12, 13, 18, 20, 388-392	Tellicherry	35	35
		8, 9, 12, 13, 19, 574	Territory of Papua		6, 7, 10, 11, 19, 21, 570-571
Palestine	2, 8, 16, 867	6,7, 10, 11, 18, 20,	Tirumulavassi	33	33
Pamban	34	34	Tondi	84	34
Papus	4, 5, 17, 557	19, 657	Topputtural	38	38
Paraguay	. 64 14	6, 7, 10, 11, 19, 21, 570-571	Tripoli	4, 5, 17, 485	8, 9, 12, 13, 19, 21, 485-486
Dear	4 5 17 500	19, 560	Tunis	4, 5, 17, 486	8, 9, 12, 13, 19, 21, 486-487
Philippines	4, 5, 17, 502	19, 21, 562 8, 9, 12, 13, 18, 20,	Turkey, Asiatic	4, 5, 16, 863	8, 9, 12, 13, 18, 20, 363-364
Point Callmere	4, 5, 16, 448 33	448-449	" European	4, 5, 16, 361	8, 9, 12, 13, 18, 20, 361-362
Poland (including Danzig)	2, 3, 16, 263	6, 7, 10, 11, 18, 263	Tuticorin	34	34
Ponnani	35	35	Uganda Protectorate	2, 3, 17, 512	6, 7, 10, 11, 19, 21, 612
Porto Novo	33	33	Unlon of South Africa	2, 8, 17, 491-492	6, 7, 10, 11, 19, 21, 402-404
Porto Bico	4, 5, 17, 552	552	United Kingdom (including Channel Islands).	2, 3, 16, 209-236	6, 7, 10, 11, 18, 20, 286-247
Portugal (including Azores and Madeira)	4, 5, 16, 826	6,7, 10, 11, 18, 20,	United States of America	4, 5, 17, 530-544	8, 9, 12, 13, 19, 21,
Portuguese East Africa	4, 5, 17, 495-496	827 8,9, 12, 18, 19, 21,	Uran	81	545-560 31
Possessions in West Africa	17, 490	496-499 490	Uruguay	4, 5, 17, 580	19, 21, 660-561
. West Africa	4, 5		U. S. S. R	2, \$, 16, 249	6, 7, 10, 11, 18, 20,
Protectorate of South West Africa	17	6, 7, 10, 11, 19, 490	Velanganni] 3 3	3.40
Rangoon	36, 180-200	36, 201-208 1	Venezuela	4, 5, 17, 557	19, 587
Reunion	4, 5, 17, 500	, -	Venguria	81	81
	, , ,	8, 9, 12, 18, 19, 21,	Victoria Point	87	87
Rhodesia	2, 8, 17, 495	6, 7, 10, 11, 19, 21,	Vizagapatam	32	82
Roumania	4, 5, 16, 858	6, 7, 12, 18, 18, 20, 358	West Africa	17, 490	6, 7, 8, 9, 10, 11, 12, 13, 19, 490
Sandoway	37	87	" Indies	17, 563	8, 9, 12, 13, 19, 21, 55-3554
San-Salvador	****	8, 9, 12, 18, 19, 555			
Seychelles	2, 8, 17, 528	6, 7, 10, 11, 19, 21, 523-525	Zanzibar and Pemba	2, 8, 17, 501	6, 7, 16, 11, 19, 27, 501-504

MISCELLANEOUS.

						Page	Shipping—contd. Page Abstract Tables—contd.
French possessions in India—Trade of the				:		629-635	Vessels entered and cleared from and to gath port—
Shipping :-							With cargoes
Abstract Tables-					ı		In Ballast 670-6
Vessels entered into each province		•	•	•		640	Goneral Tables—
,, oleared from ,,						641	
, entered from each country .					- 1	642-645	Vessels entered and cleared with cargoes
	•	•	•	•	•		,, ,, ,, in ballast 696-7
,, cleared to ,, ,, .	•	•	•	•	•	646-649	bullt at each port
Nationality of Vessels entered .						650, 651	•
,, ,, cleared .	• .					652, 653	,, registered at each port

List of Agents from whom Government of India Publications are available.

ENGLAND.

THE HIGH COMMISSIONER FOR INDIA, INDIA HOUSE, ALDWYCH, LONDON, W. C. 2. PALESTINE.

Steimatzky, Jerusalem.

INDIA.

(a) PROVINCIAL GOVERNMENT BOOK DEPOTS.

Madras: -Superintendent, Government Press, Mount Road, Madras.

Bombay: -Superintendent, Government Printing and Stationery, Queen's Road, Bombay.

SIND :- Library attached to the Office of the Commissioner in Sind, Karachi.

UNITED PROVINCES OF AGRA AND OUDH:—Superintendent of Government Press, United Provinces of Agra and Oudh, Allahabad.

PUNJAB: - Superintendent, Government Printing, Punjab, Lahore.

BURMA: - Superintendent, Government Printing, Burma, Rangoon.

CENTRAL PROVINCES AND BERAE: -Superintendent, Government Printing, Central Provinces, Nagpur.

ASSAM :-Superintendent, Assam Secretariat Press, Shillong.

BIHAB AND ORISSA: -Superintendent, Government Printing, Bihar and Orissa, P. O. Gulzarbagh, Patna.

NORTH-WEST FRONTIER LAOVINGE:-Manager, Government Printing and Stationery, Peshawar.

(b) PRIVATE BOOK-SELLERS.

Aero Stores, Karachi City.* Aero Stores, Karachi City.*
Albert Library, Dacca.
Banerjee & Bros., Runchi, Messrs. G.
Bantherya & Co., Ltd., Kucheri Road, Ajmer.
Bengal Flying Club, Dum Dum Cantt.*
Bhawnani & Sons, New Delhi.
Book Company, Calcutta.
Book Company, Calcutta.
Booklover's Resort, Taikad, Trivandrum, South India.
Burma Book Club, Ltd., Rangoon.
Butterworth & Co. (India), Ltd., Calcutta.
Calcutta Book Agency, 16-1. Shama Charan Dey Street,
Calcutta. Calcutta. Chatterice & Co., 3, Bacharam Chatteriee Lane, Calcutta.
Chukerverty, Chatterjee & Co., Ltd., 13, College Square, Calcutta.
City Book Co., Madras.
City Book House, Meston Road, Cawnpore.
Commercial Book Co., Lahore.
Das Gupta & Co., 54/3, College Street, Calcutta.
Deccan Bookstall, Poona 4.
Delhi and U. P. Flying Club, Ltd., Delhi.*
English Book Depot, Ferozepore.
English Book Depot, Taj Road, Agra, and Saddar Bazar, Jhansi.
English Book Depot, Bank Road, Ambala Cantonment and Kassuli. Calcutta. and Kasauli. English Bookstall, Karachi. English Bookstall, Karachi.
Fakir Chand Marwah, Peshawar Cantonment.
Fono Book Agency, Simla.
Gaya Prasad & Sons, Agra.
Grantha Mandir, Cuttack.
Higginbothams, Madras.
Hindu Library, 137-F, Balaram De Street, Calcutta.
Hyderabad Book Depot, Chaderghat, Hyderabad (Deccan). (Deccan). (Machhiwalan), Delhi.
Indian Army Book Depot, Dayalbagh, Agra.
Indian Army Book Depot, Jullundur City and Daryaganj, Delhi.
Indian Book Shop, Benares City.
Indian School Supply Depot, 309, Bow Bazar St., Calcutta.
Insurance Publicity Co., Ltd., Lahore. Insurance Publicity Co., Ltd., Lahore.
International Book Service, Poona 4.
Jaina & Bros., Mori Gate, Delhi, Messrs. J. M.
James Murray & Co., 12, Govt. Place, Calcutta (for
Meteorological publications only).
Kali Charan & Co., Municipal Market, Calcutta.
Kamala Book Depot, 15, College Square, Calcutta.
Kamala Book Stores, Bankipore, Patna.
Karnataka Publishing House, Bangalore City. Koale & Co., Karachi. Krishnaswami & Co., Teppakulam P. O., Triobinopoly Krishnaswami & Co., Teppakulam P. O., Trichinopoly Fort, Messrs. S.
Lahiri & Co., Calcutta, Messrs. S. K.
Law Printing House, 11, Mount Road, Madras.
Law Publishing Co., Mylapore, Madras.
Lawrence and Mayo, Ltd., Bombay (for Meteorological publications only).
Local Self-Govt. Institute, Bombay. London Book Co. (India), Arbab Road, Peshawar, Murroe, Nowshera and Rawalpindi.
London Book Depot, B. I. Bazar, Bareilly, U. P. Malhotra & Co., Quetta, Messrs. U. P. Mohanlal Dossabhai Shah, Rajkot.
Nandkishore & Bros. Chowk Benares City.

Nandkishore & Bros., Chowk, Benares City.

Nateson & Co., Publisher, George Town, Madras, Messrs. G. A. New Book Co., "Kitab Mahal", 192, Hornby Road. Bombay. Newman & Co., Ltd., Calcutta, Messrs. W. North India Christian Tract and Book Society, 18, Clive Road, Allahabad. Oriental Book Supplying Agency, 15, Shukrawar, Poons City.

Oxford Book and Stationery Company, Delhi, Lahore, Simla, Meerut and Calcutta. Simla, Meerut and Calcutta.

Parikh & Co., Baroda, Messrs. B.

Pioneer Book Supply Co., 20, Shib Narayan Das Lane,
Calcutta and 219, Cloth Ma-ket, Delhi.

Popular Book Depot, Grant Road, Bombay.

Punjab Religious Book Society, Lahore.

Punjab Sanskrit Book Depot. Saidmitha Street. Punjab Sanskrit Book Depot, Saidmitha Street, Lahore.
Raghunath Prasad & Sons, Patna City.
Ram Krishna Bros., Opposite Bishrambag, Poona Ram Krishna Bros., Opposite Bishrambag, Poona City.

Ram Narain Lal, Katra, Allahabad.

Rama Krishna & Sona, Booksellers, Anarkali, Lahore.

Ramesh Book Depot, Stationery Mart, Kashmere Gate, Delhi.

Ray & Sona, 43, K. & L. Edwards Road, Rawalpindi, Murree and Peshawar, Messrs. J.

Ray Chowdhury & Co. 68.5 Ashutosh Mukherica Ray Chowdhury & Co., 68-5, Ashutosh Mukherjee Road, Calcuita.

Rochouse & Sons, Madras.

Roy Chowdhury & Co., 11, College Square, Calcuita, Messra, N. M. Sampson William & Co., 127-B, The Mall, Cawnpore. Sarcar & Sons, 15, College Square, Calcutta, Messrs. M. C.
Sarkar & Co., 2, Shama Charan Dey Street, Calcutta,
Messrs. P. C.
Scientific Publishing Co., 9, Taltola Lane, Calcutta.
Seshachalam & Co., Masulipatam, Messrs. M.
Shivji & Co., P. O. Chauliaganj, Cuttack.
Shri Shankar Karnataka Pustaka Bhandara, Malamuddi, Dharwar.
S. P. Bookstall, 21, Budhwar, Poona.
Standard Book Depot. Lahore, Dalhousie and Delhi.
Standard Bookstall, Karachi. Standard Bookstall, Quetta. Standard Law Book Society, 5, Hastings Street, Calcutta. Standard Literature Company, Ltd., Calcutta. Students' Popular Depot, Kachari Road, Lahore. Surat and District Trading Society, Surat. Taraporevala Sons & Co., Bombay, Messrs. D. B. Thacker & Co., Ltd., Bombay. Thacker, Spink & Co., Ltd., Calcutta and Simla. Tripathi & Co., Booksellers, Princess Street, Kalbadevi Road, Bombay, Messrs. N. M. Union Stores, Indore City. University Book Agency, Kachari Road, Lahore. Upper India Publishing House, Ltd., Literature Palace, Ammuddaula Park, Lucknow. Varadachary & Co., Madras, Messrs. P. Wheeler & Co., Allahabad, Calcutta and Bombay, Messrs. A. H. Young Man & Co., Ajmer and Egerton Road, Delhi. Agents for publications on Aviation only.

DEPARTMENT OF COMMERCIAL INTELLIGENCE AND STATISTICS, INDIA

ANNUAL STATEMENT

OF THE

Sea-Borne Trade of British India

WITH THE

British Empire and Foreign Countries

For the fiscal year ending 31st March, 1934

VOLUME II.

Abstract and detailed tables of the trade and shipping with each country and at each port, and tables relating to the trade of the French Possessions in India.

Published by order of the Governor-General in Council



DELHI: MANAGER OF PUBLICATIONS
1935