### EAST INDIA (RAILWAYS).

## ADMINISTRATION REPORT

ON

THE RAILWAYS IN INDIA

1898-99

BY

#### A. BRERETON, Esq.,

DIRECTOR OF RAILWAY TRAFFIC AND STATISTICS.

Presented to both Pouses of Parliament by Command of Her Majesty.

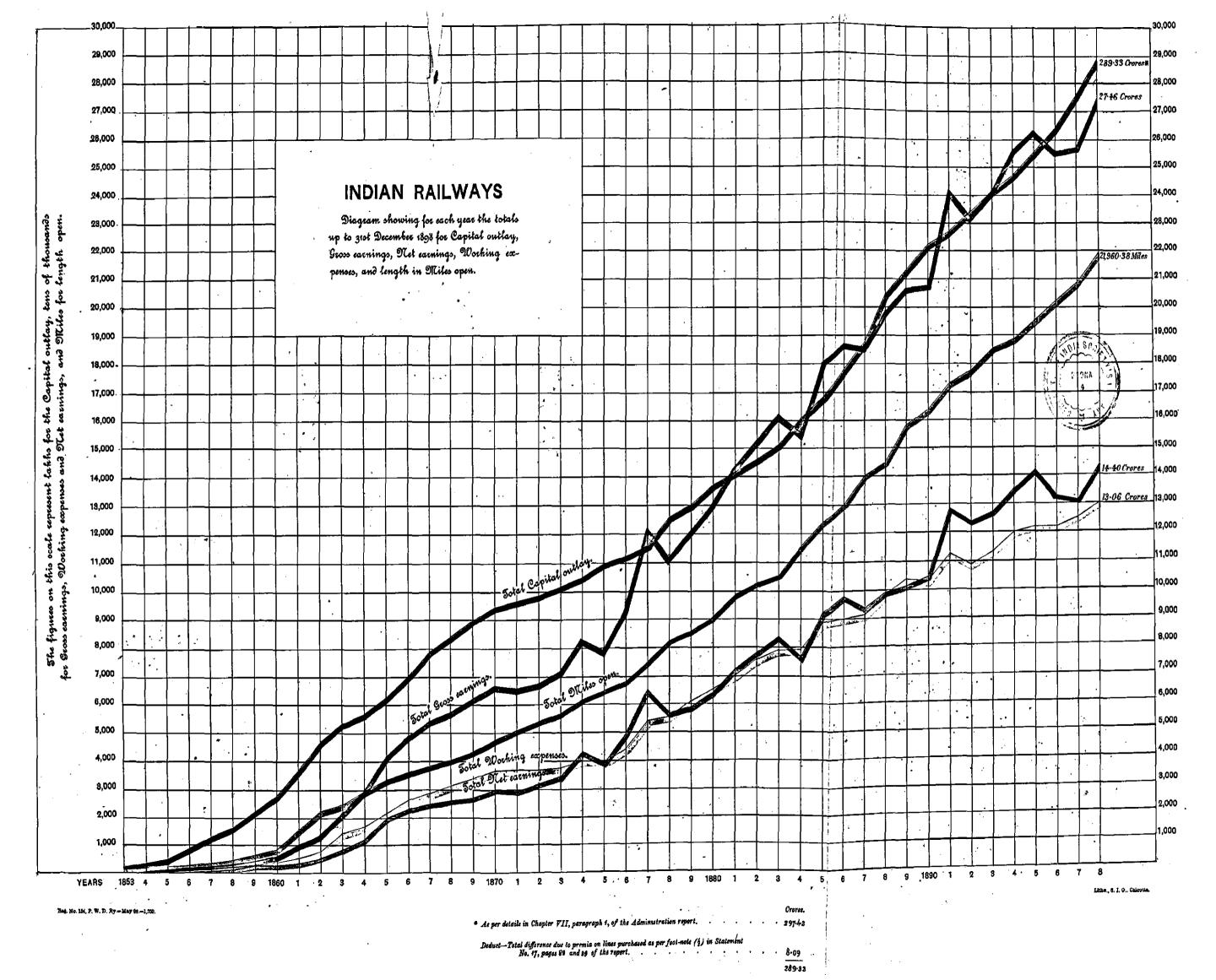


PRINTED FOR HER MAJESTY'S STATIONERY OFFICE, AT THE GOVERNMENT CENTRAL PRINTING OFFICE, SIMLA.

And to be purchased, either directly or through any Bookseller, from EYRE AND SPOTTISWOODE, EAST HARDING STREET, FLEET STREET, E.C., and 32, ABINGDON STREET, WESTMINSTER, S.W.; or JOHN MENZIES & Co., 12, HANOVER STREET, EDINBURGH, and 90, WEST NILE STREET, GLASGOW; or HODGES, FIGGIS, & Co., Limited, 104, Grafton Street, Dublin.

1899.

[C.-9369.] Price 4s.  $1\frac{1}{2}d$ .



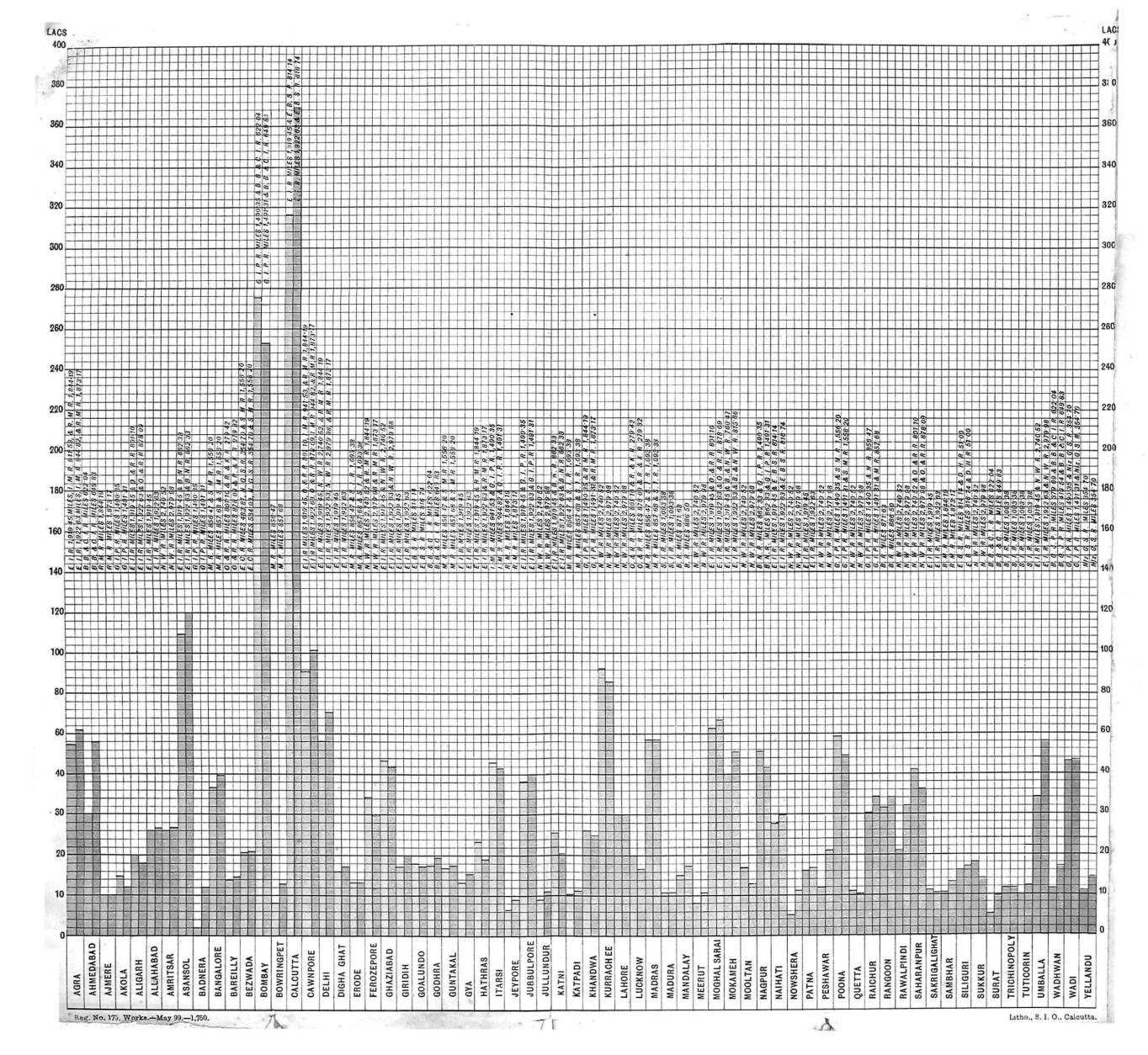



DIAGRAM ILLUSTRATING THE TOTAL EARNINGS IN RUPEES (BOTH COACHING & GOODS, OUTWARDS & INWARDS) AT THE PRINCIPAL CENTRES ARRANGED IN ALPHABETICAL ORDER ON THE SEVERAL RAILWAYS IN INDIA DURING 1897 COMPARED WITH 1896.

#### REFERENCES.



Notes.—1. Only those centres of traffic are shewn whose combined station earnings, outwards & inwards, during 1897 have amounted to Rs. 10,00,000 and over.

2. Ahmedabad includes Sabarmati.

Edinings for 1896.

Asansol includes Raneegunj, Barakar, Sitarampur, & Dhanbaid.
Bombay includes Colaba & Dadar.
Calcutta includes Howrah, Sealdah, Brace Bridge Hall, Kidderpore Docks, & Chitpore.
Kurrachee includes Kiamari.
Bangoon includes Pazundaung.

## CONTENTS.

•		Page.	P
•		, age.	Paragraph.
CHAPTER I.			
GENERAL.		Calle	1
	•	1 3	1
General summary of results— Total length of railways open and sa	Pationed on the		1. (3)
31st March 1899 compared with the	previous year .	. 10.	1
Mean mileage worked during 1898 con previous year	apared with the	1 1 1 1 1 1	The state of the s
Total capital outlay on railways, open	to traffic on the		<b>y</b>
31st December 1898 compared with t Gross earnings, working expenses, perc	the previous year. entage of work-		Ì
ing expenses on gross earnings, ne	et earnings and		
statistical return on the capital exp 1898 compared with the previous yes	enditure during	1	~
too dompared with the previous yes		, .	
Classification of railways	• • •	1	2
Sanational mileage	•		
Sanctioned mileage— Total mileage of railways open and sa	nctioned on the	\$ 1 m	
31st March 1898, distributed under	different gauges.		
Additional mileage sanctioned for details of sanctions during 1898-99,			<u>.</u>
different gauges		} 1—2	3
Total mileage open and sanctioned on 1899, distributed under different gau		1	]
	,	J 👼 🦼	
Open mileage—			<b>₹</b> ,
Total length of railways open for tra March 1898, distributed under different	ffic on the 31st	)	
: Additional length of railways opened for	traffic during		
1898-99, distributed under different Total length of railways open for traf		2_3	4
March 1899, distributed under different	ent gauges .		•
Mileage of steam tramways working or limits open for traffic on the 31st Ma	utside municipal	•	•.
• • •		ب	
Total mileage under construction		•	
for construction on the 31st March buted under different gauges .	1899, distri-	Q .	A
		3—4	5
Additions to open mileage subsequen	t to the close		•
of the year 1898-99	• • •	4	6
Important works completed and in p	rogress on the		
31st March 1899, on the following			
Dast Indian railway		۱, ۱	
Bangal-Nagpur railway Indian Midland railway			,
North Western State railway		j	- •
Hyderabad-Shadipalli-Bálotra railway . Oudh and Rohilkhand State railway .			<u>.</u>
Eastern Bengal State railway		<b>4-7</b>	7
East Coast State railway	nog moil-mo-ry	1	<i>'</i> .
Ennúr-Bezwada section (Bezwada-Mada Great Indian Peninsula railway	ras ranway) . !		
Bombay, Baroda and Central India rail	way		•
Madras railway	• • • [.	,	

	Page.	Paragraph.
• CHAPTER I—contd.		
GENERAL—contd.	•	
Important works completed and in progress, etc.—		
concld. Southern Punjab (Delhi Samasata) railway	h .	
Tápti Valley railway  South Behar (Luckeeserai-Gya) railway		ļ
Hardwar-Dehra railway Bina-Goona railway		
Bengal and North-Western railway Rajputana-Malwa railway		
South Indian railway	·	•
Burma railways Brahmaputra-Sultanpur railway		
Mymensingh-Jamalpur-Jagannathganj railway Segowlie-Raxaul railway	<u></u> 7	
Bengal Dooars railway Birur-Snimoga railway		
Hyderabad-Gódávari Valley railway  Jodhpore-Bickaneer railway		}
Oodeypore-Chitor railway		Ì
Dhrángadrá railway Jeypore State railway		
Rajpipla railway Gwalior Light railways	]	
Principal events during the official year 1898-99— Revised terms for working the Jammu and Kashmir railway (Native State section)  Question of the re-arrangement of the Delhi station Conference at which the question of railways projected and the construction of additional famine protective railways were considered  Adoption of 2 feet 6 inches as the gauge for light commercial lines and for light military lines Railways under negotiation for construction under "branch line terms":  Bhágalpur-Bausi-Baidyanáth Ahmadpur-Baidyanáth Ahmadpur-Baidyanáth Amritsar-Tarn Táran-Sarháli Kurnool Road branch Sábarmati-Dholka Nadiád-Kapadvanj Chandipur-Taki Working of a portion of the East Coast State railway south of Vizianagram and the Bezwada Madras State railway by State agency Maintenance of the Southern Punjab railway by the North Western State railway from 1st January 1899  Application of the Railway Act to the Tezpur-Balipara, Howrah-Amta, Howrah-Sheakhalla, Tárakeshwar-Magra and Ránaghat-Krishnagarh tramways and the Gwalior Light railways	78	
Capital outlay and cost per mile—  Total capital expenditure on all railways, including unfinished lines, up to the 31st December 1898, distributed under different gauges  Total capital outlay, including steam-boat service and suspense accounts up to the 31st December 1898, on open lines, the average cost per mile of railway open, and the average cost per mile of single track, including sidings, distributed under different gauges	<b>                                     </b>	

•	Page.	Рагадтарь.
CHAPTER 1-contd.	6	
GENEBAL—contd.	100	
Graphic discreme showing (1) the ones wiles a	C.	11
Graphic diagrams showing (1) the open mileage, capital outlay, gross earnings, working expenses and net earnings of all railways from the commencement of operations to the end of 1898, and (2) the principal centres of traffic on the several railways in India during 1897 compared		
with 1896 Maps showing (1) the railways constructed or sanctioned for commencement on the 31st March	8	10
1899, and (2) railways sanctioned during the administration of the several Viceroys Gross earnings—	8	11
Gross earnings during 1897 and 1898, distributed under different gauges  Percentage of the total gross earnings during 1898, earned by railways of different gauges  Distribution of gross earnings under the different main. heads of account and under different gauges	8—9	12
Passenger traffic—		·
Number of passengers carried, passenger-miles, passenger earnings, and earnings from other coaching traffic, during 1897 and 1898, distributed under different gauges	9	13
Goods traffic— Aggregate tonnage of goods, material and live-stock carried, ton-mileage, and earnings, during 1897 and		
Quantities of general merchandise; and of total goods (including materials and stores for home lines), military stores, and coal and live-stock for the public and the earnings therefrom, excluding the traffic of the special gauge lines, during 1898 compared with the previous year	9—10	14
Approximate earnings for the first quarter of 1899— Comparison of approximate earnings for the 1st quarter of 1899 with the actuals of the corresponding periods of 1898 and 1897, distributed under different gauges	10	15
Working expenses— Total working expenses during 1898 compared with the previous year, distributed under different gauges Percentage of expenses on gross earnings under the several departmental heads, distributed under different gauges; as also the average of all lines	10	16
Net earnings-	•	
Total net earnings realised during 1898 compared with the previous year, distributed under different gauges	10	17
Return on capital— Statistical return on the capital expenditure on open		
lines, including steam-boat service and suspense accounts for the year 1898 compared with the previous year, distributed under different gauges; as also		*
the average of all lines	11	. 18

CHAPTER I—concld.  GENERAL—concld.  Financial results—  Estimated financial results to the State of working the Indian railways for the financial year 1898-99 compared with actuals of the previous year	sph.
GENERAL—concld.  Financial results—  Estimated financial results to the State of working the Indian railways for the financial year 1898-99 compared with actuals of the previous year	
Financial results—  Estimated financial results to the State of working the Indian railways for the financial year 1898-99 compared with actuals of the previous year	
Estimated financial results to the State of working the Indian railways for the financial year 1898-99 compared with actuals of the previous year	
tribution to sinking funds	19
Statoments.	
Financial results to the State of working Imperial lines constructed with capital raised by, or	19
supplied to, companies under contract with the Secretary of State for the official year 1897-98	
(Statement No. 2)	9
railways (Commercial) for the official year 1897-	
98 (Statement No. 3)	19
railways (Military) for the official year 1897-98	19
(Statement No. 3-A)  Financial results to the State of working lines constructed or purchased by Government and	
worked by companies for the official year 1897-	19
1897-98, and the estimated outlay for 1898-99	9
CHAPTER II.	
Works completed and in Progress.	
Brief particulars of the chief works completed and in progress during the official year ending	
with the 31st March 1899 on the— East Indian railway—	
Open line Moghal Sarai-Gya extension	2
	3
Bengal Central railway Bengal-Nágpur railway—	4
Sini-Khargpur-Howrah and Khargpur-Cuttack extensions	5
Khargpur-Midnapore branch Raipur-Dhamtari branch	
Indian Midland milmon	6
Goona-Baran extension	7
Bhopal-Itársi railway	9

	Page.	Paragraph.
	······································	<del></del>
CHAPTER II—contd.		
Works completed and in progress—contd.		
Brief particulars of the chief works completed, etc. —contd.	**	
North Western State railway system-	)	
Open line	·	1
Kotri	20	10
Indus bridge, Kotri Lyallpur-Khánewal extension		1
Mári-Attock railway	j	1
Hyderabad-Shadipalli-Bálotra (metre gauge) railway and Hyderabad-Rahoki section, North Western State rail-	·	
Conversion of the Hyderabad-Shadipalli section	20 <b>—2</b> 1	11
Hyderabad-Rahoki section	_	1
- Shadipalli-Bálotra railway, British section		İ
Narwana-Kaithal branch	21	12
Oudh and Rohilkhand State railway	21	13
Ghaziabad-Moradabad railway  Hardwar-Dehra railway	21 22	14
Eastern Bengal State railway system-	]	
Open line  Extensions to the Ganges from Belgachhi and Pan- chooria		}
Doubling of the line	22—23	16
Teesta bridge at Kaunia		1
Rajbári-Faridpur branch Brahmaputra-Sultanpur railway	, . 23	17
Mymensingh-Jamálpur-Jagannathganj railway .	23	18
Cooch Behar railway— Open line	)	
Extension to Cooch Behar town	23	19
Santrabari extension	) 23	20
East Coast State railway-	23—24	21
Gódávari bridge	23-24	
Bezwada-Madras railway, Ennúr-Bezwada section— Ennúr to Gudur		
Gudur to Nellore—conversion from metre gauge	24	22
to standard gauge		
Tadêpalli tranship sidings	•	1
Great Indian Peninsula railway system— Open line		
Amalner-Jalgaon branch	<b>24</b> —25	28
Chalisgaon-Dhulia branch		
Bombay, Baroda and Central India railway— Doubling the main line between Bombay (Colaba)	25	_ 24
and Baroda	)	م م
Tápti Valley railway	25	25
Bhátinda-Ferozepore standard gauge connection .	26	26
Rajpipla railway Madras railway, including the Kolar Gold-fields rail-	26	27
Madras railway, including the Kolar Gold-helds rail-		
Öpen line		
Calicut-Cannanore extension	26	28
Nilgiri railway	27	29
The Nizam's Guaranteed State railway	27 97	30 <b>31</b>
Hyderadabad-Gódávari Valley railway	27	V.

·	Page.	Paragraph.
CHAPTER II—concid.	·_	<u></u>
Works completed and in progress—concld.  Brief particulars of the chief works completed, etc.		
—concld.		Ì
Bengal and North-Western railway system—	•	
Company's section—  Elgin (Gogra) bridge at Bahramghat	·	1
Gonda-Balrámpur-Tulsipur branch	i	
Nánpára-Katarnian Ghât extension		
Bhatni-Turtipur branch	2729	8\$
Salimpur-Barhaj branch		
Ganges-Gogra Doab extensions		•
Tirhoot section— Hajeepore-Katihár extension		
Segowlie-Raxaul railway	80	83
Southern Mahratta railway system-	,	
Open line	80	84
Mysore section		
Mysore-Nanjangúd railway	80	85
Birur-Shimoga railway	80	86
South Indian railway-		
Open line	- 30	37
Negapatam-Nagore extension	•	_
Section I—Chittagong to Badarpur with branches		
Section II—Badarpur to Lumding	- 81	38
Section III-Lumding to Makum and Lumding-		}
Gauháti branch		•
Burma railways—	i	
Open line		
Mu Valley extension	31-38	89
Sagaing-Alôn branch		
Meiktila-Myingyan branch		
Rohilkund and Kumaon railway, including the Luck-		•
now-Bareilly section	88	40
Bengal Dooars railway-		
Open line	į	
Mal Bazar-Hantupara and Dam Dim-Bagrakote	8283	41
extensions Domohani-Lalmanirhat extension		
Dibru-Sadiya railway	83	40
Jodhpore-Bickaneer railway system—	03	49
Bickaneer-Suratgarh section, Bickaneer-Bhatinda-		
extension	. 88	43
Shadipalli-Bálotra railway, Native state section .		
Oodeypore-Chitor railway	: <b>33</b>	44
Bhavnagar-Goudal-Junagad-Porbandar railway, includ-		.=
ing the Jetalear-Rájkot and Jámnagar railways Dhrángadrá railway	88	45
Jeypore State railway	33—34	46 47
Darjeeling-Himalayan railway	84	47 48
Bársi Light railway	84	49
Ránaghat-Krishnagarh Light railway	34	50
Morvi tailway	84	51
Gwalior Light railways— Gwalior-Sipri section		
Gwalior-Sipri section	84	52
Gwalior-Bhind section		
Cherra-Companyganj State railway	34	53
CHAPTER III.	I	
Lines under survey of projected.	1	
articulars regarding the surveys carried out or	1	
projects put forward during the official year	1	
ending with the 31st March 1899:	• 1	
East Indian railway—	1	
Burdwan-Howrah Chord	35	£
Gya-Kátrásgarh survey	Į.	

•	Page.	Paragraph,
<del></del> -		
CHAPTER III-contd.		
Lines under survey or projected—contd.		<b>.</b>
	1	}
Particulars regarding the surveys carried out, etc.—contd.	_	
East Indian railway-contd.		
Burdwan-Cutwa and Hooghly-Cutwa branches Bhágalpur-Bausi-Baidyanáth railway	35 35	2
Bengal Central railway-	<b>7</b>	8
Improved facilities for goods traffic at Calcutta Bongong-Kotchandpur railway survey	85	4
Muxoodpore-Majeegati extension survey	)	•
Bengal-Nágpur railway— Midnapore-Jherriah survey	)	
Ranchi Plateau survey and reconnaissance	36—37	б
Satpura railway survey North Western State railway system—	)	
Sukkur-Shikarpur-Nasrat railway survey	h	
Nowshera-Dargai branch  Kohat and Bannu railway survey and reconnais-	95	
sance	\$ 37	6
Jech Doab branch  Eastern Bengal State railway system—	إ	
Improved facilities for goods traffic at Calcutta		
Faridpur (Shikarpur)-Munshiganj extension	37—38	7
Dacca-Mymensingh railway extension surveys Ránaghat-Ganges-Katibár railway survey		•
Chooadangah-Esubpur branch	ا ا	
East Coast State railway— Berhampore-Russelkonda survey	} 38	8
Raipur-Vizianagram railway survey	38—39	9
Southern Punjab (Delhi-Samásata) railway— MacLeod Ganj-Fázilka branch	39	10
Petlad-Cambay railway	39	11
Bombay-Sind Connection survey Madras railway—	89	12
Salem-Shevaroy branch survey	40	13
Shoranur-Cochin railway Baran-Kotah Light railway survey	40	14
Baran-Ajmere and Marwar railway survey	40-41	15 .
Bengal and North-Western railway system— Azamgarh-Shahganj extension	]	
Aunrihar Jaunpur and Ballia-Ghazipur extensions	<b>41</b>	16
Bairagnia-Bettiah-Bagaha extension Sakri-Jainagar branch	1	
Mansi-Bháptiáhi railway	41	17
Rewari-Phulera Chord line survey South Indian railway—	41-42	18
Nanjangúd-Erode railway survey	}	
Mutupet-Avadayarkóvil-railway survey	42-43	19
Madura-Pamban survey Tinnevelly-Quilon survey	<b>j</b>	
Assam-Bengal railway-	<b>j</b>	
Tilagaon-Silhet branch	<b>48</b>	20
Survey of connection with Dibru-Sadiya railway	[ ]	~•
Hajiganj-Shatnol survey	₹	
Thibaw ('Hsipaw) Moné (Mongnai) survey	43-45	21
Salween extension		₩.T
Bassein-Henzada survey	1	•

	Page.	Paragraph.
CHAPTER III—concid.		
LINES UNDER SURVEY OF PROJECTED—concid.		
Particulars regarding the surveys carried out, etc	_	
concld.  Burma railways—concld.	_	
Sagaing bridge	.h	
Pegu-Moulmein railway connection survey .	43-45	21
Kinu-Kabwet-Thabeitkyin railway survey	۶۱۶	
Robilkund and Kumaon railway, Company's section— Kichha-Kashipur extension	45	22
Garkwar's railway extensions—	•   •	i
Chausama-Hechraji-Mota survey	. )	
Patan (vid Sami)-Radhanpur railway survey	.   } 45	23
Viramgám-Radhanpur railway survey Jodhpore-Bickaneer railway	·K	
Suratgarh-Bhátinda extension		24
Bhavnagar-Gondal-Junagad-Porbandar railway-	46	25
Statement.		
•		
Railways surveyed, reconnoitred or proposed, and	<b>!</b>	
sanctioned projects on which no progress has		
been reported or on which the commencement		
of work has not yet been authorised (Statement		
No. 6)	47—52	26
. CHAPTER IV.		
Collieries and oil wells.		•
Particulars regarding pits and inclines at the		1
end of 1898, and output and number of persons	Į.	,
employed, capital outlay and total receipts, and	ļ	
number of accidents that have occurred during		
1898 compared with previous year on the fol-		
lowing collieries:		•
Kurhurbaree and Serampore collieries worked by the		
East Indian railway	5354	1
Warora colliery worked by Government Umaria colliery worked by Government	54-55	j <b>e</b> 2
Coal-fields at Telaupali near the Eeb river worked by	5556	- 3
toe Dengal-Nagpur railway	67	
Dandot colliery worked by the North Western State		•
Bhaganwala colliery worked by the North Western	57—58	5
State ranway	5859	
Khost colliery worked by the North Western State	no	6
railway .	XO 40	7
Shahrigh colliery worked by the North Western State		,
Baluchistan coal mines	61	8
	61	9
Statement.	-	
nantity, in tons, of coal produced in the several		
provinces, during the five years 1880—1884, and		
for each year from 1885 to 1898 (Statement		•
No. 7)	61—62	
		i 10 .

	Page.	Paragraph,
CHAPTER V.		<del></del>
Stores.		
Total expenditure on State railway stores contract-		•
ed for in England through the Agency of the		
India Office, during 1898	63	1
		_
Local purchases of stores by the Port Storekeeper,		
State Railway Department, Calcutta, and the Marine Storekeeper, Bombay, during 1898		
Marine Swiekeeper, Dombay, during 1090	<b>63</b> .	2
Cost to State railways of the establishments main-		
tained at Calcutta and Bombay, during 1898	63	3
Number of ships employed in bringing State rail-		
way stores, including stores procured for native state lines, during 1898		
state lines, during 1050	63	4
Credits to Civil Department during the year		
1898-99 on account of the charge of one-half per		•
cent. for insurance	63	5
Losses of English stores during the year 1898-99.	- 63	
Torsee of Triguest andrea grant to lear 1000-00 .	00	6
Stalement.		
Capital locked up in stores on the standard and metre gauge railways on the 31st December 1898 (Statement No. 8)	<b>63—65</b>	7
CHAPTER VI.	*	
Rolling-stock (Capital).		
Automatic vacuum brakes—		
Progress made on the following railways in the fitting of		
stock with automatic vacuum brakes:		
East Indian railway		·
Indian Midland railway	:	: 
North Western State railway		
Oudh and Rohilkhand State railway	·	
Eastern Bengal State railway	_	
Great Indian Peninsula railway	· 66	- 3
Bombay, Baroda and Central India railway .		
		i
Madras railway		
Southern Maharatta railway		
Southern Maharatta railway South Indian railway		
Southern Maharatta railway South Indian railway Assam-Bengal railway		
Southern Maharatta railway South Indian railway	,	
Southern Maharatta railway South Indian railway Assam-Bengal railway Burma railways Dibru-Sadiya railway	·	
Southern Maharatta railway South Indian railway Assam-Bengal railway Burma railways Dibru-Sadiya railway	·	
Southern Maharatta railway South Indian railway Assam-Bengal railway Burma railways Dibru-Sadiya railway  Couplings— Progress made on the following railways in the fitting of		
Southern Maharatta railway South Indian railway Assam-Bengal railway Burma railways Dibru-Sadiya railway  Couplings— Progress made on the following railways in the fitting of stock with couplings: East Indian railway	66	4
Southern Maharatta railway South Indian railway Assam-Bengal railway Burma railways Dibru-Sadiya railway  Couplings— Progress made on the following railways in the fitting of stock with couplings:	66	. 4

	Page.	Paragraph.
CHAPTER VI—concld.	-	- <del></del>
Rolling-stook (Capital)—concld.	}	
Couplings—concld.	}	
Progress made, etc.—concld.		
East Coast State railway	וו	Í
Great Indian Peninsula railway	,	ł
Bombay, Baroda and Central India railway		
Southern Maharatta railway.  South Indian railway.	67	•
Assam-Bengal railway		i
Dibru-Sadiya railway		
Morvi milway	ע	ļ
Lighting of railway carriages with gas on Pintsch's	1	. ,
system—		
Progress made on the following railways in the fitting		
of carriages with gas lights on Pintsch's system:	<b>1</b>	Ì
East Indian railway		
Bengal-Nagpur railway		[
North Western State railway Oudh and Rohilkhand State railway		
Eastern Bengal State railway		_
Great Indian Peninsula railway	} 67	
Bombay, Baroda and Central India railway .	]	
Madras railway		
Southern Mahretta railway	i	
Assam-Bengal railway	<b>J</b>	ŀ
Statements.		
Number of locomotives and vehicles on the stand-		•
ard and metre gauge railways on the 31st De-		
cember 1898 (Statement No. 9)	6871	1
Value of locomotives and vehicles on the standard		
and metre gauge railways on the 31st December		
1898 compared with earnings (Statement No. 10)	72—75	1
Number of vehicles on the standard and metre		]
gauge railways adapted for military purposes	i	
as existing on the 31st December 1898 (State-	_	<b>]</b> • ,
ment No. 1i)	76-79	
Number of locomotives and vehicles on the stand-		"
ard and metre gauge railways fitted with auto-	•	1
matic vacuum brakes on the 31st December 1898		1
(Statement No. 12)	80-81	
Number of carriages fitted with retiring accom-		1
modation for females on the 31st December		
1898 in accordance with section 64 of Act IX;	•	1
1890 (Statement No. 13)	82	6
CHAPTER VII.	,	
CAPITAL.		,
OAFIIAD.		
Allocation of the total capital outlay on Indian	:	,
railways up to the 31st December 1898, includ-	•	
ing lines under construction and survey, etc.,	•	1
adopted for administrative purposes	88	1
Explanatory remarks regarding total capital outlay	-	
on Indian railways adopted for statistical	•	
hilmnoses	83	1
purposes	, <b>T</b> -	

	Page.	Paragraph.
CHAPTER VII—concld.		
CAPITAL—concld.		
Statements.		,
Amount of sterling capital raised by the various	•	
guaranteed railway companies and state lines leased to companies up to the 31st December		·
1898 (Statements Nos. 14 and 15) . Details of debenture loans by guaranteed railways	84—85	2
and state lines leased to companies on the 31st December 1898 (Statement No. 16).	86—87	8
Expenditure in England and in India on State	0001	•
and native state railways appropriated to the various undertakings to the 31st December 1898		:
(Statement No. 17)	88—95	8 •
ways and state lines leased to companies, as now sanctioned, the amount raised, and the amount		
withdrawn to the 31st December 1898 (State-		,
ment No. 18)	96—97	<b>3</b> .
teed railways and state lines leased to companies during the year ended the 31st December 1898		
(Statement No. 19)	98—99	8
for expenditure, showing the amount withdrawn		
in England and in India during each financial year from the commencement to the 31st March		·
1899 (Statement No. 20)	100	8
account of the Bengal Central, the Southern Mahratta, the Mysore, the Bengal-Nágpur, the		
Indian Midland, the Lucknow-Bareilly, the		
Assam-Bengal, and the Burma railways, during each financial year from the commencement, to	•,	
the 31st March 1899 (Statement No. 21). Capital outlay on open lines of railway on the	101	8
31st December 1898 and the average cost per mile, excluding branches and extensions of the		
open system still under construction (Statement	,	
No. 22)	102—105	3
- •		
CHAPTER VIII,	•	
Main results of working and revenue statistics.		
Mean mileage worked—  Total mean length of all railways worked during 1898		
compared with the previous year  Capital outlay—	106	9
Total capital outlay, including steam-boat services and suspense accounts, on the mileage open to the	.   1	
, 31st December 1898 compared with the previous		.:

	Page.	Paragraph,
	_	
CHAPTER VIII—contil.  MAIN RESULTS OF WORKING AND REVENUE STATISTICS—contil.	•	
	_	
Gross earnings— Gross earnings from all sources during 1898 compared with the previous year  Coaching earnings, goods earnings, and the earnings from steam-boat service and miscellaneous sources during 1898 compared with the previous year  Gross earnings per mean mile worked per week, excluding steam-boat, during 1898 compared with the previous year	106	8
Coaching traffic—  Total number of passengers booked, passenger earnings, and passenger unit-mileage during 1898 compared with the previous year  Number of passengers carried one mile per mean mile worked during 1898 compared with the previous year		
Percentage of the total number of passengers carried as contributed by each class, vis., lower classes, second and first classes  Average distances travelled by, and average fares charged to, first, second and lower sclass passengers during 1898 compared with the previous year  Earnings from other coaching traffic during 1898 compared with the previous year  Explanatory remarks relating to the decreases under coaching traffic and other coaching traffic.	106	<b>.</b>
Goods traffic—  Total tonuage of goods lifted, total ton-mileage, goods earnings, number of tons of goods carried one mile per mean mile worked during 1898 compared with the previous year  Explanatory remarks regarding increase in the goods traffic	106	5
Working expenses during 1898 compared with the previous year  Percentage of total working expenses on gross earnings during 1898 compared with the previous year  Explanatory remarks regarding increase in working expenses	106	6
Net earnings—  Net earnings derived from all railways during 1898  compared with the previous year	)	•
Statistical return on capital—  Percentage of net earnings on the total capital outlay on open lines, stated in rupees, during 1898, compared with the previous year	106	7
Average gross earnings of the principal railways per mean mile worked per week (excluding steam-boat earnings) in five-yearly periods commencing from January 1856, and for the years		•
1896 to 1898 (Statement No. 23)	107	**8

	Page.	Paragraph.
CHAPTER VIII—contd.		
MAIN RESULTS OF WORKING AND REVENUE STATISTICS—contd.		
Net earnings of "State lines worked by companies," "State lines worked by the State," "Guaranteed lines," "Assisted companies" and "Native state lines" of both standard and metre gauges, in groups, and their percentages on total capital outlay during 1898	108	
Net earnings of the principal railways and their percentages on the capital expenditure on open lines, including steam-boat service and suspense accounts, during the last five years 1894 to 1898 (Statement No. 24)  Explanatory note on the above results from a statisti-	109	10
Results of working the guaranteed railways up to the end of 1898.  Financial results of working State lines by State agency (excluding the Pishin section, the Mári-Attock, the Sind-Sagar and Khushálgarh branches	110	11
of the North Western State railway which were constructed for military purposes only) for 1897 and 1898.  Capital outlay and revenue transactions for the commercial and military sections of the North Western State railway proper for 1897 and	110	` 12
1898 General results of working of all railways during 1898, including steam-boat service, and the capital expenditure on suspense accounts. Satistical results of working the principal standard and metre gauge railways during 1898	111 112 112—113	13 14 15
Statements.	:	
Main results of working of all railways for the years ending with the 31st December 1897 and the 31st December 1898 (Statement No. 25).  General results of working the principal standard and metre gauge railways during the year ending with the 31st December 1898 (State-	114115	1
ment No. 26)  Total amount advanced on account of guaranteed interest to the 31st December 1898, the net revenue of guaranteed railways to the 30th June 1898 appropriated towards the repayment	116119	15
of that amount, and the balance (Statement No. 27)  Amounts of total surplus profits earned on guaranteed railways as calculated under the contracts for distribution between Government and railway companies to the end of 1880 and	120	11
for each half-year from June 1881 to the 31st December 1898 inclusive (Statement No. 28)	121	, <b>11</b>

<del></del> .	Page.	Paragraph.
CHAPTER VIII—concld.		
Main results of working and revenue statistics—concid.		
Statements—concld.		
Capital expended to the 31st March, net revenue for the year ended the 31st December, guaranteed interest for the year ended the 31st December, interest in excess of revenue, and revenue in excess of interest, of guaranteed railways from the year 1870 to 1898 (Statement No. 29)	122	11
Results of working the guaranteed railways and lines leased to or purchased from companies and worked by companies for the year ended 31st	•	<b>,</b>
December 1898 (Statement No. 80)	125	11
CHAPTER 1X.		
Details of revenue barnings and expenditure,		
Public traffic—  Explanatory remarks on the principal commodities carried during 1898	124	1
Grain and seeds traffic— Tonnage of grain and seeds carried during 1898 compared with the previous year	. 124	, 2
Wheat traffic— Tonnage and earnings from wheat traffic during 1898 compared with the previous year Quantities of wheat carried by the Great Indian Peninsula, Bombay, Baroda and Central India, East Indian and North Western State railways during the past seven years 1892 to 1898 Exports of wheat from Bombay, Calcutta and Kurrachee during the past seven years 1892 to 1898 and percentage of exports on the estimated outturn of wheat in the financial year ending on the 81st March 1898 Explanatory remarks regarding above.	124—125	8
Principal features in the working of the following standard and metre gauge railways during 1898 compared with the previous year:  East Indian railway system Bengal Central railway Bengal-Nágpur railway Indian Midland railway system Godhra-Rutlam-Nágdá railway North Western State railway system Oudh and Rohilkhand State railway system Eastern Bengal State railway system Calcutta Port Commissioners' railway Rast Coast State railway Great Indian Peninsula railway system Bombay, Baroda and Central India railway Madras milway system Tapti Valley railway	125 125—126 126 126—127 127—128 • 128 129 129 130 130 131	5 6 7 8 9 10 11 12 13 14 15 16 17 18

•	Page.	Paragraph.
CHAPTER IX—contd.		
DETAILS OF REVENUE BARNINGS AND EXPENDITURE—contd.		
Principal features in the working, etc.—concld.		
The Nizam's Guaranteed State railway system Nágdà-Ujjain railway Gaekwar's Petlád railway Bengal and North-Western railway system Rajputana-Malwa railway Pálanpur-Deesa railway Southern Mahratta railway system South Indian railway system Assam-Bengal railway Burma railway Deoghur railway Rohilkund and Kumaon railway system Bengal Dooars railway Dibru-Sadiya railway Ahmedabad-Parántíj railway Gaekwar's Mehsàna railway	131—132 132 132—133 133 134 134 134 134—135 135 135 135 136 136 136 136	19 20 21 22 23 24 25 26 27 28 29 30 31 32 33
Oodey pore-Chitor railway  Bhàvnagar-Gondal-Junágad-Porbandar, including the Jetalsar-Rájkot railway  Jámnagar railway	137 137 137—138 138	35 36 37 38
Dhrángadra railway	138	39
Statements.  Summary of the principal commodities carried, and the earnings therefrom, on the standard and metre gauge railways during the year 1898, compared with the previous year (Statement No. 31)	139	• 4
Mileage of all railways open for traffic on the 31st December 1898 and the mean mileage worked during the year (Statement No. 32)	140—143	4
Passenger traffic on the standard and metre gauge railways during the year ending with the 31st December 1898 (Statement No. 33)	144—147	4
Goods traffic on the standard and metre gauge railways during the year ending with the 31st December 1898 (Statement No. 34)	148—151	4
Unit mileages of passengers and goods carried on the standard and metre gauge railways during the year ending with the 31st December 1898 (Statement No. 25)	152—155	4
Gross earnings, working expenses, net earnings and results per train-mile and per cent. of gross earnings, also the gross earnings per mile worked per week, and percentage of net earnings on capital outlay on open lines on the standard and metre gauge railways during the year ending with the 31st December 1898 (Statement No. 36)	156—159	4

` .	Page.	Paragraph
CHAPTER IX—concld.		
Details of revenue barnings and expenditure—corcta.		
Statements—concid.	•	1
,		]
Working expenses in detail on the standard and metre gauge railways during the year ending with the 31st December 1898 (Statement No. 57) statistics of working of the special gauge railways during the year ending with the 31st December	160—168	•
1898 (Statement No. 37-A)  Jeneral results of working the special gauge railways during the past five years 1894 to 1898	164—166	40
(Statement No. 37-B)	166—167	40
CHAPTER X.		
. Rates and pares,		
Rates for the carriage of coal	168	1
Minimum weight for charge for the carriage of bulky foreign railway materials and stores, ex-		
cluding coal	168	2
following railways:  Coaching fares—  East Indian railway system	Man	.
Bengal Central railway	768 168	6
Bengal-Nagpur railway	168	7
North Western State railway system Oudh and Robilkhand State railway	169 1 <b>6</b> 9	8
Eastern Bengal State railway system	169	10
East Coast State railway	169	11
Southern Mahratta railway system	169 169	13
Oodeypore-Chitor railway	169	16
Goods rates—		<b> </b>
East Indian railway system Bengal Central railway	169170	15
Bengal-Nágpur railway	170 170	16 17
Indian Midland railway system	170	18
North Western State railway system     Ondh and Rohilkhand State railway	170—171	19
Eastern Bengal State railway system	171 171	20 21
East Coast State railway	171—172	22
Great Indian Peninsula railway system	172	28
Bombay, Baroda and Central India railway system The Nizam's Guaranteed State railway system	172—178	24
Southern Mahratta railway system	178 173	25 26
Burma railways	178	27
Rohilkund and Kumson railway system  Bengal Dooars railway	174	28
Dibru-Sadiya railway	174 174	29
Ondeypore-Chitor railway	174	31
Jodhpore Bickaneer railway Bhavnagar-Gondal-Junagad-Porbandar railway system	.174 174—175	32

_	Page.	Paragraph,
CHAPTER X—concld.	•	
RATES AND PARES—concid.		ļ
Statement.		
Passenger fares per mile and goods rates per ton per mile and per maund per mile (in pies) on the Indian railways on the 31st December 1898 (Statement No. 38)	176—179	3
CHAPTER XI.	•	}
Fuel consumption.		
Iotal quantity of English and Indian coal and coke, patent fuel and wood consumed on the standard and metre gauge railways during 1898 compared with the previous year	180	<u> </u>
Percentages of the total consumption of English and Indian coal and coke, patent fuel and wood on the standard and metre gauge railways during 1898 compared with the previous year	180	2
Equivalents generally employed for converting the various descriptions of fuel into terms of Bengal coal, one ton of Giridíh (Kurhurbaree) best steam coal being taken as the standard  Particulars regarding the descriptions of fuel in	180	4
East Indian railway system  Bengal Central railway  Bengal-Nágpur railway  Indian Midland railway system  North Western State railway system  Oudh and Rohilkhand State railway  Eastern Bengal State railway system  East Coast State railway system  Great Indian Peninsula railway system  Bombay, Baroda and Central India railway system  Madras railway system  The Nizam's Guaranteed State railway system  Bengal and North-Western railway system  Rajputana-Malwa railway system  Southern Mahratta railway system  South Indian railway system  South Indian railway  Burma railways  Rohilkund and Kumson railway system  Jodhpore-Bickaneer railway  Bhávnagar-Gondal-Junágad-Porbandar railway system	181 181 181 182 182 183 183 183 184 184 184 184 185 185 185 186 186 186 186 186	5 6 7 8 9 10 11 12 13 14 15 16 17 18 19 20 21 22 23 24 25
Description of fuel used on the principal railways during 1898, average cost per ton, details of consumption, and average lead from source of supply (Statement No. 39)  Equivalent of one ton of Giridíh (Kurhurbaree) best steam coal in terms of other descriptions of fuel as used by some of the principal railways		3
during 1898	189	4

	Page.	Paragraph.
CHAPTER XII.		
•		
Persons employed.		
Summary of the number of persons of all races employed on the standard and metre gauge railways open to traffic during 1898 compared with the previous year	•	•
Percentages of increases or decreases of the different classes of servants employed on the standard and metre gauge railways open to traffic.	190—191	<b>1</b>
Percentages of the number of Europeans, East Indians and natives employed on the total number employed, on the standard and metre gauge milways open to traffic during 1898 com- pared with the previous year		•
Statements.	,	•
Numercial return of servants of all races employed on the standard and metre gauge railways (open lines only) on the 31st December 1898 compared with the previous year (Statement No. 40)	192—195	1
Number of depositors in the State Railway Provident Fund Institutions and the sums at their credit on the 31st December 1898 (Statement No. 41)	196	2
Enrolled strength and the number of efficients in the several Railway Volunteer Corps on the 31st March 1899 (Statement No. 42)	197—199	3
Strength and cost of the police force on the standard and metre gauge railways (open lines) and the amount of compensation payments due to thefts for the year 1898 (Statement No. 43)	200—201	•
CHAPTER XIII.		·
ROLLING-STOCK (REVENUE).		
Statements,		
Average number of locomotives in use on the principal railways and the work obtained from each during the year 1898 (Statement No 44)		
Number of miles travelled by trains and vehicles on the standard and metre gauge railways during the year ending with the 31st December 1898	202—203	1
(Statement No. 45)	204-207	<b>2</b> .

	Page.	Paragrap!
CHAPTER XIV.	<u> </u>	ļ
FLOOD DAMAGES.		
General remarks'	208	
Particulars of the principal floods and the damages		
to the following railways:	[	
East Indian railway system	208	2
Indian Midland railway system	208	. 3
North Western State railway system  East Coast State railway	208	4
Bombay, Baroda and Central India railway system	208—209	. 5
The Nizam's Guaranteed State railway system	209 209	6
Bengal and North-Western railway system	209	7
Southern Mahratta railway system	209	9
South Indian railway system	209-210	10
Assam-Bengal railway	210	11
Burma railways Dibru-Sadiya railway Nilgiri railway	210	12
Nilgiri railway	210—211 211	18 ' 14
Nilgiri railway Darjeeling-Himalayan railway	211	14 15
Cherra-Companyganj railway	211	16
<b>1</b>	}	,
<u> </u>		
•		•
CHAPTER XV.	·	
Accidents.		
Cotal number of persons killed and injured in con-	ł	
	į.	
nection with railway working during 1898—for		
each gauge separately—compared with the previ-		
each gauge separately—compared with the previous year (Statement No. 46)	212	1
each gauge separately—compared with the previous year (Statement No. 46)  Particulars of the principal accidents which occur-	212	1
each gauge separately—compared with the previous year (Statement No. 46)  Particulars of the principal accidents which occurred during the year on the following railways:		
each gauge separately—compared with the previous year (Statement No. 46)  Particulars of the principal accidents which occurred during the year on the following railways:  East Indian railway system	212—213	2
each gauge separately—compared with the previous year (Statement No. 46)  Particulars of the principal accidents which occurred during the year on the following railways:  East Indian railway system  Bengal Central railway	212—213 213	
each gauge separately—compared with the previous year (Statement No. 46)  Particulars of the principal accidents which occurred during the year on the following railways:  East Indian railway system  Bengal Central railway  North Western State railway system  Oudh and Rohilkhand State railway	212—213	2 3 4
each gauge separately—compared with the previous year (Statement No. 46)  Particulars of the principal accidents which occurred during the year on the following railways:  East Indian railway system  Bengal Central railway  North Western State railway system  Oudh and Rohilkhand State railway  Eastern Bengal State railway system	212—213 213 213	2
each gauge separately—compared with the previous year (Statement No. 46)  Particulars of the principal accidents which occurred during the year on the following railways:  East Indian railway system  Bengal Central railway  North Western State railway system  Oudh and Rohilkhand State railway  Eastern Bengal State railway system  Great Indian Peninsula railway system	212—213 213 213 213 214 214	2 3 4 5 6
each gauge separately—compared with the previous year (Statement No. 46)  Particulars of the principal accidents which occurred during the year on the following railways:  East Indian railway system  Bengal Central railway  North Western State railway system  Oudh and Rohilkhand State railway  Eastern Bengal State railway system  Great Indian Peninsula railway system  Madras railway system	212—213 213 213 213 214 214 214	2 3 4 5 6 7 8
each gauge separately—compared with the previous year (Statement No. 46)  Particulars of the principal accidents which occurred during the year on the following railways:  East Indian railway system  Bengal Central railway  North Western State railway system  Oudh and Rohilkhand State railway  Eastern Bengal State railway system  Great Indian Peninsula railway system  Madras railway system  Rajputana-Malwa railway system	212—213 213 213 213 214 214 214 214 214	2 3 4 5 6 7 8
each gauge separately—compared with the previous year (Statement No. 46)  Particulars of the principal accidents which occurred during the year on the following railways:  East Indian railway system  Bengal Central railway  North Western State railway system  Oudh and Rohilkhand State railway  Eastern Bengal State railway system  Great Indian Peninsula railway system  Madras railway system  Rajputana-Malwa railway system  Southern Mahratta railway system	212—213 213 213 213 214 214 214 214 214 215	2 3 4 5 6 7 8 9
each gauge separately—compared with the previous year (Statement No. 46)  Particulars of the principal accidents which occurred during the year on the following railways:  East Indian railway system  Bengal Central railway  North Western State railway system  Oudh and Rohilkhand State railway  Eastern Bengal State railway system  Great Indian Peninsula railway system  Madras railway system  Rajputana-Malwa railway system  South Indian railway	212—213 213 213 213 214 214 214 214 214—215 215 215	2 3 4 5 6 7 8 9 10
each gauge separately—compared with the previous year (Statement No. 46)  Particulars of the principal accidents which occurred during the year on the following railways:  East Indian railway system  Bengal Central railway  North Western State railway system  Oudh and Rohilkhand State railway  Eastern Bengal State railway system  Great Indian Peninsula railway system  Madras railway system  Rajputana-Malwa railway system  Southern Mahratta railway system  South Indian railway  Assam-Bengal railway  Burma railways	212—213 213 213 213 214 214 214 214 214 215	2 3 4 5 6 7 8 9
each gauge separately—compared with the previous year (Statement No. 46)  Particulars of the principal accidents which occurred during the year on the following railways:  East Indian railway system  Bengal Central railway  North Western State railway system  Oudh and Rohilkhand State railway  Eastern Bengal State railway system  Great Indian Peninsula railway system  Madras railway system  Rajputana-Malwa railway system  South Indian railway  Assam-Bengal railway  Burma railways  Dibru-Sadiya railway	212—213 213 213 213 214 214 214 214 215 215 215 215 215 216	2 3 4 5 6 7 8 9 10 11 12 13
each gauge separately—compared with the previous year (Statement No. 46)  Particulars of the principal accidents which occurred during the year on the following railways:  East Indian railway system  Bengal Central railway  North Western State railway system  Oudh and Rohilkhand State railway  Eastern Bengal State railway system  Great Indian Peninsula railway system  Madras railway system  Rajputana-Malwa railway system  Southern Mahratta railway system  South Indian railway  Assam-Bengal railway  Burma railways  Dibru-Sadiya railway  Bhávnagar-Gondal-Junágad-Porbandar railway system	212—213 213 213 213 214 214 214 214—215 215 215 215 215—216	2 3 4 5 6 7 8 9 10 11 12
each gauge separately—compared with the previous year (Statement No. 46)  Particulars of the principal accidents which occurred during the year on the following railways:  East Indian railway system  Bengal Central railway  North Western State railway system  Oudh and Rohilkhand State railway  Eastern Bengal State railway system  Great Indian Peninsula railway system  Madras railway system  Rajputana-Malwa railway system  Southern Mahratta railway system  South Indian railway  Assam-Bengal railway  Burma railways  Dibru-Sadiya railway  Bhávnagar-Gondal-Junágad-Porbandar railway system  summary of the statistical results for the year	212—213 213 213 213 214 214 214 214 215 215 215 215 215 216	2 3 4 5 6 7 8 9 10 11 12 13
each gauge separately—compared with the previous year (Statement No. 46)  Particulars of the principal accidents which occurred during the year on the following railways:  East Indian railway system  Bengal Central railway  North Western State railway system  Oudh and Rohilkhand State railway  Eastern Bengal State railway system  Great Indian Peninsula railway system  Madras railway system  Rajputana-Malwa railway system  Southern Mahratta railway system  South Indian railway  Assam-Bengal railway  Burma railways  Dibru-Sadiya railway  Bhávnagar-Gondal-Junágad-Porbandar railway system  tummary of the statistical results for the year  1898, showing the proportion of passengers killed	212—213 213 213 213 214 214 214 214 215 215 215 215 215 216	2 3 4 5 6 7 8 9 10 11 12 13
each gauge separately—compared with the previous year (Statement No. 46)  Particulars of the principal accidents which occurred during the year on the following railways:  East Indian railway system  Bengal Central railway  North Western State railway system  Oudh and Rohilkhand State railway  Eastern Bengal State railway system  Great Indian Peninsula railway system  Madras railway system  Rajputana-Malwa railway system  South Indian railway  Assam-Bengal railway  Burma railways  Dibru-Sadiya railway  Bhévnagar-Gondal-Junégad-Porbandar railway system  tummary of the statistical results for the year  1898, showing the proportion of passengers killed or injured by accidents to trains, etc., compared	212—213 213 213 214 214 214 214 215 215 215 215 216 216 216	2 8 4 5 6 7 8 9 10 11 12 13
each gauge separately—compared with the previous year (Statement No. 46)  Particulars of the principal accidents which occurred during the year on the following railways:  East Indian railway system  Bengal Central railway  North Western State railway system  Oudh and Rohilkhand State railway  Eastern Bengal State railway system  Great Indian Peninsula railway system  Madras railway system  Rajputana-Malwa railway system  South Indian railway  Assam-Bengal railway  Burma railways  Dibru-Sadiya railway  Bhávnagar-Gondal-Junágad-Porbandar railway system  ummary of the statistical results for the year  1898, showing the proportion of passengers killed	212—213 213 213 213 214 214 214 214 215 215 215 215 215 216	2 3 4 5 6 7 8 9 10 11 12 13
each gauge separately—compared with the previous year (Statement No. 46)  Particulars of the principal accidents which occurred during the year on the following railways:  East Indian railway system  Bengal Central railway  North Western State railway system  Oudh and Rohilkhand State railway  Eastern Bengal State railway system  Great Indian Peninsula railway system  Madras railway system  Rajputana-Malwa railway system  South Indian railway  Assam-Bengal railway  Burma railways  Dibru-Sadiya railway  Bhávnagar-Gondal-Junágad-Porbandar railway system  summary of the statistical results for the year  1898, showing the proportion of passengers killed or injured by accidents to trains, etc., compared	212—213 213 213 214 214 214 214 215 215 215 215 216 216 216	2 8 4 5 6 7 8 9 10 11 12 13
each gauge separately—compared with the previous year (Statement No. 46)  Particulars of the principal accidents which occurred during the year on the following railways:  East Indian railway system  Bengal Central railway  North Western State railway system  Oudh and Rohilkhand State railway  Eastern Bengal State railway system  Great Indian Peninsula railway system  Madras railway system  Rajputana-Malwa railway system  South Indian railway  Assam-Bengal railway  Burma railways  Dibru-Sadiya railway  Bhávnagar-Gondal-Junágad-Porbandar railway system  summary of the statistical results for the year  1898, showing the proportion of passengers killed or injured by accidents to trains, etc., compared with the previous year	212—213 213 213 214 214 214 214 215 215 215 215 216 216 216	2 8 4 5 6 7 8 9 10 11 12 13
each gauge separately—compared with the previous year (Statement No. 46)  Particulars of the principal accidents which occurred during the year on the following railways:  East Indian railway system  Bengal Central railway  North Western State railway system  Outh and Rohilkhand State railway  Eastern Bengal State railway system  Great Indian Peninsula railway system  Madras railway system  Rajputana-Malwa railway system  Southern Mahratta railway system  South Indian railway  Assam-Bengal railway  Burma railways  Dibru-Sadiya railway  Bhávnagar-Gondal-Junágad-Porbandar railway system  summary of the statistical results for the year  1898, showing the proportion of passengers killed or injured by accidents to trains, etc., compared with the previous year  Statement.  Cotal number of accidents to trains, rolling-stock,	212—213 213 213 214 214 214 214 215 215 215 215 216 216 216	2 8 4 5 6 7 8 9 10 11 12 13
each gauge separately—compared with the previous year (Statement No. 46)  Particulars of the principal accidents which occurred during the year on the following railways:  East Indian railway  North Western State railway system  Oudh and Rohilkhand State railway  Eastern Bengal State railway system  Great Indian Peninsula railway system  Madras railway system  Rajputana-Malwa railway system  Southern Mahratta railway system  South Indian railway  Burma railways  Dibru-Sadiya railway  Bhávnagar-Gondal-Junágad-Porbandar railway system  summary of the statistical results for the year  1898, showing the proportion of passengers killed or injured by accidents to trains, etc., compared with the previous year  Statement.  Cotal number of accidents to trains, rolling-stock, permanent-way, etc., during 1898 on railways	212—213 213 213 214 214 214 214 215 215 215 215 216 216 216	2 8 4 5 6 7 8 9 10 11 12 13
each gauge separately—compared with the previous year (Statement No. 46)  Particulars of the principal accidents which occurred during the year on the following railways:  East Indian railway system  Bengal Central railway  North Western State railway system  Oudh and Rohilkhand State railway  Eastern Bengal State railway system  Great Indian Peninsula railway system  Madras railway system  Rajputana-Malwa railway system  Southern Mahratta railway system  South Indian railway  Assam-Bengal railway  Burma railways  Dibru-Sadiya railway  Bhávnagar-Gondal-Junágad-Porbandar railway system  Summary of the statistical results for the year  1898, showing the proportion of passengers killed or injured by accidents to trains, etc., compared with the previous year  Statement.  Cotal number of accidents to trains, rolling-stock, permanent-way, etc., during 1898 on railways of each gauge open for traffic, and the casualties	212—213 213 213 214 214 214 214 215 215 215 215 216 216 216	2 8 4 5 6 7 8 9 10 11 12 13
each gauge separately—compared with the previous year (Statement No. 46)  Particulars of the principal accidents which occurred during the year on the following railways:  East Indian railway system  Bengal Central railway  North Western State railway system  Oudh and Rohilkhand State railway  Eastern Bengal State railway system  Great Indian Peninsula railway system  Madras railway system  Rajputana-Malwa railway system  Southern Mahratta railway system  South Indian railway  Burma railways  Dibru-Sadiya railway  Bhávnagar-Gondal-Junágad-Porbandar railway system  Summary of the statistical results for the year  1898, showing the proportion of passengers killed or injured by accidents to trains, etc., compared with the previous year  Statement.  Cotal number of accidents to trains, rolling-stock, permanent-way, etc., during 1898 on railways	212—213 213 213 214 214 214 214 215 215 215 215 216 216 216	2 8 4 5 6 7 8 9 10 11 12 13

PAGE.	APPENDICES.
ii to zii	Gauge and classification of railways and the lengths of lines sanctioned and open for traffic on the 81st March 1899
ziii	Railways or sections of railways sanctioned from the 1st April 1898 to the 31st March 1899
ziv and zv	Railways or sections of railways opened for traffic from the 1st April 1898 to the 31st March 1899
xvi to xx	Length of railways open for traffic at the end of the official years 1893- 94 and 1898-99, and the progress made in the opening of railways during the official years 1894-95 to 1898-99
zzi to zzv	Length of railways open for traffic at the end of the calendar years 1893 and 1898, and the progress made in the opening of railways during the calendar years 1894 to 1898.
xxvi to xxx	Railways or sections of railways under construction or sanctioned for construction on the 81st March 1899
xxxi to xxxiii	Total approximate earnings from the 1st January to the S1st March 1899 as compared with the actuals of the corresponding periods of 1897 and 1898
	Principal commodities carried and the earnings therefrom on the standard and metre gauge railways during 1898 compared with the previous year

List of tabular statements contained in the Administration report on the railways in India for 1898-99, Part I.

Page.	Statement No.	Particulars.
		CHAPTER I.
12	1	Financial results to the State of working guaranteed railways for the official year 1897-98.
13	<b>2</b>	Financial results to the State of working Imperial lines constructed with capital raised by, or supplied to, companies under contract with the Secretary of State for the official year 1897-98.
14	3	Financial results to the State of working State railways (Commercial) for the official year 1897-98.
15	8-A	Financial results to the State of working State railways (Military) for the official year 1897-98.
15	4	Financial results to the State of working lines constructed or pur- chased by Government and worked by companies for the official year 1897-98.
16—17	5	Direct annual gain or loss to the State from railway outlay from 1858-59 to 1876-77 and during each financial year from 1877-78 to 1897-98 and the estimated outlay for 1898-99.
		CHAPTER III.
47—52	6	Schedule of railways which have been surveyed, reconnoitred or proposed, and sanctioned projects on which no progress has been reported or on which the commencement of work has not yet been authorised.
		CHAPTER IV.
62	7	Quantity, in tons, of coal produced in India for the five years 1880 to 1884 and for each year from 1885 to 1898.
:		CHAPTER V.
64—65	8	Capital locked up in stores on the standard and metre gauge railways on the 31st December 1898 compared with the previous year.
		CHAPTER VI.
6871	9	Number of locomotives and vehicles on the standard and metre gauge railways on the 31st December 1898.
72—75	10	Value of locomotives and vehicles on the standard and metre gauge railways on the 31st December 1898 compared with earnings.
76—79	11	Number of vehicles on the standard and metre gauge railways adapted for military purposes as existing on the 31st December 1898.
* 80—81	12	Number of locomotives and vehicles on the standard and metre gauge railways fitted with automatic vacuum brakes on the Slst December 1898.
82	13	Number of carriages fitted with retiring accommodation for females on the 31st December 1898, in accordance with section 64 of Act IX, 1890.

## List of fabular statements contained in the Administration report on the railways in India for 1898-99, Part I—contd.

Page.	Statement No.	Particulars.
•		CHAPTER VII.
84—85	14 & 15	Amount of sterling capital raised by the various guaranteed railway companies and State lines leased to companies up to the 31st Degember 1898.
86—87	16	Details of Debenture loans by guaranteed railways and State lines leased to companies on the S1st December 1898.
88—95	17	Expenditure in England and in India on State and native state railways appropriated to the various undertakings to the S1st December 1898.
96—97	18	Capital authorised to be raised for guaranteed railways and State lines leased to companies as now sanctioned, the amount raised and the amount withdrawn to the 31st December 1898.
98—99	19	Amount received from, and withdrawn by, guaranteed railways and State lines leased to companies during the year ended the 31st December 1898.
100	20	Withdrawals by guaranteed railways out of capital for expenditure showing the amount withdraws in England and in India during each financial year from the commencement to the S1st March 1899.
101	21	Capital withdrawals in England and in India on account of the Bengal Central, the Southern Mahratta, the Mysore, the Bengal-Nágpur, the Indian Midland, the Lucknow-Bareilly, the Assam-Bengal, and the Burma railways during each financial year from the commencement to the 81st March 1899.
102105	22	Capital outlay on open lines of railway on the 31st December 1898, and the average cost per mile, excluding branches and extensions, of the open system still under construction.
		CHAPTER VIII.
107	23	Average gross earnings of the principal railways per mean mile worked per week, excluding steam-boat earnings in five-yearly periods, commencing from January 1856 and for the years 1896 to 1898.
109	24	Net carnings of the principal railways and their percentages on the capital expenditure on open lines, including steam-boat service and suspense accounts, during the last five years.
110		Financial results of working State lines by State agency (excluding the Pishin section, the Mari-Attock, the Sind-Sagar and Khusalgarh branches of the North Western State railway which were constructed for military purposes only) for 1897 and 1898.
111		Capital outlay and revenue transactions for the commercial and military sections of the North Western State railway proper for 1897 and 1898.
112		Capital expenditure and general results of working of all railways during 1898.
	ľ	

List of tabular statements contained in the Administration report on the railways in India for 1898-99, Part I—contd.

Page.	Statement No.	Particulars.
	٠,	,
* :+ <b>!</b>		CHAPTER VIII—concld.
114—115 	25	Main results of working of all railways for the years ending with the 31st December 1897 and 31st December 1898.
116—119	26	General results of working the principal standard and metre gauge railways during the year ending with the 31st December 1898.
· 120	27	Total amount advanced on account of guaranteed interest to 31st December 1898, the net revenue of guaranteed railways to the 30th June 1898 appropriated towards repayment of that amount, and the balance.
121	28	Amounts of total surplus profits earned on guaranteed railways as calculated under the contracts for distribution between Government and railway companies to the end of 1880, and for each half-year from June 1881 to the 81st December 1898, inclusive.
122	29	Capital expended to the 31st March, net revenue for the year ended the 31st December, guaranteed interest for the year ended the 31st December, interest in excess of revenue and revenue in excess of interest, of guaranteed railways from the years 1870 to 1898.
123.	30	Results of working the guaranteed railways and lines leased to, or purchased from, companies, and worked by companies for the year ended 31st December 1898.
	. •	CHAPTER IX.
139	<b>31</b>	Summary of the principal commodities carried and the earnings therefrom on the standard and metre gauge railways during the year 1898 compared with the previous year.
140143 ;	. 32	Mileage of all railways open for traffic on the 31st December 1898, and the mean mileage worked during the year.
144—147	- 83	Passenger traffic on the standard and metre gauge railways during the year ending with the 31st December 1898.
148—151	34	Goods traffic on the standard and metre gauge railways during the year ending with the 31st December 1898.
152—155	85	Unit mileages of passengers and goods carried on the standard and metre gauge railways during the year ending with the 31st December 1898.
156—159	<b>36</b> ◆	Gross earnings, working expenses and net earnings, and results per train-mile, and per cent. of gross earnings; also gross earnings per mean mile worked per week and percentage of net earnings on capital outlay on open lines on the standard and metre gauge railways during the year ending with the 31st December 1898.
160—163	37	Working expenses in detail on the standard and metre gauge rail- ways during the year ending with the 31st December 1898.

# List of tabular statements contained in the Administration report on the railways in India for 1898-99, Part I—contd.

Page.	Statement No.	Particulars.
		CHAPTER IX—concld.
164—165	87-A.	Statistics of working of the special gauge railways during the year ending with the 31st December 1898.
166—167	87-B.	General results of working the special gauge railways during the past five years 1894 to 1898.
·		CHAPTER X.
176—179	88	Passenger fares per mile and goods rates per ton per mile and per maund per mile (in pies) on the Indian railways on the S1st December 1898.
		CHAPTER XI.
180	<b></b>	Total quantity of English and Indian coal and coke, patent fuel and wood consumed on the standard and metre gauge railways during 1898 compared with the previous year.
188	89	Description of fuel used on the principal railways during 1898, average cost per ton, details of consumption, and average lead from source of supply.
189	•••	Equivalent of one ton of Giridih (Kurhurbaree) best steam coal in terms of other descriptions of fuel as used by some of the principal railways.
		CHAPTER XII.
190	•••	Summary of the number of persons of all races employed on the standard and metre gauge railways open to traffic during 1898 compared with the previous year.
192—195	40	Numerical return of servants of all races employed on the standard and metre gauge railways (open lines only) on the Slat December 1598 compared with the previous year.
196	41	Number of depositors in the State Railway Provident Fund Institutions and the sums at their credit on the 31st December 1898.
197—199	42	Entrolled strength and the number of efficients in the several Railway Volunteer Corps on the 31st March 1899.
· 200—201	43	Strength and cost of the police force on the standard and metre gauge railways (open lines), and the amount of compensation payments due to theirs for the year 1898.
		CHAPTER XIII.
202-203	44	Average number of locomotives in use on the principal railways and the work obtained from each during the year 1898.
204-207	45	Number of miles travelled by trains and vehicles on the standard and metre gauge railways during the year ending with the 81st Describer 1898.

List of tabular statements contained in the Administration report on the railways in India for 1898-99, Part I-concld.

Page.	Statement No.	Particulars,
		CHAPTER XV.
212	46	Total number of persons killed and injured in connection with rail- way working during 1898 for each gauge separately compared with the previous year.
216	****	Summary of the statistical results for the year 1898 showing the proportion of passengers killed or injured by accidents to trains, etc., compared with the previous year.
218-219	47	Total number of accidents to trains, rolling-stock, permanent-way, etc., during 1898 on railways of each gauge open for traffic and the casualties resulting therefrom compared with the previous year.
		APPENDICES.
ii—xii	A	Gauge and classification of railways and the lengths of lines sanctioned and open for traffic on the 31st March 1899.
xiii	В	Railways or sections of railways sanctioned from the 1st April 1898 to the 31st March 1899.
ziv—zv	C.	Railways or sections of railways opened for traffic from the 1st April 1898 to the 31st March 1899.
zvi—zx	, <b>D</b>	Length of railways open for traffic at the end of the official years 1898-94 and 1898-99, and the progress made in the opening of railways during the official years 1894-95 to 1898-99.
<b>xxi—xxv</b>	E	Length of railways open for traffic at the end of the calendar years 1893 and 1898, and the progress made in the opening of railways during the calendar years 1894 to 1898.
xxvi—xxx	F	Railways or sections of railways under construction or sanctioned for construction on the 31st March 1899.
xxxi—xxxiii	G	Total approximate earnings from the 1st January to the 31st March 1899 as compared with the actuals of the corresponding periods of 1897 and 1898.
zzziv—zliz	H	Principal commodities carried and the earnings therefrom on the standard and metre gauge railways during 1898 compared with the previous year.