'Government ot? southes

# BUDGET MEMORANDUM

FOR

•.

1950-51



Presented to the Legislature under Article 202 (1) of the Constitution of India.

> BOMBAY PRINTED AT THE GOVERNMENT CENTRAL PRESS Price—Re. 1 As. 13 or 3s. 3d.

# Government of Bombay .

. •

## BUDGET MEMORANDUM FOR 1950-51

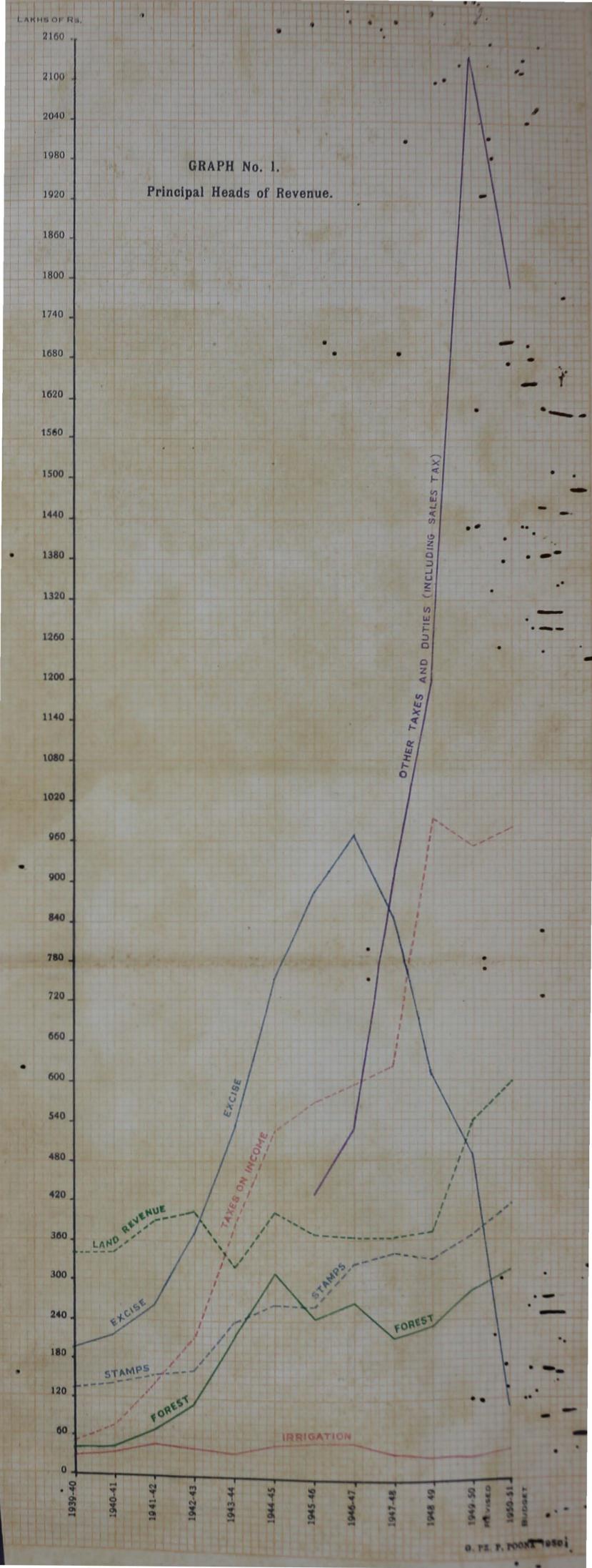
.....

## CONTENTS

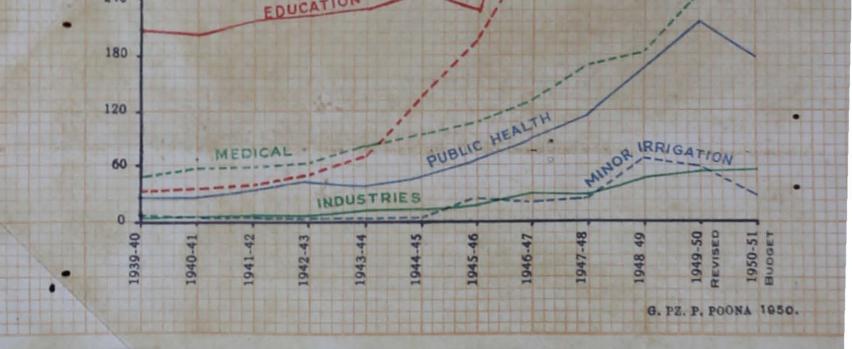
	AT MIN TO			PAGE
ILLUSTRATIVE GRAPHS, I AN	D II	•••	***	I&
INTRODUCTORY NOTE	•••	***	•••	1
STATEMENT OF ACCOUNTS FO				
1947-48, 1948-49 AND 1 (REVISED) AND 1950-51 (BU		BUDGET	) AND	۰ م
	•	יזג הורו עוד	••• דידת הדיוחד	9-:
STATEMENT SHOWING ESTIN	TALF OF		DITURE	•
-		<b></b>	•••	
STATEMENT OF OUTSTANDIN		***	***	•
STATEMENT OF DEBT CHARG		•••	•••	-
STATEMENT OF ASSETS AND			•••	18-
SCHEDULE OF DEMANDS FOR				
1950-51 SUBMITTED FOR	THE V	OTE O	F THE	
LEGISLATIVE ASSEMBLY				20-
MEMORANDUM IN EXPLANA				
UNDER EACH MAJOR HI	CAD OF	KEγENU ▲	E AND	
EXPENDITURE IV, TAXES ON INCOME OTHER TH	AN CORPORA	TIN TAX	٠	
			•••	23-
VIII & 8, PROVINCIAL EXCISE .	•••			25-
	•• •••	•••	***	27.
		•••	•••	29-
XII & 12, RECEIPTS AND EXPEN				
Acts	•• •••			32-
XIII & 13, OTHER TAXES AND DUX XVII, XVIII & 17, 18, IRRIGATIO			••• DEBT	
AVII, AVIII & 17, 10, IRRIGATIO				
AND IMPROVEMENTS C				52-
XX & 22, INTEREST	•• •••		4 6 8	58-
23, Appropriation for Reduct 25, General Administration.	TON OR AVOID	DANCE OF D	8BT	60 61
XXI & 27, ADMINISTRATION OF			•••	65
XXII & 28, JAILS AND CONVICT	Settlement	s	•••	
XXIII & 29, POLICE XXIV & 30, PORTS AND PILOTAG	** *** 73	***	***	68-
XXIV & 00, FORTS AND FINOTAG XXV-A & 33-A, DANGS DISTRICT.			***	71-
36, SCIENTIFIO DEPARTMENTS.			•••	
	•• •••	***	•••	74- 76-
XXVII & 38, MEDICAL . XXVIII & 39, PUBLIC HEALTH .	<b></b>	•	•••	78-
		•••	***	. 80-
	•• •••	***		. 82
	••••••	•••	. •••	84
XXXVI & 47, MISCELLANEOUS DEP		•••	•••	87-
43-A, CAPITAL OUTLAY ON INDU		ELOPMENT	•••	00
XXXIX & 50, CIVIL WORKS XL & 51, BOMBAY DEVELOPMEN		•••	••	90- 99-1
XLI & 51, DOMBAT DEVELOPMEN XLI, RECEIPTS FROM ELECTRICITY			•••	101-1
52A, OTHER REVENUE EXPENDIT			LECTRICITY	т
			 топт О <b>F</b>	1
53, CAPITAL OUTLAY ON ELE REVENUE	CTRICITY SC		T OUT OF	1
XLIII, TRANSFERS FROM FAMINE RE			ine …	1
54A, TERRITORIAL AND POLITICA	L PENSIONS	***		1 108-1
XLIV & 55, SUPERANNUATION XLV & 56, STATIONERY AND PRIM		•••	•••	110 1
	NTING	***		112-1
XLVI-A & 57-B, NATIONALISATION O	F ROAD TRA	ANSPORT SC	HEME	1
L & 62, MISCELLANEOUS ADJUST				1
PROVINCIAL GOVERNMENTS U.S., LI & 63, EXTRAORDINARY RECEIPTS		, 5	***	ī
Aze Bk H 2003-a			•	

-

11 • ·	Contends	_
_	THE RESERVE (PORT-WAR	PAG
•	LII-A & 64-A, TRANSFERS TO THE REVENUE RESERVE (POST-WAR	1
	• RECONSTRUCTION AND DEFILICIAL AND THE COMPANY A COMP	1
	LII-B & 64-B, CIVIL DEFENCE	
••	DRAINAGE WORKS NOT CHARGED TO REVENUE	1
	70, CAPITAL OUTLAY ON IMPROVEMENT OF PUBLIC HEALTH	19
	70, CAPITAL OUTLAY ON IMPROVEMENT OF TODERS	1
•	72, CAPITAL OUTLAY ON INDUSINAL DAVIDURINAL	1
•	80, BOMBAY DEVELOPMENT SCHEME	
•	ACCOUNTS	19
-	ACCOUNTS 81-A, CAPITAL OUTLAY ON ELECTRICITY SCHEMES	19
_	82, CAPITAL ACCOUNT OF OTHER PROVINCIAL WORKS OUTSIDE	
	. THE REVENUE ACCOUNT	1
•	82-B, CAPITAL OUTLAY ON ROAD TRANSPORT SCHEME OUTSIDE THE	• • • •
	Revenue Account	1
	83, PAYMENTS OF COMMUTED VALUE OF PENSIONS	
· · ·	85-A, CAPITAL OUTLAY ON PROVINCIAL SCHEMES OF STATE TRADING	128-1
`~_ <u>~</u>	OFA, CAPITAL OUTDAT ON TROUMS SCHLED OF THE	
DEB	F, DEPOSITS, ADVANCES AND REMITTANCES-	·- •
	PERMANENT DEBT	1
	FLOATING DEBT	1
2.3	LOANS FROM CENTRAL GOVERNMENT	130-13
	SPECIAL LOANS	18
	STATE PROVIDENT FUNDS	1
	FAMINE RELIEF FUND •	. 1
<b>*</b> •:	APPROPRIATION FOR REDUCTION OR AVOIDANCE OF DEBT	1
	SINKING FUND INVESTMENT ACCOUNT	1
· · ·	DEBT REDEMPTION AND AVOIDANCE FUND	. 1
4. <b>*</b> 1	SUGAR CANE CESS FUND	1
• •	PROVINCIAL ROAD FUND	1
	SPECIAL DEVELOPMENT FUND	1
. C	POST-WAR RECONSTRUCTION AND DEVELOPMENT FUND	1
	DEPRECIATION RESERVE FUND-GOVEBNMENT PRESSES	Ì.
€ ÷	DEPOSITS OF DEPRECIATION RESERVES OF COMMERCIAL CONCERNS	1
	DANGS DISTRICT RESERVE FUND	1
	DEPOSITS OF LOCAL FUNDS	1
	DEPARTMENTAL AND JUDICIAL DEPOSITS-CIVIL DEPOSITS	14
	DEPARTMENTAL AND JUDICIAL DEPOSITS-OTHER ACCOUNTS	145-1
5. <b>-</b> 2	Advances Repayable	14
	PERMANENT ADVANCES	14
	ACCOUNTS WITH THE GOVERNMENT OF BURMA	14
• • • • •	ACCOUNTS WITH THE RESERVE BANK	14
• • • • •	ACCOUNTS WITH THE GOVERNMENT OF PAKISTAN	1
м н 1	SUSPENSE ACCOUNTS	1
	CHEQUES AND BILLS	1
•	DEPARTMENTAL AND SIMILAR ACCOUNTS	1
х. С. 1910 г. – С. 1910	LOANS AND ADVANCES BY PROVINCIAL GOVERNMENTS	··- 1
• 1 • 4 • •,	Advances to Cultivators, Local Bodies and others	152-1
	REMITTANCES	1
• •••		
	E ON THE SYSTEM OF CAPITAL AND NON-CAPITAL	~~
	CCOUNTS OF IRRIGATION WORKS	35-
NOT]	E SHOWING THE MAIN IRRIGATION WORKS COMPLETED.	
STAT	EMENT SHOWING THE FINANCIAL RESULTS OF IRRIGA-	· · ·
	ION WORKS FOR WHICH CAPITAL ACCOUNTS ARE KEPT	
	OR THE TRIENNIUM ENDING 1947-48	39-
· · ·	E ON THE BUDGET PROVISION AND FINAL DEBIT OF	
	EXPENDITURE ON PUBLIC WORKS DEPARTMENT ESTAB-	
	LISHMENT AND TOOLS AND PLANT CHARGES	93-
	•	
	E EXPLAINING VARIATIONS IN THE DEMAND FOR	,
	THE PUBLIC WORKS DEPARTMENT ESTABLISHMENT FOR	
	THE YEAR 1950-51	<b>.</b>
PRO	FORMA ACCOUNT OF THE RECEIPTS AND EXPENDITURE	
-	FROM THE CENTRAL ROAD FUND	
<b>DET</b>	AILS OF THE BUDGET ESTIMATES FOR TOOLS AND	·. :
	PLANT UNDER "50, CIVIL WORKS" FOR THE YEAR 1950-51.	
	TEMENT OF NEW ITEMS PROVIDED IN THE BUDGET FOR	•
N TU	950-51	155-2
OTIA		
STA	TEMENT OF NEW MAJOR WORKS PROVIDED IN THE BUDGET FOR 1950-51	249-2



LAKHS OF RS. 1380. 1320-1260 **GRAPH No. 11.** 1200 Principal Heads of Expenditure on Nation-building activities. 1140-Note. (a) The expenditure shown in this 1080 . graph includes pensionary and stationery charges except in the case of 'Minor Irrigation'. 1020 (b) The graph of 'Rural Development' includes expenditure under 960 Agriculture, Veterinary and Co-operation and some expenditure provided under General Administration. 900 840 780 FION 720 EDUC 660 600 540 DEVELOPMENT 480 420 360 300 240



#### INTRODUCTORY NOTE

Section A of this Note is a short review of the accounts for 1948-49, and Section B of the revised estimates of 1949-50 (based on the first eight months of the year). A brief indication of the receipts and expenditure for 1950-51 is given in Section C. Further details will be found in the body of the publication.

#### SECTION A: 1948-49 (ACCOUNTS)

ø

. . .

2. A nominal surplus of Rs. 6.42 lakhs was assumed in the budget. The accounts, as they stand at present, show a surplus of Rs. 285.37 lakhs.

				. ·	making of trubcon.
	<b>Revenue</b> receipts				49,91 <sup>.</sup> 00
ι.	Revenue expenditure	••	• •	• •	47,05 · 63
<u>.</u>			Surplus	• •	2,85 • 37

This surplus, however, will be converted into a deficit of Rs. 151.63 lakhs when an adjustment amounting to Rs. 437 lakhs, on account of the State share of food subsidy in respect of imported foodgrains, which at this stage is shown under the Debt Section, is finally carried out in the Revenue Section of the accounts.

3. Some of the more important variations in the estimates are explained below :—

#### (a) RECEIPTS

#### IV-Taxes on Income (+ Rs. 240 33 lakhs)

The increase is due partly to the inclusion of Rs. 120 lakhs on account of arrears pertaining to the pre-partition period and partly to the collections having been larger than anticipated.

#### VIII-Provincial Excise (-Rs. 52 55 lakhs)

The fall in receipts is due to smaller consumption of country spirit.

•7

÷

#### IX-Stamps (+Rs. 22.63 lakhs)

The increase is due to larger receipts from probate duties and larger sales of stamps on account of the establishment of the City Civil Court at Bombay and of the functioning of Debt Adjustment Boards.

#### X-Forest (+Rs. 35.82 lakhs)

The betterment is due to increased receipts from sales of coupes, kurans and minor forest produce.

#### XII-Receipts under Motor Vehicles Act (+ Rs. 43 53 lakhs)

The increase in revenue is mainly due to (i) registration of, and (ii) issue of temporary permits for, a larger number of motor vehicles.

#### XIII-Other Taxes and Duties (+249.97 lakhs)

The betterment is made up mainly as fo	llows :—		(Lakhs)
		<b>.</b> .	Rs.
(i) Taxes on luxuries		••	53.21
(ii) Receipts from Electricity Duty			21 • 77
(iii) Sales Tax receipts		· · · • •	. 171 •63
мо-п Вk H 2003—1			

#### **XXI-Administration of Justice** (+Rs. 31.34 lakhs)

The increase is mainly due to (i) larger receipts from magisterial fines, and (ii) crediting of copying and comparing fees of section writers to Government.

#### XXIII-Police (+Rs. 31.92 lakhs)

• The larger receipts are mainly due to increase in (i) the contribution received for the Railway Police, and (ii) the recoveries of fees, overpayments, etc.

#### XXIX-Agriculture (+Rs. 45.41 lakhs)

The betterment is due partly to a change in the accounts procedure whereby subsidies from the Government of India are shown as receipts instead of as deductions from expenditure, and partly to increased earnings from agricultural and farm produce.

#### XXXVI-Miscellaneous Departments (+Rs. 26.82 lakhs)

The increase is mainly due to a transfer of Rs. 60 lakhs from the Godown Reserve Fund, partly counterbalanced by smaller receipts from the Cloth Dealers' Licensing Order, 1940.

#### XLVI-Miscellaneous (+Rs. 33 63 lakhs)

. The betterment is mainly due to larger receipts on account of unclaimed deposits, recoveries of overpayments and the crediting of the cash balances of certain merged states.

#### LI-Extraordinary Receipts and LII-A-Transfer from Revenue Reserve Fund (--Rs. 1,78.12 lakhs)

The decrease is mainly due to smaller subventions from the Government of India towards Post-War Development Schemes and National Highways.

#### (b) EXPENDITURE

C O

1011000

. O . - .

2 N

#### 7-Land Revenue (+Rs. 20.81 lakhs)

The increase in expenditure is mainly due to (i) introduction of revised scales of pay and rates of dearness allowance, (ii) employment of additional temporary establishment, and (iii) additional expenditure on account of akarband work etc.

## 12-Charges on account of Motor Vehicles Acts (+Rs. 34 94 lakhs)

The increase under this head is mainly accounted for by a larger transfer to the Provincial Road Fund as a result of larger receipts.

## 25-General Administration (+Rs. 95 20 lakhs)

The excess is on account of increased expenditure on (i) revision of pay and allowances, (ii) employment of additional staff, (iii) merger of states, and (iv) preparation of electoral rolls.

## 27-Administration of Justice (+Rs. 36.67 lakhs)

. . . .

The increased expenditure is mainly due to (i) establishment of the City Civil Court, (ii) establishment of additional Criminal Courts, (iii) appointment of a larger number of Civil Judges for debt adjustment work, and (iv) revised pay-scales and allowances.

## 28-Jails and Convict Settlements (+Rs. 31 59 lakhs)

The increased expenditure is due to additional posts of Superintendents, increase in office establishment, larger number of prisoners, high prices of food stuffs and higher cost of jail manufactures on account of increased prices of materials.

#### **29-Police** (+ Rs. 1,10<sup>.</sup> 66 lakhs)

The increased expenditure is mainly due to revision of pay and allowances, strengthening of the police force, reorganisation of the Criminal Investigation Department and expansion of the Home Guards Organisation.

#### '40-Agriculture (+Rs. 40.37 lakhs)

The increase is due mainly to larger expenditure on the construction of  $ne\pi$ wells and tanks.

#### 43-Industries (- Rs. 22.66 lakhs)

The decrease is mainly due to smaller expenditure on Post-War Reconstruction Schemes.

### 50-Civil Works (-Rs. 91.62 lakhs)

The decrease is explained by smaller expenditure on National Highways and postponement of expenditure on certain works. 1111

#### 56-Stationery and Printing (+Rs. 48.02 lakhs)

The increase is mainly due to (i) purchase of machinery for Government presses, (ii) larger purchase of stationery for various offices including those oin the merged and integrated states and (iii) additional expenditure on overtime allowance. S roof

#### 57-Miscellaneous (-Rs. 36.63 lakhs)

The decrease is mainly due to the provision of Rs. 150 lakhs made under this head for revision of pay-scales being later distributed under the various major heads; partly counterbalanced by increased expenditure on account of payments of compensation to sufferers in the Godhra and Kolaba disturbances, larger grafits to District Local Boards, and expenditure on displaced persons.

4. At the end of 1948-49, the amounts of various earmarked cash balances were as follows :---

					• .
				In lakhs of Rupee	15.
Central Road Fund	• •	• •	••	6.32	
Famine Relief Fund	••	••	••	•01	
Provincial Road Fund	• •	••	••	. 1,82.73	
Press Depreciation Reserv	re Fund	• •	••	•91	
Nasik Distillery Depreciat	ion Fund	••	••	1 · 30 ′	· ·
Special Development Fund	e de la companya de l	••	• •	1,03.45	
Post-War Reconstruction	and Develop	ment Fund	• •	17,26.24	

#### SECTION B: 1949-50 (REVISED ESTIMATES)

5. The revised estimates based on the latest actuals available show a deficit of Rs. 10.34 lakhs as against a surplus of Rs. 45.02 lakhs anticipated in the budget.

Rs.

Revenue receipts	••	••	••	62,62 43 lakhs.
<b>Revenue</b> expenditure	••	••	••	62,72.77 lakhs.
		TD 0 */		10.04 L.b.
. •		Deficit	••	—10·34 lakhs,

мо-п Вк Н 2003—1a

· . -

1:1

\_\_\_\_\_\_\_

£

6. The merger of states took effect on 1st August 1949. Thereafter, all receipts and expenditure pertaining to these areas, which had till then been accounted for under the Debt Section, were brought to account under the regular service heads in the Revenue Section, with the result that there are large variations in that section on the receipts side as well as on that of expenditure. For the increases on the payment side, various supplementary grants have already been sanctioned by the Legislature. Some of the more important variations are explained below :----

#### (a) RECEIPTS.

e.

0.

• •

## IV-Taxes on Income (+ Rs. 35.49 lakhs)

The increase is based on the latest intimation from the Government of India.

### VII-Land Revenue (+ Rs. 1,44.33 lakhs)

The betterment is mainly due to additional revenue from merged states from 1st August 1949.

#### X-Forest (+ Rs. 72.12 lakhs)

The larger receipts under this head are mainly due to good prices realised for coupes, kurans and minor forest produce, increased production of logs and sleepers, and additional revenue from merged state areas.

#### XII-Receipts under Motor Vehicles Acts (+ Rs. 24.68 lakhs)

The improvement is mainly due to registration of new vehicles and additional fees from the merged states.

#### XIII-Other taxes and duties $(+ \text{ Rs. } 4,99 \cdot 14 \text{ lakhs})$

The betterment is mainly due to larger receipts from sales tax, sugar cane cose and electricity duty.

#### XXVI-Education (+ Rs. 26.77 lakhs)

The improvement is mainly due to increase in receipts from fees, revenue from merged state areas, and a subsidy of Rs. 10 lakhs from the Government of India for social education.

#### XLVI-Miscellaneous (+ Rs. 34.06 lakhs)

The betterment is mainly due to the crediting of cash balances of certain states.

#### LI-Extraordinary Receipts (+ Rs. 1,38 25 lakhs)

The larger receipts under this head are mainly due to the inclusion of a central subsidy on account of merged state areas, provisionally estimated at Rs. 2,13 lakhs, partly counterbalanced by a reduction in the Central subsidy for Post-War Reconstruction Schemes and smaller expenditure on National Highways.

### (b) EXPENDITURE.

#### 7-Land Revenue (+ Rs. 42.98 lakhs)

The additional expenditure under this head is mainly due to merger of states, revised rates of allowances and larger outlay on acquisition and improvement of lands for village sites.

#### 10-Forest (+ Rs. 37 34 lakhs)

The larger expenditure is mainly due to the creation of a new working-plan subdivision, payments for grass supplied to scarcity areas, expenditure on enumeration of cyclone-damaged trees and employment of staff in merged state areas.

### 12-Charges on account of Motor Vehicle Acts (+ Rs. 24. 62 lakhs)

The increased expenditure is mainly on account of a larger transfer to the. Provincial Road Fund.

#### 13-Other Taxes and Duties $(+ \text{ Rs. } 68^{\circ} 46 \text{ lakhs})$

£.,

The excess is mainly due to a larger transfer to the Sugar Cane Cess Fund than anticipated.

#### 25-General Administration (+ Rs. 1,25.76 lakhs)

The increase in expenditure is mainly on account of additional establishment, including establishment for merged state areas, and increased rates of dearness allowance, etc.

## 27-Administration of Justice (+ Rs. 28.9 lakhs)

The increase is mainly due to establishment of civil and criminal courts in the newly created districts.

#### 28-Jails and Convict Settlements (+ Rs. 43.91 lakhs)

The larger expenditure under this head is mainly due to merger of states, introduction of jail reforms, higher cost of food stuffs and raw materials and increased rates of dearness allowance, etc.

#### **29-Police** $(+ \text{ Rs. } 1,31 \cdot 17 \text{ lakhs})$

The large increase is mainly due to additional establishment pertaining to the District Executive Force, Police Training School, Railway Police and Criminal Investigation Department, revised rates of dearness allowance etc. and entertainment of staff for merged areas.

#### 37-Education $(+ \text{Rs. } 1,84 \cdot 31 \text{ lakhs})$

There is a considerable increase in the expenditure under this head on account of payment of additional grants to universities and colleges, additional staff for colleges, larger expenditure on secondary and primary education necessitated by the merger of state areas and, lastly, the extension of revised rates of pay and dearness allowance to primary teachers.

#### 38-Medical (+ Rs. 48.52 lakhs)

The larger expenditure under this head is mainly due to revision of pay-scales, additional establishment sanctioned in consequence of merger of states, higher prices paid for supplies and enhanced rates of dearness allowance.

#### **39-Public Health** (+ Rs. 42, 90 lakhs)

The increase is mainly due to grant of permanent travelling allowance and dearness allowance at enhanced rates, absorption of state vaccinators and their peons, and larger expenditure on Village Water Supply Works.

#### 40-Agriculture (+ Rs. 1,28 59 lakhs)

The increased expenditure is mainly on account of the larger amounts required in connection with seed, manure and other schemes. It is also due to revision of pay-scales and increased rates of dearness allowance. Further, there was an increase of expenditure on account of merger of state areas.

C

٥

The increase is mainly due to merger of states, additional provision required for Sarvodaya schemes and Lift Irrigation schemes and higher rates of dearness allowance, etc.

#### 47-Miscellaneous Departments (+ Rs. 1,20. 67 lakhs)

The larger expenditure under this head is mainly due to (i) an increase in the State share of imported foodgrains, as the result of a larger allotment from the Centre for merged areas and of arrear payments for the previous year, and (ii) reintroduction of rationing in the districts and extension of rationing to certain places in the merged state areas.

#### 54-Famine (+ Rs. 41.13 lakhs)

The increase is due to scarcity conditions and relief measures.

1<u>1111 81</u>1 × 811 0 1

·\*\*\* \* \* \* \* \*

#### 54-A-Political Pensions (+ Rs. 81.66 lakhs)

The expenditure recorded under this head relates to the privy purse of Rulers and allied cash allowances pertaining to the merged areas. The current year's revised estimate includes some arrear payments.

#### c56-Stationery and Printing (+ Rs. 48.15 lakhs)

The excess under this head is mainly due to large purchases of paper for election work, expenditure on merged state areas, revision of pay and allowances, purchases of machinery, introduction of a second shift at the Government Central Press, and expansion of the activities of the Yeravda Prison Press.

#### 57-Miscellaneous (- Rs. 1,76.00 lakhs)

The decrease is mainly due to the fact that the budget provision of Rs. 2 crores on account of increased rates of dearness allowance has, in the revised estimates, been distributed under the respective major heads. This is partly counterbalanced by the increase in the grants-in-aid payable to mofussil municipalities on account of dearness allowances.

7. On the basis of the revised estimates the cash position of the Funds already referred to is estimated to be as follows at the close of 1949-50 :---

1 • • •	and the second sec			In lakhs of Rupees.
	Central Road Fund	• •	• •	6.22
- • - • •	Famine Relief Fund	· • • • •	••	: <b>01</b>
· · · ·	Provincial Road Fund	• •	••	2,38.16
•·	Press Depreciation Reserve Fund		• •	•33
	Nasik Distillery Depreciation Fund	••	••	•78
	Sugar Cane Cess Fund, Bombay	• •	••	9 <b>9 · 86</b>
	Special Development Fund		••	76-23
61.11-	Post-War Reconstruction and Develo	opment Fund	••	17,28.81
are d'ar i l		-		

#### SECTION C: 1950-51 (BUDGET ESTIMATES)

8. After taking into account the measures announced in the Budget Speech of the Hon'ble the Finance Minister, the receipts and expenditure for 1950-51 are estimated to be as follows :---

	•• -	•• Surplus		1.98 lakhs.
Revenue Receipts Revenue Expenditure	• •	• •		61,39.06 lakhs.
			÷	Rs.

The individual estimates on which these figures are based provide for a full year's revenue or expenditure, as the case may be, in respect of the former Indian State territories which have merged in the State of Bombay.

There are certain important variations, under specific heads of receipts, **،** ، 9. between the budget estimates and the eight-monthly estimates of 1949-50. On' account of the introduction of total prohibition at the commencement of the next financial year, there is a decrease of Rs. 383.65 lakhs under VIII-Provincial Excise, the budget estimate being Rs. 113.23 lakhs as against the revised estimate of Rs. 496.88 lakhs. The estimate of Rs. 17,96.06 lakhs under XIII-Other Taxes and Duties includes an amount of Rs. 980.56 lakhs on account of receipts from sales tax (on commodities other than petrol) levied under the Bombay Sales Tax Act, 1946. The corresponding revised figure for the sales tax receipts of • the current year is Rs. 13,25.00 lakhs. The reduction involved (Rs. 3.44.44 lakhs) is consequent on certain restrictions which the new Constitution imposes on the levy of sales tax. The revised and budget estimates under LI-Extraordinary Receipts are Rs. 4,60.56 lakhs and Rs. 3,28.30 lakhs, respectively, The reduction of Rs. 132.26 lakhs in the budget is mainly due to the absence of a subvention from the Government of India for development purposes (apart from Rs. 33.12 lakhs for Grow More Food schemes). While the three items just mentioned involve a substantial reduction in the budget estimates as compared with the revised estimates of the current year, there are also certain counterbalancing items of improvement in the budget estimates. A "food bonus" of Rs. 145 lakhs, representing a subsidy from the Government of India based on the volume of procurement of foodgrains within the State, has been taken into account under the receipts head XXIX-Agriculture. It is provisionally estimated that an amount of Rs. 50 lakhs, including arrears, will be received next year from the Government of India as additional compensation to this Government for the loss involved in abstention from levy of sales tax on tobacco and tobacco products. This figure is included in the estimate under XIII-Other Taxes and Duties. The budget estimate of receipts from income-tax shows an improvement of Rs. 27.72 lakhs over the revised estimate of the current year. The subsidy from the Union Government on account of the merger of States is provisionally estimated to be Rs. 236 lakhs for 1950-51 as against Rs. 213 lakhs for the current year.

10. An amount of Rs. 4 crores is proposed to be withdrawn from the Post-War Reconstruction and Development Fund for purposes of financing capital expendi-For technical reasons of accounting, this amount appears both on the ture. receipts side and the expenditure side, viz. LII-A-Transfer from Revenue Reserve Fund, and 50-Civil Works and 52-A-Other Revenue Expenditure. Excluding this item, the total estimate of expenditure in the budget is Rs.  $135 \cdot 69$ lakhs less than the corresponding revised estimate for the current year. While there is increased expenditure under certain heads, notably 29-Police (Rs. 47.19) lakhs) and 37-Education (Rs. 1,08.80 lakhs), there are substantial decreases under certain heads. The most important of these is a decrease of Rs. 300 lakhs<sup>•</sup> in the amount payable as the State share of the subsidu in respect of imported foodgrains. The reduction is based on the assumption that there will be a large curtailment in next year's allocation of imported foodgrains to the State. A contraction in the volume of the operations in the personal ledger accounts pertaining • to 40—Agriculture is responsible for a decrease of Rs. 106 lakhs, which is reflected in the lower estimate adopted for next year's expenditure under that head. The budget estimate under 54-Famine provides for more normal conditions than have been prevalent during the current year and is Rs. 79.24 lakhs less than the revised estimate. A relief of Rs. 43.48 lakhs to the revenue section of the budget, as compared with the revised estimates, has resulted from the fact that a larger number of items of special repairs to communications are proposed to be financed from the Provincial Road Fund.

11. The net capital expenditure which has been provided for in the budget and which has to be met from loans or funds is nearly Rs. 10 crores. As already stated, it is proposed to finance part of this expenditure by withdrawing Rs. 4 crores from the amounts earmarked for the Post-War Reconstruction Fund. The balance may have to be met by raising a development loan. Other reductions in the budget estimates of expenditure as compared with the 8-monthly estimates of the current year are largely due to the measures announced in the Budget Speech. 12. On the basis of the revised and budget figures referred to above, the estimated cash position of the different funds at the close of the year 1950-51 is as follows:---

				(In la	khs of rupee	•s.)
•	Central Road Fund	• •	••	• •	6.55	
	Famine Relief Fund	••	 • •	• •	•01	4
	Provincial Road Fund	••	••	••	2,17 65	
E7	Press Depreciation Reserve	Fund	••	• •	·21	
•	Nasik Distillery Depreciatio	on Fund	•••	• •	•67	•
	Sugar Cane Cess Fund, Bon	nbay	••	• •	1,36 84	
	Special Development Fund		••	••	39-33	•
	Post-War Reconstruction a	nd Devel	opment Fu	and 1	3,28 81	• •
,	D		B.	VENKA	TAPPIAH,	•

21st Februáry 1950. °

. •

Secretary to Government, ٠.

¢

**8** .

÷

STATEMENT A

•

STATEMENT SHOWING, IN THOUSANDS OF RUPEES, ACCOUNTS OF RECEIPTS AND EXPENDITURE UNDER EACH MAJOR HEAD IN THE YEARS 1944-45, 1945-46, 1946-47, 1947-48, 1948-49 AND BUDGET, AND REVISED ESTIMATES FOR 1949-50 AND BUDGET ESTIMATES 1950-51.

.

к Зк Н 2003—2

.

·		1							
No. of Account Head.	Heads of Revenue.	1944-45 (Accounts).	1945-46 (Accounts).	1946-47 (Accounts).	1947-48 (Accounts)	1948-49 (Accounts).	1949-50 (Budger).	1949-50 (Revised).	1950-5   (Budget).
1	2	3	4	5	6	7	• 8	9	10
	Principal Heads of Revenue.			· 	1 1			/	•
I <b>V</b> VII	Taxes on Income other than Oorperation tax Land Revenue	5,31,20 4,05,78	5,75,00 3,82,94	5,97,40 3,65,52	6,24,54 3,65,93	9,97,59 9,72,89	9,20,85 8,96,92	9,56,81 5,41,25	9,84,06 6,06,20
VIII	Provincial Excise	7,55,91	8,90,90	9,74,25	8,54,39	6,17,46	4,94,95	4,96,88	
IX	Stamps	2,72,54	2,66,85	<b>3,30</b>  87	3,45,70	3,42,93	9,60,81	3,72,96	1,13,23
x	Forest	,	2,45,02	2,69,83	2,15,11	2,31,43	2,12,27	2,84,99	4,18,37
XI	Registration	27,94	27,51	30 24	29,51	27,59	28,32	29,80	9,13,19
XII	Receipts under Motor Vehicles Acts.	55,07	62,27	78,03	1,00,80	1,21,07	1,04,58	1,29,26	35,15
XIII	Other Taxes and Duties	4,90,55	4,29,17	5,34,70	9,09,79	12,06,25	16,49,16	21,42,80	1,50,60
	Total	28,52,80	29,79,66	31,80,84	31,46,10	39,17,30	41,61.86	49,53,09	17,96,08
	Irrigation, Navigation, Embankment and				•			49,03,05	44,16,80
XVII	Drainage Works. Irrigation, Navigation, Embank-			1 1	•	f	, 		
XVIII	ment and Drainage Works for which capital accounts are kept Irrigation Navigation, Embank- ment and Drainage Works for	37,31	34,09	37,29	37,94	27,22	81,19	<b>30,</b> 91	89,59
	which no capital accounts are kept.	15,35	25,51	24,03	8,81	1,58	8,87	10,97	18,80
	Total	52,66	59,60	61,32	46,15	28,75	40,06	41,28	47,99
XX	Debt Service. Interest Civil Administration.	62,18	60,03	64,60	76,92	80,66	84,37	89,12	1,10,72
XXI	Administration of Justice	32,41	36,77	38,79	54,52	75,09	62,56	77,00	88,91
XXII	Jails and Convict Settlements	9,45	11,55	10,20	10,88	6,71	9,50	12,64	16,56
XXIII	Police	18,29	17,29	22,56	25,87	53,79	38,31	48,12	47,20
XXIV XXV-A	Ports and Pilotage Dangs Distriot	7	9	6	5	5   18,32	5 22,46	<b>5</b> 50,50	28,10•
XXVI XXVII	Education Medical	22,41 34,36	24,60 43,84	29,92 87,69	21,65 52,03	83,02   47,54	51,96 49,39	78,78 51,58	64,39 56,89
• 111VXX	Public Health	41,12	52,21	66,89	42,28	42,12	48,51	44,94	• 46,12
XXIX	Agriculture	81,58	1,40,96	2,26,87	1,56,81	1,47,93	1,16,38	1,09,61	2,04,93
XXX XXXI	Veterinary Co-operation	1,07 3,87	62 . 9,82	89   11,40	36   4,29	1,22   5,48	59 7,44	91 7,12	2,58 12,66
XXXII XXXVI	Industries Miscellaneous Departments	12,28 35,25	11,37 52,29	$11,47 \\ 54,92$	10,52 86,08	14,89 87,91	12,11 91,67	19,01 1,02,5 ?	24,27 1,60,16
	Total Civil Works,	2,98,16	4,00,30	5,09,56	4,15,35	5,33,06	5,00,96	5,92,78	7 16,69
XXXIX XL	Civil Works Bombay Development Scheme	34,51 16,31	40,15 16,64	49,27 17,68	31,04 16,76	 	21,58 16,5ງ	<b>33,90</b>	<b>91,02</b>
XLI	Receipts from Electricity Schemes.	2	11	68	1,01	88	81	18,80 2,97	18,06 2,06
	Total	50,84	56,90	67,63	48,81	54,48	38,89	55,67	51,14
XLIII	Miscellaneous. Transfers from Famine Relief Fund.	7,23	2,66	8,90	4.17	3,29	2,62	12,72	8,12
XLIV XLV	Receipts in aid of Superannuation.	7,27	5,81	8,45 7.25	4,17 10,44	9,01	7,63	7,48	7,54
XLVI XLVI-A	Stationery and Printing Miscellaneous	8,30 14,73	6,93 14,63	18,09	7,49 19,18	7,36 45,91	4,67 12,94	6,7 *   47,00 *	4,75 22,46
L	Receipts from Road Transport Scheme Miscellaneous adjustments between Central and Provincial Govern-		•••	•••		17,44	1,09,37	6,98	•••
•	ments	10	7	1	17	1	7	. 14	14
	Total	37,73	29,60	42,70	41,45	89,15	1,37,80	81,07	38,01
LI LII-A	Extraordinary Items. Extraordinary Receipts Transfer from Revenue Reserve	52		S0,41	2,91,08	1,26,62	3,22,81	4,60,56	3,28,30
LI[-B●	Fund Civil Defence	 11,92	10,78	10,48	 7,56	1,70,00 - 3,02	1	8	4,00,C0 1
	Total	12,44	10,78	90,69	2,93,64	2,93,60	8,22,32	4,60,48	7,2°,31
		· /	· · · ·		1		1		

к Вк Н 2003—2а

۹ 

¥

•

0

٠

			•					1	
- No. of Scount Head.	Heads of Revenue.	1944-45 (Accounts).	1945-46 (Acopunts),	1945-4 <b>7</b> (Accounts).	1947-48 (Accounts).	1948-49 (Accounts).	1949-50 (Budgət).	1949-56 (Revised).	1950-51 (Budget),
1	2	3	4	5	6	7	8	9	10
	Debt, Deposits and Advances.			<u>-</u>		[		{	· ·
	N.—Public Debt.				1		° <b>6,00,00</b>	5,94,15	
	Permanent Debt	3,44,00	***	***		•••	0,00,00	`	
	Floating Debt	<b>20,0</b> 0	10,00	•••	5,00	•••	•••	22,97,00	7,10,00
	Loans from the Central Government	1,00	2,50			••••	5,00,00	2,85,00	4,50,00
	0.—Unfunded Debt.								
	Special loans		1,55	5,00			1,00	2,95	1,75
	State Provident Funds	<b>66,</b> 50 (	71,31	74,86	85,51	94,69	75,CO	90,00	90,00
	P.—Deposits and Advances.		0.00			0.10	2,62	12,72	8,12
	Famine Relief Fund	7,22	2,66	8,90	36,28	8,10	2,02	1 <b>4</b> j i <i>2</i> i	0,14
	Appropriation for Reduction or Avoidance of Debt	<b> 51,0</b> 0	74,37	77,74	80,93	83,76	51,01	50,95	93,18
-	Sinking Fund Investment Account. Debt Redemption and Avoidance	52,44	1,99,40	1,61,33	1,84,81	1,92,77	1,92,76	1,96,76	2,28,46
1	Fund	e 2,00,00	2,12,06	2,18,28	2,24,67	2,31,25	32,19	32,29 99,86	<b>33,20</b> 43,86
	Sugarcane Cess Fund Provincial Road Fund	20,00	 27,84	 34,92	 52,21	69,83	94,87 55,10	78 <b>,0</b> 3	<b>93,</b> 07
	Special Development Fund Post-war Reconstruction and	2,82,88	27,62	31,00	7,91	1		•••	*****
	Development Fund	<b>4</b> ,5 <b>0</b> ,00	5,50,00	2,30,00	4,16,23			2,57	••••••
	Government Presses	32	95	- 37	87	38	51	67	84
	Deposits of depreciation reserves of commercial concerns (Nasik							e	
-	Distillery) Dangs District Reserve Fund	20	20	20	20	20	21	21 22,76	68
	Deposits of Local Funds	4,23,27	4,70,40	7,53,69		12,51,51	9,00,00	12,00,00	\$,C0,C0
	Deposits-Civil Deposits	13,39,86	8,66,99	7,24,66		11,04,25	8,60,00	18,00,00	9,00,00
·	Other Accounts Advances repayable	19,66 	<b>30,01</b> 39,07	83,18 47,14		7,40,29 64,69	2,69,81 50,00	25,12,97 90,00	34,06 50,00
-	Permanent Advances Accounts with the Government of	12	1,52	1,11		1,24	1,72	1,00	1,50
	Burma	18 43	15 51	13 11		11 46	15 60	15 30	15 60
	Accounts with the Reserve Bank Accounts with the Government of	45		11					
· ·	Pakistan Suspense Accounts	20,31,46	50,53,34	81,65,05	5,9 <b>3</b> 1,03,65,78	1,00,19,10	70,00 46,08,87	1,00,00 15,99,89	70,00 8,99,75
. C	Cheques and Bills Departmental and similar Accounts.	7,73,33 84	7,83,69 94	8,50,74	9,84,79	14,22,12 7,37	10,00,00 2,00	16,20,00 6,00	16,00,00 6,00
	RLoans and Advances by			1,10	2,00	, ,,,,,,,,,,,,,,,,,,,,,,,,,,,,,,,,,,,,,			
	Provincial Government		1,09,68	99,62	1,25,35	1,82,58	1,86,07	2,56,99	2,44,60
	S.—Remittances.							1	
	Cash remittances and adjustments between officers rendering								
· •	accounts to the same Account-		58,03,33	58,58,81	56,90,39	65,76,22	55,00,00	80,00,00	81,50,00
	Adjusting account between Central								
,	and Provincial Governments Adjusting accounts with		2,30,00					1,50,00	2,50,00
	Railways Inter-Provincial suspense account.	31,82 6,55	47,96 6,98		56,71 5,14			60,00 8,00	65,0 12,0
• •	Reserve Bank of India Remit- tances	19,14,72	26,02,32			1 · · ·		42,00,00	44,00,0
	U-Reserve Bank Deposits.	10,17,12	40,02,02	00,00,00	501,40	05,21,92	38,0,00	±2,00,00	41,00,-
<u>.</u>	Reserve Bank Deposits	•••		36,82,86	47,03,91	61,97,56			
	Total, Debt Heads	1,37,12,00	1,71,37,85			8,25,(8,20		2,48,19,96	1,93,31,8
	Total Receipts		-			_	_	3,10,82,39	2,54,70,8
	Opening balance				_!	<u>-</u> {	.	·	
		76,17	-2,78,85		_!		- I <u> </u>	.	
. :	Grand Total	<b>1,7</b> 1,54,98	2,03,60,87	2,86,88,28	3   8,24,82,88	3,72,78,22	2,41,23,69	3,07,9 ,26	2,29,45,9

This is exclusive of (a) 4 91,24 on account of investment of cash balance in treasury bills, (b) about 63 lakhs belonging to the Famin Relief Fund invested in Government of India securities, (c) about 17<sup>3</sup>/<sub>4</sub> lakhs of the Depreciation Reserve Fund of the Nasik Distillery invested mostly in Government of India securities, and (d) 11,00 lakhs invested in long cated Government of India securities.
t This is exclusive of (a) 4,99,40 on account of investment of cash balance in treasury bills, (b) about 63 lakhs belonging to the Famin Relief Fund invested in Government of India securities, (c) about 17<sup>3</sup>/<sub>4</sub> lakhs of the Depreciation Reserve Fund of the Nasik Distillerinvested mostly in Government of India securities, (c) about 17<sup>3</sup>/<sub>4</sub> lakhs of the Depreciation Reserve Fund of the Nasik Distillerinvested mostly in Government of India securities and (d) 10,24 lakhs invested in long dated Government of India Securities.
t This is exclusive of (a) 9,49,48 on account of investment of cash balance in treasury bills, (b) about 63 lakhs belonging to the Famin Relief Fund invested in Government of India securities, (c) about 17<sup>3</sup>/<sub>4</sub> lakhs of the Depreciation Reserve Fund of the Nasik Distillerinvested mostly in Government of India securities, (c) about 17<sup>3</sup>/<sub>4</sub> lakhs of the Depreciation Reserve Fund of the Nasik Distillerinvested mostly in Government of India securities, (c) about 17<sup>3</sup>/<sub>4</sub> lakhs of the Depreciation Reserve Fund of the Nasik Distillerinvested mostly in Government of India securities, (c) about 17<sup>3</sup>/<sub>4</sub> lakhs of the Depreciation Reserve Fund of the Nasik Distillerinvested mostly in Government of India securities, and (d) 10,24 lakhs invested in long dated Government of India securities.

· · \_ \_ `

No. of	Heads of Expenditure.	1944-45	1945-46	1946-47	1947-48	1948-49	1949-50.	1949-80	1958-51
coount Head.	fleaus of Elepand.out.	(Accounts).	(Accounts).	(Accounts).	(Accounts).	(Accounts).	(Budg <b>at</b> ) •	(Revised).	(Budg <b>et).</b>
1	2	8	4	5	6	7	8	9.	10
	Direct Demands on Revenue.							•	N
7	Land Revenue	73,47	82,13	90,18	1,01,49	1,18,25	1,20,56	1,68,54	1,60,68
8	Provincial Excise	53,1 <b>4</b>	89,03	78,77	97,45	95,95	76,91	82,96	81,50
- 9	Stamps ···	8,38	9,81	8,79	4,27	4,66	4,26	5,09	4,98
10	Forest	1,95,16	1,89,64	1,08,16	97,46	97,30	92,52	1,29,86	1,26,16
11	Registration	7,37	7,91	9,14	10,87	11,54	11,74	14,28	1 <b>5</b> ,87
12	Charges on account of Motor Vehicles Acts.	82,80	41,29	50,09	67,69	85,98	72,46	97,08	1,12,38
13	Other Taxes and Duties	4,70	4,90	10,22	15,51	18,89	55,02	1,23,48	10,08
-	Total	8,70,02	\$,68,11	3,50,35	3,94,74	4,82,07	4,93,47	6,10,22	5,71,70
	• Irrigation Revenue Account.			-					
17	Interest on Works for which capital accounts are kept—Irrigation Works.	41,75	41,49	41,75	41,84	42,64	46,65	46,99	54,11
18 <sup>.</sup>	Other Revenue Expenditure financed from Ordinary Revenues—							e2	••
•••	A. Irrigation Works (P. W.)	1,82	2,94	3,81	4,09	6,35	<b>7,</b> 31	9,84	• 50,58
· · · · · · · · · · · · · · · · · · ·	B. Navigation, Embankment and Drainage Works (P. W.).	5	7	6	8	94	. 1	1,08 .	1,46
	A. and B. Irrigation Works (Civil).	6,16	25,04	<b>98,22</b>	28,77	76,16	55,13	59,78	32, 39
18 <u>(</u> 1)	Other Revenue Expenditure financed from Famine Fund.	5,97		•••					•
19	Construction of Irrigation, Navigation, Embankment and Drainage Works.		•	•••	•••	•••	•••		<b>*</b> **
	Total	55,75	69,54	68,84	74,78	1,26,09	1,09,16	1,17,14	1,44,32
	Debt Services.								
. 22	Interest on Debt and other obligations.	89,06	B1,4 <b>3</b>	76,59	82,27	74,94	77,74	75,54	62,18
28	Appropriation for Reduction or Avoidance of Debt.	2,49,25	2,70,77	2,72,13	2,73,20	2,73,66	89,46	39, <b>4</b> 6	59 <b>,84</b>
	• Total	8,37,81	3,52,20	3,48,72	8,55,47	3,48,60	1,17,20	1,15,00	1,21,52

		•	, <b>A</b>	· · · · · · · · · · · · · · · · · · ·	<u> </u>	1		1	······
	• .	ĺ					( 		
k Ta of	Ŧ			ļ					
ve. of count	Heads of Expenditure.	1944-45	1945-46	1946-47	1947-48 (Accounts).	1948-49	1949-50 (Budget).	1949-50 (Revised).	1950-5 (Budged
Iead.	e	(Accounts).	(Accounts).	(Account ).	(Accounts).	(Accounts).	(Duuger).	(20071000).	(Budge
1	• 2	3	4	б	6	7	8	9	10
	•					'			· [
	Civil Administration.		-						
2 <b>5</b> 27	General Administration Administration of Justice	1,21,18	1,59,86	2,00,18 99,10	2,30,89	<b>2,90,08</b>	2,59,5 <b>4</b> 1,39,84	3,79,30 1,68,75	3,72,8
28	Jails and Convict Settlements	82,01 41,61	89,17 41,39	48,46	1,05,57 61,18	1,40,47 72,29	50,5 <b>5</b>	94,46	1,84,1
29 80	Police Ports and Pilotage	2,64,12 6	3,1 <b>0</b> ,04 6	4,92,16 5	5,72,34 5	7,04,29 5	7,02,16 5	8,33,33 5	8,80,5
83-A	Dangs District			•••		11,13	22,46	30,50	28,1
96 97	Scientific Departments	1,91 2,37,72	1,55 2,79,85	1,68 4,52,04	2,6 <b>6</b> 6,19,07	5,20 8,01,95	8,56 9,44,25	7,48 11,28,56	5,4 12 37,3
38 39	Medical	90,89	1,02,17	1,19,24	1,37,69	1,71,71	1,84,49	2,89,01	2'40,1
40	Agriculture	45,64 1,14,22	62,48 1,65,21	87,34 2,48,18	1,10,56 2,51,56	1,57,28 2,89,27	1,67,62 3,59,36	2,10,52 4,87,95	1,86,9 2,78,9
41 42	Veterinary Oc-operation	7,88 12,11	9,26 19,51	$11,64 \\ 29,52$	16,1 <u>1</u> 50,61	17,03 65,36	20,72 70,46	26,45 1,05,05	48,3
43	Industries	14,65	18,27	28,67	27,83	43,64	56,20	53,73	1,07,8 53,7
<b>4</b> 7 43-A	Miscellaneous Departments Capital Outlay on Industrial Develop-	49,71	2,57,65	99, <b>4</b> 3	1,14,30	2,01,10	5,24,84	6,45,51	3,36,4
	ment			1,7 <b>ວ</b> ້	1,04		3,62	3,62	
	Total	10,83,06	15,16,47	19,19,39	23,01,46	29,70,85	35,03,72	44,08,27	40,29,2
	Civil Works.	e				<u> </u>	·		
50	Civil Works	1,72,67	2,39,10	2,33,66	2,35,16	2,91,62	3,68,47	3,89,90	4.004
51	Bombay Development Scheme	8,56	9,97	11,50	12,49	15,41	14,44	19,00	4,29,48 16,74
52-A	with Electricity Schemes.	99	4,70	1,53	2,23	1,47	1,43	1,41	2,69,70
53	Capital outlay on Electricity schemes met out of revenue.	1	•••	1	2	5		68	
	Total	1,82,22	2,58,77	2,46,70	2,49,90	3,08,55	3,84,84	. 4,10,99	7,09,99
ĺ	Miscellaneous.		İ						
54	Famine — A. Famine Relief	1,25	C 41	1 99 07	10.00	80.06	51 10	92,28	1.0
54-A	Territorial and Political Pansions	••• ·	6,41 	1,83,07	10,96	20,06 	51,10 	92,25 81,66	12,99 1,10,00
55	Superannuation Allowances and Pensions.	1,42,16	1,51,97	1,58,65	1,59,06	1,58,33	1,74,38	1,91,46	1,80,8
56 57	Stationery and Printing	23,04	36,51	32,26	42,20	83,66	37,47	85,62	65,7
57-в	Capital outlay on Road Transport	3,15,34 	57,42 	69,22	1,22,96	2,48,73	8,19,92 1,09,37	1, <b>4</b> 9,92 6,98	1,90,60
۲ ۱	Schune financed from ordinary revenues.						1. 1		· · · ·
62	Miscellaneous adjustments between Central and Provincial (Fovernments.	10,93	94	•••	er.	•••		•••	
c					<u>````</u>				ر، 
1	'Iotal	4,92,72	2,53,25	4,43,20	3,35,18	5,10,78	6,92,24	6,01,87	5,59,74
1	< Extraordinary items.			,	ľ	ł			
63 64-A	Extraordinary Charges	17,30			156	1,73	•••	7	•••
	War Reconstruction and Development)	4,50,00	5,50,00	2,30,00	4,16,24		•••	2,57	•••
64-B	Fund. Civil Defence	72,89	49,29	94,35	9.97	6,97	61	64	6
•	Total	5,40,19	······		3,37				
1	Total Expenditure on revenue		5,99,29	2,64,35	4,21,17	8,70	61	3,28	6
	account (including revenue	30,61,27	34,12,63	36,41,55	41,32,70	47,05,64	52,40,74	62,72,77	61,97,0
ľ	expenditure and capital expenditure within revenue								L
	accounts).								
	Capital Account not charged to Revenue.								
68	Construction of Irright on, Navigation.					1			
70	Embankment and Desinage Works Capital outlay on upprovement of	15	14	19	<b>3,</b> 89	42,30	1,25,52	2,03,65	8,22,2
72	Public Health	7	42	6,34	8,73	10,71	29,71	37,67	38,8
	Development			•••			25,00		1,40,2
80 81	Bombay Development Scheme Capital Account of Civil Works outside	7,46	97,71	- 68	-4,70	8,80	- 3,39		3,4
81-A	the Revenue Account Capital Outlay on Electricity	33.76	20,30	7,27	29,26	85,75	1,75,12	2,29,84	17,2
82	schemes	1 1 1 1	•••	4,34	21,79	43,71	1,85,80	2,88,10	1,2
	Capital Account of other Provincial works, outside the Revenue Account		•••						
82-B	Capital Outlay on Road Transport Schemes outside the Revenue Account,			•••	26,27	1,24,01	2,95,83	2,55,75 C	3,03,7
83	Payments of Commuted value of	L	84	•••		1,59,72	1,17,68	2,38,12	•••
• • •	Capital Outlay on Provincial Schemes	7,68	—5,94	- 8,92		-3,29	- 3,13	-1,77	2,7
85. <u>A</u>			5 60 07	2,08,72		14,98,78		1,78,89	22,1
85. <u>A</u>	on state trading	2,76,87	5,69,87	2,00,12		14,00,10	10,11	1,0,00	
85. <u>A</u>	Total, Capital Expenditure outside the revenue account.		5,92,32	2,00,12	- 5,44,72	19,52,89	9,00,00	13,77,19	8,89,4

•

Aeount		, , ,						·	.
No. of Head.	Heads of Expenditure.	1944-45 (Accounts)	1945-46 . (Accounts)	1946-47 . (Accounts	1947-48 ). (Accounts	1948-49 ). (Accounts)	1 949-50 (Budget)s	1949-50 (Rovised)	
Z 1	2	 	   <u>4</u>	5	6	7	8		 e
	<u> </u>	l	<u> </u>		<u>i</u>		•	9	<b>*</b> 10
	Debt, Deposits and Advances. N.—Public Debt. Permanent debt	10 70,00		S		•	i		•
	Loans from the Central Government 0.—Unfunded Debt.	4,18,04	10,00 71,70	76,24	500 77,90	79,70	84,63	22,9 <b>7</b> ,0 87,18	0 7,10,00 86,71
			1		İ	•		!	1
	Special Leans	1,12		4,25	3,93	. 61	1,00	. 88	1,75
•	State Provident Funds P.—Deposits and Advances.	36,38	ð1, <b>4</b> 6	61,29	88,65	68,02	65,00	65,00	66,00
	Famine Relief Fund					1		ļ	]
	Appropriation for Reduction or Avoidance of Debt Sinking Funds	7,22 52	2,66 17	8, <b>9</b> 0	86,28 21	8 10 31	2,62	12,72	
	Sinking Fund Investment Account Debt Redemption and Avoidance Fund	1,03,13 2,00,00	1,83,31 2,10,30	2,87,83 2,16,98	2,62,89 2,24,58	2,72,23 2,20,40	12 2,39,70 32,19	17 2,45,92 32,29	89,20
	Provincial Road Fund	 6,55 93,31	16,60 1,59,06	5,66 1,86,75	6,47	11,02 12,44	4,82 21,72 25,03	4,82 22,60 27,22	2,06 1,13,58 86,90
	Post-War Reconstruction and Develop- ment Fund. Depreciation Reserve Fund-Government		 	•••		- 1,70,00			1.00
-	Presses	72	38	- 96	47	42	51	1,25	90
	Deposits of depreciation reserves of com- mercial concerns (Nasik Distillery)	9	4	1	24	29	1,00	73	79
	Dangs Dist. Reserve Fund Deposits of Local Funds	4,14,91	4,66,28	7,10,89	8,55,38	11,58,41	8,86 9,00,00		8,61 9,00,00
	Departmental and Judicial Deposits- Oivil Deposits	1 <b>2</b> ,68,84	8,21,23	6,06,04	7,36,97	<sup>1</sup> 9,83, <b>7</b> 5	8,60,00	12,80,00	
	Other Accounts Advances repayable	27,29 37,89	23,02 41,89	30,64 49,11	16,89 98,85	6,10,81 1,76,96	3,41,28 50,00	26,63,37 2,00,00	58,91 50,00
	Permanent advances Accounts with the Government of Burma.	81 80	2,19 —1	2,22 - 34	111 45	4,12 18	1,00 15	2,50 15	1,50 15
	Accounts with the Reserve Bank Accounts with the Government of Pakistan	44	40	40	48 7,34	28 82,59	60	72	60
	Suspense Accounts	91,01,79	56,27,81	91,42,93	1,14,22,53	82,74,78	70,00 45,01,28	1,00,00 20,48,97	70,00 7,00,00
	Cheques and Bills Departmental and similar accounts	7,71,87 86	7,67,06 94	8,67,91 1,77	9,51,47 2,07	14,20,13 8,05	10,00,0() 2,00	16,4 <b>6</b> ,00 6,00	16,00,00 6,00
	RLoans and Advances by Provin- cial Government	25,10	40,15	77,22	1,57,98	4,16,46	4,06,69	12,74,62	6,21,86
	S.—Remittances.					•			
	Cash remittances and adjustments bet- ween officers rendering accounts to the			-0.00.010	<b>FR 04</b> 02				•
	same Accountant General	52,17,40 	57,77,84 	58,62,64* 	<b>57,04</b> ,96 	65,25,97 	55,00,00 	80,80,00 	81,50, <b>09</b>
•	Provincial Governments Adjusting accounts with Railways	8,07, <b>4</b> 0 31,59	2,04,55 48,45	1,55,81 57,04	2,52,90 58,85	2,21,17 60,49	2,00,00 60,00	1,50,00 60,00	•2,50,00 65,00
	Inter-Provincial Suspense Account	6,48 19,26,55	6,78 25,91,02	7,53 30,32,23	6,02 39,17,31	-12,99 89,96,72	40,00 85,00,00	8,00 42,00,00	12,00 44,00,00
	U.—Reserve Bank Deposits.								
i	Reserve Bank Deposits			36,32,86	47,03,34	61,97,58		••••	
1		1,40,70,88	1,71,25,28	2,50,55,89	2,91,15,38	3,09,08,92	1,79,15,15	2,56,68,21	1,95,61,11
	Total, Capital and Debt Heads	1,43,67,56	1,65,32,96	2,52,77,65	2,85,70,66	3,28,61,71	1,88,15,15	2,70,45,40	2,04,00,59
	Total, Disbursements	1,74,28,83	1,99,45,59	2,89,19,20	8 27,03,36	3,75,67,35	2,40,55,89	8,83,18,17	2,65,87,67
	Closing Balances	-2,73,85	4,14,78	- 2,30,92	- 2,20,98	-2,89,19*	@ 67,80	- 25,24,91 §	- 85,91,701
						· ·	.		

\* This is exclusive of (a) 4,99,40 on account of investment of cash balance in treasury bills, (b) about 63 lakhs belonging to the Famino

2,03,60,37

Grand Total ... 1,71,54,98

2,86,88,28

3,21,82,38 3,72,78,22 2,41,23,69 3,07,93,26 2,29,45,97

į.

This is exclusive of (a) 4,99,40 on account of investment of cash balance in treasury bills, (b) about 0.3 lakus belonging to the ramine Relief Fund invested in Government of India Securities, and (d) 10,24 lakus invested in long dated Government of India Securities.
(a) This is exclusive of (a) 3,89,60 on account of investment of cash balance in treasury bills, (b) about 63 lakus belonging to the Famine Relief Fund invested in Government of India securities, (c) about 174 lakus of the Depreciation Reserve Fund of the Nasik Distillery invested mostly in Government of India securities, (c) about 174 lakus of the Depreciation Reserve Fund of the Nasik Distillery invested mostly in Government of India securities, (c) about 174 lakus of the Depreciation Reserve Fund of the Nasik Distillery invested mostly in Government of India securities, (c) about 174 lakus of the Depreciation Reserve Fund of the Nasik Distillery invested mostly in Government of India securities, (c) about 174 lakus of the Depreciation Reserve Fund of the Nasik Distillery invested mostly in Government of India securities, (c) about 174 lakus of the Depreciation Reserve Fund of the Nasik Distillery invested mostly in Government of India securities, (c) about 174 lakus of the Depreciation Reserve Fund of the Nasik Distillery invested mostly in Government of India securities, (c) about 174 lakus of the Depreciation Reserve Fund of the Nasik Distillery invested mostly in Government of India securities, (c) about 174 lakus of the Depreciation Reserve Fund of the Nasik Distillery invested mostly in Government of India securities, (d) 10,24 lakus invested in long dated Government of India securities.
t This is exclusive of (a) 7,48.73 on account of investment of cash balance in treasury bille, (b) about 68 lakus belonging to the Famine this is exclusive of (a) 7,48.73 on account of investment of cash balance in treasury bille, (b) about 68 lakus belonging to the Famine

t This is exclusive of (a) 7,48,73 on account of investment of cash balance in treasury bills, (b) about 68 lakhs belonging to the Famine Relief Fund invested in Government of India Securities, (c) about 172 lakhs of the Depresiation Reserve Fund of the Nasik Distillery invested mostly in Government of India Securities and (d) 10,24 lakhs invested in long dated Government of India Securities.

## STATEMENT B.

#### ESTIMATE OF EXPENDITURE ON CAPITAL ACCOUNT.

[In thousands of Rupees.]

· · · · ·	Total es include	timated cos d in 1950-5 Estimates.	1 Budget	Expanditure up to 31st	Estimated E:	xpenditure in	Balance required in
(	Works in progress.	New works.	Total.	March 1949.	1949-50.	1950-51.	future.
. 1	2	3	4	5	6	7	8
•	<u> </u>						
Irrigation Works	24,31,94	***	24,31,94	47,19	2,0 <b>3</b> ,65	8,22, <b>22</b>	18,58,88
Bombay Develop- ment Scheme	7,18,29	<b></b>	7,18,29	6,22,93	18	5	95,18
Other Works	22,39,28	96,71	28,35,9 <b>9</b>	1,59,77	5,01,18	5,86,10	11,89,99
i I I I I I I I I I I I I I I I I I I I		0 .c					
Total	53,89,51	96,71		. 8,28,89	7,04,91	8,58,87	30,94,05

Note.—The statement includes all capital expenditure whether met from (s) loan or (b) from ordinary balances except expenditure under "72, Capital outlay on Industrial Development, 82, Capital Account of Other Provincial Works outside the Revenue Account, 82-B-Capital outlay on Nationalisation of Road Transport Scheme, 83-Paym mts of Commuted Value of pensions and 85-A Capital outlay on Provincial Schemes of State Trading."

\* These figures do not take into account the anticipated receipts of a capital nature which are taken in reduction of the expenditure under this head but are obtained by deducting the figures under "Suspense" and "Receipts from sale of surplus plant" from the figures under "Works" and "Establishment". For details see paragraph 365.

### 16

#### STATEMENT C. STATEMENT OF OUTSTANDING DEBT.

	· ····	· · · · ·			IJ I	n thousands	of Rupees.]
070	Total out- standing on 1st April 1949.	To be borrowed in 1949-50.	To be repaid in 1949-50.	Total out- standing on 31st March 1950.	To be borrowed in 1950-51	To be repaid in 1950-51.	March 1951.
1	2	9	4	5	6 •	7	8
L Consolidated Debt- (a) Government share (b) Share of the Bombay Municipal Corporation, viz., three long-dated	6,60,49		7,54	6,52,95		7,96	6,44,99
loans of the Improvement Trust	3,49,78	••••••	6,21	3,43,57	, ;	6,42	9,97,15
Total, Consolidated debt	10,10,27		19,75	9,96,52	***	14,38	9,82,14
<ul> <li>II. Permanent Debt</li> <li>(i) 3 per cent. Bombay Government Loan, 1955</li> <li>(ii) 3 per cent. Bombay Government</li> </ul>	8,54,23		·····	8,54,28			3,54,23
Loan, 1956 (iii) 3 per cent. Bombay Government	3,50,00		*****	9,50,00	*****		<b>8,</b> 50,0 <b>0</b>
Loan, 1958 (iv) 8 per cent. Bombay Provincial	3,44,00			<sup>9,44,00</sup>	• •••••	••••••	8,44,00
Development loan, 1962		6,00,15	******	6,00,15	····		6,00,15
Total, Permanent Debt	10,48,23	6,00,15		16,48,38		····	16,48,3%
HL Loans from the Government of India	•••••	2,95,CO		<b>2</b> ,35,00	4,50,00*	•••••	6,85,00 👞
IV. Floating Debt—(a) Treasury Bills(b) Other Floating Debt(c) Treasury Bills		22,97,00	<b>1</b> 22,97,00		<b>7,10,0</b> 0	7,10,00	•
• Total, Floating Debt	•••••	22,97,00	22,97,00	•••••	7,10,60	7,10,00	•••••
V. Loans to Bombay Municipal Corporation	4,19,96		69,88	3,50,08	••••••	72,34	2,77,74
Total	24,78,46	81,32,15	23,80,63	82,29,98	11,60,00	7,96,72	85,98,26
Net debt on Government account [i.e., items I (a), 1I, 11I and IV]	17,08,72	31,32,15	23,04,54	25,36,33	11,60,00	7.17,96	<b>\$</b> 29,78,3 <b>7</b>

N.B.-The above figures do not include unfunded debt, mainly State Provident Funds which on 1st April 1949 amounted to 5,27,12 and are expected to amount to 5,52,12 on 1st April 1950. These obligations will have to be met some time in future, but at present the accumulations are in excess of withdrawals (see paragraphs 391, 392 and 393).

The figures do not take into account credit for sums lent by Government to cultivators, local authorities, etc. These outstandings amounted on 1st April 1949 to 5,61,06.

In addition a small sum of 98 on account of the Bombay Development Loan, 1920, was still lying unclaimed ou 1st April 1949 (see paragraph 384).

#### STATEMENT D.

STATEMENT OF DEBT CHARGES.

[In thousands of Rupees.] ٤. ÷ 1948-49 (Accounts). 1949-50 (Revised). 1950-51 (Budget). Interest. Principal. Interest. Principal. Total. Interest. Principal. Total. Total. Total debt charges included 86,71 79,70 2,02,79 1,42,42 2,29,18 in the budget 1,23,09 1,41,27 83,**68** 2,24,90 Debt charges paid by local bodies in Bombay City and 1 V 🖷 passed on to the Govern-78,75 1,08,16 ment of India 36,65 72,55 1,09,20 83,12 76,09 1,09,21 29,41 .... . . Net Debt charges borne by 1,08,15 1,19,01 7,96 1,20,97 7,54 1,15,69 7,15 98,59 Provincial revenues 86,44

N.B.-The above figures of net debt charges do not take into account the receipt of interest on loans and advances made by Government which amount to about seven lakhs and forty-eight thousands. The figure of principal under 1949-50 (Revised) does not take into account the sum of Rs. three lakhs and fifty thousands to be repaid to the Government of India on account of loan taken from the Government of India for Food Production Drive and the repayment of ways and means advances.

"The loan is meant for financing (i) the Rehabilitation schemes of the Government, (2,50,00) and (ii) Housing Programme of the Government (2,00,00).

## STATEMENT D-1.

	+. /	, ı			On 31st March 1949.	On 31st March 1950.	On 31st March 1951.
en a ser en en en en en en en en en en en en en	- <del>,-</del> -	•					
Liabiliti 28.		I	•		•		
A. Interest-bearing obligations-			:		•		
1. Public Debt-	. •		·	.	*		1
(a) Due to Central Government	•••	•••	•••		14,33,73	15,81,60	19,44,88
(b) Open Market Loans-							
(i) 3 per cent. Bombay Government Lo	an, 1955	•••	•••	••••	3,54,23	3,54,23	3,54,28
(ii) 3 per cent. Bombay Government Lo	an, 1956		•••		3,50,00	3,50,00	3,50,00
(iii) 3 per cent. Bombay Government Lo	an, 1958	•••	•••	•••	3,44,00	3,44,00	3,44,00
(iv) 3 per cent. Bombay Provincial Deve	elopment I	Loan, 196 <b>2</b>	· ··· ·		*****	6,00,15	6,00,1
(v) Bombay Development Loan	•••	•••	<b>*18</b>	••••	98	98	98
<i>6</i> -		e	Total, Loans		24,82,94	32,30,96	35,94,24
		C					······································
- -		I					
	•••						
2, Unfunded Debt-							
Special Loans-						4	
(i) Charitable and Other Funds		•••	***	•••	9,12	9,12	9,12
(ii) Anand Institute	•••	•••	•••	•	8,43	8,13	6,38
(iii) State Provident Funds		•••	•••	•••	5,27,12	5,52,12	5,76,12
Tot ex	tal, Interes	st bearing	Obligations	••••	30,27,61	38,00,33	41,85,86
• • • • •							
B. Interest—Free Obligations—							
1. Earmarked Balances-		~ .					
(i) Famine Relief Fund		•••	•••		66,00	66,00	66,00
(ii) Provincial Road Fund	•••	<b></b>	•••		1,83,22	2,38,65	2,18,14
(iii) Depreciation and Reserve Fund	•••		•••		20,05	18,95	18,94
(iv) Bombay Sugarcane Cess Fund	•••	•••	•••		******	95,04	1,36,84
(v) Dangs District Reserve Fund		••••	<b>1</b> - ]		7,97	23,43	19,82
(vi) Deposits, Advances and Remittanc	88	•••	· · · · · ·			<b>4,44,1</b> 5	4,69,00
(vii) Special Development Fund	•••				98,53	71,31	34,41
(viii) Post-War Reconstruction Fund	•••				37.94.04	17,28,81	13,28,81
-	•		į			1. 201	
	<b></b>	<b>.1</b> 10			- <del></del>		
1	Tota	l, Earmar	ked Balances		22,53,84	26,86,34	22,91,96
2. Guarantees Liability of Government	• •	· _	······			·	
2. Guarancess Ligointy of Government	•••	• • • • • •	••• • • • •	е,	4,41,35	4,41,35	4,41,35
en ( , , , , , , , , , , , , , , , , , ,	Tatal T					· · · · · · · · · · · · · · · · · · ·	
		:	e Obligations	ز .	· · ·	31,27,69	27,33,31
and and a constant of the second second second second second second second second second second second second s And a second second second second second second second second second second second second second second second s			, Obligations		oid.+{(1:1 <b>57,22,80</b> ) =	(C.4.C.	1996 - 2009 - 2009 - 2009 1973 - 2009 - 2009 1997 - 2009 - 2009 - 2009 1997 - 2009 - 2009 - 2009 - 2009 - 2009 - 2009 - 2009 - 2009 - 2009 - 2009 - 2009 - 2009 - 2009 - 2009 - 2009

## STATEMENT OF ASSETS AND LIABILITIES OF THE GOVERNMENT OF BOMBAY.

STATEMENT D-1-conid. . .

$\gamma \ge 1$ ( $5 \neq 1$	- 17 - 1 - 17 - 1					ļ	On 31st		
	•				•. •		March 1949.	On 31st March 1950.	On 31st March 1951.
<u></u>		· · · · · · · · · · · · · · · · · · ·		₁ و يو يو	12.2 		د . م جن <del>ب</del>	، من من من من من من من من من من من من من	
		·							
		Assets.	•	-	· .			a	. ,
	elding Assels-			•• ·					
(a) Loans d	ue from Municipaliti	ies, Bombay	Housing 1	Boards, etc.	•••	•••	13,26,12	23,43,06	27,18,40
(b) Loans d	ue from Government	t servants	444			•••	4,67	6,02	7,80
÷			•					·	• •
			` <b>`</b> ~~		• • •			······································	,
	•		To	ital, Loans ai	ad Advances	***	13,30,79	23,49,08	27,26,3
	•	ť							
. • 1	ت د			• .	•		:		
. 1						•			-
B. Investmen	u in Securitics-				•				
(a) Anand I							10,46	8,13	6,38
N.,	•~ •	***			•••	••••	10,10	0,40	- U, 30
(b) Sinking	Fund Investment A	ccount		- 8 - 1		•	3,83,88	4,27,59	4.0008
(e) Bomber	y Famine Relief Fun	a' -			-		80.00		
(c) Bombay			•••	•••'	***		66,00	66,00	
(d) Nasik D	Distillery Depreciatio	n Fund	••• ·	5 848		•••	17,77	17,27	15,77
. Charles and the								•• •• ••	• • •
(e) Debt Re	edemption and Avoid	dance Fund	- !	*** - (	•••	•••	10,68,31	10,80,89	11,13,97
	lance Investment A	ccount			<b>100</b> 5.4		15,23,57	10,24,17	10,24,17
· · · ·				, 				e entre	
• • •	• • • •								
4 C 4	•		Total, I	nvestment in	a Securities	•••	30,69,99	26,24,55	27,21,11
				••	₿ <b>4</b> ₽				
	;		-					·•	•
<b>.</b>	e			<b>Y</b>	•				• • •
n Townstma	nt of Shares in Com	Monstel and (			••		9.70	e 47	1 40 80
O. Investmen	LU OF SHARES IL COM		Governine	ці Соцсегда	<b>₩#</b> ₩ t : •	•••	2,79	6,41	1,46,68
D. Capital I	nvestment in Civil S	upplies Sche	mes	ي معد 1 <sup>1</sup> د معد 1	· · · · · · · · · · · · · · · · · · ·		18,88,14	20,67,03	20,89,14
	:			1					•
•.	• • •	. •	<b>m</b>	. · ···					•
es (* 13 (*)	·		Total,	Interest Yie	iaing Assets	•••	62,91,71	70,47,07	76,83,27
							<u></u>		
					: N	in s			
	6 <u>5</u>	***	••		••	,			
2. Debt, Dep	posits and Remittan	Ces ···	•••	••••	•••	·			******
	•	•••	·	•	,				
3. Cash Bala	BILCOS	•••	•••	•••	•••	••••	2,10,27		28,42,97
	500 B	•••	•••••••••••••••••••••••••••••••••••••••	· · · ·	. 3	· ·			
	4		••	Grand To	otal, Assets		65,01,98	54,70,64	48,40,30
							1 1 1		
	1	• •		***	•••				
	Excess of Interest	t yielding as	sets over i	aterest bearing	ng liabilities		32,64,10	32,46,74	34,97,41
•	3. ()	•	•		•••				

The statement does not include assets or liabilities pertaining to the merged State, areas as the detailed apportionment between Central Government and Bombay Government has not yet been settled.

In addition to the assets mentioned in the above statement, the State owns remunerative assets—lands, buildings, irrigation systems, communications, etc. It is not possible easily to estimate their value, but there is no doubt that their value runs into several crores of rupees and exceeds considerably the total liability of this State. wo-I Bk H 2003-34

•

## SCHEDULE OF DEMANDS FOR GRANTS FOR THE YEAR 1950-51 SUBMITTED FOR THE VOTE OF THE LEGISLATIVE ASSEMBLY. · · · · ·

Numler of demand	Designation of the Minister.	e Service or Admir deman	distration to d relates.	which		Head	of Account		. Amount. ~
Der NLB	Minister.		, t		ļ		•		
- <u>-</u> !		AeExpenditur	e from P	evenue.	]	•	,		
						Land Revenue		-	1,45,47
1	Hon'ble the Minister for Home and Revenue.		••••	• •••			- 1		• • •
2	Hon'ble the Minister for Excise and Recons-		• ••	•••	8, 	Provincial Exe	cise	ABB	81,50
3	truction. Hon'ble the Minister for		• ••	• ••	9,	Stamps	•••	••• •••	4,98
4	Home and Revenue. Hon'ble the Minister for Forests and Agricul-		•	• • •	10,	Forest	•••	••• •••	1,25,88
. 5	ture. Hon'ble the Minister			• ••	. 11,	Registration	•••	••• •••	15,87
6	for Home and Revenue. Hon'ble the Minister for	Charges on account of	f Motor Veh	nicles Aots	. 12,	Charges on ac Acts.	count of M	Iotor Vehicles	12,25
7	Home and Revenue. Hon'ble the Minister for Home and Revenue.	Other Taxes and Dut	ies		. 13,	Other Taxes a	nd Duties	•••	
́ 8	Home and Revenue. Hon'ble the Minister for Public Works.	Irrigation (including	Working E:	xpenses)	41	8, Other reve	enue expen	Expenses, and diture financed	78,73
9.	Hon'ble the Minister for Finance.	General Administrati				in ordinary re Genesal Admi		••••	3,61,71
10	Hon'ble the Minister for	Administration of Jus	stice	••••	. 27,	Administratio	n of Justice	)	
-11		Jails and Convict Set	tlements	•••••	. 28,	Jails and Conv	vict Settlem	ients	
12		Police				Police	•••	••••	
<b>13</b>	Minister.	Ports and Pilotage .	•• • •			Ports and Pile		•••	. (`` (
14	Do					, Dangs Dist			5.46
15	h in the second s	Scientific Departmen Education				Scientific Dep Education		••• ••	19.97.9/
16	Do Hon'ble the Minister for		•• •			Medical		···· ··	2.40.1
-1	Health.		;	· ·					
18				· · · ·		Public Health Agriculture		••• ••	9.78.2
19	for Forests and Agriculture.		•• •	•		-	•••		
20 91	Do	-					•••	••• ••	1.07.9
91 	Hon'ble the Minister for Development.	r Co-operation .	••••••	•• •	. 42,	Co-operation	•••	••••	• <b>1,</b> 07,0. ,{
22					43,		***	••• ••	
28	Hon'ble the Minister fo Law and Civil Supplies.	r Miscellaneous Depart	tments (Exc	cept Labour			_		
24	Hon'ble the Minister fo	r Labour .	•••	•• •	47,	Miscellaneous	Departme	ats	. 44,74•
<b>2</b> 5	Hon'ble the Minister fo Public Works.	r Civil Works	( <sup>*</sup>	•	. 50,	Civil Works	•••	•••	(a) 5,00,19•
	'(a) This de	nand is made up as sh 50, Civil Works	own below :	:		· · · · ·		Rs. 4,19,36,000	)
		XVII—Deduct-Wo				•••		~1=01001000	
		Establishme Tools and P	ent	4+4 414 414	••••	••••	••• ****	···· 4,74,400 19,800	
		18, Other Revenue Establishme		··	··•	•••		7,96,400	
		Tools and F	lant com Elec	 stricity S	 cheme	-Deduct wo	orking	66,500	)
	:		Tools and I	Plant .	••• • ••••	•••	•••	<b>3,</b> 100 300	
		51, Bombay Develo Establishm	ent	***	•••	•••	•••	1,97,400	
	: .	Touls and I 68, Construction of		etc. Works-	••• •	••• • • • • • • • • • •	•••	16,40(	
		Establishm Torls and l	ient				•••	80,52,000 2,54,800	
			nt of Civil W	Vorks etc.—	•••	• • •	t nev te Ter	•••••	;
		Tools and j	plant	••• ••• •••	•••			29,56,600 2,46,400	<b>)</b>
	• • • • •	and the states of the states	· · · · · · ·	• • • • • • • • • •	• • • •	e en la la secola		5,00,19,600	

21

-

•

•

demand.	Designation of the Minister.	Service or Administration to which demand relates.	Head of Account.	Amount.
		AExpenditure from Revenue-contd.		
16	Hon'ble the Minister for Public Works.	Bombay Development Scheme	51,Bombay Development.Schoms	14,60.2
27	Do	Electricity Schemes	XLI, Receipts from Electricity Schemes- Deduct- Working expenses.	12,61-6
18	Do,	Other Revenue Expenditure, etc	52A, Other Revenue exponditure connected with Electricity Schemes.	2,69,70
19	Hon'ble the Minister for Home and Revenue.	Famine	54, Famine	12,99
80	Hon'ble the Chief Minister.	Folitical Pensions	54-A, Political Ponsions	15,48
81	: Hon'ble the Minister for ' Finance.	Superannuation Allowances and Pensions	55, Superannuation Allowances and Pensions.	1,78,78
32	Hon'ble the Minister for Fisheries and Backward Olass Department.	Stationery and Printing	56, Stationery and Printing	<b>6</b> 5,78
38	Hon'ble the Minister for Home and Revenue.	Miscellaneous	57, Miscellaneous	
84	Hon'ble the Minister for Home_and Revenue.	Uivil Defence	64-B, Civil Defence	62
	•	B.—Expenditure charged to Capital.	'Total –	57,86,96·2
35	Hon'ble the Minister for Public Works.	Irrigation	68, Construction of Irrigation, etc. Works	2,89,1 <sup>5,</sup> 7
86	Hon'ble the Minister for Public Works.	Public Health	70, Capital Outlay on improvoment of Public Health.	88,88
87	Hon'ble the Minister for Development.	Industrial Development	79 Capital Outlan on Industrial Develop	•• 1,40,27
38 •	Hon'ble the Minister. for Public Works.	Bombay Development Scheme	80, Bombay Development Scheme	• • • <sup>5</sup> ·5
<b>89</b>	Do	Civil Works	81, Capital Account of Civil Works outside the Revenue Account.	1,15,18
<b>4</b> 0	Do	Electricity Schemes	81A, Capital Outlay on Electricity Schemes.	1,29 • • •
41	Hon'ble the Minister for Housing and Labour.	Housing for Industrial Labour	82, Capital Account of other Provincial Works outside the Revenue Account.	• 8,03,70
42	Hon'ble the Minister for Finance.	Payments of commuted value of pensions	53, Payments of commuted value of pensions.	6,40
49	Hon'ble the Minister for Law and Civil Supplies.		85A, Capital Outlay on Provincial Scheme of state trading.	1,18,77,95-5
		CExpenditure under Debt, Deposits and Remittance Heads.	Total	1,27,72,98-7
44	Hon'ble the Minister for Finance.	Advances repayable	Advances repayable	11,00
45	Hon'ble the Minister for Home and Revenue.	Loans and Advances bearing interest	Loans and Advances by Provincial Govern- ment.	6,21,86
	•		Total	<b>6</b> ,82,86

22 IV, Taxes on Income other than Corporation Tax.

Page 18, Civil Budget Estimates.		Accounts, 1948-49.	Budget Estimate, 1949–50.	Revised Estimate, 1949–50.	Budget Estimate, 1950-51,
r				╶╈╌┵╌╋╶┵╶╅╴┵╺ ╵ ╵	•
5 t.	Share of faxes on income	9,97,59	9,20,85	9,56,34	9,84,06
1		··· e .			

1. Under Section 280 of the Constitution of India Act, 1950, the President of India has been empowered to constitute a Finance Commission within two years from the commencement of the Constitution and thereafter at the expiration of every fifth year or at such earlier time as the President considers necessary, to make recommendations to the President on the distribution between the Union and the States of the net proceeds of taxes which are to be, or may be, divided between them and the allocation between the States of the respective share of such proceeds. Pending the appointment of such a Finance Commission, an expert award has been made in regard to the allocation of receipts from income-tax between the various States. Under the award the share of income-tax allocable to the Bombay State remains 21 per cent. According to the intimation received from the Government of India the share of income-tax allocable to this State is 9,56,34 for the current year and 9,84,06 for the next year's Budget.

1 1 <u>1</u>

ţ,

## VII and 7, Land Revenue.

Revenue.

<u> </u>		<u> </u>	···- ,					
	•••••	, , , , , , , , , , , , , , , , , , ,	-	Accounts, 1948-49.	Budget Estimate, 1949–50.	Rovised Estimate, 1949–50.	Budget Estimate, 1950-51,	Pages 13-16 Civil Budget Estimates,
<del> </del>	<del></del>				·	 		•
		• .				•		
Ordinary Revenue 🛛 🛶	***	•••	•••	3,58,03	8,90,00	5,10,00	5,99,00	
Sale of Government Estates	, <b>•••</b>	•••	•••	19	23	- 25	20	
Sale Proceeds of waste lands an	d redemption o	f land tax		2,68	2,40	3,17	3,00	
Recoveries on account of survey	y and settlemen	t charges		2,67	2,30	3,00	5,14	
Rent, etc. of fisheries	•••	•••		******	*****	4	•••••	
Recovery of cost of maintenanc	e of boundary p	illars .		<b>3</b> 8	5	83	50	
Rates and cesses on lands	•••			*****	**1***	4	•••••	
Recoveries of overpayments	•••	***		86	15	60	50	
Redemption of summary settle	ment Cess	•••		7	******	. 85	•••••	
Collection of payments for servi	ices rendered	•••	•••	1,22	-72	1,40	1,20	
Miscellaneous	•••	•••	•••	13,23 <b>°</b>	14,00	\$3,00	13,00	•
DeductPortion of Land Rever	que due to Irrig	ation	•••	•••••	- 7,93	7,93	18,00	, <b>r</b>
· .	Total, La	and Revenue	•••	<b>3,</b> 79,33	4,01,92	5,44,75	• 6,12,20	•
•	Ded	uct—Refunds		6,43	- 5,00	3,50	6,00	_
		Total	•••	3,72,90	3,96,92	5,41,25	6,06,20	

.

		Expen	ditt	ure.			<b>67.20</b>	••
				Accounts, 1948–49.	Budgot Estimate, 1949–50.	Rovised Estimato, 1949–50.	Budget Estimate, 1950-51.	Pages 93-10 Civil Budget Estimates.
							•	
						]		-
Charges and Administration	••	8+5	••••	34,45	31,26	50,00	37,93	
Land Records	••	•••		56,97	55,04	70,00	76,15	
Assignments and Compensations	, ,		•••	15,98	13,84	26,00	32,28	
Post-War Reconstruction and Developm	ent Prog	ramme	••••	10,85	20,40	17,50	23,88	
Charges in England	••	•••		1	2	4		
Savings on account of percentage out o (other than permanent travelling all allowance) and contingencies	n travelli owance a 	ng expendit .nd conveya 	ure nce		•••••	*****	2,83	
Savings on account of percentage charges (pay and dearness allowance)	cuts on	establishm 	ent			•••••	6,71	
		Total	•••	1,18,26	1,20,56	1,63,54	1,60,68	
•		Charged	••••	• 3,03	3,95	11,60	15,21	-
		Voted	••••	1,15,23	1,16,61	1,52,04	1,45,47	-

### 23

•

#### Revenue.

2. Ordinary Revenue.—The receipts under this head are inclusive of the portion of land revenue due to irrigation, which is subsequently transferred to the irrigation heads (XVII and XVIII). The increase in the current year's revised estimate and the next year's budget estimate is mainly due to receipts from merged States areas.

3. Sale proceeds of waste lands and redemption of land tax.—The receipts are of a fluctuating nature, depending upon the demand for land. The revised estimate is based on the current actuals.

÷

4. Recoveries on account of survey and settlement charges.—These receipts are of a fluctuating nature. The current year's revised estimate is based on the past and current actuals. The increase in the next year's estimate is mainly due to the merger of States.

5. Recovery of cost of maintenance of boundary pillars.—These receipts are of a fluctuating nature and the revised estimate is based on the current actuals.

6. Recoveries of overpayments.—The estimates under this head relate to adjustment of excess payments debited to "7-Land Revenue" in the previous year. The current year's revised estimate is on the basis of the current actuals. The next year's budget estimate is based on the progress of past actuals.

7. Redemption of summary settlement cess.-The revised estimate is based on the current actuals.

8. Collection of payments for services rendered.—Recoveries on account of land acquisition work done on behalf of public bodies by the Consulting Surveyor's Department and the payments received for the the management of estates are accounted for under this head. The receipts are of a fluctuating nature. The revised estimate is on the basis of current actuals and the next year's budget estimate is based on the progress of past actuals.

9. Miscellaneous.—Receipts under this head include quarry fees, items of miscellaneous land revenue and the annual contribution from the Government of India in lieu of abatement of non-agricultural assessment on private lands used for the manufacture of salt. These receipts are of a fluctuating nature. The revised estimate is based on the current actuals and the next year's budget estimate is based on the progress of past actuals.

10. Deduct Refunds.—This is a fluctuating item. The current year's revised estimate is based on the current actuals and the next year's budget estimate is framed on the basis of past actuals.

Expenditure.

11. Charges of Administration.—The increase in the current year's revised estimate is mainly due to the merger of States, revised rates of allowances and larger expenditure incurred for acquisition and improvement of kend and village sites. The next year's budget estimate provides for normal expenditure of acquisition and improvement of land and village sites.

<sup>°</sup>12. Land Records.—The increase in the current year's revised estimate is mainly due to the merger of States, revised rates of dearness allowance and travelling allowance. The next year's budget estimate provides for expenditure on account of merged States for the full year.

13. Assignments and Compensations.—The increases in the current year's revised estimate and the next year's budget estimate are mainly on account of the new districts formed out of the merged States 'areas:

14. Post-War Reconstruction and Development Programme.—Vide explanation given in the Detailed Estimates and Explanatory Memorandum of the Post-War Reconstruction and Development Programme for the year 1950-51 under "7-Land Revenue".

## VIII and 8, Provincial Excise.

- Revenue. . .

			• • •						
· · · · · · ·	. <b></b>				Accounts, 1948-49	Budget Estimate, 1949–50	Revised Estimate, 1949–50	Budget Estimate, 1950–51	Pages 15-14 Civil Budget Estimates,
<u> </u>			<u> </u>		· · · · · · · · · · · · · · · · · · ·	· · · · · · · · · · · · · · · · · · ·	· · · · · · · · · · · · · · · · · ·		
				ĺ		5	1	•	
Country Spirits	•••	•••	•••	••••	2,04,65	95,00	1,20,52	21	
Country Fermented Liquor		•••	•••		1,00,70	65,38	90,49	•••••	
Malt Liquors	•••	•••	•••	••••	50	8	26	. 1	
Wines and spirits (foreign wines and commercial sp	liquors otl pirits)	her than B	eer, modice	ted	2,50,15	2,66,19	2,20,68	61,00	
Receipts from commercial and medicated wines	spirits incl	uding den 	atured spi	rits	6,70	21,50	12,07	12,00	
Opium	•••	•••	•••		6,08	4,40	10,57	3,30	
Duties on Medical and Toi Opium, etc.	let Prepara	tions conta	ining Aloo 	hol,	8,26	6,40	10,15	6,13	
Hemp and other Drugs	•••	•••			6,76	57	2,52	50	
Receipts from Distilleries	***	***		•••	29,26	29,24	21,46	25,71	
Fines, constications and mi	scellaneous	· • • •			1,312	.• 11,30	• 11,39	4,83	•
Recoveries of overpayment	59		•••		15	5	20	· 7	
Collection of payments for	services rea	ndered	•••		- 50	14	30	5-	
ι.			Total	-	6,26,83	5,00,25	5,00,61	1,13,81	
•		Deduct–	-Refunds	•••	9,37		-3,73		
ι.	·		Total		6,17,46	4,94,95	4,96,88	1,13,23	
			•				· .		

		Ex	penditure.				
•			Accounts, 1948–49	Budget Estimato, 1949–50	Revised Estimate, 1949-50	Budget Estimatë, 1950-51	Pagos 107- 116, Civil Budget- Estimatos,
							-
Superintendence	•••	••••	10,00	16,46	17,00	18,89	. •
District Charges	•••		46,14	31,15	44,73	48,29	
Distilleries	•••	•••	28,12	21,96	16,00	19,27	•
Departmental and commission shops	•••	•••	3,97	. 5,79	3,47	3,28	
Cost of Opium supplies to Provincial Excise Dep	artment	•••	3,37	••••	<b>L</b>	******	
Purchase of Ganja and other Drugs	***'		8	1,00	1,40	25-	
Compensations	···· .		4,08	29	- 29	. ; 2	
Works	••••	•		•••••			
Charges in England	•••	•••	18	26	6	20	
Saving due to percentage cut on travelli expenditure (other than permanent travelling conveyance allowance) and contingencies	ng allow allowance 				·····	5,72	
Saving due to percentage cut on establishment ch dearness allowance)	arges (pay	and 				2,98	
•	Total		95,94	76,91	82,96	81,50	
	Charged					·	
	Voted	•	95,94	76,91	82,96	81,50	

.

### Expenditure.

мо-1 Вк Н 2003—4

#### 🕆 Revenue. 👔 👘 👘

15. Country Spirits.—The increase in the current year's revised estimate is mainly due to higher auction bids during the current year. The decrease in the next year's budget is due to the prohibition policy of Government.

16. Country Fermented Liquor.—The increase in the current year's revised is chiefly due to higher bids realised at the current year's auction for toddy shops and booths and recovery of the licence fee. No budget estimates on this account have been framed for the next year owing to the prohibition policy of Government.

17. Wines and Spirits (foreign liquor other than Beer, medicated wines and commercial spirits).— The decrease in the current year's revised and the next year's budget estimates is mainly due to fall in the purchase of Indian-made foreign liquor by licensees as a result of the enhanced rates of duty.

18. Receipts from commercial spirits including denatured spirits and medicated wines.—The current year's revised estimate and next year's budget estimate are based on the progress of current year's actuals. The decrease is due to imposition of restrictions on the imports from outside and issues from distilleries of denatured spirits as a result of the prohibition policy of Government.

19. Opium.—The increase in the current year's revised estimate is due to higher receipts from merged state areas. The decrease in the next year's budget estimate is due to smaller number of permits in view of the prohibition policy.

20. Duties on Medical and Toilet preparations containing alcohol, opium, etc.—The increase in the current year's revised estimate is due to assessment duties raised in the beginning of this year and higher receipts from state areas. The assessment duties have since been revised and reduced and the reduction in the next year's estimate is due to this reason.

21. Hemp and other drugs.—The current year's revised estimate is based on the progress of current actuals and the increase is also due to receipts from state areas. Next year reduced permits will be issued in view of the prohibition policy.

22. *Receipts from Distilleries.*—The decrease in the current year's revised estimate is due to restrictions on the sale of potable spirits and ample stock of imported foreign liquor being available with the licensees. Next year's estimate takes into account receipts from preparation and sale of power alcohol.

23. Fines, confiscation and miscellaneous.—The next year's estimate is based after taking into account likely reduction due to prohibition policy.

24. Refunds.—The revised estimate of the current year is based on the current actuals.

i c

#### Expenditure.

25. Superintendence.—The increase in the current year's revised and the next year's estimates is due to the increased activities of the Provincial Prohibition Board as a result of enforcement of the Prohibition Policy.

26. District Charges.—The increase in the current year's revised and the next year's budget estimates is due to (i) scheme for the development of Palm Products and Nira and (ii) employment of additional • establishment for merged state areas and other districts.

27. Distilleries.—The decrease in the current year's revised estimate is due to restriction on manufacture and issues of foreign liquor and progressive closure of the distilleries as a result of the prohibition policy. Next year's estimate takes into account increased expenditure on purchase of liquid molasses for preparation of power alcohol.

28. Departmental and Commission Shops.—The decrease in the current year's revised and the next year's estimates is due to closure of some of the departmental depots and shops due to prohibition.

29. Purchase of Ganja and other drugs.—The current year's revised estimate is based on the past actuals. The decrease in the next year's budget estimate is due to the prohibition policy.

9 ٨

## IX and 9, Stamps.

Revenue.

				Л	evenue.			3	•
	·				Accounts, 1948–49.	Budget Estimate, 1949–50.	Rovised Estimato, 1949–50.	Budget Estimate, 1950–51.	Pages 19-2 Civil Budgot Estimates.
Non-Judicial-				   '			_	······································	
Sale of Stamps	••	••	••	•••	2,49,24	2,68,00	2,67,00	2,95,66	
Duty on impressing	documents	••	. ··	••	10,29	8,00	14,07	13,09	
Fines and Penalties	••	••••	; ••	• •	35	30 (	41	42	
Miscollaneous	••	••	• •	••	67	50	4,74	3,75	
DeductRefunds	••	• •	••	••		2,00	2,75	2,75	_
			Total		2,57,38	2,74,80	2,83,47	3,10,17	
Judicial-					<u> </u>			·····	
Court fees realised in	stamps		••	••	87,58	87,00	91,74	1,10,94	
Fines and Penalties		••	••	•••	1	• 1		2	
Miscellaneous	••	••	••	••	1	• • • • • •	• 1	••	c
Deduct—Rofunds	••	••	••	••	2,08	—1,00	2,36	2,76	-
			Total	•-	85,54	86,01	89,39	1,08,20	-
			Grand Total		3,42,92	3,60,81	3,72,86	4,18,37	

Exper	nditure.				
· .	Accounts, 1948-49.	Budgot Estimate, 1949-50.	Revised Estimate, 1949–50.	Bndget. Estimate, 1950-51.	Pages 117- 118, Civil Budget Estimates
A. Non-Judicial					•
Superintendence	1,09	64	73	71	
Charges for the sale of stamps	1,94	1,75	1,99	2,07•	
Cost of stamps supplied from Central Stamp Stores	70	60	73	90	
Total	3,73	2,99	3,45	3,68	-
B. Judicial—		-	•		
Superintendence	36	64	73	71	
Charges for the sale of Stamps	37	42	52	61	
Cost of stamps supplied from Central Stamp Stores	20	21	32	31	
Total	93	1,27	1,57	1,63	-
Total (Non-Judicial and Judicial)—Votod	4,66	4,26	ʻ <b>δ,</b> 02	5,31	•
Savings on account of percentage cut on travelling expendi- ture (other then permanent travelling allowance and conveyance allowance) and contingencies				28	
Savings on account of percentage cut on establishment charges (pay and dearness allowances)	••••			10	
Grand Total : Voted				4,93	

мо-і Вк Н 2003—4а

.

## 28 Revenue. . . . .

۲

•;

## 30. A-Non-Judicial.—The increase in the current years' revised and the next year's budget estimate is mainly due to merger of States.

31. B-Judicial.—The increase in the current year's revised and the next year's budget estimate is mainly due to increased court fees realised in stamps other than probate duty on account of merger of States.

#### Expenditure.

¢

*•* -

32. A-Non-Judicial and B-Judicial.—The increase in the current year's revised and the next year's budget estimate is due to (i) the creation of a gazetted post of Deputy Assistant Superintendent of Stamps in General Stamp Office, Bombay, and (ii) increased expenditure on account of merger of States.

## :29 X and 10, Forest.

•

Revenue.

				neve	mac.				-
r •		-			Accounts, 1948 - 49.	Budget Estimate, 1949–50.	Rovised Estimate, 1949–50.	Budget Estimate, 1950–51.	Pages 21-2 Civil Budget Estimates.
· · · · · · · · · · · · · · · · · · ·		•		<u> </u>		· · · · · · ·	•		-
				1	1			•	
Fimber and other produ ment Agency		d from the : 	forests by Go	vern-	92,03	60,95	7,810	85,26	
Timber and other prod sumers and purchase	luce remo ers	ved from th	ne forests by 	con-	1,42,97	1,45,00	1,96,54	2,15,60	
Drift and waif wood an	d confiscat	ed forest pr	oduce	•••	6	2	. 8	10	
Revenue from forests n	ot manage	d by Goverr	ument	•••	44	30	80	96	
Miscellaneous	•••	•*•	•••	•••	10,58	7.00	10,07	11,52	
Receipts in England	•••	•••	•••		11				
					•				_
			Total		2,46,19	2,13,27	2,85,59	3,13,44	<u>`</u> .
		Dedu	ict—Rofunds	••••		1,00	—1,20	31	
<b>,</b> '			Total		2,31,42	2,12,27	2,84,39	• 3,13,13	_

•

## Expenditure.

·				Accounts, Budget 1948-49. Estimate, 1949-50.		Rovised Estimate, 1949-50.	Budget Estimate, 1950-51.	Pages 119 124, Civil Budget Estimater
			ļ					•
General Direction	***	***	•••	1,98	1,96	• 1,78	1,55	
Conservancy and Works	***	•••		47,33	42,01	63,26	56,10	•
Establishments	•••	***	••••	41,74	40,26	56,48	65,94	
Post-War Reconstruction and Dev	elopment H	rogramme		4,55	7,58	7,63	6,63	
Interest on Capital Outlay	•••	***		33	33	33	33	
Charges in England	•••	•••		1,37	38	38	44	
Savings on account of percentage (other than permanent travellin allowance) and contingencies	cut on trav ng allowand 	elling expend e and convey 	iture 7ance 				33	
Savings on account of percentage (pay and dearness allowances)	cut on esta 	blishment olu 	nrges				<b>4,</b> 50	
		Total		97,30	92,52	. 1,29,86	1,26,16	-
		Charge	d	33	33	33	33	-
		Voted		96,97	92,19	1,29,53	1,25,83	-

30 • Revenue.

. 33. Timber and other produce removed from the forest by Government Agency.—The increase in the current year's revised is due to (i) sale of pre-empted timber in North Eastern Circle, (ii) extra production of teak and Jungle wood logs and sleepers and (iii) sale of firewood and charcoal and grass supplied to scarcity areas. The increase in the next year's budget estimate as compared with this year's revised is mainly due to pre-emption of timber in Thana Division and the sale of Sandalwood.

34. Timber and other produce removed from the forests by consumers and purchasers.—The increase in the current year's revised estimate is mainly due to good prices realised for coupes, Kurans and minor forest produce farms. The increase in the next year's budget estimate as compared with the current year's revised is due to (i) merger of the State areas, (ii) revenue from cyclone damaged trees in Thana. Division and (iii) increased sale of bamboos and temburni leaves.

35. Revenue from the forests not managed by Government.—The increase in the current year's revised and next year's budget estimate is mainly due to recovery of Judi on material removed from Inam Forests.

36. Miscellaneous.—The increase in the current year's revised estimate is due to (i) recovery of fines for breach of agreement terms and extension fees, (ii) recovery of second bonus paid to subordinates in 1947-48 and (iii) recovery of shipping expenditure incurred by Government on behalf of the Assistant Housing Commissioner. The increase in the next year's budget estimate over the current year's budget estimate is on account of merger of States.

#### Expenditure.

37. General Direction.—The decrease in this year's revised and the next year's budget estimate is due to the fact that no student from 1949 onwards has been or will be sent to the forestry college at Coimbatore or Dehru Dun for training as a new College has now been opened at Dharwar.

38. Conservancy and Works.—The increase in the current year's revised estimate is due to (i) increased production of teak, hardwood logs and sleepers, (ii) expenditure on account of the enumeration of cyclone damaged trees, (iii) payment of bonus to Khatedars of Malki teak, (iv) increased payment of Khoti share bills in Central Circle and (v) acquisition of a depot plot at Karjat. The next year's budget estimate provides for (i) higher rates for extraction and delivery of timber, sleepers etc. from the departmental contracts, (ii) expenditure on work for improvement of water supply at Dandeli, (iii) pre-emption of Timber and (iv) merger of State areas.

39. Establishments.—The increase in the current year's revised and the next year's budget estimate is due to absorption of officers and staff of the merged State areas.

•• 40. Feet-War Reconstruction and Development Programme.—Variations under this minor head have been explained in the separate issue of Post-War Reconstruction and Development Programme Estimates.

e

2

#### XI and 11, Registration.

Revenue.

			Accounts, 1948 - 49.	Budget Estimate, 1949-30.	Revised Estimate, 1949-50.	Budget Estimate, 1950- 51,	Page 23. • Civil Budges Estimates
Fees for registering documents		•••	26,48	27,45	29,00	. 34,00	*
Fees for copies of registered documents		•••	60	60	62	80	
Miscollaneous			61	30	. 30	41	
	'Tota!		27,69		20,92	35,21	-
	<i>Deduct</i> -Refunds	•••	10	3	12		
,	Total		27,59	28.32	29,80	35,1 <b>6</b>	- •

#### Expenditure.

					Accounts, 1948-49.	Budget Estimate, 1949–50.	Rovised Estimate, 1949–50.	Budget Estimato, 1950-51.	Pages 125- 126, Civil Budges Estimates
Superintendence		•••	•••		59	58	78	<b>1,00</b>	
District Charges	•••				10,95	11,16	13,50	15,59	
Savings on account of percentage than permanent travelling a and contingencies	cut on t llowance	travelling e and oonve 	xpenditure ( eyanco aliowa 	othor ance)	•••••	••••		-43	
Savings on account of percentage and dearness allowance)	eut on 	establishm 	ient charges	(pay 				79	
		•	Total		11,54	11,74	14,28	15,37	

#### Revenue.

41. The increase in the current year's revised estimate and the budget estimate for the next year over the budget estimate of the current year is mainly on account of receipts anticipated from the merged State areas, partly counterbalanced by less receipts due to fall in the registration of documents consequent on the application of the Agricultural Debtors' Relief Act, Bombay Tenancy and Agricultural Lands Act and the Transfer of Property Ordinance.

#### Expenditure.

42. The increase in the current year's revised estimate and the next year's budget estimate over the budget estimate of the current year is mainly on account of (i) re-organisation of the office of the Inspector General of Registration consequent upon the merger of States, and (ii) opening of sub-registries in the merged State areas.

. '

•

# XII and 12, Receipts and Expenditure under Motor Vehicles Acts.

•

 $\frac{1}{32}$ 

ſ

## Revenue.

.

<b>e</b>	· · · · · · · · · · · · · · · · · · ·	<u>.</u>				
Page 24,, Givil Budget Estimates.	•		Accounts, 1948-49.	Budgot Estimate, 1949–50.	Revised Estimate, 1949–50.	Budget Estimato, 1950–51. –
	♥ ·					· · · · · · · · · · · · · · · · · · ·
	······ · · · · · · · · · · · · · · · ·					
	Receipts under the Indian Motor Vehicles Act		22,67	, 18,00	20,00	-25,60
	Receipts under the Provincial Motor Vehicles Taxation Act	•••	98,37	86,60	1,09,14	1,25,00
	Fees and other receipts (Indian Motor Vehicles Act)	•••	<b>83</b> ·	60	1,00	85
	Total	••••	1,21,87	1,05,20	1,30,14	1,51,45
	Deduct—Refund			62		85
, •	c ~ Total	1   		1,04,58	1,29,26	1,50,60

## Expenditure.

ril te <sup>s</sup> .			· •			Accounts, 1948–49.	Budget Estimate, 1949–50.	Revised Estimate, 1949–50.	Budget Estimate, 1950-51.
64			······	·····					<del></del>
с с	Charges of Collection	***	•	***	•••	3,30	3,82	4,53	4,03
	Inspection of Motor Ve	hicles	•••	•••	•••	6,60	6,48	8,71	8,99
r	Compensation to Local	Bodies	•••	, 	••••	7,04	7,05	7,05	7,0
	Other Charges		•••	•••	•	•••••	1	1	
	Transfer to the Provinc	ial Road Fund	L	• • • • •	•••	68,97	55,10	76,78	93,0
	Charges in England	***	•••		•	9			
	Savings on account of (other than perm contingencies	percentage out aagent trave	on travel elling a		and and	•••••	•••••	· · · · ·	
	Savings on accojnt of r (Pay and Dearness A	ercentage cut llowance)	on estab	lishment cha	rges				
		•				· .			
	• • • • • • • • • • • • • • • • • • •	. • · ·		Total	••••	86,00	• 72, <b>4</b> 6	97,08	12,3
	en la constanta da la constanta da la constanta da la constanta da la constanta da la constanta da la constanta	• • • • •	•	Charged.		76,00	62,15	83,83	1,00,1
	and and a second second second second second second second second second second second second second second se Second second			Voted	Í	10,00	10,31	13,25	12,5

### Revenue.

43. Receipts under the Indian Motor Vehicles Acts.—The increase in the revised estimate of the current financial year and the budget estimate for the next year over the budget estimate. of the current is due to (1) fees recoverable in the case of appeals and copies of documents, (2) fees recoverable in the respect of vehicles from merged States and (3) registration of a large number of new vehicles.

44. Receipts under the Provincial Motor Vehicles Taxation Act.—The increase in the current year's revised estimate is due to the tax recoverable on new motor vehicles, and on the vehicles previously registered in the States which have now merged in this Province.

45. Fees and other receipts (Indian Motor Vehicles Act).—The increase in the provision for the next financial year over the budget estimate of the current year is due to fees recoverable on vehicles from the States merged in this Province.

### Expenditure.

46. Charges of Collection.—The increase in the revised estimate of the current year over the budget estimate of the current year is due to the increase in the staff and the establishment of the offices of Regional Transport Officer and Assistant Regional Transport Officer at Baroda and Kolhapur respectively. The decrease in the next year's budget is due to the fact that certain temporary establishment is not expected to continue next year.

47. Inspection of Motor Vehicles.—The increase in the revised estimate of the current year and the budget estimate for the next year over the budget estimate of the current year is due to the establishment of the offices of R. T. O. and Assistant R. T. O. at Baroda and Kolhapur respectively, and the sanction of additional staff.

48. Transfer to the Provincial Road Fund.—Provision on account of the amount transferred to the Provincial Road Fund under section 9 (3) of the Bombay Motor Vehicles Tax Act, 1935, is made under this head. It depends upon the receipts under the Act and the cost of the transfer as shown below :—

· · · · · · · · · · · · · · · · · · ·		-				Budget Estimato, 1949–50.	Rovisod Estimato, 1949–50.	Budget Estimate, 1950-51.
				<del></del>	<u></u>	Rs.	Rs.	Rs.
Total receipts under the A	Act	•••	•••	•••		89,56	1,08,50	1,25,00
DeductRefund	•••		•••	***		59		77
• Cost of collection in India	Ŀ	•••		•••	•••	3,82	3,78	3,98
Lump emount mentioned	in section 9 (	3) of the A	ct	***	•		26,57	26,57
Overhead Charges		*••	•••	•••	•••	49		
Loss of revenue from Mo Soheme	otor Vehicles ] 	ах гешівзі 	on under H 	Producer Ga	s Plant	2		-1
•	· · ·				-			
Net receipts transferred t	o the Fund	•••		•••	·	55,10	76,78	93,07

•

мо-п Вк H 2003—5

### XIII and 13, Other Taxes and Duties.

Revenue.

Page 25, C Divil Budgat Setimatos;		Accounts, 1948-49.	Budget Estimate, 1949-50.	Revised Estimate, - 1949-50.	Budget Estimate, 1950-51.
					<u> </u>
	Taxes on Luxuries including taxes on entertainments, amuse-				• • • •
Q	ments, betting and gambling	2,90,89	2,99,87	3,09,85	3,09,85
	Receipts from Electricity Duties	84,77	1,35,00	1,65,00	1,75 00
	Receipts from Tobacco Duties	29,00	29,00	29,00	79,00
	Other Items-				•
-	Urban Immovable Property Tex	1,20.99	1,24,70	1,29,75	1,29,70
	Receipts under the Sales Tax Acts	6,75,92	10,02,59	13,93,70	10,45,51
	Prize Competitions	4,71	7,00	6,00	5,50
	Receipts under the Bombay Sugarcane Cess Act. 1948.	,,,,,,,,,,,,,,,,,,,,,,,,,,,,,,,,,,,,,,,	35,00	1,00,00	44,00
	Newspaper Advertisement Tax	. 7	10,00	9,00	7,50
•	•				
н	Total .:	12,06,35	16,43,16	21,42,30	17,98,00
	Expen	diture.			
33-137, vil Budget		diture. Accounts, 1948–49.	Budget Estimate, 1949–50.	Revised, Estimate, 1949-50.	Budget Estimate, ,1950–51.
88–187, Ivil Budget		Accounts,	Estimate,	Estimate,	Estimate,
83–137, ívil Budget	Collection Charges (Entertainment tax, Betting tax, Urban	Accounts,	Estimate,	Estimate,	Estimate,
83–137, ívil Budget	Collection Charges (Entertainment tax, Betting tax, Urban Immovable Property tax, Prize Competitions, Sugar-	Accounts, 1948-49.	Estimate, 1949–50.	Estimate, 1949–50.	Estimate, ,1950–51.
83–137, ívil Budget	Collection Charges (Entertainment tax, Betting tax, Urban Immovable Property tax, Prize Competitions, Sugar- care Cess).	Accounts, 1948-49.	Estimate, 1949–50.	Estimate, 1949-50.	Estimate, ,1950–51.
83–137, ivil Budget etimates,.	Collection Charges (Entertainment tax, Betting tax, Urban Immovable Property tax, Prize Competitions, Sugar- care Cess). Collection Charges-Sales Tag	Accounts, 1948–49. 3,26 12,79	Estimate, 1949–50. 3,47 14,21 –	Estimate, 1949-50. 3,98 17,23	Estimate, ,1950–51. 
ages 83–137, ivil Budget stimates.	Collection Charges (Entertainment tax, Betting tax, Urban Immovable Property tax, Prize Competitions, Sugar- care Cess). Collection Charges-Sales Tag:	Accounts, 1948–49. 3,26 12,79 2,34	Estimate, 1949–50. 3,47 14,21 – 2.47	Estimate, 1949-50. 3,98 17,23 2,50	Estimate, ,1950–51. 
33–137, ivil Budget stimates,	Collection Charges (Entertainment tax, Betting tax, Urban Immovable Property tax, Prize Competitions, Sugar- care Cess). Collection Charges-Sales Tac: Charges under Electricity Acts Transfer to the State Sugarcane Cess Fund	Accounts, 1948–49. 3,26 12,79	Estimate, 1949–50. 3,47 14,21 – 2,47 34,87	Estimate, 1949-50. 3,98 17,23	Estimate, ,1950–51. 
83–137, ivil Budget stimates,.	Collection Charges (Entertainment tax, Betting tax, Urban Immovable Property tax, Prize Competitions, Sugar- care Coss). Collection Charges-Sales Tat: Charges under Electricity Acts Transfer to the State Sugarcane Cess Fund Charges in England Savings on account of percentage cut on travelling expenditure	Accounts, 1948–49. 3,26 12,79 2,34	Estimate, 1949–50. 3,47 14,21 – 2.47	Estimate, 1949-50. 3,98 17,23 2,50	Estimate, ,1950–51. 
83–137, ivil Budget stimates,.	Collection Charges (Entertainment tax, Betting tax, Urban Immovable Property tax, Prize Competitions, Sugar- care Coss). Collection Charges-Sales Tat: Charges under Electricity Acts Transfer to the State Sugarcane Cess Fund Charges in England Savings on account of percentage cut on travelling expenditure (other than permanent travelling allowance) and contin- gencies	Accounts, 1948–49. 3,26 12,79 2,34	Estimate, 1949–50. 3,47 14,21 – 2,47 34,87	Estimate, 1949-50. 3,98 17,23 2,50	Estimate, ,1950-51. 3,94 21,72 2,62 43,84
83–137, ivil Budget etimates,.	Collection Charges (Entertainment tax, Betting tax, Urban Immovable Property tax, Prize Competitions, Sugar- care Cess). Collection Charges-Sales Tat: Charges under Electricity Acts Transfer to the State Sugarcane Cess Fund Charges in England Savings on account of percentage cut on travelling expenditure (other than permanent travelling allowance) and contin-	Accounts, 1948-49. 3,26 12,79 2,34 	Estimate, 1949–50. 3,47 14,21 – 2,47 34,87	Estimate, 1949-50. 3,98 17,23 2,50	Estimate, ,1950–51. 

#### Revenue.

49. Receipts from Electricity Duties.—The increase in the current year's revised estimate and the next year's budget estimate is mainly due to the merger of States.

50. Receipts from Tobacco Duties.—The Government of India imposed Central Excise. Duty on tobacco with effect from 1st April 1943, and as compensation for the complete withdrawal and abstention from all forms of taxation on this commodity within the Province offered the Government of Bombay an annual sum of Rs. 29 lakhs for a period of five years at the end of which the position was to be reviewed. The offer was accepted by this Government and a compensation of Rs. 29 lakhs was being paid till 1948-49. This Government has, however, represented to the Government of India for a review of this compensation with a view to increase it and it is anticipated that the compensation will be increased to some extent with effect from 1949-50. The next year's budget estimate includes the increased compensation and the arrears for the year 1949-50.

51. Receipts under the Sales Tax Acts.—The current year's revised estimate is based on the current actuals. The increase has been partly contributed by the merger of States. The decrease in the next year's budget estimate is due to certain constitutional restrictions on the levy of sales tax under article 286 of the constitution.

52. Prize competitions.—The current year's revised estimate is based on the current actuals and the next year's budget estimate is on the basis of progress of past actuals.

53. Receipts under the Bombay Sugarcane Cess Act, 1948.—The increase in the current year's revised estimate is mainly due to the recoveries of arrears of the sugarcane cess for the period from 1st January 1948 to 31st March 1949, during the current year, which also explains for the decrease in the next year's estimate compared with the current year's revised estimate. The increase in the next year's budget compared with the current year's budget is to a certain extent attributable to the merger of States.

54. Newspaper Advertisement Tax.—The revised estimate is based on the current actuals. The decrease in the next year's budget is mainly due to exemption from the tax granted in the case of certain classes of advertisements appearing in specified categories of newspapers.

### Expenditure.

55. Collection charges—Sales Tax.—The increases in the current year's revised estimate and the next year's budget estimate are mainly due to the inclusion of provision on account of the merged States areas.

56. Transfer to the State Sugarcane Cess Fund.—The figures represent amounts of receipts of the sugarcane cess transferred to the State Sugarcane Cess Fund after deduction of collection charges. The increase in the current year's revised estimate is due to the collection of arrears of the sugarcane cess for the period 1st January 1948 to 31st March 1949 during the current year. Hence there is a larger amount to be transferred during the current year than in the next.

### NOTE ON THE SYSTEM OF CAPITAL AND NON-CAPITAL ACCOUNTS OF IRRIGATION WORKS.

57. Irrigation works are divided into two main categories (1) works for which capital accounts are kept and (2) works for which capital accounts are not kept. All irrigation works, for which it is both desirable and possible to maintain accounts on a quasi-commercial basis, are included in the former category and those for which the maintenance of such accounts is unnecessary, either because they produce little or no revenue or because owing to their restricted size, it is not worthwhile examining the returns paid by each individual work, are put in the latter class. The important criterion in the case of a quasi-commercial undertaking is whether the work is remunerative or the reverse and it is, therefore, essential for this class of works to maintain a capital account, since it is only by reference to the amount of capital expended that the value of the results can be determined.

58. The works for which capital accounts are kept are divided into (A) Irrigation and (B) Navigation, Embankment and Drainage Works separately, each of which is again sub-divided into (1) Productive and (2) Unproductive Works.

59. The initial expenditure on the construction of an irrigation project for which capital accounts are kept is charged to the capital account of that project and such further expenditure effer its completion as is necessary for the full development of the scheme is also added to that account.

60. The capital ivested on the work includes (1) direct charges, i.e., cost of works, establishment, tools and plant and pensionary charges, (2) indirect charges, i.e., capitalised value of abatement of revenue from land occupied by works and audit charges, and (3) all arrears of simple interest, if any, i.e., balance of total interest over net revenue. This capital cost is commonly known as "sum-at-charge".

61. As soon as a work begins to earn revenue, a Revenue Account is opened for it. The revenue derived from the works credited to that account and annual maintenance charges are debited to it. The difference between this gross revenue earned and the maintenance charges is the net revenue of the work.

62. If the net revenue from a capital work is expected to repay after ten years from its completion, the annual interest charges on the capital invested, i.e., sum-at-charge, at 4 per cent. or at such other rate as may be fixed by Government from time to time, the work is considered as "Productive"; otherwise it is treated as "Unproductive". If any productive work for which a capital account is kept fails at any time after the expiry of ten years from its completion in three successive years to yield the relevant return, it is transferred to the unproductive class. Similarly, if a work though classed as unproductive succeeds in yielding for three successive years the relevant return prescribed for a productive work, it is transferred to the productive class. The same principle applies to all extensions and improvements of an existing work.

63. The capital expenditure on irrigation works is booked in the accounts under one major head, viz., "68, Construction of Irrigation, Navigation, Embankment and Drainage Works". Funds for works may be provided from ordinary revenues, Famine Fund or from other sources outside the revenue of which the most important is loans, but the expenditure is booked under one major head "68" only. This major head is, however, intended to include only expenditure incurred from sources outside the revenue and it is therefore necessary to deduct from this head the capital expenditure defrayed from general revenues and to show it in the revenue section of the accounts. There will thus be two deductions in lump sums at the foot of the account of the major head "68", and the amounts thus deducted from this head are booked, without details of works under the major head "19A, Financed from Famine Relief Fund" and "B—Financed from Ordinary Revenues" according to the sources from which funds are provided. The net total of the major head "68" after the deductions referred to above have been made, represents that portion of the capital expenditure on irrigation works which is financed from sources outside the ordinary revenues.

64. The revenue derived from irrigation works for which capital accounts are kept and the annual expenditure on maintenance and working expenses on these works are respectively credited and debited to the revenue accounts of those works under a separate revenue head "XVII-Irrigation, Navigation, Embankment and Drainage Works for which Capital Accounts are kept", the divisions and sub-divisions of this account also being the same as those under the corresponding capital expenditure head "68".

65. In the budget estimates of revenue for Irrigation Works under "XVII", the working expenses and maintenance charges of capital works are shown by a *minus* entry under gross revenue in order to show the estimated net revenue, as the essential matter is the net and not gross revenue. Although these working expenses are shown under the receipt head, they are, of course, treated in all respects as ordinary expenditure; they are subject to the same rules and conditions and, as in the case of other outlay, are included in the demand for grants.

66. There is one more *minus* entry to be made in the budget estimates of revenue under the head "XVII" before the net revenue is shown and that is "refunds of revenue".

67. The interest on capital outlay is shown under the head "17, Interest on Works for which Capital Accounts are kept".

68. The second division of irrigation works, viz., works for which capital accounts are not kept includes a very large number of works which, while collectively of great importance, are individually No-II Bk H 2003-5a

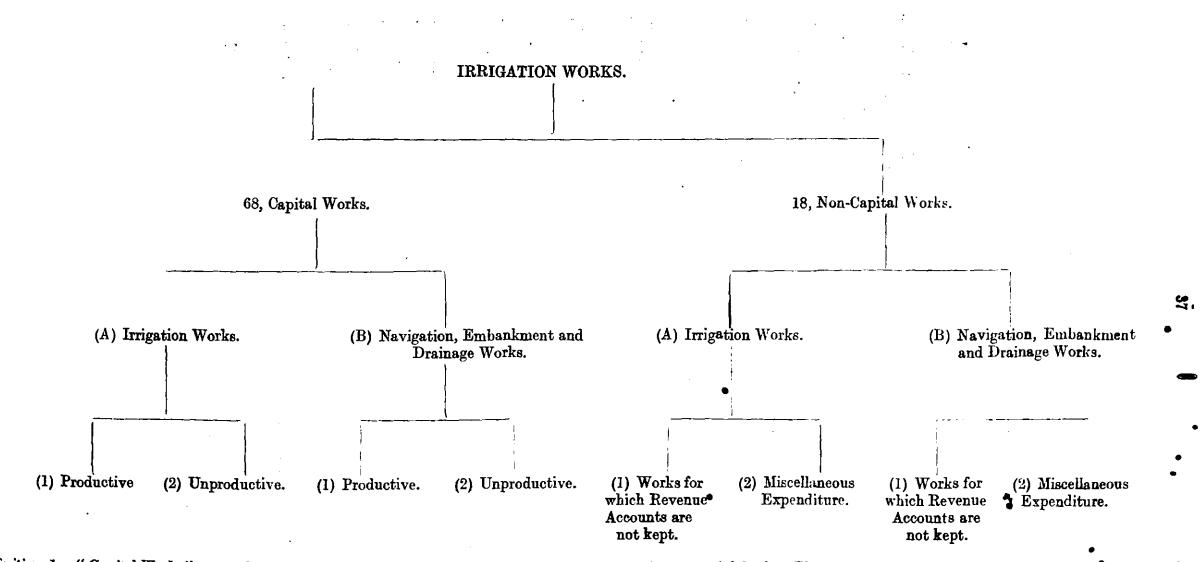
too small to make it worthwhile to maintain separate accounts for each. All expenditure upon such works-whether upon the construction of new works or upon extensions or improvements, maintenance or repairs of existing works-is accounted for under one major head "18, Other Revenue Expenditure". Since the works under this class are on a non-commercial basis and no capital accounts are kept for them, there is no object in treating maintenance charges as a minus entry under revenue as in the case of quasicommercial works, and therefore, they are shown under the expenditure head "18". The only comparison kere possible is that between the gross revenue (shown under revenue head "XVIII") and the total expenditure of all kinds. In this division is also booked, under a separate sub-head "Miscellaneous expenditure", all expenditure upon the preliminary surveys of new projects and also the cost of famine survey's required for the preparation of the famine programme. (The works in this division are financed from ordinary revenues of the year. Those works which have a protective aspect as will as surveys for the preparation of famine programme may be financed from the Famine Relief Fund.) The whole of the expenditure on all works under this class is, however, to be booked in the first instance under one major head "18" without reference to the source from which the funds are provided and it is necessary, therefore, as in the case of the major head "68" for capital works, to deduct at the foot of the account of the major head "18" a lump sum showing the amount financed from the Famine Relief Fund, the residue representing the amount financed from ordinary revenues. The amount deducted from this head is booked without details under a separate major head "18(1), Other Revenue Expenditure financed from Famine Fund ".

69. The revenues earned by this class of works are shown under the revenue head "XVIII-Irrigation, Navigation, Embankment and Drainage Works for which no Capital Accounts are kept" and the refunds of revenue are deducted from the gross receipts in order to show the net revenue for the works.

¢

¢

4



Definitions 1.—" Capital Works" are works for which capital and revenue accounts are kept on a quasi-commercial basis. The capital expenditure is accounted for under the head "68". Revenue realised from them is credited to the head "XVII".

2.—" Non-Capital Works" are works for which individually neither capital nor revenue accounts are kept because they produce little or no revenue owing to their restricted size. The expenditure on these is accounted for under the head "18". Revenue realised from them is credited to the head "XVIII".

.

•

# NOTE SHOWING THE MAIN IRRIGATION WORKS COMPLETED.

۶.

• 70. Cultivation in this Province depends chiefly upon rainfall, and advantage is taken of irrigation mainly for growing valuable crops (e.g., sugarcane) or to counteract the effects of drought. The larger irrigation schemes necessarily involve the construction of storage reservoirs on rivers for feeding the canals supplying water to the irrigated areas. The principal irrigation works are mentioned below.

71. Lower Panjhra River Works, Kadwa River Works and Krishna Canals.—The oldest of the Govefnment irrigation works in the Deccan are the Panjhra River Works in Khandesh. They date from 1851-52 and were constructed at a cost of about 5 lakhs of rupees. Next to these among many small works are the Kadwa River Works in the Nasik District and the Krishna Canal in Satara District which came into operation in 1869. They were constructed at a cost of about Rs. 101 lakhs and Rs. 91 lakhs respectively.

72. Mutha Canals.—The Mutha Canals system consist of a large storage reservoir called Lake. Fife, on the Mutha River at Khadakwasla near Poona, and two canals, the Mutha Right and Left Bank Canals. It came into operation in 1874–75 and has cost about 70 lakhs of rupees.

73. Ekruk Tank and the Hathmati Canal.—The Ekruk Tank in the Sholapur District and the Hathmati Canal (which was the first and is still the most important work in Gujarat) came into operation in 1872–73 and 1873–84 and about  $13\frac{1}{2}$  and  $13\frac{1}{4}$  lakhs of rupees, respectively, have been spent on them.

74. Nira Right and Left Bank Canals.—The Nira Right and Left Bank Canals in the Poona and Sholapur Districts receive their supply partly from the Nira River and partly from the reservoir at Bhatgar (called Lake Whiting) on one of the tributaries of that river. The Left Bank Canal was opened in 1885 and has cost about 147 lakhs of rupees (including Shetphal Tank). The Right Bank Canal was opened in 1924 and has cost about 412 lakhs of rupees.

75. Gokak Canal.—The Gokak Canal in the Belgaum District is a small canal taking off direct from above a weir on the Ghataprabha River without a storage work. It was opened in 1884 and over Rs. 15½ lakhs have been spent on it.

76. Girna Canal.—The Girna Canal in the Nasik District is fed from the Chankapur Tank. It was constructed at a cost of Rs. 20<sup>2</sup>/<sub>4</sub> lakhs and was opened for irrigation in 1909.

77. Godavari Canals.—The Godavari Canals system includes a storage reservoir (Lake Beale) on the Darna River and pick-up-weir at Nandur-Madhmeshwar on the Godavari from which take off the Right and Left Bank Canals. This project has cost about 106 lakhs of rupees and was brought into operation in 1912. The canals irrigate lands in Nasik and Ahmednagar Districts.

78. Pravara River Works.—The Pravara River Works system comprises (i) a storage reservoir, called Lake Arthur Hill, in the Ahmednagar District on the Pravara River at Bhandardara, (ii) a pick-upweir at Ojhar and (iii) two canals named the Pravara Right and Left Bank Canals. The project was sanctioned by the Government of India in 1907. Work was commenced in 1908 and both the dam and the canals have been completed. The capital cost of the whole scheme, including the dam, amounts to over Rs. 151 lakhs. The masonry dam or the storage reservoir is 274 feet high above the river bed at its highest point and about 1,600 feet in length. It is one of the highest dams in the world.

79. In addition to the above schemes, there are many other small canals and tanks which collectively irrigate large areas of lands.

80. The financial results of irrigation works for which capital accounts are kept for the triennium lending 1947-48 are shown in the accompanying statement.

**STATEMENT SHOWING THE FINANCIAL RESULTS OF IRRIGATION WORKS FOR WHICH CAPITAL ACCOUNTS ARE KEPT, FOR THE TRIENNIUM ENDING** 1947-48.

.

Statement showing the financial results of Irrigation Works for which

	•	Date who the syste first can into	m ne	Direct charges,	Indirect charges,			P	Gross r	eceipta d year.	uring th
keria No.	Næme of work. •	operation (i.e. com mence- ment of irrigation and opening of Revenue Accounts	e Date of comple- tion of work.	i.e. Works, Establish- ment, Tools and Plant, Suspense and Receipts on Capital Account.	i.e. Capita- lisation Leave and Bonsion	Grand total, direct and indirect charges.	Accumu- lated arrears of interest.	Total sum at charge.		Portion of land revenue due to irriga- tion.	
1	2	3	4	5	6	7	8	9	10	<b>11</b>	12
				Rs.	Rs.	Rs.	Rs.	Rs.	Rs.	Rs.	Rs.
	Productive.	,					2				
Í	C 194/	5-46., 1882-83		16,363	555	16,918	••	16,918		1,529	1,5 2
1		<b>3-47</b> 1882-83		16,363	555	16,918		16,918		2,109	2,10
-		-48 1882-83		16,363	555	16,918	· • •	16,918		2,110	2,110
}											
	•	5-46. 1882-83.		30,185	3,319	33,504	••	33,504	65	1,812	1,877
2	Tank.	3-47 1882-83		30,185	3,319	33,504	••	33,504	76	1,812	1,88
	[ 1947	<b>48</b> 1882–83.	. 1881-82	30,185	3,319	33,504		33,504	255	1,630	1,888
	<b>[</b> 1948	5-46. 1872-73.	. 1890-91	12,28,117	1,12,269	13,40,386		13,40,386	3,32,236	••	<b>3,32,2</b> 36
3	Ekruk Tank. { 1946	<b>-47</b> 1872-73.	. 1890-91	12,28,117	1,12,269	13,40,386		13,40,386	1,93,430	••	1 <b>,93,4</b> 3(
Í	1947	7-48 1872-73.	. 1890-91	12,28,117	1,12,269	13,40,386		13,40,386	2,25,121		2,25,121
	C 104	5-46. 1922-23	. 1921-22	1,00,739	6,808	1,07,547		1,07,547	13,033	5,47 <b>4</b>	18,507
••	- İ	<b>3-47.</b> 1922-23.		1,00,739	6,808	1,07,547	 11,537	1,19,084	10,214	5,474	15,688
•	Ohannel.	7-48 1922-23.		1,00,739	6,808	1,07,547	23,475	1,31,022	3,773	4,922 ¢	8,69
	<sup>•</sup> Unproductive.										
•	<b>(</b> 1948	5-46 1870-71	. 1882-83	53,80 <b>3</b>	3,639	57,442	1,32,608	1,90,050	1,539		1,53
5	Chikhli Canal. { 1946	3-47. 1870-71.	. 188283	53,803	3,639	57,442	1,35,787	1,93,229	1,035	••	1,03
	1947	7-48 1870-71	1882-83	53,803	3,639	57,442	1,36,639	1,94,081	3,524	• •	<b>8,</b> 524
		5-46 1873-74	1883-84	12,43,648	75,081	13,18,729	19,13,412	32,32,141	1,05,713	2,619	1,08,38
6		3-47.   1873-74	1883-84	12,43,648	75,081	13,18,729	19,69,927	<b>42,</b> 88,65 <b>6</b>	. 86,798	1,848	88,64(
	Canals.	7-48 1873-74	1883-84	12,43,648	75,081	13,18,729	20,69,163	33,87,892	29,966	••	29,96
	( <sup>1940</sup>	5-46 1880-81	1884-85	60,847	3,133	63,980	2,12,400	2,76,380	852	824	1,67
7	Dambal Tank.   194	6-47 1880-81	1884-85	60,847	3,133	63,980	2,16,636	2, <b>80,61</b> 6	1,443	824	2,26
	194	7-48 1880-81	1884-85	60,847	3,133	63,980	2,19,975	2,83,955	2,750	824	3,574
	( <sup>194</sup>	5-46 1884-85	1885-86	78,354	3,038	81,392	2,07,324	2,88,716	946	••	94
		L L	1 E	1 1			i İ				
- 8	Medleri Tank. 🗧 194	6-47 1884-85	1885-86	78,354	3,038	- 81,392	2,10,639	2,92,031	433	••	433

••

.

	· · · · · · · · · · · · · · · · · · ·					··	,	•
117-alian					Percentage	Prescribed	•	•
Working expenses and maintenance during the year.	Net revenue during the year.	*Interest during the year.	Net gain curing the year.	Net loss during the year.	of net revenue on sum at charge.	rate of interest as test of produc- tivity.	Area irrigable at present.	Area irrigated during the year.
13	]4	15	16	17	18	19	20	21
Rs.	Rs.	Rs.	Rs.	Rs.	Per cent.	Per cent.	Acres.	Aores-
· · · ·	•				:			
309	1,220	- 544	676	••••	7.21	4	418	428
3,790	_1,681	544		2,225	•	. 4	418	428
243	1,867	544	1,323		11.04	4	418	428
1,068	809	1,004	219	195	2.41	4	617	498
353	1,03 <b>3</b>	1,004			3-08	4	617	498
1,304	581	<b>۱</b> ٫004	29	423	1.73	4	617	, 508
<b>35,</b> 718	2,96,518	40,837	2,55,681		2 <b>2 · 12</b>	4	16,941	1,180
50,701	1,42,729	40,837	1,01,892	••••	10.62	4	16,941	3
66,039	1,59,082	40,837	1,18,245	••••	11.87	.4	16,941	2,443
21,179	-2,672	3,976		6,648	••••	5	2,400	<b>2,</b> 150
27,900	-12,212	3,976		16,181	****	5	2,400	2,921
16,657	· — <b>7</b> ,962	3,976	••••	11,938	••••	5	2,400	3,290
		•						>
•								•
1,723		1,789	••••	1,973	••••	4	1,478	252
2,425	—1,390	1,789	••••	3,179	• • • •	4	. 1,478	424
3,587	937	1,789		852	0.43	4	1,478	324
1,29,247	20,915	41,396		62,311		4	24,000	19,245
1,03,765		41,396	• • • •	56,515		4	24,000	11,333
87,806		41,396	••••	99,236		4	24,000	3,673
12,903		2,023	••••	13,250	••••	4	1,000	274
4,480	2,213	2,023	••••	4,236		4	1,000	51 <b>4</b>
4,890	1,316	2,023		3,339	••••	4	1,000	680
1,900		2,605		3,559		4	600 l	98
1,143	-954	2,605		3,315	••••	4	600	127
1,074	710 708	2,605		1,897	0.24	4	600	142

capital accounts are kept, for the triennium ending 1947-48.

Capital outlay incurred from 1917-18 to 1936-37 and at 3.5 per cent. on the Capital outlay incurred from 1937-38 to 1946-47. мо-п Вк Н 2003—6

•

ć

		r	r	L A	<u>42</u>						
		Date when the system first came into operation		Direct charges, i.e. Works,	Indirect charges, i.e. Capita-	Grand			Gross 1	eccipts du year.	uring th
Serial No.	Name of work.	(i.e. com- mence- ment of irrigation and opening of Revenue Accounts.)	Date of comple- tion of work.	Establish- ment, Tools and Plant, Suspense and Receipts on Capital Account.	lisation, Leave and Pension and Audit and Accounts.	total, direct and indirect charges.	Accumu- lated arrears of interest.	Total sum at charge.	Direct receipts.	Portion of land revenue due to irriga- ton.	Tota
1	2	3	4	5	6	7	8	9	10	11	12
				Rs.	Rs.	Rg.	Rs.	Rs.	Rs.	Rs.	Rs.
	Unproductive—contd.										
9	Mhaswa Tank { 1945-46.		1886-87 1886-87	1,28,781 1,28,781	10,175 10,175	1,38,956 1,33,956	<b>3,12,934</b> 3,12,210	<b>4,51,890</b> <b>4,50,156</b>	3,109 6,814		<b>3,</b> ] 6,8
	1947-48		1886-87	e 1,28,781	10,175	1,38,956	3,18,359	4,57,315	3,208		8,2
	( 1 <del>945–1</del> 6	1886-87	1888-89	1,61,248	6,350	1,67,598	4,53,416	6,21,014	2,318		2,3
10	Madag Tank { 1946-47	1866-67	1888-89	1,61,248	6,350	1,67,598	4,54,199	6,26,797	3,113		3,1
	۲ ( 1947–48	1866-67	1888-89	1,61,248	6,350	1,67,598	4,63,983	6, <b>3</b> 1,581	2,905		2,9
	1945-46	1884-85	1889-90	60,741	14,254	74,995	1,48,731	2,23,726	2,570	219	2,3
n	Asundi Tank { 1946-47	1884-85	188 <b>9</b> -90	60,741	14,254	74,995	1,60,774	2,35,769	92	641	7
	1947-48	1884-85	1889-90	60,741	14,254	74,995	1,62,139	2,37,834	1,583	641	2,2
	, [ 1945-46	1	1890-91	1,40,217	18,490	1,58,707	3,40,515	4,99,222	919		1
12	Muchkundi 1946-47	]	1890-91	1,40,217	18,490	1,58,707	3,44,355	5,03,062	1,691	••	1,(
•	( 1947-48	1884-85	1890-91	1,40,217	18,490	1,58,707	<b>3,49,34</b> 0	5,08,047	1,081	••	1,0
	1945-46.	1881-82	1890-91	2,13,115	14,307	2,27,422	8,01,249	10,28,671	6,308	••	6,3
13	Bhadalwadi { 1946-47 Tank.	1881-82	1890-91	2,25, <b>7</b> 72	14,412	{ 2,40,184 3,44,900*	4,76,869	{ 7,17,053 { 3,44,900*	5,957		5,9
	L 1947–48.	1881-82	1890-91	5 <b>,74,20</b> 5	17,305	5,91,510	4,91,930	19,86,440	6,470		6,4
	· [ 1945-46.	. 1871-72	1891-92	3,52,214	27,022	3,79,236	8,72,731	12,51,967	6,261	1,355	7,0
14	Bhatodi Tank { 1946 -47.	. 1871-72	1891-92	3,52,214	27,022	3,79,236	8,81,763	12,60,999	4,555	1,151	5,1
	1947-48.	. 1871-72	1891-92	3,52,214	27,022	3,79,236	8,90,888	12,70,124	5,085	146	5,2
	1945-46.		1891-92		1,266	39,189	1,67,703	2,06,892	3,132		8,1
15	Koregaon   1946-47. Tank.	. 1868-69	1891-92.	37,923	1,266	39,189	1,72,717	2,11,906	2,419		2,4
	( 1947-48.	. 1868-69.	1891-92.	37,923	1,266	39,189	1,81,005	2,20,194	2,196	•••	2,]
	1945-46.	. 1869-70.	1891-92.	8,98,163	51,644	9,49,807	5,07,561	14,57,368	41,915		41,9
16	Krishna Canal.   1946-47.	. 1869-70.	. 1891-92.	. 8,98,163	51,644	9,49,807	5,81,892	15,31,699	41,404		41,4
	1947-48.	. 1869-70.	1891-92.	8,98,163	51,644	9,49,807	9,80,880	16,30,687	58,266		58,2
	<b>∫</b> 1945–46.				23,451	4,39,286	11,49,317	15,88,603	4,774		4,'
17	River Works.	. 1872-73.				4,39,286		16,13,811	1,072	•••	1,0
	ز 1947–48	1872–73.	. 1891–92.	. 4,15,835	23,451	4,39,286	11,90,586	16,29,872	7,246		7,2

				43			-	
<u></u>				•		<u>ه</u>	1	
				-				•
Working penses and aintenance tring the year.	Net revenue during the year.	Interest during the year.	Net gain during the year.	Net loss during the year.	Percentage of net revenue on sum at charge.	Prescribed rate of interest as test of produc- tivity.	Area irrigable at prescut.	Area irrigatod during Uo year.
							•	
13	14	15	16	17	18	19	20	21
Rs.	Rs.	Rs.	Rs.	Rs.	Per cent.	Per cent.	Acres.	Acres.
1,937	1,172	4,282	••••	3,110	0.56	4	1,700	086
<b>1,808</b>	5,006	4,282	724	•••••	1.11	4	1,700	82 <b>2</b>
5,075	1,867	<b>4,</b> 282	••••	6,149		. 4	1,700	. 718
1,280	1,038	5,362	••••	4,324	0.17	4	1,345	584
3,534	421	5,362	••••	- 5,783	••••	4	1,345	608
2,827	578	5,362	••••	4,784	0.09	4	1,345	638
8,168		2,020	••••	7,399		4	1,011	258
10,756		<b>2,</b> 020	••••	12,043	••••	4	1,011	202
2,269	45	2,020		2,065	••••	4	1,011	49
1,358	439	4,663		5,102	••••	4	750	
86 <b>9</b>	822	4,662		8,840	0.16	4	750	
1,404		4,662	••••	4,985	••••	. 4	750	31
• 1,70,171	1,63,863	7,087		1,70,950	••••	4	2,000	• 1,179
7,197	1,240	19,280		20,520		4	2,000	1,147
4,918	1,552	19,613	••••	18,061	0.14	4	2,000	1,858
3,461	<b>4,1</b> 55	11,709		7,554	0.33	4	12,124	- 534
3,029	2,677	11,709		9,032	0.21	4	12,124	713
2,647	2,584	11,709	••••	9,125	0.20	4	12,124	983
52,709	-49,577	1,261	••••	50,838	••••	4	1,050	775
6,172	3,753	1,261	••••	5,014	••••	4	1,050	691
9,223	7,027	1,261	••••	8,288	••••	4	1,050	720
87,985		29,948	•••••	76,018	••••	4	12,320	9,594
26,787		29,948	••••	74,331	****	4	12,320	13,483
1,27,306	69,040	29, <del>9</del> 48		98,988		4	12,320	9,170
24,380		13,827		33,433	••••	4	2,080	249
12,453	—11,381	13,827		25,208	••••	4	2,080	1,155
9,480	2,234	13,827		16,061		4	2,080	1,704

ļ			ate when he system							Gross re	ceipts du year.	ring the
Serial No.	۲ Name of work.		first came into operation (i.e., com- mence- ment of irrigation and opening of Revenue Accounts).		Direct charges, i.e., Works, Establish- ment, Tools and Plant, Suspense and Receipts on Capital Accounts.	Indirect oharges, i.e., Capita- lisation, Leave and Pension and Audit an 1 Accounts.	Grand total, direct and indirect charges.	Accumula- ted arrears of interest.	Total sum at charge.	Direct receipts.	Portion of land revenue due to irriga- tion.	Total
1	2		3	4	5	6	7	8	9	10	11	12
					Rs.	Rs.	Rs.	Rs.	Rs.	Rs.	Rs.	Rs.
	Unproductive-cont	d.										
ĺ	1945-	46 1	1875-76	1891-92	4,70,538	25,792	4,96,330	10,95,575	15,91,905	7,018		7,0
18	Maini Tank 1946-	47 . 1	1875-76	1891-92	4,84,256	25,905	$\{5,10,159$	9,9 <b>3,61</b> 5		3,349		3,3
	1947	48 1	1875-76	1891-92	6,15,921	26,992	{ 1,26,385* 6,42,913	10,11,379	1,26,385* 16,54,292	12,208	••	12,2
	<b>∫</b> <sup>1945</sup> −	46 1	881-82	1892-93	7,62,493	79,215	8,41,708	15,18,4 <b>2</b> 0	23,60,128	26,449	••	26,4
19	Ashti Tank 1946-	47   <u>1</u>	\$81-82	1892-93	7,62,493	79,215	8,41,708	15,32,110	23,73,818	26,740	••	26,7
	L 1947	48 1	881-82	1892-93	7,62,493	79,215	8,41,708	15,55,886	23,97,594	17,182	••	17,1
	1945-	16 1	865-66	1892-93	56,771	3,040	59,811	87,713	1,47,524	2,524	••	2,5
20	Rewari Canal . { 1946-	47 1	865-66	1892-93	56,771	3,040	59,811	88,074	1,47,885	5,091	••	5,0
	L 1947	<b>48</b> 1	865-66	1892-93	56,771	3,040	59,811	88,960	1,48,771	5,810	••	5,8
	∫ 1945-4	<b>16</b> 1	879-80	1892-93	2,12,199	12,369	2,24,568	4,74,292	<b>6,98,66</b> 0	5,673	••	5,6
21	Shirs u p h a $1$ 1946-4 Tank.	<b>17</b> 1	879-80	1892-93	2,12,199	12,369	2,24,568	4,82,732	7,07 30^	606	••	6
	<b>1947</b>	18 1	879-80	1892-93	2,12,199	12,369	2,24,568	4,92,383	8,16,951	2,755	••	2,7
•	• • [1945-	46 1	851-52	1894-95	4,45,382	23,239	4,68,621	421,477	8,81,098	18,412	8,038	26,4
22	Lower Panjhra 1946- River Works.	<b>4</b> 7 1	1851-52	1894-95	4,45,382	23,239	4,68,621	4,07,608	8 <b>,76,2</b> 29	17,390	10,759	28,1
•	1947-	48 1	851-52	1894-95	4,45,382	23,239	4,68,621	4,15,636	8,84,257	11,672 <sup> </sup>	10,758	22,4
	. (1945-	46 1	1869-70	1895-96	7,35,672	45,836	7,81,508	16,14,945	23,96,453	19,224	••	19,2
23	Yerla River 1946- Irrigation	47 1	1869-70	1895-96	7,35,672	45,836	7,81,508	16,38,131	24,19,639	21,504		21,5
•	Works. [1947-	48 1	1869-70	1895-96	7,35,672	45,836	7,81,508	16,56,270	24,37,778	26,706	••	26,7
	1945-	46 1	1889-90	1895-96	2,08,007	6,988	2,14,995	5,26,092	7,41,087	<b>6,4</b> 18	••	6,4
24	Parsul Tank 1946-	47 1	1889-90	1895-96	2,92,076	7,682	· 2,99,758	3,62,407	$\left\{egin{array}{c} 6, 62, 165 \\ 1, 73, 472* \end{array} ight.$	6,828	••	6,8
	1947	48 1	1889-90	1895-96	4,64,391	9,119	4,73,510	3,70,155		12,645	<b>4</b> ,4	12,6
	<b>[</b> 1945-	46 1	1874-75	1896-97	67,20,610	2,98,558	70,19,168	26,94,456	97, 13,624	4,88,825	66	4,88,8
25	Mutha Canal including≺ 1946- Matoba Tank.	47 1	1874-75	1896-97	*67,20,610	2,98,558	70,19,168	25,99,175	96,18,343	5,21,824	66	5,21,8
	1947-	48 1	1874-75	1896–97	67,20,610	2,98,558	70,19,168	23,97,715	94,16,883	6,23,372	66	6,23,43
26	f 1945- Gokak Canal	46 1	1884-85	1896-97	14,95,090	84,423	15,79,513	4,04,020	19,83,533	79,683		79,68
	First Section 1946- and Storage	47 1	1884-85	1896-97	14,95,090	84,423	15,79,513	4,35,242	20,14,755	<b>55,2</b> 67		55,26
Į		48  1	1884-85	1896-97	14,95,090	84,423	15,79,513	4,20,593	20,00,106	1,39,719	C	1,39,71
)	-	1		-		Ł			-			-

Prescribed Working Percentage rate of expenses and Net revenue Interest Net gain Area Net loss of not Area interest irrigated maintenance during the year. during the year. during during revenue irriga blo as test of during at present. during the the year. the year. on sum at producthe yoar. year. charge. tivity. . 13 14 15 ° 16 18 20 17 21 19 Rs. Rs. Rs. Ra. Ra. Per cent. Por cont. Acres. Aores. Т Ì -73,918 80,936 15,779 4,025 568 89,697 4 . . . . 4,625 7,368 -4,019 20,406 24,425 4 2,897 . . . . 2,065 9,215 2,993 20,757 17,764 0.18 4 4,625 .... • 12,339 11,780 4,219 0.28 13,347 13,102 25,441 4 . . . . 11,780 2,802 0•49 4 14,990 11,750 25,440 13,690 .... 7,711 11,780 15,518 25,440 23,776 0.074 1,664 .... 1,920 1,028 -7,978 1,888 9,866 4 10,502 .... 1.03 1,920 1,095 1,527 4 3,534 1,888 361 .... 1,136 1,920 1,888 886 0.67 4 4,818 1,002 .... 108 4 1,800 0.49 3,632 2,249 3,424 7,056 .... 1,800 516 4 1,990 -1,3847,056 · 8,440 1,800 '1,110 4 9,651 5,350 -2,595 7,056 . . . . 12,627 1,618 0.62 4 9,349 14,810 20,989 5,461 .... 1,900 12,627 2.25 4 14,810 4,869 -8,470 19,679 .... 12,627 -3,434 0.774 8,028 **1**5,648 14,810 6,782 •••• 4,005 5,480 0.33 4 16,899 24,716 11407 7,817 .... 4,984 5,480 4 0.06 1974 24,716 23,186 1,530 .... -5,786 5,480 0.27 4 2(129 24,716 18,139 6,577 . . . . 1,742 1,000 4 44,618 6,917 44119 -37,701 \* \* \* \* 2,102 1,000 0.70 4 9,787 14,409 22064,622 .... 2,080 1,000 0.96 4 7,748 4508 8,137 15,885 .... 18,002 20,050 2.57 4 2,3898 19,866 2,50,093 2,30,224 . . . . 24,174 20,000 4 3.38 1,95,73 95,763 3,26,017 2,30,224 .... 22,287 20,000 4 4.581,91,54 4,31,684 2,30,224 2,01,460 • • • • • 14,505 17,627 4 3.02 19,71 9,269 51,143 . . . . 60,412

45

3

15,854

15,880

17,627

17,627

4

4

0.99

3 · 29

31,222

. . . .

35,13

73,87

19,971

65,842

51,193

51,193

. . . .

14,649

•••	· · · · · · · · · · · · · · · · · · ·	, <sup>(</sup>	·····	· · ·		]	1	1	Gross	receipts	during
erial No.	Name of work.	Date when the system first came into operation (i.e., com- mencement of irriga- tion and opening of Revenue Accounts).	Date of comple-	Direct charges, i.e., Works, Establish- ment, Tools and Plant, Suspense and Receipts on Capital Accounts.	Jndirect oharges, i.e., Capi- talisation, Leave and Pension and Audit and Accounts.	total, direct and indirect charges.	Accumu- lated arrears of interest.	Total sum at charge.	Direct	Portion of land revenue due to irriga- tion.	Ī
1	2	3	4	5.	6	7	8	9	10	11	12
				Re.	Ra.	Rs.	Rs.	Rs.	Ra.	Rs.	Rs.
	Unproductivecontd.										
	[1945-46	1884-85	1896-97	20,05,553	90,463	20,96,016	35,60,524	56,56,540	63,649	••	<b>63</b> ,64
27	Mhaswad { 1946-47 Tank.	1884-85	1896-97	20,05,553	90,463	20,96,016	36,59,921	57,55,937	17,776	• •'	17,77
	(1947-48	1884-85	1896-97 с	20,05,553	90,463	20,96,016	37,15,031	58,11,047	75,848	-+	75,84
	( <sup>1945-46</sup>	187071	1901-02	10,01,146	50,214	10,51,360	31,28,080	41,79,440	35,387	• •	35,3
8	Jamda Canal. { 1946-47	1870-71	1901-02	10,01,146	50,214	<sup>.</sup> 10,51,360	31,68,103	42,19,46	24,343	••	24,3
	(1947-48	1870-71	1901-02	10,01,146	50,214	10,51,360	32,00,339	42,51,699	23,816	•	23,81
	<b>1945-46</b>		1901-02	6,27,825	15,021	6,42,846	7,01,239	13,44,085	12,939	••	12,93
9	Pathri Tank { 1946-47	1908-07		6,27,825	15,021	6,42,846	7 <b>,11,6</b> 00		i i	••	16,61
••	〔1947—48 ●	1906-07		6,27,825	15,021	6,42,846	7,23,438	13,66,284	15,32	••	15,32
с 0	Nira Left Bank	1885-86	1905-06	1,42,80,111	4,98,381	1,47,78,492	9,60,232	1,57,38,724	10,17,435	o i	10,17,43
	Canal and 1946-47 Shetphal	1885-86	1905-06	1,42,89,768	4,98,461	1,47,88,227	9,52,404	1,57,40,631	9,45,980	i 1	9,45,98
	Tank. [1947-48	1885-86	1905-06	1,42,91,425	4,98,475	1,47,89,900	10,00 649	1,57,90,549	9,46,666	•	9,46,66
•				-	į	· · ·				i	
	1945-46		1907-08	9,73,359	62,517	10,35,876	17,35,004	27,70,880	60,573	594	61,16
1	Kadva River 1946-47 Works.	1868-69	1907-08	9,73,359	62,517	10,35,876	17,00,958			594	1,02,57
	L1947-48	1868-69	1907-08	9,73,359	62,517	10,35,876	16,59,061	26,94,937	1,15,494	594	1,16,08
	( <sup>1945–46</sup>	1904-05	1908-09	2,42,512	50,783	2,93,295	3,76,859	6,70,154	5,732		5,732
2	Wangroli Tank   1946-47	1904-05	1908-09	2,42,512	50,783	2,93,295	3,85,342	6,78,637	6,630	••	6,63(
	(1947-48	1904-05	1908-09	<b>2,</b> 42,512	<b>50,783</b>	2,93,295	3,92,965	6,86,260	7,532	••	7,532
	<b>∫</b> <sup>1945-46</sup>	1904-05	1909-10	2,38,032	42,603	2,80,635	4,07,262	6,87,897	1,253		-1,253
33	Tranza-N a g-{ 1946-47 rama Tanks.	1904-05	1909-10		42,603	2,80,635	<b>4,</b> 17,453				1,452
	1947-48	1904-05	1909-10	2,38,032	42,603	2,80,635	4,26,365		, i	i	3,562

	<u> </u>				<b>T</b>	• •	• .	
Wo-king spenses and naintenance during the year.	Net revenue during the year.	Interest during the year.	Net gain during the year.	Net loss during the year.	Percentage of net revenue on sum at charge.	Prescribed rate of interest as test of produc- tivity.	Arca irrigablo at prosent.	Area irrigsted during the your.
13	14	15	16	. 17	18	19	20	21
Rs.	Rs.	R∎.	Rs.	Re.	Por cont.	Per cent.	Aores.	Aores
<b>6</b> 2,821	828	66,688	••••	65,860	0.01	4	24,800	5,6)
63,355 64,269	-45,579 11,579	66,689 66,689	••••	1,12,268 55,110	0.20	4	24,800 24,800	7 <b>,5</b> 0 22,70
25,202	10,185	33,447		23,262	0-24		5,000	7,2(
30,919	6,576	33,447		40,023	••••	4	5,000	8,5
22,605	1,211	33,447		32,236	0.03	4	5,000	6,4)
6,080	6,859	20,876	••••	14,017	0.21	4	2,500	1,4
6,095	10,515	20,876	••••	10,361	0.78	4	2,500	1,7
6,288	9,038	20,876	••••	11,838	0.66	4	2,500	1,5
• 3,21,676	6,95,759	5,92,612	1,03,147	ara a a	4.42	4	1,13,280	80,8
3,44,684	6,01,296	5,93,468	7,828	••••	3 · 82	4	1,13,280	76,71
4,01,245	5,45,421	5,93,666		48,245	3.42	4	1,13,280	75,11
32,395	28,772	32,391		3,619	1.04	4	18,022	7,8
36,138	66,437	32,391	34,046	••••	2•43	4	18,022	6,6) 6,0)
-41,800	74,288	32,391	41,897	••••	2.76	4	18,022	6,2:
7,955	-2,223	8,120	••••	10,343	••••	4	3,400	1,18 1,34
6,993	-363	8,120	••••	8,493		4	3,400 3,400	1,84
7,035	497	8,120	••••	7,623	0.02	4	0,700	-,-
<b>3</b> ,121	1,868	7,915	••••	9,783		4	800 300	
3,728	2,276	7,915	••••	10,191	••••	4	300	
4,559		7,915		8,912		4	500	

47

	•	Date when the system first came into operation	i I	Direct charges, i.e., Works,	Indirect charges, i.e., Capi-	Grand		•	Gre	oss receip the ye	ts durin ar.
Serial No.	Name of work.	(i.e., com- mence- ment of irrigation and opening of Revenue Accounts).	Date of comple- tion of work.	Establish- ment, Tools and Plant, Suspense and Receipts on Capital Accounts.	talisation Leave and Pension	direct and indirect	Accumu- lated arrears of interest.	Total sum at charge.	Direct receipts	Portio of land revenu due to irriga- tion.	d <sup>le</sup> Tota
1	2	3	4	5	6	7	8	9	10	11	12
				Rs.	Rs.	Rs.	Rs.	Rs.	Rs.	Rs.	Rs
				, ŧ							
	Unpreductive—contd.								<b> </b>	:	
	<b>(</b> 1945-46 <b>.</b>	. 1908-09	1909-10	2,34,179	21,031	2,55,210	3,37,765	5,92,975	7,272		7,
34	"Savli Tonk   1946-47 .	. 1908-09	1909-10	· 2,34,179	21,031	<b>2</b> ,55 <b>,</b> 210	3,39,571	5,94,781	12,411	•••	12,
1	(1947-48.	. 1908-09	1909-10	2,34,179	21,031	2,55,210	3,47,482	6,02,692	9,832		9,
-					<i>,</i>				-	-	
	· [1945-46.	. 1909-10	1909-10	20,10,784	68,757	20,79,541	2 <b>1,54,</b> 587	42,34,128	2,08,342	••	2,08,
35	Chankapur { 1946-47 . Tank.	. 1909-10	1909-10.1	20,10,784	68,757	20,79,541	21,25,201	42,04,742	2,40,623	••	2,40,0
	(1947-48.	. 1909–10	1909-10	20,10,784	68,757	20,79,541	20,77,889	41,57,430	2,45,823	••	2,45,8
									)		
	[ 1945- <u>4</u> 6 .	i	1915-16	1,01,76,236		1,06,80,139		1,55,99,226			8,08,2
36	Godavari { 1946-47 . , Canals.		1915–16	1,01,82,429		1,06,86,383		1,50,29,25]			12,87,4
.•	(1947–48.	. 1911–12	1915-16	1,03,59,532	5,05,425	1,08,64,957	· <b>37,7</b> 4,395	1,46,39,352	12,40,361	••	12,40,3
	19 y 				•••	-					
<b>L</b> 1	(1945-46.	. 1915-16	1916-17	1,07,356	9,105	1,16,461	1,80,361	2,96,822	42	••	
37	Futelao Tank { 1946-47 .	. 1915–16	1916-17	1,07,356	<b>9,</b> 105	1,16,46]	1,84,198	3,00,659	970	••	9
	1947-48 .	. 1915-16	1916-17	1,07,356	9,105	1,16,461	1,91,663	3,08,124	983	••	6
•	••						-	-			
<i></i>	· • •										
		. 1913-14	1921-22	96,158	· 2,328	98,486	2,10,142	3,08,628	••	2,221	-
38	Dharma Canal 1946-47	. 1913-14	1921-22	90,158 99,514	2,328	90,400 1,01,870	2,10,142	3,59,182		,016	2,0
	1947-48 .	. 1913-14	1	99,514 99,514	2,356	1,01,870	2,95,254	3,97,124	-	-1,016 1,016	2,0
				<i>99,</i> 914	2,000	2,02,07V	2,00,20±	0,01,124		-1,010	2,1
	(1945-46 .	. 1924-25	1937-38	4,01,32,128	10,89,325	4,12,21,453	4,27,28,892	8,39,50,345	11,39,112	••	11,39,1
39	Nira Right 1946-47	. 1924-25	1937-38	<b>4,01,3</b> 2,128		4,12,21,453				•	11,16,7
	Bank Canal. 1947-48	1924-25	1937-38	4,03,15,958	10,91,093	4,14,07,051	4,50,55,375	8,64,62,426	12,05,575		12,05,5

				49	•			
<u></u>	<b></b>				, <b>)</b> ,	•	ه حميم <u>،</u>	
			•	•		•		4
		•						ł
		• .	•	1		Prescribed	· }	
Working xpenses and	Net revenue	Interest	Net gain	Net loss	Percen'age of not	rate of	• Area	Area irrigated
maintenance	during the	during	during the	during the	revenuo	interest.	irrigable	during
during the year.	year.	the year.	year.	year.	on sum at charge.	produc- tivity.	at present	the year.
	•	•		•	-	41430J.	.	•
		·				٠	•	
13	14	15	16	17	18	19	20	<b>2</b> 1
				·····		· · · · ·	•••• •	
	D		<b>D</b>		<b>.</b>	<b>n</b> .		•
Rs.	Rs.	Rs.	Rs.	<b>R</b> в.	Per cent.	Per cent.	Acres.	Aores.
								1
-	•							
6,248	1,024	7,787	,	6,763	0.17	4	3,000	. 1,4
6,430	5,981	7,787	••••	1,806	1.01	4	3,000	2,4
9,956	124	7,787		7,911	••••	4	3,000	5
i j					•			*
i					÷	•		1
1,66,018	42,324	69,214		26,890	1.00	. 4	8,500	16,5
1,42,023	98,600	69,214	29,386		2.34	4	3,500	19,2
1,29,297	1,16,526	69,214	47,312		2.80	4	3,500	17,3
1,29,291	1,10,020	00,211			:	-		
i i					:			
2,98,262	5,10,007	3,47,000	1,63,007	••••	3 27	. 4	79,440	62,8
			<b>6,4</b> 0,814		6.57	4	79,400	67,8
2,99,292	9,88,110	3,47,296	5,68,473	••••	6.28	4	79,400	• • 55,3
3,21,384	9,18,977	3,50,504	<b>0,00,473</b>	•••• !	0 20	-	0	••
•				,				4
2,684	2,642	3,570		6,212	••••	4	800	3
±100∓	<b>D</b> ,V12						200	34
1,237		3,570	••••	3,837	••••	4	300	
4,878	3,895	3,570	••••	7,465	••••	4	300	
26,546		3,344		29,800	·	5	12,870	9,24
45,805	-43,756	3,414		47,170	••••	5	13,870	9,29
36,610		3,473		37,942		5	13,870	9,28
00,010								
							1,32,000	88,90
3,74,605	7,64,507	18,03,206	••••	10,38,699	0.81	6	1,32,000	85,30
4,86,635	6,30,133	18,03,206		11,73,073	0.74	6		71,30
5,16,55 <b>3</b>	6,89,022	18,06,422		11,17,400	0∙80	6	1,32,000	1 * 3 0 1

мо-і Вк Н 2003—7

•	e	<del>-</del>	Date when the system first came		Direct charges, i.e., Works,	Indirect charges, i.e., Capi-	Grand			Gross	receipts of the year.	laring
Serial No.	e Name of C		into operation (i.e. com- mencement of irriga- tion and opening of Revenue Accounts).	work.	Establish- ment, Tools and Plant, Suspense and Receipts on Capital Accounts.	talisation, Leave and Pension and Audit and Accounts.	total, direct and indirect charges.	Accumu- lated arrears of interest.	Total sum at charge.	Direct receipts.	Portion of land revenue due to irriga- tion.	Total.
1	* 2		3	4	5	6	7	8	9	10	11	12
	Unproductive-	-coneld.			Rs.	Rs.	Rs.	Rs.	Rs.	Rs.	Rs.	Rs.
		<b>(</b> 1945–46	1909–10	1926-27	1,45,87,901	5,14,467	1,51,02,368	98,99,021	2,50,01,389	12.07.936	76	12,08,012
40	Pravara River.	1	1909-10		1,45,87,901	5,14,467	1,51,02,368	95,05,041			İ	14,05,137
	Works.	1947-48	1909–10	1926-27	1,45,87,901	5,14,467	1,51,02,368	92,48,407	2,43,50,775	14,32,588	76	14,32,664
41	Gokak Canal, : Second sec- (- tion.		abeyance. Do. P	Work in abeyance. Do Do	1, 76,306 • 1,76,306 1,76,306	13,978 13,978 13,978	1,90,284 1,90,284 1,90,284	4,37,098 4,42,961 4,48,824	6,33,245		····	
1				4- 4°								
<b>4</b> 2	Meshwa Canal	1945-46 1946-47	,		 2,673		2,682	47	 2,729	•••	•••	•••
	mesn wa Canai	1947-48	 Do	 Do	16,126	121	16,247	376	16,623	 	•••	
		(1945-46)	•••	•••	10,32,16,641	39,87,137	10,72,03,778	8,77,84,044	19,49,87,822	57,50,168	20,385	57,70,553
4		1946-47			10,33,48,959	39,88,217	10,79,81,933	1 1			_	62,24,553
	( ر	(1947–48 c			10,43,77,420	<b>3</b> 9,96,999	10,83,74,419	8,83,61,088	19,67,35,507	65,33,843	20,751	65,54 594

\*The expenditure on Bhadalwadi, Maini and Parsul tanks under the head Special Development programme under "XVII Irrigation, etc., " has been

-

		1		1	1 •	·····	· · · · · · · · · · · · · · · · · · ·	· · · · · · · · · · · · · · · · · · ·
Working xpenses and naintenance during the year	Net revenue during the year	Interest during the year	Net gain during the year	Net loss during the year	Percontage of net revenue on sum at charge	Prescribed rate of interest as test of productivity	Aroa irrigable at present	Aroa irrigatod durin tho yoar
13	14	15	16	17	18	19	• 20	• 21
<b>R</b> в.	Rs.	Rs.	Rs.	Rs.	Per cent.	Per cent.	Acros.	Aores.
2,98,346	9,09,666	<b>5,</b> 95,257	3,14,409	••••	3.64	6	57,000	90,294
4,15,899	9,89,238	<b>5,</b> 95 <b>,2</b> 58	3,93,980		4.02	6	57,000	88,434
5,80,772	8,51,892	5,95,258	2,56,634	••••	3.20	6	57,000	79,736
	• • • •	5,863	••••	5,863	••••	6		••••
	••••	5,863	•	5,863		• 6		
••••	<b></b>	5,863	••••	<b>5,863</b>		6	•	••••
••••	••••	••••		••••	••••		••••	••••
••••	••••	47	••••	47	••••	••••	••••	
	••••	329	••••	329				• • • •
26,29,073	·· <b>31,41,4</b> 80 -	41,49,597	11. <del></del> Transford og ga er ander	- 10,08,117	1.61		622,720	4,56,778
25,05,626	37,18,927	41,75,228	••••	4,56,301	1-91		622,720	4,66,646
28,33,307	37,21,287	41,84,351		4,63,064	1.89		6,22,720	4,36,232

9

transferred without financial adjustment to "68 Construction, etc." as per G. R., P. W. D., 5858/36, dated 13th May 1946.

XVII, Irrigation, Navigation, Embankment and Drainage Works, for which Capital Accounts are kept. Revenue.

81. The revenue derived from irrigation works for which capital accounts are kept is classified under two heads, viz. (a) direct receipts and (b) that portion of the land revenue which is credited to irrigation. The former head includes the sale proceeds of water supplied for irrigational and non-irrigational purposes, the cale proceeds from canal plantations and other canal produce (e.g., wood, grass etc.), while the latter represents the irrigation share of land revenue.

82. The working expenses of the works for which capital accounts are kept are deducted from the total receipts under the two heads mentioned above, in order to show the 'net revenue 'earned.

83. The figures of gross and net revenue for the years 1948-49 and 1949-50 and the budget estimate for the year 1950-51 are shown below :---

Pages 26-27 Civil Budget Estimates.			· · · · ·		Accounts, 1948–49.	Budget Estimate, 1949-50.	Revised Estimate, 1949–50.	Budget Estimate, 1950–51.
	Direct receipts		: <b></b>	••••	59,17	64,87	69,16	67,83
	Portion of Land Reven	ue due to Irrigatio •	n	•••	; } [	23	23	25
			Gross Receipts		59,17	65,10	69,39	68,08
	Deduct—Working Expe	nses	•••			33,91	39,08	34,49
			Net Receipts	•••	27,22	31,19	30,31	33,59

The increase in the current year's revised estimate under 'Direct Receipts' is due to larger consumption of water.

84. The distribution of the figures of expenditure under the head 'XVII-Deduct-Working Expenses' for the years 1948-49 and 1949-50 and the budget estimate for the next year is as follows :----

¢,

eges 28-35 vil idget timates.	•	<u></u>			Accounts, 1948–49.	Budget Estimate, 1949–50.	Revised Estimate, 1949–50.	Budget Estimate, 1950-51.	
					 i				
	A-Ordinary				÷	1			
	Extensions and Imp	mprovements				2,10	3,10	4,67	3,71
	Repairs	•••	•••		••••	9,35	9,93	11,34	9,95
	Establishment	•••	•••	***	•••	20,26	20,52	22,43	21,60
	Tools and Plant	•••	•••	•••	•••	17	20	48	20
	Lump deduction for	probable sa	vings	•••		•••••		•••••	97
				Totel, A		31,88	33,75-	38,92	34,49
	B-Post-War Reconst	ruction and l	Developm	ent Programme		7	16	16	•••••
			Grand T	otal—A and B	[	31,95	33,91	39,08	34,49
				Charged		12		•••••	· · · · · · · · · · ·
				Voted	]	31,83	33,91	39,08	34,49

85. A-Ordinary.—The increase in the current year's revised estimates is mainly due to (1) expenditure on shifting the sites of certain villages in the Nasik District affected by floods due to the existence of the pick-up-weir at Nandurmadhameshwar on the Godavari river, (2) urgent special repairs to irrigation works and (3) enhanced rates of dearness allowance.

- 86. The next year's estimate under Extensions and Improvements takes into account new works with a provision of 17 and the amount required for works in progress.

, <sup>11</sup> -

87. B-Post-War Reconstruction and Development Programme-See explanation in the Post-War Reconstruction and Development Estimates for 1950-51.

88. For the purpose of appropriation, all ordinary establishment and tools and plant charges of the Public Works Department are included in one demand for grant under '50-Civil Works', vide 'Note on the budget provision and final debit of expenditure on Public Works Department establishment and tools and plant charges'. Accordingly, out of the total amount under the head 'XVII' for the next year the provisions of 4, 74 and 20 for ordinary establishment and tools and plant charges, respectively, have been included in the demand under the head '50-Civil Works' and the remaining amount, viz., 29,55 has been included in the demand for Irrigation Works.

53  $\pm$ 



ļ

.

XVIII, Irrigation, Navigation, Embankment and Drainage Works for which no Capital Accounts are kept.

	c Revenue.										
Page 36, -Civil Budgot Estimatos.	c ·	Accounts, 1943-49.	Budget Estimate, 1949-50.	Revised Estimate, 1949-50.	Budget Estimate, 1950-51.						
	Direct Receipts Portion of Land Revenue due to Irrigation	1,52	1,17 7,70	2,9 <u>2</u> 8,05	3,71 10,09						
	T::tal	1,52	8,87	10,97	13,80						

89. The increase in the revised estimate for 1949-50 and the budget estimate for 1950-51 is due to greater demand for water and additional revenue expected from irrigation works in the merged States areas.

55
----

# 17, Interest on Works for which Capital Accounts are kept.

Expenditure.

		Accounts, 1948-49.	Budgot Estimato, 1949-50.	Rovisod Estimato, 1949-50.	Budgot Estimato, 1950-51.	- Pages 137 and 140, Civil Budget Estimates,
			•			
Interest on Capital Outlay on Irrigation Works-	Charged	42,64	46,65	<b>4</b> 6,9 <b>9</b>	54,11	_

۰. .

90. This is merely a pro forma head to indicate the interest on Cummulative Capital outlay on irrigation expenditure incurred under "68". The expenditure under this head is deducted from the expenditure under "22, Interest" under which provision is made for interest charges on the consolidated debt including irrigation debt. For computing the interest on capital outlay on irrigation works, the capital outlay is looked on as irreducible, unlike debt which is usually redeemable after a fixed term of years; capital outlay can only increase and never diminish, whereas debt may be completely repaid.

91. The current year's revised estimate and next year's budget estimate have been framed as follows:

		<u></u>		, <b>.</b> . 0			Rovised Estimate 1949–50.	Budgot Estimato, 1950-51.
(1) Interest charges at 3.3252 per cer to the end of 1916–17	nt. on the ca	apital outla	y of 4,93,3	l on Irrigat	ion Major V	Vorks	16,40	16,40
<ul> <li>(2) Interest charges at 4.90 per cent. for the year 1917–18 to 1920–21</li> </ul>	- •	tal outlay o	of 1,25,18	on Irrigatio	on Major V	Vorks	6,13	6,13
(3) Interest charges at 3.3252 per ce now brought under "68-Capital )	nt. on the o Works " to	capital outl the end of 1	ay of 84,6 1916–17	9 on Irrigat 	ion Minor V	Vorks	2,81	2,81
(4) Interest charges at 4.90 per cent. 1917-18 to 1936-37	on the caj	pital outlay	of 3,31,3	l on Irrigat.	ion Works	from 	16,24	16,24
5) Interest charges at 3.5 per cent. or to 1948–49	the capita	l outlay of 5	52,73 on Ir. ••	rigation Wo ••	rks from 19 ••	37–38 ••	1,85	1,85
6) Interest charges at 3.5 per cent. Works in 1949-50	on half the	o ostimato	d capital « ••	outlay of 2,(	03,65 Irriş ••	ation	3,56	0
7) Interest charges at 3.5 per cent. or in 1949-50	n the estim	ated capita	l outlay of	2,03,65 or	Irrigation V	Vorke	••••	7,13
8) Interest charges at 3.5 per cent. c Works in 1950-51	n half the	estimated -	capital out	tlay of 2,02	,96 on Irrig	ation		3,55 •
					Total	[	46,99	54,11

	. <		1	Expende	ture.				
Pages 138–139, Civil Budget Estimates.						Accounts, 1948–42.	Budget Estimate, 1949-50.	Revised Estimate, 1949–50.	Budget Estimate, 1950–51.
	• · ·	•						2	
	(a) Ordinary—				-				
	Works and Extensions a	and Improvement	ts	••	•••	1,10	9	83	66
	Repairs	••	••		• •	55	52	1,77	9,57
	Establishment	֥		• •	·	1,73	1,48	1,71	3,64
	Tools and Plant	• •	••	••		3	1	4	15.
	Other Charges	••	••	. •	• •	16	10	24	7
	Grant-in-aid	••	••	••	• •	••••	5,	25	5.
	Lump deduction for pro	bable savings	••	••			••••		
	· · · · ·			Tot	al	3,57	2,25	4,84	14,03
	(b) Post-War Reconstruction	on and Developm	ent Progra	3,72	5,13	5,53	43,79		
		• •	Grand Tot	al (a) årid (i	»)	7,29	7,38	10,37	57,82

# 18, Other Revenue Expenditure Financed from Ordinary Revenues (Public Works Department).

Expenditure.

¢

92. (a) Ordinary.—The increase in the current year's revised estimate is mainly due to supplementary grants sanctioned for repairs to irrigation works in the merged States areas and to expenditure on special repairs to other works. The increase in the next year's provision for maintenance and repairs is due to the transfer of the provisions for Minor Irrigation Works from the head "18-Civil" to the head "18-Public Works Department", consequent on the transfer of the works from the control of • the Agriculture and Forests Department to that of the Public Works Department.

93. (b) Post-War Reconstruction and Development Programme.—See explanation in the Post-War , Reconstruction and Development Estimates for the next year.

94. As explained under the head "XVII"; all ordinary establishment and tools and plant charges of the Public Works Department are included in one demand for grant under "50-Civil Works". Out of the total amount of 57,82 proposed for the next year, the provisions of 7,96 and 67 for ordinary establishment and Tools and Plant charges, respectively, have therefore been included in the demand under the head "50-Civil Works", and the residue, viz., 49,19 has been included in the demand for Irrigation Works.

					Actuals, 1948–49,	Budget Estimatc, 1949–50,	Revised Estimato, 1949-50.	Budget Estimate, 1950–51.	Pages 140 141, Civi Budget Estimates
	–Irrigation We	orks.	•					•	•
Maintenance and Repairs	••	••	• •	• •	4,61	5,00	• 9,10	<b>o</b> 	
Extension and Improveme	nts	••	••		••••		3,46	• • • •	
Establishment .	• ••	••	••	• •	73	57	1,98	40	
fools and Plant		••	••	••	10	3	13	• • • •	
Post-War Reconstruction		••	••	• •	68,40	47,88	44,00	31,99	
Charges in England	• ••	••		••	1	1	6	••••	
	,		Total	"A"	73,85	53,49	58,73	32,39	
i I	3—Navigation,	elc.		Ì		<u> </u>	····· <u></u> .		•
Maintenance and Repairs		••	••	• •		87	87		
Establishment	••	••	••	• •		15	15	••••	
Fools and Plant	. <b></b>		••	••		1	1	••••	
ost-War Reconstruction		••		•.		60	2	••••	
harges in England		••		••	••••	1		••••	
			Total	"B"	••••	1,64	1,05		•
		Total	" <u>A</u> "a	und " B"	73,85	55,13	59,78	32,39	•

# 18, Other Revenue Expenditure Financed from Ordinary Revenues (Civil).

### A—Irrigation Works.

95. Maintenance and Repairs.— The increase in the current year's revised estimate is due to (i) additional expenditure required for completion of repair works started in the Southern Division and (ii) expenditure on repairs to works in the merged States. The next year's budget estimates are now shown under the Public Works Department Sections as these works have been transferred to that Department.

96. Extension and Improvements.- The current year's revised estimate is due to the work of constructing a canal ex-Sabarmati river.

97. Establishment.— The increase in the current year's revised estimate is due to additional expenditure incurred on various repairs works and, threfore, consequential increase in the establishment charges. The next year's budget estimate represent only the amount transferred from "40-Agriculture".

98. Post-War Reconstruction and Development Programme.— The variations under this minor head are given separately in Post-War Reconstruction and Development Estimates for the year 1950-51.

### B-Navigation, etc.

99. The next year's budget estimates are nl due to transfer of minor irrigation etc., works to the Public Works Department.

. . .

62,18

### XX and 22, Interest.

#### Revenue.

¢,	Revenue.										
Pago 37, Givil Budget Estimates.		Accounts, 1948–49.	Budget Estimate, 1949–50.	Revised Estimate, 1949–50.	Budget Estimate, 1950-51.						
	(1) Interest on loans to Presidency Corporations	36,83	33,26	33,26	29,51						
	(2) Interest on other loans and advances by the Provincial Government.	7,30	12,89	16,19	37,59						
	(3) Interest on arrears of revenue	74	80	80	1.5						
	(4) Interest realised on investment of Provincial balances	34,85	37,00	• 37,40	42,00						
	(5) Miscellaneous	94	42	1,07	67						
	Deduct—Refunds	80,66	84,37 	88,72 60	1,10,72						
	Total	80,66	84,37	88,12	1,10,72						

Page 146, **Civil Budget** Estimates.

.

Expenditure.

ł Revised Budget Budget Accounts, Estimate, Estimate, Estimate, 1948-49. 1949-50. 1949-50. 1950-51. A-Interest on Ordinary Debi. (1) Interest on Permanent Loans 32,27 33,17 41,85 50,92 ٠. . (2) Interest on Loans in course of discharge . . . . . . . . . . . . (3) Discount on loans 6,09 . . . . . . . . . . . . . (4) Interest on other floating loans 2,31 . . . . 6,00 . . . . (5) Management of Debt 16 21 24 33 (6) Expenditure connected with the issue of new loans 2,28 •••• r-5 (7) Miscellaneous •••• · · · · . . . . . ..... • • (8) Interest on consolidated debt ۲.1 45,91 45,31 45,31 44,68 . . ÷ • (<u>]</u> Ne -۰r (9) Interest on loans to Presidency Corporations excluding those included in the consolidated debt 24,69 21,36 21,36 17,87 .: "Food Production (10) Interest on loans taken in connection with '11 • • 11 7 drive " - -•• • • E-Interest on Unfunded Debt. f (11) Special Loans Endowmets for Charitable and Educational Institutions 8284 80 ••• 79 (12) State Provident Funds 19,05 20,5920,74 21,81 C-Interest on other Obligations. (13) Interest on Charitable and other Funds 7  $\mathbf{2}$ 31 . 2, (14) Miscellaneous • • • • . . . . . . . . . . . . . . Tetal-A, B and C 1,23,08 1,21,61 1,41,27 1,42,42 • • D-Transfers. Deduct— (15) Interest transferred to Commercial Departments-17, Interest on works for which capital accounts are kept -42,64 ---46,65 -46,99 54,11 (ii) Commercial undertakings-Dapuri Workshop --11 -12-12 ---12 (16) Interest transferred to "10, Forest" —33 -----33 -----33 (17) Interest transferred to "85-A, Capital Outlay on Provincial Schemes of State Trading" -- 2,54 5,58 -23,37 (18) Interest portion of equated payments on account of commuted value of pensions -2,52 ----2,35 •• • • •• -2,38-2,31 Total-D - 48,14 - 43,87 • -65,73 -80,24

Net Total

. .

74,94

77,74

75,54

100. Interest received by the Local Government on advances and loans made through the Provincial Loans and Advances Accounts (to agriculturists, local bodies, Presidency Corporations, etc.), is credited to "XX-Interest". ------

101: (1) Interest on loans to Presidency Corporations .- The decrease in the next year's budget estimate "is due to repayment of capital during the current year.

(2) Interest on other loans and advances by the Provincial Government.-The current year's revised estimate and next year's budget estimate are based on the progress of actuals and the estimates of Departmental officers.

(4) Interest realised on investment of Provincial balances .- The increase in the current year's revised estimate and next year's budget estimate, is due to receipts of interest on securities accrued to State of Bombay, consequent upon merger of Baroda, Kolhapur, Janjira and other Deccan and Gujarat States. These interest receipts are expected to be about Rs. 10 lakhs during the current financial year and Rs. 15 lakhs during the next financial year. These increases are partly counterbalanced by smaller investments in Treasury Bills by the State of Bombay.

Expenditure. • • • • 61.10

The following charges are debited to the head "22, Interest on debt and other obligations ":---102. (a) Interest and discount on permanent loans, treasury bills and other floating loans, expenditure . U. connected with the management of debt, the issue of new loans and other miscellaneous charges.

(b) Interest payment to the Central Government on advances taken from them.

(c) Interest on endowments for charitable and educational institutions and on the balance in the  $\mathbf{r}^{\pm}$  : Provident Funds.

(d) Interest payable on other miscellaneous items. Credit is given to this head under the heads :-

(a) Deduct.-Interest transferred to Commercial Departments-

(i) Interest on irrigation works, transferred to the head "17, Interest on works for which capital accounts are kept ".

(ii) Interest on commercial undertakings (Dapuri Workshops).

(b) Deduct.-Interest transferred to "10, Forests" on account of capital outlay on forests. (c) Deduct.-Interest transferred to "85-A, Capital Outlay on Provincial Schemes of State Trading ".

(d) Deduct.-Interest portion of equated payments out of revenue provided, under 2.6 "55-Superannuation Allowances, etc.," in respect of the commuted value of pensions.

103. (1) Interest on permanent Loans. - The increase in the current year's revised estimate and "the "next year's budget estimate is mainly due to the provision of some of the arrears of interest payable to the public, but not drawn by them till the close of the year, 1948-49 and due to the provision of interest on the Bombay Provincial Development Loan; 1962, floated during 1949-50.

(3) Discount on loans.-The provision in the current year revised estimate is in connection with the discount paid on the Bombay Provincial Development Ioan, 1962.

(4) Interest on other floating loans. The provision is made for interest payable to Reserve Bank of India on ways and means advances. (6) Expenditure in connection with the issue of new loan. - The provision in the current year's.

revised estimate is in respect of the incidental expenditure incurred in connection with the issue of Bombay Provincial Development loan, 1962.

(8) Interest on the consolidated debt.- The consolidated debt is repayable to the Government of India in equated half-yearly instalments including principal and interest over 45 years on 31st July and 31st January of each year from 1937. The decrease in the next year's budget estimate is due to

۰. repayment of principal during the current, year. there are have a at Strate ¢.3

(9) Interest on loans to Presidency Corporations excluding those included in the consolidated debt. ٠ : The decrease in next year's budget estimate is due to repayment of principal during the current year. (10) Interest on loans taken in connection with "Food Production Drive "-The amounts provided 2.50 1 3 for in the current year's revised estimate is for payment of interest on loans taken from the

Government of India in connection with Food Production Drive T. The loans are being repaid during the current financial year and hence no provision is made for the next year. (12) State Provident Funds - The expenditure under this head is on account of the liabilities

- vassumed by the Government of Bombay at a result of the decentralisation of balances on the , introduction of provincial autonomy and forst and for story regilt in the story of the

7 1 m. (14) Miscellaneous - The current year's revised estimate includes interest payable to Mr. M. G. Desai being the interest on R3. 1,00,000 donated by him for Cama and Albless Hospitals, for construction of Administrative Blocks. The interest is to be paid to Mr. Desai till the construction

(15) Deduct-Interest transferred to Commercial Departments:-(1) "177 Interest on works for which capital accounts are kept "..., The figures are explained in paragraph 91 under the

(16) Deduct—Interest transferred to "10-Forests" – A corresponding debit appears under the head "10, Forest".

1 11 (17) Deduct Interest transferred to "85-A"; Capital Outlay on Provincial Schemes of State Trading "-The amounts deducted are for interest on the Capital Outlay advanced for the various schemes included under the head "85-A". The decrease in the current year's revised estimate is on

account of larger advances granted to Civil Supplies Schemes. It is anticipated that larger advance will also be granted aduring 1950-51. The provide state of the state o (18) Deduct-Interest portion of equated payments on account of commuted value of pensions .--See paragraph 374 under "83, Payments of commuted value of pensions".

мо-т Вк Н 2003-Sa

80,16

14.0

### 23, Appropriation for Reduction or Avoidance of Debt.

- 71					
-D	vsc	лит	'sen	w	us.
	-				

Page 147, Sivil Budget Estimate.			Accounts, 1943-49.	Budget Estimate, 1949–50.	Revised Estimate, 1949–50.	Budget Estimate, 1950–51.
	c û		 .			
	c A.—Sinking Funds—	 {	l			
	(a) 3 per cent. Bombay Government Loan, 1955	••	19,65	6,14	6,14	• • • •
	(b) 3 per cont. Bombay Government Loan, 1956		19,41	6,55	6,55	••••
	(c) 3 per cent. Bombay Government Loan, 1958	••	16,87	7,35	7,35	• • • •
	(d) 3 per cent. Bombay Provincial Development Loan, 1962	••-	••••	••••		29,43
	Depreciation Charges-					
	(w) 3 per cent. Bombay Government Loan, 1955 -		5,31	5,31	5,31	5,31
	(x) 3 per cent. Bombay Government Loan, 1956		5,25	5,25	5,25	5,28
	(y) 3 per cent. Bombay Government Loan, 1958		5,16	5,16	5,16	5,16
	(z) 3 per cent. Bombay Provincial Development Loan, 1962		••	••••		9,00
	B.—Other Appropriations—			1		
	(i) Repayment of the consolidated debt	••	13,15	13,75	13,75	14,3
	(ii) Contribution to the Debt Redemption and Avoidance Fund	••	2,00,00		••••	
	CTransfers-Deduct-					
	(i) Repayment by the Bombay Municipal Corporation of los included in the consolidated debt	ans	6,00	6,21	6,21	6,4
	(ii) Principal portion of equated instalment for repayment of t commuted value of pensions	the	3,45	2,07	2,07	9
	(iii) Repayment made from the recoveries arising from the operation of the Provincial Loans and Advance Account	оп9 • •	—1,69	_1,77	1,77	1,8
	Total, Charged	•••	2,73,66	39,46	39,46	59,3

104 Sinking Funds.—Under this minor head are recorded the amounts appropriated from revenue for maintaining a Sinking Fund and a Depreciation Fund, in respect of the loans floated by the State Government-

(a) 3 per cent. Bombay Government Loan, 1955.—The annual contribution (5,31) to the Depreciation Fund is provided at 12 per cent. of the total nominal amount (3,54,23) of the loan. The fund is to be used, if necessary, for purchasing securities of the loan for cancellation.

It has been decided that the minimum contribution to the Sinking Fund in any one year should be such that together with the amount put in the Depreciation Fund, it should suffice to liquidate the loan in 20 years. The maximum contribution to the Sinking Fund should be related to amortisation of the loan on 13 years' basis. Provision was made for the contribution to the Sinking Fund of the maximum amount, viz. 19,65 till the year 1948-49. An amount which together with the accumulation in the Sinking Fund till 1948-49 would be adequate to redeem the loan on maturity had been contributed to the Debt Redemption and Avoidance Fund. In view of this it had been decided not to make any further contribution to the Sinking Fund from 1950-51.

(b) 3 per cent. Bombay Government Loan, 1956.—Provision for the Depreciation Fund contribution (5,25) is made at  $1\frac{1}{2}$  per cent. of the total nominal amount (3,50,00) of the loan, and the Fund is to be used, if necessary, for purchasing securities of the loan for cancellation.

The decision regarding contribution to the Sinking Fund referred to above applies to this loan also, for the same reason.

(c) 3 per cent. Bombay Government Loan, 1958.—Provision for the Depreciation Fund contribution (5,16) is made at 11 per cent. of the total nominal amount (3,44,00) of the loan and the Fund is to be used, if necessary, for purchasing securities of the loan for cancellation.

The decision regarding contribution to the Sinking Fund referred to above applies to this loan also, for the same reason.

(d) 3 per cent. Bombay Provincial Development Loan, 1962.—The annual contribution (9,00) to the Depreciation Fund is provided at 1½ per cent. of the total nominal amount (6,00,15) of loan. The fund is to be used, if necessary, for purchasing securities of this loan for cancellation.

It has been decided that the maximum contribution to the Sinking Fund in any one year should be such that together with the amount put in the Depreciation Fund, it should suffice to liquidate the loan in 13 years. Provision for contribution to Sinking Fund in the year 1950-51 is made on these basis.

105. Other Appropriations.—Under this minor head are recorded the amounts appropriated from revenue for reduction or Avoidance of debt other than specific appropriations for regularly constituted. Sinking Funds :—

(i) The consolidated debt referred to in paragraph 103 (8) under the head "22" is replivable by equated half-yearly instalments including principal and interest over 45 years commencing from 1937. The principal portion of the instalments is debitable to the head "23". The increase in next year's budget estimate is due to decreasing amount of interest included in successive equated instalments on account of progressive reduction of the principal outstanding.

(ii) With effect from the year 1944-45, a fund called the "Debt Redemption and Avoidance Fund" has been created with a view to accelerate the rate of amortisation of the three public loans of this Government and to provide for repayment in 1960 of the whole, or as large a part as practicable, of the balance of the consolidated debt then outstanding. It was decided to make contributions to the Fund from revenue at the rate of Rs. two crores per annum for five consecutive years. The last contribution was made in the year 1948-49. The Fund may, in certain circumstances, be utilised for the avoidance of new debt. The contributions to the Fund are suitably invested.

106. Transfers.—Deduct.--The consolidated debt mentioned above includes three long-dated loans of the Bombay Municipal Corporation, loans utilised to finance the expenditure under "83, Payments of Commuted Value of Pensions" and loans utilised to finance the Provincial loans and Advance Account. The reasons for showing repayments in respect of these loans as deduct entries under the head "23" are explained below :—

(i) The repayment made by the Bombay Municipal Corporation in respect of its long-dated loans is credited in the first instance to the head "Loans and Advances by Provincial Government" (receipt side) in the debt section, but in order to utilise it towards the repayment of the consolidated debt which is provided in gross under the minor head "B—Other Appropriations", a corresponding credit is given to this head by a deduct entry.

(ii) Part of the loans included in the consolidated debt has been utilised for expenditure under "83—Payments of commuted Value of Pensions." The expenditure debited to "83", is being written back to revenue by equated instalments including principal and interest over a period of 15 years by debit to "55" and by credit of the principal portion to the capital head "83" and of the interest portion to "22."

(*iii*) The consolidated debt includes the loans taken to finance the Provincial Loans and Advance Account. With effect from 1940-41 it has been decided to utilise towards repayment of the consolidated debt, recoveries arising from the operations of the Provincial Loans and Advance Account to the extent necessary to repay the principal portion of the outstanding Provincial Loans and Advance Account debt on 1st April 1937 over a period of 45 years, with interest at 41 per cent.

### 25, General Administration.

### Expenditure.

				Accounts, 1948–49.	Budget Estimate, 1919-50.	Revised Estimate, 1949-50.	Budget Estimat 1950–51
<u> </u>	- <u></u>						<u> </u>
0 AHeads of Provinces.							
Salary of the Governor				66	66	63	
Secretarial staff of the Governor	••		• •	78	81	76	
Staff and Household of the Governor	••	••		2,79	2,42	2,48 -	2,
Sumptuary allowance of the Governor	••			15	20	18	~-,
Expenditure from Contract Allowance		• •		1,22	1,13	1,24	1,:
Tour Expenses	••			60	69	61	<b>1</b> ,.
Ministers	••	••	••]	5,66	4,89	7,19	6,3
	Fotal, Heads			11,86	10,80	13,09	12,6
B—Legislative Bodies.			ĺ		·		
Provincial Legislative Assembly	•• (	••		5,29	5,77	6,97	7,4
Provincial Legislative Council	••	••	•••	66	71	99	1,0
Elections for Legislatures	••			8,55	20,04	53	25,0
	Total, Legisl	ative Bodie	s	14,50	26,52	8,49	33,4
C. Secondariat and Handaugutan Ed. 17	.1		-				
C—Secretariat and Headquarters Establi Civil Secretariat				<i>c</i> o 10	<b>20.00</b>		- / -
Public Service Commission	••	**	••	63,19	62,02	77,83	74,8
Board of Revenue, etc.—Bombay Revenue	•• R_:1	••	••	1,68	1,66	1,91	2,1
Settlement Commissioner and Director of La		••	•••	24	25	25	2
Local Fund Audit Establishment	na records		•••	67	61	75	6
	••	••	••	2,76	2,79	4,10	3,9
Total, Secretariat and Head	quarters Esta	blishments	• •	68,54	67,33	84,84	81,8
D—Commissioners.							
Commissioners	••	••	••	5,64	4,81	5,61	5,5
E—District Establishment.							
District Administration	••	••	• •	1,74,04	1,31,74	2,53,94	2,54,1
G—Miscellaneous.							
Discretionary grants by Heads of Provinces	••			25	25	25	2
Miscellaneous	••	••		37	70	6	2
Expenditure for Rural Reconstruction grant	s	••	• •	8,32	5,97	7,00	- 8,8
Post-War Reconstruction and Development	Programme	~**		1,96	2,98	2,93	2,0
	Total, N	liscellaneou	в	10,90	9,90	10,29	11,4
H—Charges in England.			-				
High Commissioner for India		••		4,60	2,44	3,04	1,7:
Savings on account of percentage cut on tra permanent travelling allowance an and contingencies	d convoya	vance (other	tha anc				
Savings on account of percentage cut on			(Pa)	••••	••••		5,2
and dearness allowance)	• •		•	••••	••••		<b>—22</b> ,6
		Grand Tota	u	2,90,08	2,53,54	3,79,30	3,72,8
		Charg	ed	9,92	9,45	9,91	} 11,1
		Voted		2,80,16	2,44,09	3,69,39	3,61,7

### 63

### Expenditure.

107. Salary of the Governor.-- The decrease in the current year's revised estimate is due to voluntary surrender of 15 per cent. of the pay by His Excellency from November 1949. Pending receipt of further intimation the next year's budget estimate has been framed without taking this cut into account.

108. Secretarial staff of the Governor.— The decrease in the current year's revised estimate is mainly due to the non-utilization of the provision for leave salary.

109. Staff and Household of the Governor.— The increase in the current year's revised estimate is due to the debit in the current year's account under "Bodyguard Establishment" for some claim for the year 1947-48 which was under investigation. The increase in the next year's budget estimate as compared with the current year's revised estimate is due to the provision having been made for maximum grants admissible under the Governor's Allowances and Privileges Order 1950.

110. Expenditure from Contract Allowance.— The increases in the current year's revised and the next year's budget estimates are within the sanctioned maximum grant and take into account enhanced rates of dearness allowance.

111. Tour Expenses.— The decrease in the current year's revised and next year's budget estimates is due to the two Railway saloons being returned to the Railways resulting in saving in maintenance charges.

112. Ministers.— The increase in the current year's revised estimate is mainly due to the creation of two additional posts of Ministers and their personal staff, two additional Parliamentary Secretaries and their personal staff, extensive touring by the Honourable Ministers, enhanced rates of dearness and travelling allowances and provision for new cars for the Honourable Ministers.

The decrease in the next year's budget estimates as compared with the current year's revised estimate is due to the absence of provision for cars for the Honourable Ministers.

113. Provincial Legislative Assembly.— The increase in the current year's revised and the next year's budget estimates is mainly due to nomination of additional members from merged states and for postage stamps utilised by them.

114. Provincial Legislative Council.- The reasons given under "Provincial Legislative Assembly" applies in this case also.

115. Elections for Legislatures.— The decrease in the current year's revised estimate is due to the fact that the Government of India has agreed to pay to this Government the expenditure incurred on account of preparation for general elections. The increase in the next year's budget estimate is due to provision made for the general election.

116. Civil Secretariat.—The increase in the current year's revised estimate is due to additional establishment, enhanced rates of dearness allowance, and traveling allowance, increased expenditure on service postage stamps and telegrams due to heavy correspondence and to purchase of National flags for distribution in the Province for Independence Day Celebrations. The decrease in the next year's budget estimates as compared with the current year's revised is due to the absence of provision for purchase of National flags.

117. Public Service Commission.- The increase in the current year's revised and the next year's budget estimates is due to the appointment of Additional Member for the Commission, additional staff and enhanced rates of dearness and travelling allowances.

118. Settlement Commissioner and Director of Land Records.—The increase in the current year's revised estimate is due to extensive touring.

119. Local Fund Audit Establishment.—The increase in the current year's revised and the next year's budget estimate is due to the recovery of average cost of pay and dearness allowance at the revised rates and due to entertainment of additional staff.

120. Commissioners.—The increase in the current year's revised and the next year's budget estimates is due to additional staff and increased rates of dearness and travelling allowances.

121. District Administration.—The increase in the current year's revised and the next year's budget estimates is due to the merger of States and enhanced rates of dearness and travelling allowances.

122. Miscellaneous.—The decrease in the current year's revised estimate is due to less number of  $\xi$ . A. S. candidates allotted to this province than anticipated. The provision for the next year is tor 5 candidates.

123. Expenditure from Rural Reconstruction Grants.—The increase in the current years estimate is due to the merger of States and enhanced rates of dearness allowance and travelling allowance. The increase in the next year's budget estimate compared with the current year's revised is due to the full year's provision made for the staff for merged State areas, and increased provision under contingencies.

124. Post-War Reconstruction and Development Programme.—Vide explanation given in the Detailed Estimates and Explanatory Memorandum of the Post-War Reconstruction and Development Programme for the year, 1950-51.

125. Charges in England.—The increase in the current year's revised estimate is due to more officers going on leave to the United Kingdom.

The decrease in the next year's budget estimate as compared with the current year's revised estimate is due to lesser number of officers going on leave to the United Kingdom.

# XXI and 27, Administration of Justice.

.

Revenue.

			Revenue	•					•
<u> </u>					<b></b>	·	· · · · · · · · · · · · · · · · · · ·		
22 • • • • • • • • • • • • • • • • • • •		,			Accounts, 1948-49	Budgot Estimato, 1949-50	Roviséd Estimate, 1949–50	Rudgot Estimato, 1950-51	Pago 38, Civil Budget Estimatos,
								0	a
Sale proceeds of unclaimed and es	choated pro	operty			2,93	£2,00	3,26	3,60	
Court fees realised in cash	••	••	••		89	1,00	75	1,25	
General fees, fines and forfeitures	•	••	• •	• •	61,78	. 52,10	64,00	09,84	
Pleadership and Mukhtearship Ex	amination	fces	••		n	10	10	11	
Receipts of the Official Assignee	••	۰.		  • •	60	50	61	60	
Miscellaneous fees and fines	••	••	••		7,43	7,00	9,00	8,87	
Miscellaneous	••	••	••		2,06	1,10	1,07	1,50	
Recoveries of overpayments		••			1,42	11	20	25	
Collection of payments for services	rendered	,	••		27	25	25	30	
Receipts in England			••		••••	· · · · ·			
				ļ					
			Total			64,16	79,24	85,72	
			•	<i>'</i>			· · · · · · · · · · · · · · · · · · ·		
Deduct-Refunds	••	••	•	• •	2,41	1,60	2,24	1,78	
·			Total		75,08	62,56	77,00	83,94	

Expenditure,

•

•			Expend ·	иште,		· -			
	, ,		· · ·		Accounts, 1948–49	Budget Estimato, 1949-50	Revised Estimato, 1949-50	Budget Estimato, 1950-51	Pages 207-226, Civil Budget Estimates.
A-High Court			· · ·		17,95	17,43	18,50	19,08	•
B-Law Officers	,				6,06	4,84	6,25	6,47	
C-Administrator General and Off	ficial Trustee	·	•••	••	80	76	92	91	
DSheriff and Reporter, Bombay		••	••	• •	. 77	72	. 79	82	
E—Official Assignee	••	••	••	•••	1,36	1,45	1,41	1,55	
F-Coroner's Court		••		• -	22	21	22	29	
G-Presidency Magistrates' Court	s	•••	••	·	8,26	7,53	8,25	8,38	
H-Civil and Sessions Courts		••	••	•••	72,15	65,54	85,00	1,05,52	
1-Courts of Small Causes	••	••	• •	• •	6,25	5,86	6,72	6,78	
J-Criminal Courts		•••	••		26,18	22,61	30,00	31,19	
K-Pleadership and Mukhtearship	Examinatio	on charges	••	·	2	2	2	. 2 .	
L-Charges in England	••	•	••		45	12	67	61	
M-Post-War Reconstruction and	Developme	t Program	me .	••		12,75	10,00	15,83	
Savings on account of percentage , than permanent travelling allow contingencies	cut on trav	velling expe onveyance	allowance	(otber e) and				- <b>1,85</b>	
Savings on account of percentage and dearness allowance)	cuts on es	tablishment	charges	(pay	••••		••••		
0		Total		•	1,40,47	1,39,84	1,68,75	1,84,18	
Charged			· •	••	20,35	19,87	21,09	22,18	
Voted	* *		••	••,	1,20,12	1,19,97	1,47,66	1,62,00	

- MO-11 Bit H 2003-9

#### 66

#### Revenue.

126. The increase in the revised estimate for the current year and the budget estimate for the next year is mainly under "General fees, fines and forfeiture", "Sale proceeds of unclaimed and escheated property" and "Miscellaneous fees and fines". The increase under the first minor head is due to larger receipts from Magisterial fines in profiteering cases and establishment of additional magisterial courts. The increase under the second minor head is due to establishment of additional civil and criminal courts and the increase under the third minor head is mainly due to larger cash receipts of the record rooms.

### Expenditure.

¢

127. A—High Court.—The increase in the current year's revised and the next year's budget estimate is mainly on account of (i) the additional staff sanctioned for Registrar's Office, (ii) revision of the rates of dearness and house rent allowance and (iii) increased expenditure under "Contingencies" due to high cost of stationery articles and railway charges.

128. B.- Law Officers.- The increase in the revised estimate for the current year and the budget estimate for the next year is mainly due to increase in the number of civil and criminal cases in mofussil Courts due to the merger of States, heavy fees paid to counsels engaged for conducting important cases, and provision for Law Officers and establishment under them for the new districts.

129. C.—Administrator General and Official Trustee.—The increase in the current year's revised and the next year's budget estimate is mainly on account of the revision of the rates of dearness allowance and additional establishment sanctioned.

130. F.—Coroner's Court.—The increase in the next year's budget estimate is mainly due to the revision of the payscale of the post of Uoroner.

131. G.—Presidency Magistrates' Courts.—The increase in the revised estimate is mainly due to (i) establishment of two additional Courts of Presidency Magistrates (ii) revised rates of dearness allowance and house rent allowance and (iii) increase in expenditure incurred on payment of road and diet money paid to witnesses.

The increase in the next year's budget estimate over the current year's revised is on account of establishment of a Presidency Magistrates' Court at Bombay Central for trying Railway Cases.

132. H.-Civil and Sessions Courts.-The increase in the revised estimate is mainly due to (i) establishment of additional Courts of District and Sessions Judges and Civil Judges in the newly created districts, (ii) bifurcation of the judicial Districts of Thana, and Broach and Panch Mahals, and (iii) revised rates of dearness allowance.

The next year's budget estimate includes full year's provision for staff in the merged areas.

133. I.—Courts of Small Causes.—The increase in the revised estimate is due to (i) the provision for continuance of 2 temporary Courts with requisite staff at the Court of Small Causes at Bombay (ii) creation of one additional Court at Bombay and (iii) revised rates of dearness allowance.

The next year's budget estimate includes provision for the Small Causes Court at Baroda.

134. J.—Criminal Courts.—The increase in the revised estimate is due to the revised rates of dearness allowance and increase in expenditure on payment of "Road and Diet money to witnesses."

The next year's estimate provides full year's provision for the newly created Courts of Resident Magistrates in merged areas.

135. L.—Charges in England.—The increase in the revised estimate is due to the fact that more officers than originally expected went on leave to the United Kingdom and provision for their leave salaries etc. had to be made subsequently.

The next year's estimate is based on the latest report received from the High Commissioner.

136. M.—Post-War Reconstruction and Development Programme.— See explanation in the "Detailed Estimates and Explanatory Memorandum of the Post-War Reconstruction and Development Programme for the year 1950-51.

### XXII and 28, Jails and Convict Settlements.

4

### Revenue.

	<u>. u</u>	<u></u>		Accounts, 1948-49.	Rudget Estimate, 1949–50.	Revised Estimate, 1949-50.	Budget Estimate, 1950–51,	Page 39, Civil Budge Estimates,
,				Rs.		Rs.		-
jails	••		•••	1,51	1,73	1,26	1,30	
Jail Manufactures	••	••	• • ]	5,12	7,74	11,21	15,15	
Recoveries of overpayments	••	••	••	8	I	12	5	
Collection of payment for services rendered	••	••	••	1	3	6	1	
	<u> </u>	Total	•	6,72	9,51	12,65	16,67	
	Dee	luct—Refunds	• •	-1	- 1	-1	1	
		Total	•••	6,71	9,50	12,64	16,56	

Expenditure,
--------------

					<u> </u>	<b>ð</b>				
			-			Accounts, 1948–49	Budget Estimate, 1949–50.	Revised Estimate, 1949–50.	Budget Estimato, 1950-51.	Pages 2: 239, Civil Budg Estimates,
						Rs.	Rs.	Rs.	Rs.	-
Jails	••	••	••	••		67,99	45,55	80,70	65,92	
Jail Manufactures	••	••	••	••	•••	4,19	ā <b>,00</b>	13,69	7,00	
Works	••	••		••		••••				
Charges in England	••		••	••		11		7		
Savings on account of than permanont tra- contingencies	percenta velling all	ge cut on lowance and 	travelling 1 conveyand 	allowance ce allowanc	(other e) and 				2,46	
Savings on account of dearness allowance)		e cut on est	abli <b>sh</b> ment	charges (pa	y and		••••		1,48	
				Tot		72,29	50,55		65,08	-

#### Revenue.

137. Jails.—The decrease in the current year's revised and the next year's budget estimates is due to discontinuance of convict labour supplied to railways.

138. Jail Manufactures.—The increase in the current year's revised and the next year's budget estimates is mainly due to sale proceeds of jail made articles by jails in merged States and increased orders received for chappals, and carpets etc., by some Central Jails.

#### Expenditure.

139. Jails.—The increase in the current year's revised estimate is mainly due to increased staff on account of the merger of States, introduction of Jail reforms, increased populations in jails, higher rates of foodstuffs and grant of dearness allowance at higher rates. The decrease in the next year's budget estimate as compared with the current year's revised estimate is mainly under "Dietary Charges" in Presidency, and District Jails and Other Jails and Lockups, estimate for which for next year has been reduced on the basis of actuals.

140. Jail Manufactures.—The increase in the current year's revised estimates is due to rise in prices of raw materials and larger requirements of clothing, dead stock articles, etc., on account of increased population in Jails. Most of this type of expenditure is of a non-recurring nature and is not expected to be provided for in next year.

мо-п Bk H 2003—9a

# XXIII and 29, Police.

Pages 40-41, Civil-Budget Estimates.       Accounts, 1948-49.       Budget Estimate, 1949-50.       Revise Estimate, Estimate, 1949-50.         Contribution for Railway Police         11,86       8,65       12,         Police supplied to public departments, private companies and persons       1       25         13,46       8,00       .13,         Cash receipts and recoveries on account of Presidency Police        1,63       1,30       2,         Fees, fines and forfeitures          12,25       2,00       3,         Collection of payments for services rendered           10,22       10,63       13,         Receipts in England	te Estimate 1950-51
•       11,86       8,65       12,         Police supplied to public departments, private companies and persons       1       25         Receipts and recoveries on account of Presidency Police       13,46       8,00       13,         Cash receipts under the Arms Act        1,63       1,30       2,         Fees, fines and forfeitures         3,11       2,15       3,         Recoveries of overpayments         12,25       2,00       3,         Collection of payments for services rendered         10,22       10,63       13,         Miscellaneous                Receipts in England	i0     12,00       i0     .70       i0     .12,00       i0     1,64       i0     3,00       i0     2,00       i2     70
Contribution for Railway Police11,868,6512,Police supplied to public departments, private companies and persons125125Receipts and recoveries on account of Presidency Police13,468,6013,Cash receipts under the Arms Act1,631,302,Fees, fines and forfeitures3,112,153,Recoveries of overpayments12,252,003,Collection of payments for services rendered10,2210,6313,Miscellaneous	i0     12,00       i0     .70       i0     .12,00       i0     1,64       i0     3,00       i0     2,00       i2     70
Police supplied to public departments, private companies and persons.126Receipts and recoveries on account of Presidency Police13,468,0013,46Cash receipts under the Arms Act1,631,302,4Fees, fines and forfeitures3,112,153,4Recoveries of overpayments12,252,003,4Collection of payments for services rendered10,2210,5313,4Receipts in England	i0     12,00       i0     .70       i0     .12,00       i0     1,64       i0     3,00       i0     2,00       i2     70
Police supplied to public departments, private companies and persons.126Receipts and recoveries on account of Presidency Police13,468,0013,46Cash receipts under the Arms Act1,631,302,4Fees, fines and forfeitures3,112,153,4Recoveries of overpayments12,252,003,4Collection of payments for services rendered10,2210,5313,4Miscellaneous	0     70       12,00       10     1,64       00     3,00       00     2,00       12     70
Receipts and recoveries on account of Presidency Police13,468,6013,46Cash receipts under the Arms Act1,631,302,4Fees, fines and forfeitures3,112,153,4Recoveries of overpayments12,252,003,4Collection of payments for services rendered10,2210,5313,4MiscellaneousReceipts in England	20     12,00       10     1,64       10     3,00       10     2,00       12     70
Cash receipts under the Arms Act1,631,302,4Fees, fines and forfeitures3,112,153,4Recoveries of overpayments12,252,003,4Collection of payments for services rendered10,2210,5313,4MiscellaneousReceipts in England	00 1,64 00 3,00 00 2,00 02 70
Fees, fines and forfeitures3,112,153,1Recoveries of overpayments12,252,003,1Collection of payments for services rendered89501,3Miscellaneous10,2210,5313,4Receipts in England	00 <b>3,00</b> 00 <b>2,00</b> 22 70
Recoveries of overpayments          12,25       2,00       3,         Collection of payments for services rendered          89       50       1,5         Miscellaneous          10,22       10,53       13,5         Receipts in England	00 2,00 22 70
Collection of payments for services rendered         89       50       1,5         Miscellaneous         10,22       10,53       13,5         Receipts in England	2 70
Miscollaneous	1
Receipts in England	0 15,50
	<b>7.8 4 8</b>
Total 53,43 33,38 48,4	.2 47,54
Deduct-Refunds64	0 · · · ·
Total 52,79 33,31 48,	2 47,20
nges 240- 76, ' c Accounts, Budget Revise ivil Budget 1948-49. 1949-50. 1949-5	e, Estimate
stimates.	
	7 1,80,96
Presidency Police 169 39 1 69 26 1 92 0	
Presidency Police	
Superintendence	5 6,61
Superintendence         5,18         5,03         6,6           District Executive Force           4,28,48         4,34,07         5,45,0	5 6,61 0 6,50,64
Superintendence        5,18       5,03       6,6         District Executive Force         4,28,48       4,34,07       5,45,0         Police Training School         4,38       4,30       5,6	5 6,61 0 6,50,64 5 6,70
Superintendence         5,18       5,03       6,6         District Executive Force          4,28,48       4,34,07       5,45,0         Police Training School          4,38       4,30       5,6         Special Police           3       4	5         6,61           0         6,50,64           5         6,70           4         100014
Superintendence        5,18       5,03       6,6         District Executive Force         4,28,48       4,34,07       5,45,6         Police Training School          4,38       4,30       5,65         Special Police           3       4         Railway Police	5 6,61 0 6,50,64 5 6,70 4 9 14 7 - 34,30
Superintendence        5,18       5,03       6,6         District Executive Force         4,28,48       4,34,07       5,45,0         Police Training School         4,38       4,30       5,6         Special Police          3       4	5 6,61 0 6,50,64 5 6,70 4 7- 84,30
Superintendence        5,18       5,03       6,6         District Executive Force         4,28,48       4,34,07       5,45,6         Police Training School          4,38       4,30       5,65         Special Police           3       4         Railway Police	5 6,61 0 6,50,64 5 2,6,70 4 2,6,70 4 34,30 4 46,77 5 19,77
Superintendence        5,18       5,03       6,6         District Executive Force        4,28,48       4,34,07       5,45,0         Police Training School         4,38       4,30       5,65         Special Police          4,38       4,30       5,65         Railway Police           3       4         Criminal Investigation Department.           23,29       18,85       16,1	5     6,61       0     6,50,64       5     2
Superintendence	5     6,61       0     6,50,64       5     26,70       4     26,70       4     46,77       5     19,77       6     26,77
Superintendence	5     6,61       0     6,50,64       5     26,70       4     26,70       4     46,77       5     19,77       5     19,77
Superintendence5,185,036,8District Executive Force4,28,484,34,075,45,0Police Training School4,384,305,6Special Police4,384,305,6Railway Police34Railway Police41,2743,4842,5Home Guards23,2918,8516,1Works3,80991,7Savings on account of percentage out in travelling expenditure (other than pormanent travelling allowance) and contingencies	5     6,61       0     6,50,64       5
Superintendence5,185,036,6District Executive Force4,28,484,34,075,45,0Police Training School4,384,305,6Special Police4,384,305,6Special Police4,384,305,6Criminal Investigation Department27,6326,1431,6Home Guards23,2918,8516,1WorksSavings on account of percentage cut in travelling expenditure (other than permanent travelling allowance) and contingenciesSavings on account of percentage cuts on establishment charges (pay and dearness allowance)	5 6,61 0 6,50,64 5
Superintendence5,185,036,6District Executive Force4,28,484,34,075,45,6Police Training School4,384,305,6Special Police4,384,305,6Special Police34Railway Police27,6326,1431,5Criminal Investigation Department41,2743,4842,5Home Guards23,2918,8516,1WorksSavings on account of percentage cut in travelling expenditure (other than permanent travelling allowance) and contingenciesSavings on account of percentage cuts on establishment charges (pay	5 6,61 0 6,50,64 5 2

Total .. 7,04,29 7,02,16

8,33,33

277 IF-115

8,80,52

141. Contribution for Railway Police .- The increase in the current year's revised estimate is on account of the enhanced rates of dearness allowance.

142. Police supplied to Public Departments, Private companies and persons. - The increase in the current year's revised estimate and the next year's budget estimate is due to the supply of police parties in. the new districts of Baroda, Mehsana, Amreli, Sangli and Kolhapur.

143. Receipts and recoveries on account of Presidency Police. - The estimates under this head arcs of a fluctuating nature and have been framed on the basis of progress of current and past actuals.

144. Cash receipts under the Arms Act .- The increase in the revised estimate for the current year is due to the addition of seven more districts created out of the merged states and the issue of more arms licences.

145. Fees, Fines and Forfeitures .- The increase in the current year's revised and next year's budget estimate is due to the enhanced rate of license fee under the Public Conveyance Act.

146. Recoveries of overpayments .- The current year's revised estimate is based on the current actuals. ------ ---····· · • · ·

147. Collection of payments for services rendered .- The increase in the current year's revised estimate is mainly due to the imposition of additional police in certain villages in Belgaum and South Satara Districts.

148. Miscellaneous. The current year's revised estimate and next year's budget estimate include recoveries on account of messing charges at the Police messes and canteens. The increase in the estimate. is due to the opening of additional messes and canteens. 

#### Expenditure.

يداريني مارينيتيم مسارك والمراجع

in march to the most of the 149. Presidency Police.- The increase in the revised estimate is mainly due to revised rates of dearness allowance and travelling allowance, purchase of vehicles, traffic boards and "increased expenditure on other items of contingencies.

150. Superintendence. – The increase in the revised estimate is mainly due to creation of additional posts of officers and clerks, enhanced rates of dearness and travelling allowances, purchase of furniture and payment of arrears of telephone charges and heavy commission charges to the Railway Administrations on railway warrants issued to the men.

1511 District Executive Force.- The increase in the revised estimate is mainly due to :- 101

(i) additional staff sanctioned for new districts created outs of merged states, (ii) extension of wireless and motor transport sections to the new districts,

(iii) opening of recruits' messes at Banaskantha, Sabarkantha and Kolhapur districts, Luce

(iv) revised rates of dearness allowance and travelling allowance, and dealed a sub-access

(v) increased expenditure under contingencies.

The increase in the next year's budget estimate is mainly due to inclusion of the full provision on account of the merged states for the whole year.

152. Police training school.- The increases in the revised estimate and the next year's budget are mainly due to expansion of training classes and training of Bombay City candidates at the Police Training School at Nasik owing to the abolition of the Naigaum Police Training School and additional expenditure on students' messes, clothing charges, arms and ammunition etc.

153. Railway Police .- The increase in the revised estimate is due to :--

(\*) absorption of the regional and states Police Forces,

(12) additional establishment sanctioned on the two railways,

(222) revised rates of dearness allowance, travelling allowance and permanent travelling allowance,

(w) supply of cooked food to the police patrolling the night trains,

(v) payment of arrears of conservancy charges to the Railway Administrations and

(v) increased expenditure under other items of contingencies.

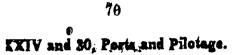
The increase in the next year's budget estimate is mainly due to the additional staff sanctioned during the course of current year in connection with Food Control and ticketless travel and for augmenting the strength of certain police stations on the railways on account of displaced persons.

154. Criminal Investigation Department .- The increase in the next year's budget estimate is mainly due to the sanction of additional temporary establishment in Bombay City and mofussil.

155. Home Guards .- The decrease in the revised estimate is due to less expenditure on conveyance allowance sanctioned for Home Guards for parades and less expenditure on clothing charges. The increase in the next year's budget estimate is mainly due to formation of new Home Guards units in the newly constituted districts.

156. Works .- The revised estimate is on account of cost of construction of garages for C. I. D. and repairs to the buildings requisioned for the C. I. D.

157. Charges in England .- The increase in the revised estimate is mainly due to more officers going on leave to the United Kingdom. The decrease in the next year's budget estimate is due to a smaller number of officers intending to go on leave to the United Kingdom.



Revenue.

Page 41, Civil Budget Estimates.	•		Accounts, 1948-49.	Budget Estimato, 1949-50,	Revised Estimate, 1949-50.	Budget Estimate, 1950-514
	Ports Este blishmouts — Charges for the survey of Steam Vessels		ō	5	ā	ä
	Total	•••	5	ä	ä	

Expenditure.

Page 276, Civil Budget Etimates.		Accounts, 1948-49.	Budget Estimate, 1949-50.	Revised Estimate, 1949-50.	Budget Estimate, 1950–51.
	o Porte Establishment—				<u>,</u>
	Charges for the survey of Steam Verpoin.	<b>5</b> .	ā	б	ē
	Total	5	5	ð	õ

158. The receipts and the cost of establishment in connection with the Survey of inland vessels are treated as pertaining to State while those for ocean-going vessels are treated as pertaining to the Union. Accordingly, expenditure in connection with Ship Survey Department, Bombay, is treated as partly Union and partly State, the proportion being 93 per cent. Union and 7 per cent State. The estimates accordingly represent 7 per cent. of the cost of the Ship Survey Department of the Indian Union. .

.

# XXV-A and 33-A, Bings District.

## Revenue.

	****			: ; ;	<sup>Accounts,</sup> 1948–49.	Budget Betimate, 1949-50.	Revisod Betimate, 1949-50,	Budget Estimate, 1950-51.	Page 42, Civil Budget Estimates.
<ol> <li>(1) Dangs Receipts</li> <li>(2) Transfer from the Daugs Reserv</li> </ol>	• Fund	•••	•••	••	18,38 	18,69 3,86	> 23,20 7,80	24,49 3,01	•
			Potai	··	18,33	<u> 1일,46</u>	30,00	28,10	-

# Details of Revenue.

			<u> </u>	;	'Accounts, 1948-49.	Budget Estimate, 1949-30,	Revised Estimate, 1949-50.	Budget Estimaet, 1950–71.
Forest		••	••	••	15,02	17,90	20,00	24,04
Land Revenue	••		• •	••'	16	16	30	17
Other Items	••	••	••	••]	3,14	1,44	3 <b>,0</b> 9	32

# Expenditure.

· · · · · · · · · · · · · · · · · · ·				Accounts, 1948-49.	Budget Estimate, 1949–50.	Rovised Estimate, 1949–50.	Budget Estimate, 1950-51.	Pages 277- 288, Civil Budget Estimates.
<ol> <li>Dangs Expenditure</li> <li>Transfer to the Dangs District Reserve Fun</li> </ol>	 d		•••	11,18	22,46	30,5 <b>0</b> 	28,82	
(3) Lump deductions for probable savings	••		•••	••••	••••	••••	72	
		Total .	•••	11,18	22,46	30,50	28,10	

----

---

- ----

\_

,

# Details of Expenditure.

					Accounts, 1948–49.	Budget Estimato, 1949-50.	Revised Estimate, 1948-49.	Budget Estimate, 1950-51.
A-Excise	••		••	٠.	68	58	91	49
B-Forests	• •		••	• •	5,79	3,90	14,78	9,09
C-Capital Outlay on Forests	••		••	• •	1		40	••••
D-General Administration	••		••	• •	1,20	1,22	2,50	1,22
E-Police	••		••	• •	28	41	64	77
F-Education		• •	••	• •	20	40	98	44
G-Medical			••		64	79	-79	1,80
H-Public Health	••		••	• •	38	55	<b>55</b>	73
I-Agriculture and Veterinary				• •	21	75 1	40	57
J-Industries	••			• •	9	16	3	12
Q-Cooperation	••					12	35	26
S-Registration	••		• •				1	1
K-Miscellaneous		••			60	21	7	8
L-Village Improvements					6	<b>6</b>	16	50
M-Superannuation allowances at			••		3	1	2	1
NCivil Works					1,01	10,41	3,55	8,23
0-Civil Supplies					៍ឆ្ន	42	44	30
P-Oapital outlay on Provincial &	schemes of St				1	ļ	-	
Cost of purchase							1,58	
(a) Advances	••					2,50	2,50	4,50
(b) Suspense—	••	••						
(i) Credits		×				2,50	2,50	4,50
(ii) Debite	•••	••				2,50	2,50	4,50
(H) Debite	••	••		-				
•			Total	• •	••••	2,50	4,98	4,50
Lump deductions for probale savi	nge	••	••	••				72
	Total—	Dange I	Expenditure	••	11,16	22,46	30,50	28,10

159. Consequent on the constitutional shanges and the abolition of the Residencies, the Government of India transferred the administration of the Dangs Area which was formerly being administered by the Crown Representative to this Government with effect from the 15th August 1947. The Dangs Area has thereafter been merged in the State by an order called the Bombay (Enlargement of Area and Alteration of Boundaries). Order, 1947, with effect from the 19th January 1948. As Government desires to keep separate accounts of the receipts and payments of the Dangs with a view to utilising the surplus revenue

to prescribe a separate procedure for the accounting of the transactions relating to the Dangs:

Revenue.

angebook by a start war

160. The increase in the current year's revised estimate is due to (i) anticipated receipts from preempted timber and (ii) better prices realised for forest coupes and minor forest produce farms. The increase in the next year's budget estimate is also due to more receipts anticipated for the supply of preempted timber to the National Academy project by Government Agency.

# Expenditure.

161. The increase in the current year's revised estimate is mainly due to (i) anticipated expenditure on pre-empted timber and collection of seed under "B-Forests" and (ii) provision included on account of additional establishment in the Collector's office under "D-General Administration".

162. Dangs District Reserve Fund.—Vide, memorandum in explanation of the figures under "Debt Deposits, Advances and Remittances " at pages to

 $\mathbf{72}$ 

:

ø

	Accounts, 1948–49.	Budget Estimate, 1949–50.	Revised Estimate, 1949-50.	Budget Estimate, 1950-51.	Pago 289, Sivil Budget Estimator,
Grant-in-aid and donations to Scientific Societics and Institutions	36	35	35	<b>a</b> 36	• •
Museums	1,54	1,63	2,34	2,73	
Post-War Reconstruction and Development Programme	3,30	1,58	4 79	2,52	
Savings on account of percentage cut on travelling expenditure (other than permanent travelling allowance and conveyance allowance) and contingencies	••••	••••	• • • •	-9	
Savings on account of percentage out on establishment charges (Pay and dearness allowances)			••••	6	
Total	5,20	3,56	7,48	5,46	-

36, Scientific Dopartments.

163. *Museums.*—The increase in the current year's revised estimate and in the next year's budget estimate, as compared with the budget estimate for the current year, is mainly due to inclusion of provision on account of Museums at Kolhapur and Baroda.

164. Post-War Reconstruction and Development Programme.—Variations under this minor head are explained in the separate issue of the Post-War Reconstructions and Development Programme Estimates.

.

٠

÷

.

## XXVI and 87, Education.

Revenue.

Page 43, Tvil Budget Entimates.		e			l	Accounts, 1948–49.	Budget Estimate, 1949–50.	Revised Estimate, 1949–50.	Budget Estimate, 1950–51.
	A-University					12,24	12,82	17,22	16,45
	B-Secondary		••	••	•	2,12	1,88	9,02	13,22
	C—Primary		••	••		••••		24	
	D—Special	••	••	••	[	81	71	1,03	86
	E-General	••	•••	••		18,05	36,68	51,36	33,93
				Total		33,22	52,09	78,87	64,46
	· · ·		Deduct	-Refunds		20		14	—13
	,				-	33,02	51,96	78,73	64,33

#### Expenditure.

Ages 190–332, Civil Budget Ratimates.			-	e		Accounts, 1948–49.	Budget Estimate, 1949–50.	Revised Estimate, 1949–50.	Budget Estimate, 1950–51.
	A—University	•••	•••		•••	49,32	74,27	85,53	95,45
	B-Secondary	••	••	••	•.	90,67 ·	1,13,80	1,39,70	1,70,14
	C—Primary	••	••	••	•••	5,52,43	5,90,67	7,31,38	8,37,32 -
	D-Special	••	••	••	••	49,37	84,28	86,80	91,49
	E-General	••	••	• •	•••	60,03	81,19	82,30	97,15
	F—Charges in England	••	••	. • •	••	12	4	2,85	4,12
	Fayment on account	of Decc	an States	••	••	••••	• • • •	••••	
	Savings on accoun expenditure (other and conveyance all	than p	ermanent tr	avelling al	ravelling llowance 		••••		5,27
	Savings on account charges (pay and c	of perc learness	centage cut allowance)	on estab	lishment			, ····	8,04
	Savings on account establishment	of per	centage cut	on gra 	nt-in-aid				
				Total	I	8,01,95	9,44,25	11,28,56	12,37,36

#### Revenue.

165. A—University.—The increase in the revised estimates of the current year and the budge estimates for the next year is mainly due to the increased rates of fees and the rise in the number of students consequent on the merger of State Colleges in the Province. The decrease in the next year's budget as compared with the current year's revised is due to expectation of smaller attendance of students.

166. B—Secondary.—The increase in the revised estimates of the current year and the budget estimates for the next year is mainly due to the increased rates of fees and the merger of State Secondary Schools in this Province.

167. C—Primary.—The increase in the revised estimates as compared with the budget estimates of the current year is due to the fees being charged in the upper standards of Primary Schools in Baroda merged areas. The absence of provision under budget estimates for 1950-51 under this head is due to the fact that no receipts are expected as the Primary schools are expected to be handed over to the Local Bodies in the merged areas next year.

168. D-Special.-The increase in the revised estimates compared with the budget estimates of the current year is mainly due to---

(i) the increased rates of fees in training schools and the Architectural Section of the School of Art and;

(ii) duplication of classes in the Architectural Section of the Art School. The decrease in the next year's budget estimate as compared with the revised estimate of the current year is due to the fact that next year fees from duplication classes of Architectural Section of Arts Schools have not been taken into account as these classes have been sanctioned for one year.

na a caratta

169. E-General.—The increase in the revised estimates as compared with the current year's budget estimate is mainly due to the subsidy of Rs. 10,36 sanctioned by the Government of India for Social Education and due to the larger amounts of recoveries likely to be effected from the advance grants paid to the local authorities. The decrease in the next year's budget estimates as compared with the current year's revised estimates is mainly due to the fact that the subsidy from the Government of India is for the current year only and it is not likely to make recoveries of advance grants from local Authorities next year on the same scale as in the current year.

#### Expenditure.

170. A—University.—The increase in the revised estimates compared with the budget estimates of the current year is mainly due—

- (1) to the payment of the additional grants to Universities;
- (2) to grants to the Deccan College Post-Graduate and Research Institute; and
- (3) to the additional staff, and grants for Government colleges including those in state areas.

The increase in the next year's budget estimates compared with the revised estimates for the current year is mainly due to the additional provisions made on account of grants to the Baroda University and colleges and new item No. 12 Post-War Reconstruction.

171. B—Secondary.—The increase in the revised estimate over current year's budget estimate is on account of secondary schools in the merged State areas and enhanced rates of dearness allowance partly counterbalanced by the savings due to the transfer to the Government Anglo-Urdu High Schools to private agencies and award of Free-studentships to children of poor classes. The increase in the next year's budget compared with current year's revised estimate is on account of additional provision of grants to non-Government secondary schools mainly on account of Secondary Schools from merged State areas and new item Nos. 41, 42 and 8, 14, Post-War Reconstruction.

estimates is mainly due to—

(1) the payment to primary teachers in the merged State areas according to the revised rates of pay and dearness allowance;

(2) the payment of grants to approved schools in merged State areas; and

(3) the payment of grants for construction of schools buildings in the new districts added to this Province.

The increase in the next year's budget is on account of (1) additional provision for grants for opening of schools in schoolless villages with a population of 700 to 1,000; (2) grants for introduction of compulsory elementary education in all places with a population of 1,000 and; over and (3) introduction of elementary education in Backward areas in Thana District; (4) grants to Local Authorities on account of Craft Education partly counterbalanced by a reduction in grants for the construction of Primary School buildings and (5) mainly due to the additional provision made for grants to Local Bodies for Primary Education in merged State areas.

173. D—Special.—The increase in the revised estimates compared with the budget estimates of the current year is mainly due to the grant of enhanced rates of dearness allowance and larger expenditure; (1) on payment of additional grants to (a) Physical Education Association and Gymnasia, (b) pre-primary schools, (c) training institutions; and (2) on visiting staff an other establishment of the School of Art. It is also due to expenditure on short-term courses in Physical Education having been debited to this head. The increase in the next year's budget compared with the current year's budget is mainly due to the increased expenditure on (1) training schools; (2) Grants for Special Education; (3) Social Education; and (4) Sir J. J. School of Art.

174. E-General.—The increase in the revised estimate compared with the budget estimates of the current year is mainly due to the excess of expenditure (1) in the office of the Director of Public Instruction on account of (a) additional post of Deputy Director and (b) the staff sanctioned owing to merger of States and (2) grant of enhanced rates of dearness allowance; (3) revision of pay-scales under Inspectoral staff; (4) appointment of the Secondary School Certificate Examination Inquiry (committee and (5) opening of additional hostels for Backward Classes and the increase in the value of stipends to Backward Class teachers under Training counterbalanced by savings due to the reduced expenditure on printing and publication of Departmental Text Books and on account of educational concessions to children of Ex-service personnel.

The increase in the next year's budget estimates as compared with the revised budget estimates is on account of (1) additional grants to the institutions in merged State areas, (2) additional grants to libraries, etc., on account of merged State areas.

175. F-Charges in England.—The increase in the revised estimates and the next year's budget estimates compared with the current year's estimates is due to the increase in expenditure on account of stores and Government Scholarships.

#### XXVII and 38, Medical. •

**\_\_**\_\_ . -

.

- ...

• • •

. ---

ę.	• • • • • • • • • • • • • • • • • • •			Reve	nue.			
s 45-46, Budget nates.	• · · · ·				Accounts, 1948-49.	Budget Estimate, 1949–50.	Revised Estimate, 1949–50.	Budget Estimate 1950–51.
	Medical School and College Fees		•••		3,94	4,50	5,25	5,22
	Hospital Receipts		•••		4,42	4,48	6,70	8,64
	Mental Hospital Receipts	•••	•••		4,48	3,64	5,00	5,11
	Sale of Medicines	•••	448		39	44	<u>44</u>	. 9
	Bacteriological Laboratory Receipts	•••	•••	•••	24,45	25,12	23,12	24,21
	Contributions	•••			5,11	6,00	6,50	7,19
	Income from Endownments	•••	•••		27	29	38	47
:	<b>Recoveries of Overpayments</b>	•••	•••		92	12	. 65	30
l	Collection of payments for service rer	idered	•••		1,24	90	60	90
1	Miscellaneous	•••	 C		2,59	1,18	2,25	3,02
1	Transfer from the Special Developme	nt Fund	•••	•••	•••••	2,79	79	1,54
			Total		47,81	49,46	51,68	56,69
		Deduc	ct—Refunds		27	7	10	
			Total		47,54	49,39	51,58	56,39

Page 366, Budg Estin

.

l c c 8 c.		Accounts, 1948–49.	Budget Estimate, 1949–50.	Revised Estimate, 1949–50.	Budget Estimate 1950-51.
c			 		
•					İ
A-Medical Establishment		5,41	5,12	6,09	6,59
B—Hospitals and Dispensaries		1,03,48	1,03,47	1,40,00	1,58,75
C-Grants for Medical Purposes	•••	71	99	2,22	71
D-Medical School & Colleges		6,35	6,79	8,33	7,91
E—Mental Hospitals		24,09	21,45	27,30	24,37
F-Special Development Programme		6	2,79	79	1,54
G-Chemical Examiner		71	66	76	80
H-Bacteriological Laboratories		18,73	22,76	25,60	21,78
I-Post War Reconstruction and Development Program	me	10,66	18,93	20,00	29,10
J-Charges in England (Ordinary)	•••	1,35	1,03	1,42	33
J—Charges in England (Post-War Reconstruction)		17	50	50	30
expenditure (other than permanent travelling all and conveyance allowance) and contingencies	welling owance 	•••••		•••••	
Savings on account of percentage cut on establi charges (pay and dearness allowance)	shment	•••••		-	7,48
T	otal	1,71,72	1,84,49	2,33,01	2,40,13

# Expenditure.

#### Revenue.

176. Medical School and College fees.—The increase in the current year's revised and the next year's o budget estimates is due to increase in fees and also due to increase in the number of students.

177. Hospital Receipts.—The increase in the current year's revised and the next year's budget estimates is mainly due to receipts from merged States.

178. Mental Hospital Receipts.—The increase in the current year's revised and the next year's budget estimate is due to increase in the number of patients and the rates of maintenance charges.

179. Bacteriological Laboratory Receipts.—The decrease in the current year's revised and the next year's budget estimates is due to less demand for vaccines.

180 Contributions.—The increase in the current year's revised and the next year's budget estimates is mainly due to receipts from merged States.

181. Recoveries of Overpayments.—The increase in the current year's revised estimate is due to recovery of the excess grants drawn by Nursing Associations.

182. Miscellaneous.—The increase in the current year's revised and the next year's budget estimates, is mainly due to larger receipts realised under the Drugs Act. It also includes receipts from the Merged States.

183. Transfer from Special Development Fund.—The estimate under this head is equal to the expenditure on Schemes under "Special Development Programme" under "38, Medical".

#### Expenditure.

184. A—Medical Establishment.—The increase in the current year's revised and the next year's budget estimates is mainly due to (i) revision of pay scales and allowances of Gazetted Officers and (ii) additional establishment sanctioned.

185. B—Hospitals and Dispensaries.—The increase in the current year's revised estimate is due to (i) revision of pay-scales and allowances of gazetted officers, (ii) additional establishment sanctioned in consequence of the merger of States, (iii) higher prices of supplies, (iv) additional grants sanctioned to certain Hospitals and Schemes and (v) payment of dearness allowance at enhanced rates.

The increase in the next year's budget estimate as compared with the current year's revised estimate is due to (i) additional establishment sanctioned mainly in consequence of the merger of several States (Please see New Item No. 54), and for the improvement in Nursing Services at Government Hospitals (New Item No. 50), (ii) payment of grant to the Society for the Rehabilitation of Disabled and crippled children for maintenance of a Children's Orthopaedic Hospital (New Item No. 51) (iii) purchase of surgical and other equipment in Government hospitals (New Item No. 56) and (iv) larger expenditure on (a) medicines and instruments and (b) diet to patients under contingencies.

186. C—Grants for Medical Purposes.—The increase in the current year's revised estimate is mainly due to the grants sanctined for mobile hospitals, B. C. G. Vaccination works for anti-tuberculosis campaign and mobile eye-clinic at Patan in Baroda State area.

187. D—Medical Schools and Colleges.—The increase in the current year's revised and the next year's budget estimate is mainly due to (i) additional establishment sanctioned, (ii) increased rates of dearness allowance and (iii) higher prices of supplies. The current year's revised also includes expenditure on deputation of candidates for Unani Courses in Tibbia College, Delhi.

188. E—Mental Hospitals.—The increase in the current year's revised and the next year's budget estimates is mainly due to (i) additional establishment sanctioned, (ii) revision of scales of pay and allowances of nurses and (iii) higher prices of supplies. The next year's estimate also takes into account a reduction in contingent expenditure on the basis of actuals.

189. F—Special Development Programme.—The decrease in the current year's revised estimate is mainly due to the delay in the opening of sub-centres of Village Medical Aid in Backward Class Areas. The next year's provision is intended for providing village Medical Aid to Backward Class Areas.

190. *H—Bacteriological Laboratories.*—The increase in the current year's revised estimate is mainly due to (*i*) increased rates of dearness allowance, (*ii*) higher prices of supplies and (*iii*) transfer of the expenditure pertaining to Nutrition Department to this head, from "47, Miscellaneous Departments".

The decrease in the next year's budget estimate as compared with the current year's budget and revised estimates is mainly due to reduced provision made under contingencies on the basis of the progress of past actuals.

191. I—Post-War Reconstruction and Development Programme.—The variations under this minor head have been explained separately in the Post-War Reconstruction and Development Programme Estimates.

192. J-Charges in England (Ordinary).—The revised estimate of the current year and the budget estimate of the next year represent the actual requirements of the High Commissioner.

			Reve	mue.			
e				Accounts, 1948-49.	Budget Estimate, 1949–50.	Revised Estimate, 1949–50.	Budget Estimate, 1950–51.
ç							
Sale proceeds of sera and vaccines	•••	••••		4,01	4,68	3,00	2,31
Contributions	•••	•••		2,92	3,01	3,50	3,61
Recoveries of overpayments		•••		1,40	53	. 1,10	53
Collection of payments for service rend	lered	•••		81	87	1,12	1,08
Transfer from the Special Developmen	t Fund				2,00	30	2,00
Miscellaneous	•••			33,11	32,46	36,00	36,60
Receipts in England		•••		•••••		••••	•••••
		•	-				
		Total		42,25	43,55	45,02	46,13

# XXVIII and 39, Public Health.

c

Page 47, Oivil Budget Estimates.

.

.

•

e

•••

...

<u>—13</u>

42,12

----8

44,94

---1 (

46,12

\_1

43,54

Deduct-Refunds

 $\mathbf{Total}$ 

	Expe	nditu	tre.		-	
Pages 367-386, Civil Budget © Estimates.	•		Accounts, 1948-49.	Budget Estimate, 1949–50.	Revised Estimate, 1949–50.	Budget Estimate, 1950–51.
	•					-
	Public Health Establishment		19,88	20,24	29,26	38,47
	Grants for Public Health Purposes		4,35	4,33	5,71	5,71
	Expenses in connection with Epidemic Diseases		19,96	18,77	21,03	25,83
	Works		33,12	25,71	31,66	27,21
	Special Development Programme			2,00	30	2,00
	Post-War Reconstruction and Development Programme		79,92	96,43	1,22,49	94,84
	Charges in England		5	14	. 7	9
	veyance allowance) and Contingencies	on-				<u>-</u> -2,25
	Savings on account of percentage cut on establishment char (pay and dearness allowance)	ger 			•••••	4,91
	Total—Voted		1,57,28	1,67,62	2,10,52	1,86,99

•

#### Revenue?

193. Sale-proceeds of sera and vaccine.—The decrease in the current year's revised estimate and the," next year's budget estimate is mainly due to the decision to credit the sale-proceeds of sera and vaccine realised by Superintendent of Excise to "XXVII—Medical" instead of to this head.

194. Contributions.—The increase in the current year's revised estimate and the next year's budget estimate is mainly due to larger contributions for vaccination from local bodies in Baroda State Area.

195. Recoveries of overpayments.—The increase in the current year's revised estimate is based on the progress of actuals.

196. Transfer from the Special Development Fund.—The amount provided under this minor head corresponds to the estimated expenditure under "Special Development Programme" under "39, Public Health".

197. Miscellaneous.—Receipts from Government Water Works are credited under this head. The increase in the current year's revised estimate and the next year's budget estimate is mainly due to the receipts anticipated from Water Works in the merged States.

#### Expenditure.

193. Public Health Establishment.—The increase in the current year's revised estimate is due to (i) grant of permanent travelling and dearness allowances at the enhanced rates, (ii) absorption of the State Vaccinators and their peons, (iii) transfer of the expenditure pertaining to District Health Officers of Nasik, Ahmednagar, East Khandesh, West Khandesh, Satara and Dharwar to this head, from the head "Post-War Reconstruction and Development Programme". The increase is counterbalanced to some extent by larger recovery anticipated on account of percentage charges of establishment, as a result of a larger number of new deposit works taken up for execution by the Public Health Engineer.

The increase in the next year's budget estimate as compared with the current year's revised estimate, is mainly due to (i) anticipated smaller recovery of percentage charges of establishment as a result of a smaller number of new deposit works, expected to be taken up for execution by the Public Health Engineer and (ii) additional establishment sanctioned under the District Health officers' Scheme, in consequence of the merger of several States.

199. Grants for Public Health Purposes.—The increase in the current year's revised estimate is due to grants sanctioned during the current year by Government to various Associations and Societies doing Public Health Services.

The next year's budget estimate includes increased provision made for payment of rebate grant to Municipalities in respect of the works executed through the agency of the Public Work's Department. -

200. Expenses in connection with Epidemic Diseases.—The increase in the current year's revised estimate is mainly due to (i) payment of daily wages to Havildars and Sepoys etc. in Malaria Organisation at enhanced rates, and (ii) larger expenditure on plague and cholera vaccines due to prevalence of epidemics in several districts.

The increase in the next year's budget estimate as compared with the current year's revised estimate, is due to (i) extension of the Malaria Control Scheme to the districts of Panch Mahals and West Khanlesh (Please see New Item Nos. 63 and 64) and (ii) increased provision made for inoculation against Plague, Cholera and other epidemics. The increase is counterbalanced to some extent by (i) reduced provision made under contingencies for the Malaria Organisation, and (ii) transfer of the Scheme for distribution of quinine to Private Medical Practitioners, Hospitals, Dispensaries, etc. to "38-Medical".

201. Works.—The current year's revised estimate is framed on the progress of actuals. The next year's budget estimate includes (i) additional grant sanctioned for maintenance and repairs of various Government Water Works in the areas of merged States and (ii) the provision made for the Scheme for the supply of water to Leper colony at Kolhapur (Please see New Item No. 62).

202. Special Development Programme.—The current year's revised estimate is based on the progress of actuals.

203. Post-War Reconstruction and Development Programme.—The variations under this minor head have been explained separately in the Post-War Reconstruction and Development Programme Estimates.

.

-

.

,)

# XXIX, and 40, Agriculture.

¢۰

Rever				
· · · · · · · · · · · · · · · · · · ·	Accounts, 1948-49.	Budget estimate, 1949-50.	Revised estimate, 1949–50.	Budget estimate, 1950-51.
Ç.				· ·
Agricultural Receipts	1,48,37	1,14,98	1,07,18	2,02,90
Recoveries of overpayments	77	. 40	2,30	· 54
Collection of payment for services rendered	2	3	3	. 2
Transfer from the Special Development Fund	62	1,02	2,15	89
Total	1,49,78	1,16,43	1,11,66	2,04,35
Deduct—Rəfunds		5	2,05	2
	1,49,40	1,16,38	1,09,61	2,04,33
	Agricaltural Receipts Recoveries of overpayments Collection of payment for services rendered Transfer from the Special Development Fund Total	Accounts, 1948-49.         Agricaltural Receipts          Agricaltural Receipts          Recoveries of overpayments          Collection of payment for services rendered          Transfer from the Special Development Fund          Total          Deduct—Refunds          -38	Accounts, 1948-49.       Budget estimate, 1949-50.         Agriscaltural Receipts         1,48,37       1,14,98         Recoveries of overpayments         77       40         Collection of payment for services rendered         2       3         Transfer from the Special Development Fund        62       1,02         Total        1,49,78       1,16,43         Deduct—Refunds        -38       -5	Accounts, 1948-49.       Budget estimate, 1949-50.       Revised estimate, 1949-50.         Agricultural Receipts         1,48,37       1,14,98       1,07,18         Recoveries of overpayments         77       40       2,30         Collection of payment for services rendered         2       3       3         Transfer from the Special Development Fund        62       1,02       2,15         Total        1,49,78       1,16,43       1,11,66         Deduct—Refunds        -38       -5       -2,05

Pages 387– 475, Civil Budget Estimates.

4

ţ

.

-

r

			Accounts, 1948–49.	Budget estimate, 1949–50.	Revised estimate, 1949–50.	Budget estimate, 1950-51.
-Direction	•••	•••	4,49	4,12	4,67	4,98
Superintendence	•••	•••	58	55	65	23
-Subordinate and expert staff	•••		12,48	13,72	18,87	22,76
-Experiâtental Farms		]	2,14	2,06	4,53	1,20
—Agricultural Demonstration and Propaga Exhibition and Farms	nda including	Public 	7,70	78,99	1,60,00	47,25
-Agricultural Experiments and Research	***		13,03	11,21	35,07	15,11
	•••		7,35	7,89	10,54	7,91
H—Agricultural Engineering	•••	]	8,07	1,72	7,00	1,99
J-Grants-in-aid, Contributions, etc		•••	5,86	7,43	7,88	6,95
K—2 Works		•			11	- 
L-Other charges	***		2	7	7	32
M—Special Development Programme	` <b>***</b>		90	1,02	2,15	<b>89</b> ·
N-Post-War Reconstruction and Develoy	ment Program	ume	2,26,30	2,30,40	2,36,26	1,77,72
OCharges in England	. 4+1	••••	36	18	15	18
Savings on account of percentage cut on the (Other than permanent travelling allow allowance) and contingencies	travelling expension ance and con 	enditure veyance 		•••••	•••••	<b>4</b> , <del>4</del> 8
Savings on account of percentage cut on (Pay and dearness allowance)	establishment	charges				4,75
	Tot	al	2,89,28	3,59,36	4,87,95	2,78,26

Э

. (

•••

# Revenue.

204. Agricultural receipts .- The increase in the current year's revised estimates is due to the additional sale of farm produce at the experimental farms of the merged states. The increase in the next year's budget estimates-is mainly due to the receipt of the procurement food bonus from the Government of India.

205. Recoveries of overpayments .- The increase in the current year's revised estimate is mainly due to the repayment of the amount drawn by the Agricultural Engineer to Government for payment of . advance to District Local Board, Ahmedabad. The next year's budget estimates are based on the progress of recovery other than the one mentioned above made during the current year.

,206. Transfer from the Special Development Fund.-The amount provided under this minor head is equal to the estimated expenditure under "Special Development Programme " under " 40-Agriculture ", • • •

7

2

Expenditure. ...

207. A-Direction .- The increase in the current year's revised estimates and next year's budget estimates is mainly due to (i) revision of pay-scales, (ii) increased rates of dearness allowance; and (iii) provision for the staff engaged in connection with the manure schemes.

11

208. B-Superintendence.-The increase in the current year's revised estimates is due to (1) revision of pay-scales and (ii) increased rates of dearness allowance. The decrease in the next year's estimates is due to the transfer of the provision of Animal Husbandry Section to the head "41-Vety."

209. C-Subordinate and Expert Staff.-The increase in the current year's revised estimates and next year's budget estimates is mainly due to (i) inclusion of the additional staff sanctioned for merged state areas and (ii) increased rates of dearness allowance. - The next year's estimate provides for full year's cost for staff for merged areas.

210. - D-Experimental Farms .- The increase in the current year's revised estimate is due to the provision required for the farms of the merged states. The decrease in the next year's budget is. due to the transfer of the provision of Husbandry Section to "41-Veterinary".

211. E-Agricultural Demonstration and Propaganda.-The increase in the current year's revised estimates is due to (i) increased contingent expenditure due to additional staff for the merged areas, (ii) heavy loss in Personel Ledger Account in connection with Seed and Manure Schemes and (iii) provision for certain additional schemes not provided for in the current year's budget. The decrease in the next year's budget estimates is mainly due to reduced provision being made on account of loss in .P.L.A. in connection with Seeds and Manure Schemes. It is also due to the provision for loss of Groundnut Cake Scheme being shown in the Post-War Reconstruction estimates. 13,5

. . .

...

• • •

212. F-Agricultural Experiments and Research.—The increase in the current year's revised estimates. is mainly due to (i) revision of pay-scales and increased rates of dearness allowance and (ii) provision for certain Schemes not covered by the current year's budget provision. The decrease in the next year's budget estimate as compared with the current year's revised estimate is mainly due to the transfer of the provision for Animal Husbandry Section to "41-Vety.". It is also due to the abolition of some Schemes, viz. (i) Scheme for Research on small Millets, (ii) Scheme for sowing of grass-legumes and Sorgham Seeds, (iii) Seed Multiplication Scheme at the Cereal Breeding Station, Niphad and absence of expenditure for the schemes, (iv) Additional staff for the Central Laboratory under the Soil Physicist to Government, (v) additional staff for the extension of Mulegaon farm under the Dryfarming research station, Sholapur and (vi) Scheme for investigation of Band disease of Areca Palm.

213. G-Agricultural Education.-The increase in the current year's revised estimates is mainly due to Agricultural Schools of Baroda, Kolhapur and other merged states being taken over by this Government. The decrease in the next year's estimate as compared with the current year's revised estimate is due to the provision for these schools being made in the Post-War Reconstruction estimates. It is also due to the provision for Animal Husbandry Section being transferred to "41-Vety.".-

.....

214. H-Agricultural Engineering .- The increase in the current year's revised estimate is mainly due to the purchase of engine drovers, oil engines, installation charges of electric fitting and pay and allowances of menials. The decrease in the next year's budget when compared with the current year's revised is mainly due to the absence of expenditure for purchase of oil engines, engine drovers etc. in the next year's budget.

215. J-Grant-in-aid contribution .--- The increase in the current year's revised estimate is due to (i) revision of pay-scales, (ii) increased rates of dearness allowance and (iii) provision for grant-in-aid to certain institutions for which no provision existed in the current year's budget. The decrease in the next year's budget is due to the transfer of the provision of Animal Husbandry Section to the head "41-Veterinary",

216. M-Special Development Programme.-The increase in the current year's estimate is due to the provision required for certain schemes sanctioned after the budget. The decrease in the next year's estimate is due to the transfer of the Animal Husbandry Section to the head "41-Veterinary".

217. N.P. W. R. and Development Programme.-Vide explanations given in the Post-War Reconstruct tion and Development estimates for the next year, 12.201 <sup>8</sup>.... wo'r Bk H 2003-11

للسقا مساريه بالمعدين والشباب والبد فلأشتك والاستناب . ..

c

## XXX and 41, Veterinary.

familie fai officiel Revenue.

age <b>50,</b> ivil Sudget Stimates,		Accounts, 1948–49.	Budget Estimate, 1949-50.	Revised Estimate, 1949–50.	Budget. Estimate, 1950–51,
¢	Back Charles and the second second second second second second second second second second second second second	<u>-</u>	-	; ;	
	c Véterinary College and School' fees	27	33	29	35
	Other receipte	70	25	60	1,58
	Collection of payments for services rendered	25	1	1	. 1
	Transfer from the Deposit account of the Special Development Fund U.H., WH Deduct-Refunds	••••••	•••••		65
	n, der som fille at som inden at som fille for at som fille at som fille at som fille at som fille at som fille Red baselingen at som fille at som fille at som fille at som fille at som fille at som fille at som fille at som	1,22	, <b>5</b> 9	91	2,58

Pages 476-519, Civil Budget Estimates.

C

> Expenditure, •••

C

n an an an an an an an an an an an an an	Accounts, 1948-49.	Budget Estimate, 1949–50.	Revised Estimate, 1949–50.	Budget (ii. Estimate, 1950-51:
Superintendence	. 2,83	3,21	5,03	<b>4;20</b>
Veterinary Education and Research	. 1,72	2,10	2,14	6,85
Subordinate Establishment	. 3,61	4,08	3,41	7,97
Hospitals and Dispensaries	1,25	1,11	4,88	6,24
Breeding Operations	. *	*	*	1,81
Other Charges	[ 1,50	2,04	2,01	3,50
Speciel Development.Programme			1	39
Post-War Reconstruction and Development Programme		8,17 (	8,94	21,09-
Charges in England	. 3	3	4	9
Savings on account of percentage cut on travelling expenditu (other than permanent travelling allowance and conveyan allowance) and contingencies;	re 0e	• • • • • • • • • • • •	 	1,76
Savings on account of percentage out on establishment charge (pay and dearness allowance)	es;	• • • • • • • • • • •		2,05
Total	17,02	20,72	26,45	48,33

\*Shown under "40-Agriculture".

and option of

Revenue.

218. Veterinary College and School Fees.-The decrease in the current year's revised estimate is due to smaller number of students attending the Bombay Veterinary College. Next year, better attendance of students is expected.

219. Other receipts.-The increase in the current year's revised estimate is due to (i) sale, proceeds of empty serum boxes and bottles, (ii) credit of donations received from the public of Kopargaon towards the construction of a Veterinary Dispensary and (iii) increased share of expenditure recovered from the Indian, Council of Agricultural' Research owing to the merger of Baroda State. The increase in the next year's, budget estimate as compared with the revised estimate of the current year is due to (i) the transfer of receipts on account: of experimental farms from "XXLX-Agriculture" to "XXX-Veterinary," and the taking over of the Bakrol and Makarpura Dairies in Baroda State, (ii), transfer of grants received from the, Indian Council of Agricultural Research for various schemes pertaining to Animal Husbandry Section to, "XXX-Veterinary" and the taking over of the schemes in Baroda State and (iii) revenue of the farm produces under the Livestock Section which was hitherto shown under "XXIX-Agriculture",

220. Transfer from the Deposit account of the Special Development Fund.-The estimates under this head correspond to the expenditure provided in the expenditure side.

#### Expenditure.

221. Superintendence.—The increase in the current year's revised estimate is mainly due to . (i) increased expenditure on the purchase and carriage of Sera and Vaccines, (ii) the adjustment in the 'current year of the bills worth Rs. 81,500 for the previous year, (iii) grant of special pay to the Director ... and (iv) the merger of States. The decrease in the next year's budget estimate compared with the current year's revised estimates is accounted for by absence of provision for item (i) and (ii) above.

222. Veterinary Education and Research.—The increase in the next year's budget estimate as compared with the current year's budget and the revised estimate is due to inclusion of provisions on account of (i) experimental farms, (ii) office of the Poultry Development Officer, Poona and (iii) reorganisation of Poultry Development Section which have been transferred from 1950-51 from "40 Agriculture" to "41 Veterinary"

223. Sub-ordinate Establishment.—The decrease in the current year's revised is due to the fact that some posts of Veterinary Assistant Surgeons and Stockmen were not filled up during the current year. The increase in the next year's budget as compared with the current year's revised estimate is due to inclusion of provisions for (i) Animal Husbandry Section, (ii) Poultry Development Officer, Poona, and (iii) Dairy Development Officer, Poona, under "41 Veterinary".

224. Hospitals and Dispensaries.—The increase in the current year's revised and the next year's budget estimate is due to taking over of the Veterinary Dispensaries in the merged State areas.

225. Breeding Operations.--Various schemes under "Breeding Operations" have been transferred to "41---Veterinary" from "40--Agriculture".

226. Other Charges.—The increase in the next year's budget estimate as compared with the current year's budget and the revised estimate is mainly due to (i) scheme for introduction of breeding by artificial insemination for rapid improvement of livestock (vide New Item No. 73), (ii) taking over of the scheme for establishment of Laboratory for Wool Analysis at Patan, Baroda, (iii) expenditure on account of Veterinary Investigation Officer, Baroda, and (iv) grant-in-aid to Goshalas, Local Bodies: Associations, etc., hitherto shown under "40-Agriculture".

227. Special Development Programme.—The next year's budget estimate provides for expenditure on various schemes such as (i) scheme for establishment of centres for sheep farming and wool products in Backward Class Tracts in Bagalkot and Bijapur Talukas, (ii) scheme for establishment of Central Poultry Farms in Backward Tracts in Thana and West Khandesh Districts, (iii) scheme for supply of premium cows for Harijans in Satara District and (iv) scheme for supply of premium cows free of cost to Harijans in Sholapur District, hitherto shown under "40—Agriculture".

228. Post-War Reconstruction and Development Programme.—Variations under this minor head have been explained in the separate issue of Post-War Reconstruction and Development Programme Estimates.

229. Chargss in England.—The increase in the next year's budget estimate is due to (i) increased expenditure on books and periodicals and (ii) deputation pay and allowances, etc., to an officer of sheep-to-breeding section.

and the second second second second second second second second second second second second second second secon

3

No 1 Bk H 2003-114

# XXXI and 42, Co-operation.

С. і С. <u>і</u>	•		Revenue.			
Page 51, Oivil Budget Estimates.		_	Accounts, 1948–49.	Budget Estimate, 1949–50.	Revised Estimate, 1949–50.	Budgot Estimate, 7 1950–51.
۵.	Audít Feos	•••	3,27	2,12	2,41	3,22
.•	Miscellaneous Receipts	•••	2,24	2,84	3,28	6,69
, •	Transfer from the Special Development Fund	, <i>.</i>		2,50	l,46	2,78
,		Total	5,51	7, <u>4</u> 6	7,15	12,69
÷	ದಲಿಂದರ್ ಹಾಲ್ ಎಂದು ೧೯೬೭ ಎಂದಿ ಎಂದಿ ಕ್ರಾರೆಗಳು	Refunds	3	2	3	3
;	an an an tha an ann an Ann an Ann an Ann an Ann an Ann an Ann an Ann an Ann an Ann an Ann an Ann an Ann an Ann	Total	5,48	7,44	7,12	12,66
ا د ب د ب		, Expe	nditure.			
Pages 520- 553, Civil Budget Estimates.			Accounts, 1948–49.	Budget Estimate, 1949–50.	Revised Estimate, 1949–50.	Budget Estimate, 1950–51.
5. 1	irection	•••	1,83	1,85	2,27	••••••••••••••••••••••••••••••••••••••
	Superintendence	*** ***	17,03	17,38	21,93	21,75
	Grant-in-aid.	.,		2,80	30,00	<u> </u>
	Other Charges	•••	6,21	5,74	<b>6,83</b>	7,78
	Cottage Industries	1 · · · · · · · · · · · · · · · · · ·	8,40		15,57	: 2
	Special Development Programme		1,14	2,50	1,46	2,78
	Post-War and Development Programme	•••	26,01	29,59	26,99	50,01
	Gharges in England	444 <b>4</b> 44	••••••	1	<b>****</b>	5
	Savings on account of percentage cut on t. a. p. t. a. and c. a.) and contingencies	(other than	•••••		••••	1,31
	Savings on account of percentage cut on charges (pay and d. a.)	establishment	•••••	•••••		2,60
		Total	65,36	70,46	1,05,05	1,07,81

#### Revenue.

230. Audit fees.—The increase in the current year's revised and the next year's budget estimates is due to the increase in the number of co-operative societies.

231. Miscellaneous Receipts.—The increase in the next year's budget estimates is mainly due to larger receipts anticipated under "Receipt from Cottage Industries" on account of the provision for schemes thereunder [Item Nos. 76, 78, 79, 83, P. W. R. 39 and P. W. R. 46].

232. Transfer from the Special Development Fund.—The amounts provided under this head are equal to the estimated expenditure on Special Development Programme under "42-Co-operation","100

# Expenditure.

233. Direction.—The increase in the current year's revised estimate is due to the appointment of additional staff and increased rates of dearness allowance and travelling allowance and larger expenditure under "Contingencies". The reduction in the next year's budget as compared with the current year's revised estimate is due to the reduction under "Contingencies" on account of omission of provision for non-recurrent expenditure of the current year and absence of provision for Temporary staff sanctioned for the current year.

234. Superintendence.—The increase in the current year's revised estimate and the next year's budget estimate is due to the merger of states and increased rates of dearness allowance and travelling allowance.

235. Grant-in-aid.—The increase in the current year's revised estimates is mainly due to Sarvodaya Scheme, Lift Irrigation scheme, Ahmednagar Housing Scheme, and merger of states. The decrease in the next year's budget estimates as compared with the current year's revised estimates is due to the -provisions for "Sarvodaya Scheme" being made under "Post-War Reconstruction and Development Programme", and for "Lift Irrigation Scheme" under "40-Agriculture" counterbalanced by an increase under "Subsidies to Rural Credit Societies" (New Item No. 74).

236. Other charges.—The increase in the current year's revised and the next year's budget estimates is due to the merger of states and enhanced rates of dearness allowance and travelling allowance.

÷ 1.

237. Cottage Industries.—The increases in the current year's revised estimate is due to the extension of the present schemes to the merged areas. The increase in the next year's budget estimate as compared with the current year's revised estimate is mainly due to the provision for new scheme—scheme for the establishment for Flaying Centres.

238. Special Development Programme.—The decrease in the current year's revised estimate is due to the expenditure on loans to Backward Class buildings Societies being booked under "Loans and Advances."<sup>1</sup> The increase in the next year's budget estimate is mainly due to the establishment of an industrial school in Nasik District under the Backward Class Scheme—New Item No. 75.

239. Post-War Reconstruction and Development Programme.—Vide explanation given under Post-War Reconstruction and Development estimates for the next year.

en en la seconda de la construction de la construction de la construction de la construction de la construction

## XXXII and 43, Industries.

52,	·						
l Budgei mates.		· · · · · · · · · · · · · · · · · · ·		Accounts, 1948-49.	Budget estimate, 1949–50.	Revised estimate, 1949–50.	Budget estimate 1950-51.
	<u>o</u>	· · · · · · · · · · · · · · · · · · ·		·	, 		
	Industries	•		9,28	8,55	15,00	20,20
	Fisheries	• •••	••••	4,60	3,15	3,54	3,56
	, Recoveries of over payments		· · · · · · · · · · · ·	68	2	- 3	5
	Collections of payments of se	ervices rendered		****** * 3	· · · · · · · · · · · · · · · · · · ·	4	2
1	Transfer from special Develo	pment Fund	·	36	40	44	45
1	n han an search ann an tha ann an tha ann an tha ann an tha ann an tha ann an tha ann an tha ann an tha ann an An tha ann an tha ann an tha ann an tha ann an tha ann an tha ann an tha ann an tha ann an tha ann an tha ann an		Total	14,92	12,12	19,05	24,28
	• • • • • •	D	educt Refunds	-3	<b>-1</b>	-4	-1
ł	i teatrí a confisté des or Tale						
		•	Total	14,89	12,11	19,01	24,27
а <b>в</b> 571, с.	atar inti a control dage	······································	c Expen		Budget	Revised	
s 571, () Budget nates.	litar de l'esta d'est - est d'al d'al 	······································		Accounts, 1948-49.		Revised estimate, .1949-50.	for 1950-51.
s 571, () Budget nates.	1997	· · · · · · · · · · · · · · · · · · ·		Accounts,	Budget cstimate,	Revised estimate,	for 1950-51.
n 571, (.) Budget nates. j	1997	· · · · · · · · · · · · · · · · · · ·	c Expen	Accounts, 1948-49.	Budget cstimate,	Revised estimate, 1949-50.	1950-51.
n 571, (.) Budget nates. j	lita fail e calita e e constant at an institue e entre o tonica in an a constant foit o transmission atrib <u>e e constant por tonore</u>	· · · · · · · · · · · · · · · · · · ·	c Expen	Accounts, 1948-49.	Budget estimate, 1949-50.	Revised estimate, 1949-50.	for 1950-51.
n 571, (.) Budget nates. j	Alex Set Set Set Set Set Set Set Set Set Set	· · · · · · · · · · · · · · · · · · ·	c Expen	Accounts, 1948-49. 22,10	Budget estimate, 1949-50.	Revised estimate, .1949-50. .19,88	for 1950-51.
n 571, (.) Budget nates. j	Alexandre and a second	  gramme	c Expen	Accounts, 1948-49. 22,10 7,74	Budget cstimate, 1949-50. 	Revised estimate, 1949-50. 19,88 8,07	for 1950-51. 1 23,35 7, <del>9</del> 3
n 571, (.) Budget nates. j	SM-Industries B-Fisheries C-Special Development Pro	gramme and Developmen	c Expen	Accounts, 1948-49. 22,10 7,74 36	Budget estimate, 1949-50. 	Revised estimate, .1949-50. .19,88	for 1950-51. 23,35 7,93 45
n 571, (.) Budget nates. j	A-Industries B-Fisheries C-Special Development Pro D-Post-War Reconstruction	gramme and Developmen	c Expen	Accounts, 1948-49. 22,10 7,74 36 12,83	Budget estimate, 1949-50. 	Revised estimate, .1949-50. .19,88 8,07 44 24,44	for 1950-51. 23,35 7,93 45 24,97
8 571, (. Budget nates. j	A-Industries B-Fisheries C-Special Development Pro D-Post-War Reconstruction E-Charges in England	gramme and Developmen  for other Offices	c Expen	Accounts, 1948-49. 22,10 7,74 36 12,83 58	Budget estimate, 1949-50. 	Revised estimate, .1949:50. .19,88	for 1950-51. 23,35 7,93 45 24,97 9
8 571, (. Budget nates. j	A-Industries B-Fisheries C-Special Development Pro D-Post-War Reconstruction E-Charges in England F-Cost of Stores purchased	gramme and Developmen for other Offices upplied to other of tage cut on trav velling allowance	c Expen	Accounts, 1948-49. 22,10 7,74 36 12,83 58 3 	Budget estimate, 1949-50. 	Revised estimate, .1949-50. .19,88	for 1950-51. 23,35 7,93 45 24,97 9 50
8 571, (. Budget nates. j	A-Industries B-Fisheries C-Special Development Pro D-Post-War Reconstruction E-Charges in England F-Cost of Stores purchased G-Deduct Value of Stores as Savings on account of percer (other than permanent tra	gramme a and Developmen for other Offices upplied to other of tage cut on travvelling allowance es	c Expen	Accounts, 1948-49. 22,10 7,74 36 12,83 58 3 	Budget estimate, 1949-50. 	Revised estimate, .1949-50. .19,88	for 1950-51. 23,35 7,93 45 24,97 9 50

## Revenue.

#### Revenue.

240. Industries.—The increase in the current year's revised estimate is due to the receipts from the Tin Distribution Scheme and also due to the enforcement of Bombay weights and Measures Act in the merged areas. The increase in the next year's budget estimate is due to the dividend from the State Corporation, Bombay, partly counterbalanced by absence of receipts from the Tin Distribution Scheme.

241. Fisheries.—The increase in the current year's revised estimate and next year's budget estimate as compared with the current year's budget estimate is mainly due to the increase in receipts from fishcuring yards.

242. Transfer from Special Development Fund.—The amounts provided under this minor head are equal to the estimated expenditure under the minor head "Special Development Programme" under "43, Industries".

### Expenditure.

243. Industries.—The increase in the current year's revised estimates and next year's budget estimates is mainly due to the extension of the activities of the Department of Industries to the merged state areas and also due to increased rates of dearness allowance. The next year's estimates provide for full years expenditure for merged state areas.

244. Post-War Reconstruction and Development Programme.-Vide explanations given in the Post-War Reconstruction Estimates for the next year.

	201 3 (1) (1) (1) (1) (1) (1) (1) (1) (1) (1)	Accounts, 1948-49,	Budget Estimate, 1949–50.	Revised - Estimate, 1949–50.	Budget Netimate, 1950–51.	Bage 53, Oivil Budge Estimatos.
Revenue.		,			· · · · · ·	-
Fees for Registration of Trade Unions						· · ·
Examination Fees		1	<b>`1</b>		1	
Sale of Stores and Materials (Provincial)			38	49		
	••• •••		12	68	50	
Fees for Inspection of Steam Boilers	·		։ 1,41	1,50	1,42	• 1
Administration of Indian Partnership Act,			8	12	12	'.)
Missellancous	474 1 444	75,68	47,96	75,14	1,31,98	
Beggars Scheme	•••		56	1,12	57	• • •
Fees, for the School for Training of Labour Bombay	Welfare Workers in	6.	3	7	δ	
Housing Organisation Offices	• • • • • • •	1,56	15,00,			424 <b>)</b>
Government Transport Service	••• •••	14.94	1,5,80	. <b>14,00</b>	1.c. <b>14,50</b> ; }	111
Transfer from the Special Development Fun		. 2,25	11,48	10,23	10,24	15
Habitual Offenders Scheme	•	•		9	25	
Fees under Cotton Control Order; 1949		· · ·	•	. 60	50	
Receipts in England	•••	P 1		i a a ingana. S <b>anni</b> yaa		2.1
State Transactions					100 Mares (1)	07
			N /N			-
<ul> <li>v = 1 , 1 , 0 , 1 , 0<sup>3</sup> km<sup>3</sup> km<sup></sup></li></ul>	Total	96,41	91,93	1,04,05	1,60,55	
<b>D</b>	eductRofunds	8,50		-1,53		-
	Total	87,91	, 91,67	1,02,52	1,60,14	-
Expenditure.	•		· · · · · · · · · · · · · · · · · · ·	· · · · · · · · · · · · · · · · · · ·		⊷ :' Page∎
Inspector of Factories	•	2,99	3,98	3,84	4,84	572-609, Civil
Tabana	, <b>500</b> (* 1. 1. 1. 1. 1. 1. 1. 1. 1. 1. 1. 1. 1.	14.97	17,45	19,98	21,38	Budget Estimates.
Inmaster of Steam Bailon	•••• ••• .•	1.01	1,91	2,08,	2,09	
Description 1 Statistics	· ´ • • • • • •	13	1,01	11 LI	11	
Preservation and Translation of Ancient Ma	+e+ +z		3	3	3	
		27	27	45	35.	
Examinations	•••	·	8	10	· ·	
Administration of Indian Partnership Act,	1932	₿.	-	8	11	
Miscellaneous	•••		4,43,59	5,61,84	2,58,80	
Government Transport Service	•**	•	15,13	15,83	15,77.	
P. W. R. and Development Programme	•••		30,81	28,98	31,02 ····	
Special Development, Programme	***		11,48	10,28	10,24	
Charges in England	*** **	. 31	• • ••••	4	5	
Employment Exchanges	مو بومو .	• • ••••• •	, <b>, , , , , , , , , , , , , , , , , , </b>	2,10	2,22	
State Account	••• •••	•				
ann an tha an tao an tao an tao an tao an tao an tao an tao an tao an tao an tao an tao an tao an tao an tao an	Total		5,24,84	6,45,51	i 3,47,01	
Saving due to percentage cut on expenditu	ure (other than per-					
Saving due to percentage cut on expenditu manent travelling allowance and conveya			•		5,40	
Savings due to percentage cut on establish and dearness allowance	hment charges (pay 				5,13	
		· · _ · _ · _ · _ · _ · _ · _ · _				

# XXXVI and 47, Miscellaneous Departments.

١

# Revenue.

245. Miscellaneous.-The increase in the current year's revised and the next year's budget estimates is due to (i) reimposition of control on textiles (ii) more transfer of excess of receipts over payments from "85-A" in respect of Milk Distribution Scheme (S. M. P.) (iii) other receipts of the C. S. D. based on the progress of actuals.

246. Beggars Scheme.—The increase in the current year's revised estimate is due to a portion of the maintenance charges in respect of beggars of Bombay City domicile, pertaining to the year 1947-48, having been actually paid by the Bombay Municipality in the current year. 1 - ... <u>...</u> - . .

247. Housing Organisation Offices. + The entire expenditure on the Housing Organisation is to be met from the loan funds to the Bombay Housing Board, established under the Bombay Housing Act, 1948 with effect from 1st June 1949. The income accruing from the assets of the Housing Organisation therefore goes to the Bombay Housing Board. The current year's revised and the next year's budget estimates are therefore Nil. أستعدينا فتراسعه والالتداري بالا

248. Government Transport Service.- The current year's revised estimate and the next year's budget estimate are based on the progress of actuals. 1

249. Transfer from the Special Development Fund.—The amounts provided under this head are equal to the estimated expenditure under "Special Development Programme"...

250. Deduct-Refunds.-The increase in the current year's revised is on account of refunds made under various civil supply schemes.

Expenditure. 251. Inspector of Factories.-The increase in the next year's budget estimates is due to (i) the extension of the Factories Act to the merged state areas and (ii) revision of the Act to extend its scope to all factories having 10 or more persons.

252. Labour.-The increase in the current year's revised is mainly due to ---

(i) entertainment of additional staff in the office of the Deputy Commissioner of Labour Welfare;

en staar ja selte eeste

(ii) revision of pay-scales of Assistant Commissioners of Labour;

(iii) enhanced rates of dearness allowance;

5-1 Ú

۰.

"(iv) the operation of new scheme known as "Decasualisation Scheme" and

----- (v)-additional exenditure on earpentary scheme for Ahmedabad.

The increase in the next year's budget is due to the provision claimed on account of additional staff 'sanctioned during 1949-50 and an alround increase in the activities of "Labour" welfare.

253. Miscellaneous.-The increase in the current year's revised estimate is due to (i) larger expenditure under "Capitation grants for Juveniles" "Dietary charges of children in Remand Homes" and "Grant-in-aid to the Children's-Aid Society" and additional staff sanctioned for the Industrial Schools,-(ii) larger provision on account of Provincial share of the subsidy payable to the Government of India on account of selling imported foodgrains as a result of lager allotments from the Centre for merged areas and arrear payment for the previous year, (iii) Re-introduction of Rationing in the districts and extension of the same to merged state areas and (iv) increase in the rate of dearness allowance.

The decrease in the next year's budget is mainly due to the reduction in the provision on account. of the "Provincial share of the subsidy payable to the Government of India on account of selling imported. foodgrains at the existing level of prices in the rationed towns "."

254. Government Transport Service.-The increase in the current year's revised and the next year's budget estimates is mainly due to larger expenditure under "Contingencies" owing to incease in the cost of tyres, tubes and spare parts of vehicles as a result of "Devaluation".

255. Post-War. Reconstruction-and Development Programms.-Vide explanations given in the Post-War Reconstruction and Development Estimates for the next year. . ...

256. Special Development Programme .-... The decrease in the current year's revised and the next. year's budget estimates is due to Nil provision for "Subsidy to Backward Classes in connection with Building Societies to Individuals " partly counterbalanced by increase under "Contingencies " on account of grants to aided Backward Class Hostels in respect of pay and allowances of Superintendents and increase in the rates of stipends to the inmates of the B. C. Girls Hostels.

•	43-A, Capital Outle		89 <sup>0</sup> Industrial	Development.		- ,	
			Accounts, 1948–49.	Budget Estimate, 1949–50,	Rovised Estimate, 1949–50.	Budget Estimate, 1950–51,	d'age 610, • (ivil Budg Estimates.
investment of shares in Comme	·····	-	<u></u>	· · · ·	•	0	<b>-</b>
The Bombay Wood Distillery				3,62	3,62	, <sup>,</sup>	
• · · · · · · · · · · · · · · · · · · ·	Total			3,62	3,62		- *-

257. The Bombay Wood Distillery Company, Limited.—No provision is required for the next year on this account as the full number of shares (*i.e.* 51 per cent. of the total shares) have already been purchased by Government. -

.

# XXXIX and 50, Civil Works.

## Revenue.

Page <b>54</b> , Civil Budget Estimates.	¢				Açcounts, 1948-49.	Budget Estimate, 1949–50.	Revised Estimate, 1949–50.	Budget Estimate, 1950–51.
	•	·						
	•							
	Rents	••		••	6,40	6,28	6,46	7,36
	Ferry Receipts	••		••	73	76	76	76
	Tolls on Roads	••			8	7	12	6
	Receipts from self-supporting	Workshop	8	•••	76	50	50	50
	Recoveries of expenditure	••			97	50	6,76	85
	Miscellaneous	••			8,95	4,41	7,50	14,53
	Transfers from Central Road	Fund .		••	17,71	9,14	11,92	7,04
	Transfers from Special Develo	opment Fu	nd	••	1,34		••••	• • • • •
			т	otal	36,94	21,66	34,02	31,10
			<i>Deduc</i> ≢—Refi	ınds	11	8	—12	8
			Net Tota	a	36,83	21,58	33,90	31,02

# Expenditure.

				Accounts, 1948-49.	Budget Estimate, 1949–50.	Revised Estimate, 1949–50.	Budget Estimate, 1950–51.
A. Original Works—							<u> </u>
(a) Civil Buildings	 ent Programme onstruction an	  1d Develop	  ment	34,22 1,35	20,68 	48,44 	23,77 
T1	•••		•••	2,99	50,66	34,95	20,47
B. Communications-				1			
(i) Ordinary (ii) Special Development	Programme	•••		14,36	7,44	17,98	8,36
(iii) Post-War Reconstru	iction and Develo	pment Progra		20,24	54,09	50,76	35,86
(iv) National Highways (v) Central Road Fund	• • •	•••	•••	1,44 3,91	59,09 9,14	7,72 11,82	22,48 6,94
Miscellancous		•••		26	•••••	27	
	Total	Original Worl	(#	78,87	2,01,10	1,71,94	1,17,88
B. Repairs-			-				
(1) Ordinary	•••• •••			99,18	86,21	1,22,24	80,2;
(2) National Highways	***			30,86	27,55	25,91	31,32
C. Establishment-							
Gross Charges	••••			71,11	84,57	1,00,00	94,9;
Deduct—Establishmer	at charges under o	ther Public V	Vorks	20.07			
Department heads	•••	•••	•••	26,95	62,65	-71,90	72,75
National Highways	•••	•••	••• !	2,91	7,80	3,03	4,84
	Net Tota	Establishmen	t	47,07	29,72	31,13	27,04
	(i) Ordinary			38,50	11,75	19,83	
	(ii) Post-War F	leconstruction		5,66	10,17	8,27	7,20
	(iii) National H	rt <b>L</b>		2,91	7,80	3,03	4,54

^

æ . .

·	<u> </u>	•	•		
	Accounts, 1 <del>948–4</del> 9.	Budget Estimate, 1949–50.	Rovised Estimate, 1949-50,	Budgot Estimato, 1950–51.	
D. Tools and Plant			·····	·	
(i) Ordinary	17,91	31,80	20,54	32,38 🖕	
(ii) National Highways	32	87	• 34	ощок у Ф. 54	
(iii) Deduct—Tools and Plant charges under other heads including recoveries	1,97	6,99	6,72		
Total Tools and Plant	16,26	25,68	14,16	24,10	
E. Grants-in-aid-	—————— 				
(i) Ordinary	19,78	19,13	24,56	22,97	
	8		10	10	
(iii) Post-War Reconstruction and Development Programme	1	••••	••••		
Total Grants-in-aid	19,87	19,13	24,66	23,07	
F. Suspense		15	1,18	16	
G. Charges in England					
(i) Ordinary	13,34	72	69	n	
(ii) Post-War Reconstruction and Development Programme	••••				
(iii) Deduct—Establishment charges under other Public Works Department heads	1,23	-1,79	2,01	2,08	
Net Total in England	12,11	1,07	1,32	1,97	
Deduct—Savings on account of percentage cut on travelling expenditure and contingencies				о — 1,47	
Deduct-Savings on account of percentage cut on establish- ment charges (Pay and dearness allowance)				6,85	
Deduct—Lump sum deduction for probable savings		20,00		•	
4dd—Expenditure met from subvention from Government of India and transferred from "81-Civil Works"				: 1,30,00	
	2,91,62	3,68,47	3,89,90	4,23,48	
Charged	4,39	δ,62	5,68	4,12	
Voted	2,87,23	3,62,85	3,84,22	4,19,36	

#### Revenue.

258. Rents.—The increase in next year's budget is due to inclusion of receipts from merged States for the full year.

259. Recoveries of Expenditure.—The increase in the revised estimate is due to recoveries of establishment and tools and plant charges on village water supply works and relief camp works for displaced persons, carried out through the agency of the Public Works Department.

260. Miscellaneous.—The increase in the revised estimate is due to larger receipts on account of the merger of States. The increase in next year's estimate is mainly due to anticipated receipts of 6,66 on account of donations for certain major works.

261. Transfers from Central Road Fund.—The estimates under this minor head are equal to the estimates of expenditure on "Works" and "Grant-in-aid" under "50-Civil Works" met from the Central Road Fund.

262. Transfers from Special Development Fund.—Special Development Fund has ceased to operate with effect from 1946-47 except in the case of tackward class schemes. MC-III Bk H 2003-12a

## Expenditure.

• 263. Explanations for variations in the estimates under the minor head "Post-War Reconstruction and Development Programme" are given in the separate estimates for that programme. Variations in the estimates under other minor heads are explained below :---

264. Civil Buildings (Ordinary).—The increase in the revised estimates is due to taking up of works in the States merged with this State and also due to certain urgent works undertaken during the course of the year.

265. Communications (Ordinary).—The increase in the revised estimate is due to certain urgent road works undertaken during the course of the year and also owing to taking up of urgent road works pertaining to the merged States during the current year.

266. Communications (Central Road Fund).—The increase in the revised estimate is due to the authorisation of expenditure on certain urgent works undertaken during the course of the year.

267. Miscellaneous.—The increase in the revised estimate is due to certain urgent works taken up in the current year.

268. Repairs (Ordinary).—The increase in the revised estimate is due to urgent additional repair works undertaken during the current year and also due to taking up of certain special repair works due to damage caused by floods. The decrease in the next year's budget estimates is due to the fact that the special repairs in respect of roads are to be financed from "Provincial Road Fund".

269. Establishment.—The increase in the revised estimates is due to the opening of 2 Circles, 6 Divisions and 27 Sub-Divisions on account of the increase in the engineering activities and also due to the taking over of works in the States which have since merged with this State. The decrease in the next year's budget estimate as compared with revised estimate is due to the proposed curtailment of engineering activities on account of financial stringency.

270. Deduct-Establishment charges under other Public Works Department heads.—The charges vary with the works expenditure under other Public Works Department heads. The increase in the revised estimate is due to more expenditure on works under the head "81-Civil Works". The increase in the next year's budget as compared to the current year's budget is due to more expenditure on works mainly under "68" and "81".

271. Tools and Plant (Ordinary).—The decrease in the revised estimates is due to less machinery and articles of tools and plant likely to be received during the current year. The increase in the next year's budget estimates is due to the provision for the purchase of machinery from foreign Countries.

272. Deduct—Tools and Plant charges under other heads.—The charges vary with the works • expenditure under other major heads. The decrease in the revised estimate is due to slowing down of the works to meet the need of the present financial situation.

<sup>c</sup> 273. Grants-in-aid (Ordinary).—The increase in the revised and budget estimates is due to the additional expenditure being authorised for payment of grant-in-aid to the District Local Boards to meet the expenditure on road works in their jurisdiction.

274. Charges in England.—(i) The decrease in the next year's budget is due to less expenditure on leave salary and deputation pay and also less expenditure on books and periodicals.

275. (ii) Deduct-Establishment charges under other Public Works Department heads.-The increase in the revised estimate is due to more expenditure on works under "81-Civil Works". The increase in the next year's hudget estimate as compared with the revised estimate is mainly due to more expenditure under "68-Construction", "18-Irrigation", and "81-Civil Works".

9<u>2;</u>

# NOTE ON THE BUDGET PROVISION AND FINAL DEBIT OF EXPENDITURE ON PUBLIC WORKS DEPARTMENT ESTABLISHMENT AND TOOLS AND

PLANT CHARGES.

Jourse of

2 . 221

276. The staff of the Public Works Department does work which is accounted for under many major heads, e.g., revenue heads "XVII", "18", "39", "50", "51", "52-A" and "XLI", capital heads "68", "70", "80" and "81", deposit heads such as the Provincial Road Fund. In order to account for the establishment and tools and plant charges under each head, the following procedure is in force.

Where any special establishment and tools and plant are required under one head only they are booked direct under that head. So far as deposit heads and works for other Government excepting Defence Department works are concerned, the establishment and tools and plant charges are first debited to "50" and then recovered on a definite percentage basis, namely 24 per cent. establishment and 3 per cent. tools and plant which represent the average of the incidence of such costs. In respect of Defence Department Works establishment and tools and plant charges have been levied at only 18.5 per cent. and 2 per cent. respectively. For the remainder, the establishment and tools and plant charges are debited, in the first instance direct to head 550 Civil Works 70 and are then distributed to each major head on a percentage basis.

However, in making the distribution for establishment charges the cost of works and repairs under di XVII " is doubled in order to allow for the cost of supervising the work of the purely revenue establishment. The share of the establishment and tools and plant charges debitable to "39", "54-A" and "70" which are not Public Works Department heads is treated as a recovery of expenditure under "50-Civil Works" and the domand in respect of these charges is shown under the respective heads concerned or As regards the remaining heads with which the Public Works Department is directly concerned, the demand for the ordinary establishment, etc., charges is made under "50-Civil Works" only.

With a view to maintenance of separate accounts for expenditure on Post-War Reconstruction Schemes and National Highways, new minor heads "Post-War Reconstruction and Development Programme" and "National Highways" were opened. As, however, there are now no separate Establishment and Tools and Plant exclusively for the Post-War Reconstruction and Development Programme Works, it has since been decided that all the gross Establishment and Tools and Plant charges hitherto shown separately under the minor heads. Ordinary," and 'Post-War Reconstruction and Development Programme' should, hereafter, be recorded under the head "50. Civil Works Ordinary." These charges are, however, exhibited separately under 'Ordinary and 'Postwar Reconstruction is proportion to the corresponding Works Expenditure under the major head "50-Civil Works" for the purpose of distribution and accounting procedure only. The charges for National Highways have, however, been shown separately.

As irrigation is treated as a commercial department, the heads "XVII", "18" (Public Works Department) and "68" are also debited with pensionary charges calculated at a certain percentage fixed by Government every year on the cost of the ordinary establishment charges by a credit to the head "55-Superannuation, etc." where pensions of all Government servants are initially debited.

The cost of Special Establishment and Tools and Plant under "XLI" is initially debited to that head and then distributed under the heads. "XLI" and "81-A-Ordinary" in proportion to the works expenditure under these heads, as the staff under "XLI" does work for both the heads. In addition to this, secretariat and supervision charges are also levied under these heads on cortain percentage basis.

The cost of Special Establishment and Tools and Plant of the Electric Grid Department is initially debited to the major head "52-A—Other Revenue Expenditure connected with Electricity Schemes—Post-War Reconstruction and Development Programme", and then distributed under the major heads "52-A—Other Rovenue Expenditure etc.— Post-War Reconstruction and Development Programme" and "81-A—Capital Outlay on Electricity Schemes—Post-War Reconstruction and Development Programme in proportion to the Works expenditure under these two major heads, as the Special Establishment and Tools and Plant are for both the heads. In addition to this, Secretariat charges at 1 per cent: on the Works expenditure are levied under both the major Heads: Secretariat (iii)

	<u>i aansi -</u>		÷				nitest at a	Care and the second sec
401: <u>556</u>	002.5%	१४९२,८४ <del>१९९३,८४</del>	t januariteeringen die	i. Betal	Accounter-	Budget Estimate,	Boyised -:. Estimate, 1949-50.	Estimater 1950-51.
	• • •	1	• • •	1	19 <del>48–49</del> . 2	1949-50. 0 3	1990-00. Isodor treamin (51 4	
Section 8	8,53,900	2,93,700	<u>.</u>	. Intol	··· ··	·	Lecture instruction	(ajaret 2 (4)
	1		; ; ;	- Preset	reasest Band to	ulmi <b>nderRei</b> geriks	anto i Brock z	and the start
(i) <sup>(</sup> Trigation H	6a.đé) 🚟 🕈	1005.14.E	8	. basil	 	••	alfold of a	zzał)
<sup>@</sup> X♥Ⅱ "	1800,8	4,909	•			•••	्रा E-ad (त्रज्ञ क्यू क	37.012
(a) Special	Establishment			. Voted		, 14, 14, 200	14,87,000	15,57,200 06
(b) Ordina Marci Charge	y Establishment (nf s in India	Charges calcula	ted on percents	age basis : Laso 7 Voted	•	4,60,000	1219105 (ACC) (ACE) 6,00,200	4,61,200
•	s in England		• • • •	Voted wit as	anner af de tree		113 m 1. 16,300 7	
(c) Pension	ary charges	••	• •	Voted		93,700	1,02,000	1,00,800 zum
(d) Collecti direct	on charges and C receipts	ivil Department	in respect o			76,000	ts ( , <b>7<u>6</u>,000), ∧</b>	

•	•			9 <u>4</u> 0			• •		
•						Accounts, 1948-49:	Budget Estimate, 1949–50.	Revised Estimate, 1949–50	Budget Estimate, 1950–51.
e	l					2	3	4	5
•									
e .	•					Rs.	Rs.	Rs.	Rs.
" 18 "—									
(a) Special Establishment (or	dinary)		••	Voted	••		1,25,200	1,08,000	1,56,40
Special Establishment (Pe Development Programm	ost-War Reco e)	onstruction	and	Voted	  -  -		1,67,400	1,64,100	3,01,60
(b) Ordinary Establishment (		ted on perc	entage	basis :	-		•		
Charges in India	••	••	•• `	Voted	• •		61,300	1,05,100	7,74,20
Charges in England	••	••	•• `	Voted	••	1	1,700	3,000	22,20
(c) Pensionary charges	••	••	•• `	Voted	•••		17,300	66,500	16,10
(d) Collection charges in Cir direct receipts	vil Departmer	it in respec	t of 	Voted			4,500	4,500	4,50
" 68 "—		c				]			
(a) Special Establishment	• •	••	1	Voted	•••			22,000	48,90
(b) Ordinary Establishment (	Charges calcula	ted on perc	entage	basis :	-			1	
Charges in India	••	••	1	Voted	• •		22,31,600	29,25,500	29,67,40
Charges in England	••	••	•• '	Voted	••		63,800	83,600	84,60
(c) Pensionary charges	••	••	•••	Voted	•••		1,14,800	1,50,800	1,50,80
) Civil Works :—									•
" 50 "—				•			- 		
(i) Establishment chargesO	rdinary				ĺ				
Charges in India	••	••	••		••		11,75,100	30,73,800	15,00,00
Charges in England		••	••				57,300		1,33,10
(ii) Establishment Charges (i programme)	Post-War Rec	onstruction	and D	evelopm	ent				
Charges in India	••		••	Voted			10,17,000	18,27,200	7,19,50
Charges in England	••	••	••	Voted			49,600	49,000	63,90
(iii) Establishment Charges, l	National High	ways	••	Voted			7,79,800	3,03,000	4,84,20
" <b>81</b> "—	, C	-							
Ordinary Establishment char	rges calculated	d on percen	tage b	asis :					
Charges in India	••	••	••	Voted			33,47,500	33,66,000	28,74,40
Charges in England	••	••	••	Voted			95,600	96,200	82,20
B) Bombay Development Schem	e								
" 51 "					Ì				
(a) Special Establishment	•• -	••		Voted	••		2,93,700	3,53,000	3,43,60
(b) Ordinary Establishment	charges calcul	ated on perc	entage		-				
Charges in India	••	• •	••	Voted	•••		1,61,200	2,25,700	1,91,90
Charges in England	••	••	••	Voted	•••		4,600	6,500	5,50
" 80 "—		•							
(a) Special Establishment	••	••	••	Voted	• •		5,500	5 <b>,</b> 500	5,50
(b) Ordinary Establishment	Charges calcu	ilated on pe	rcentag	ge basis	:	ĺ	-		
Charges in India	••	•••	••	Voted	••		••••	••••	
Charges in Ergland				Voted			•		

The statement of the second

	•	·				Accounts, 1948-49.	Budget Estimate, 1949–50,	Revised Estimate, 1949-50.	Budget Estimate, 1950-51.
-	1	·	<b>-</b>			2	3	•	5
4) Electric Heads—						Rs.	Re.	Rs,	Rg.
"XLI"							•		*
(a) Special Establishment				Voted			e 700	0.000	0 0 K1 000
(b) Ordinary Establishment cha		lated on narcant	•••				6,700	8,000	2,51,800
(b) Ordinary Establishmont on	11809 00100	acon on beloont	ago	Vasta :					
Charges in India		u + 4	•••	Voted			3,000	3,000	3,000
Charges in England	•••	***	•••	Voted			100	100	100
(c) Secretariat charges	•••	•••	•••	Voted			1,500	1,500	7,500
(d) Supervision charges	•••	•••	•••	Voted			900	850	4,900
Deduct-Share of cost of "81-A-Ordinary"	Special 	Establishment	<b>tr</b> a 	unsforred	to 		3,500	5,400	
52-A "									
(a) Special Establishment—						•			
(i) Charges in India	•••	***	•••	Voted			18,53,100	13,79,000	22,84,600
(ii) Charges in England	•••	•••	•••	Voted			12,100	4,000	3,000
(b) Secretariat charges	•••		•••	Voted			1,300	1,300	1,300
Deduct-Share of cost of "81-A, El ciricity Schema ment Programme"-	f special cs—Post-F	Establishment Var Reconstructi	t ti ion	ansferred and Devel	to op.				
(i) Charges in India	•••	•••		Voted					
(ii) Charges in England	•••	•••	•••	Voted			—12,000	4,000	
"81-A, Eliciticity Schemes-Orda	inary"—			,					
Share of the cost of Special Est	tablishmer	nt under '' XLI	".	••			3,500	5,000	
Secretariat charges	•••	•••	•				1,300	3,000 →	,
Supervision charges				••			800	1,000	· · · · · ·
"81-A, Electricity Schemes-Po Programme "	st-War R	econstruction a	nd	Developm	ient				•
Share of the cost of Special Est	tablishmer	nt under '' 52–A	"—						
(i) Charges in India	•••	•••		••			18,41,000	13,71,000	22,82,000
(ii) Charges in England	•••	•••		••			1,200	4,000	3,000
Secretariat charges	•••	•	•	••			2,05,500	2,19,000	<b>3,3</b> 7,000
				Total	F		1,37,03,400	1,66,60,150	1,56,40,700

# NOTE EXPLAINING VARIATIONS IN THE DEMAND FOR THE PUBLIC WORKS DEPARTMENT ESTABLISHMENT FOR THE YEAR 1950-51.

278. The tetal gross estimated cost of the Public Works Department establishment for the year 1950-51 is Rs. 1,81,20,000 (Voted) while total net estimated cost is Rs. 1,56,40,700 (Voted).

279. The following table shows the variation between the figures of the cost of establishment for the years 1948-49, 1949-50 and 1950-51 :--

•	Accounts, 1948-49.	Budget Estimate, 1949-50.	Revised Estimate, 1949-50.	Budget Estimate, 1950-51.
	Rs.	Rs.	Rs.	Rs.
1. Total establishment charges excluding pensionary charges	• • • * * *	1,61,27,600	1,81,65,450	1,91,81,400
2. Deduct—Establishment charges recovered from other Government	8,	26,49,700	→18,95,600	
Departments, etc. 3. Net Establishment charges excluding pensionary charges	• • • • • • • • • • • • • • • • • • • •	1,34,77,900	1,62,69,850	1,53,78,000
4. Pensionary charges of Irrigation Department	•••	2,25,800	3,19,300	2,67,70
Total		1,37,03,700	1,66,60,150	1,56,40,700

Item 1.—Total establishment charges excluding pensionary charges.—The increase in the revised estimate is mainly due to the opening of two Circles, six Divisions and twenty-seven Sub-Divisions on account of the increase in the engineering activities and also taking over of works in the States which have since merged with this Province. The increase in the next year budget as compared with the revised estimate is due to the reasons as stated above.

Item 2.—Deduct establishment charges recoverable from other Governments, Departments, etc.—The charges vary with the works expenditure under other Public Works Department heads. The decrease in the revised estimate is due to less works expenditure under the several heads especially under 39-Village Water Supply and National Highway Works than budgeted for. The increase in the next year's budget estimate is due to more works expenditure on works under the several heads especially Under Provincial Road Fund.

•		NOAD FU	$ND_{\bullet}$	•		
					•	Rs. °
Opening balance on 1st April 1948	•••	***	***	•••	s 	6,08,744
Receipts in 1948–49	•••	***	***	•••	•••	+17,96,045
		<b>.</b> .		•		
· · · · ·			• •			24,04,789
Expenditure in 1948–49	•••	•••		•••	•••	
Balance on 31st March 1949	•••	***	<b></b> ,	•••	•••	6,33,533
Estimated receipts in 1949–50	•••	•••		<b>.</b>	•	+9,37,000
						15,70,533
Estimated expenditure in 1949-50	•••	•••		•••	•••	—11,92,000
Estimated balance on 1st April 1950	•••				•••	3,78,533
Estimated receipts in 1950–51	•••	•••	• *	•••	•••	+7,47,000
· · · ·						11,25,533
Estimated expenditure in 1950–51	•••	••• •	••• ·	•••	•••	7,47,000
Estimated balance on 31st March 1951	•••	•••	•••	•••	•••	<sup>3</sup> 3,78,533 <sup>'</sup>
					-	

# PRO FORMA ACCOUNT OF THE RECEIPTS AND EXPENDITURE FICM CINTEAL ROAD FUND.

ino-r Bk H 2003-13

· ·

# DETAILS OF THE BUDGET ESTIMATES FOR TOOLS AND PLANT UNDER "50-CIVIL WORKS" FOR THE YEAR 1950-51.

	00 01 111 11 0.			TINE IO			
C N	ame of Officers.						Amount.
Superintending Engine	eer, Bombay Cir	cle.	•••	4 <b>.</b>	•••	· •••	Rs. 59,000
Superintending Engine	eer, North Gujar	at Circle	*** ***	••• •••		•••	1,07,880
Superintending Engine	eer, South Gujar	at Circle	•••	•••	•••	•••	81,160
Superintending Engine	eer, Central Circl	le	•••	•••	•••	•••	70,550
Superintending Engine	er, Southern Cir	rcle	•••	•••	•••	· •••	1,92,550
Superintending Engine	er, Deccan Irrig	ation Circ	cle	***	***	•••	60,650
Superintending Engine	er, Eastern Circ	le	•••	•••	•••	•••	91,890
Superintending Engine	er, Karnatak Iri	rigation C	irclé		2	•••	53,160
Superintending Engine	er, Koyna Irriga	tion Circ	le ···		۲. ۲. ۲. ۲. ۲. ۲. ۲. ۲. ۲. ۲. ۲. ۲. ۲. ۲	***	4,800
Electrical Engineer to (	Government		•••	•••	•••	•••	73,360
Public Health Engineer	to Government		•••	•••	***	•••	9,000
Machinery ordered from	n Foreign Count	ries	•••	•••	· . ••• .		25,00,000
National Highways	•	··· ···	•••	• •	***	•••	53,800
· · · · ·		· •			. Total	•••	32,91,800
• • • •	DISTRIBUTIO	ON OF THE	E ABOVE TOT	AL.	•	•	
<sup>-</sup> Provincial Road Fund	•••	•••	•••	***	***	•••	Rs. 2,24,400

Ordinary Village Water Supply (Local Self-Governr	(Post-War nent and Pi	Re-constru iblic Health	iction and Departmen	Developme at).	ent Program	 nme)	
50-Civil Works	•••	•••	•••	•••	•••		26,09,80
National Highways	•••	 	•••	•••			53,80
51-Bombay Development	Scheme	•••	•••	•••	•••	•••	16,400
XLI—Receipts from Elect	ricity Scher	nes—					
Deduct-Working exp	enses	•••	•••		***	* • •	30(
54-A-Famine Relief	•••	•••	•••	•••	•••	•••	
31-Capital Account of Civi	il Works ou	tside the Re	evenue Acco	unt			
Ordinary		•••	•••	•••	•••	•••	17,300
Post-war Reconstruct	ion and Dev	velopment F	rogramme	•••	•••		2,29,100
		Irrigation	Heads.				, -,
XVII—Irrigation, Naviga	tion etc.—						
Ordinary	•••		•••	•••		•••	19,800
Post-war Reconstruct	ion and Dev	elopment P	rogramme	•••			
18-Irrigation (Public Worl	ks Departme	ent)					
Ordinary	•••	•••	•••	•••	* • •	* • •	15,500
Post-war Reconstruct	ion and Dev	velopment P	rogramme	•••	•••		51,000
69-Irrigation —							01,000
Ordinary	•••	•••	•••	•••	•••		9,800
Post-war Reconstruct	tion and Dev	velopment P	rogramme			•••	9,800 2,44,500

**7 98** 

۲

-

Total 32,91,800

#### 99

# XL and 51, Bombay Development Scheme.

280. Up to and inclusive of the year 1938-39, receipts and expenditure for all the schemes of the late Development Department, except the Back Bay Reclamation Scheme and the Salsette and Ambernath Water Supply Schemes, appeared under these heads, the transactions pertaining to the Back Bay Reclamation Scheme being shown under the Capital head "80—Bombay Development Scheme". With effect from the year 1939-40, the revenue receipts and expenditure on repairs and maintenance of the Back Bay Reclamation Scheme are also recorded under the revenue heads "XL" and "51" Bombay Development Scheme, respectively. The revenue receipts and expenditure in respect of the Salsette and Ambernath Water Supply Schemes are recorded under the heads "XXVIII" and "39" Public Health, respectively.

## Revenue.

	•••••			1	Accounts, 1948–49.	Budget Estimate, 1949–50.	Revised Estimate, 1949–50,	Budget Estimate, 1950–51.	Page 54, Givil Budget Estimates,
1	····			¦					
Rent from properties	•••	•••	•••		16,00	15,56	17,40	16,67	
Sale of Electricity	•••	•••	•••	•	62	60	60	65	
Miscellaneous Receipts		•••	•••		18	36	82	35	
Transfer from the Special	Develop	ment Fund			•••••	•••••		41	
		Deduct	-Refunds		—3	-2	-2	2	
		•	Total		16,76	16,50	18,80	18,06	ł

Expenditure.

						Accounts, 194 8-49.	Budget Estimate, 1949–50.	Revised Estimate, 1949–50.	Budget Estimate, 1050-51.	Pages 650- <b>651,</b> Civil Budget Esti <b>mate</b>
Original Work	<b>(5</b>	•••	•••	•••		2,40	1,68	4,17	2,45	
Repairs	•••	•••	•••	•••		7,84	7,09	8,73	. <b>8,50</b> *	
Establishment	<u>}</u>					1			<b>9</b>	,
Ordinary	•••	•••	•••	Voted	•••	1,76	1,61	2,26	1,92	, ,
pecial	•••	•••	•••	Voted	•••	3,22	2,98	3,59	3,45	
Fools and Play	nt	•••	•••	•••	•••	14	14	19	. 16	
Charges in En	gland	•••	***	Voted	•••	5	• 4	6	6	
Special Devel	opment P	rogramme	•••	•••	••••	••••	•••••	•••••	41	
Savings on ac (pay and de	ecount of earness all	percentage ( lowance)	eut on esta	blishment ch 	ırges	••••••			19	
Savings on action (other than allowance)	permanen	at travelling	ut on trave allowance 	lling expend and convey 	ture ance 	•••••	I		2	
			Tota	al Voted		15,41	14,44	90,60	16,74	

## \* The approximate distribution of this will be as under :---

	Executive D	vision.			Buildings.	Communi- cations.	Miscel- lancous.	Total.
Presidency North Thana	 			•••	2,97 1 3	  23	4,69 	7,66 1 31
South Thana Electrical	•••	•••	•••	··· ···	. 52			52
			Toʻal		3,53	28	4,69	8,50

#### 100

#### Revenuc.

. 281. Rent from Properties.—The estimates for the current year's revised and the next year's budget have been framed on the basis of progress of current and past years' actuals.

.

232. Sale of Electricity.—The increase in the next year's budget estimate is due to anticipated increase in demand for electricity.

233. Miscellaneous Receipts.—Increase in the revised estimate for the current year is due to recovery of rent from the Military Department for 1948-49 to be adjusted during the current year.

234. Transfer from the Special Development Fund.—The estimate under this minor head is equal to the expenditure on the Scheme under "Special Development Programme" under "51, Bombay Development Scheme".

#### Expenditure.

235. Original Works.—Increase in the revised estimate for the current year is due to certain urgent works taken up during the year.

233. Repairs.—Increase in the revised estimate for the current year and the budget estimate for the next year is on account of payment of additional taxes to the Bombay Municipality.

237. Establishment (Special).—Increase in the revised estimate for the current year is due to payment of dearness allowance at enhanced rates and payment of arrears of house rent allowance. The small decrease in the next year's estimate as compared with the current year's revised is due to the absence of provision for arrears.

233. Special Development Programme.—The next year's budget estimate under this minor head represents expenditure on the works, viz., Survey, layout, construction of small roads and filling in low-lying plots in connection with the "Kherwadi Scheme". (Please see new Item No. 113.)

289. For the purposes of appropriation, establishment charges (1,98 voted) and tools and plant (16 voted) have been included under "50-Civil Works" and the remainder, viz., 14,60 has been included under this head.

r

XLI, Receipts from Electricity Schemes.

			Accounts, 1948-40.	Budgot Estimato, 1949–50.	Revised Estimato, 1919–50.	Budget Estimato, 1950-51.	Paga 55 ( 78 Civil Bulgot Estimator
Hydro-Electric Scher	ncs.						
A-Bhatgar Hydro-Electric Supply Schem	c					, , , , , , , , , , , , , , , , , , ,	<i>₽</i>
(i) Gross Receipts-Sale of powor	•••		58	60 •	ა 60	70	
(ii) Deduct-Working expenses	***	•	17	-21	-21		
	Net Receipts		41			49	-
Thermo-Electric Scheme.				<u> </u>	· · · · · · · · · · · · · · · · · · ·		
B-Hubli Electric Supply Undertaking-							
(i) Gross Receipts-Sale of power	•••		1,57	2,00	2,00	2,00	
(ii) Deduct-Working expenses	•••		-1,10		1,95	1,70	
	Net Receipts		47	42	5	21	_
Power Houses in Gujarat Stat	<i>IR.</i>			, <u></u>	<u>-</u>	·····	-
C-Baria Power House-							
(i) Gross Receipts-Sale of Power		••••		*****	89	60	
(ii) Deduct-Working expenses	***	•••	•••••		65	1,02	
	Net Receipts	•	•••••		-20	42	
D—Himatnagar Power House—							-
(i) Gross Receipts-Sale of power					28	45	
(ii) Deduct-Working expenses	694				-46	61	
	Net Receipts	•••			18		-
E-Rajapipla Power House-							
(i) Gross Roceipts—Sale of Power	<b>M</b> +	•••	•••••	*****	90	<b>, 1,40</b>	J
(ii) Deduct-Working expenses	4			*****	63	1,24	
	Not Receipts				27	16	-
F-Santrampur Power House-							-
(i) Gross Receipts-Sale of Power	***				9	13	
(ii) Deduct-Working expesses	44 <b>F</b>			*****	20	35	
	Net Receipts			· · · · ·		-22	-
		ĺ				``	_
(i) Gross Receipts-Sale of Power	•••		*****	******	6	10	
(ii) Deduci—Working expenses	•••			••••	7		
	Net Receipts		·		 1	6	-
I—Chotta Udepur Power House—		,					_
(i) Gross Receipts—Sale of Power					20	31	
(ii) Deduct -Working expenses	444				84	1,53	
	Not Receipts	•••	·····-		64	-1,22	-
—Bansda Power House—							
(i) Gross Receipts-Sale of Power	•••	]		,	7	10	
(ii) Deduct—Working expenses		•••			36	72	

•

· · ·	<u> </u>		Accounts 1948-49.	Budget Estimate, 1949–50.	Revised Estimate, 1949–50.	Budget Estimate, 1950–51.
-Dharampur Power House						
(i) Gross Receipts-Sale of power	• •	••		••••	13	22
(ii) Deduct-Working expenses	••	••		••••	45	
•	Net Receipts				32	66
-Varsoda Power House-		-				
(i) Gross Receipts—Sale of power	••	••			1	1
(ii) Deduct-Working expenses	••	••		••••	—2	9
	Net Receipts			••••	 l	
-Radhanpur Power House-		]-		· · · · · · · · · · · · · · · · · · ·		
(i) Gross Receipts-Sale of power	••	••]		••••	17	27
(ii) Deduct-Working expenses	••	••		••••	39	27
	Net Receipt		••••		-22	
Power Houses in Baroda State.		-			-	
-Vijapur Power House	•		ŀ			
(i) Gross Receipts—Sale of Power	• • •	••	••••	••••	••••	
(ii) Deduct-Working expenses	••	••		••••		
	Net Receipts	••		••••		70 
-Gandevi Power House-						
(i) Gross Receipts-Sale of Power	••	••	••••	, <b></b>	39	60
(ii) Deduct-Working expenses	••	••	••••	· • • • •		76
	Net Receipts				39	16
-Baroda Power House-						
(i) Gross Receipts-Sale of Power	••	••	• ••••	• • • • •	2,76	4,28
(ii) Deduct—Working expenses	••	••	• ••••	• • • •	••••	
· ·	Net Receipts	• •	·	• ••••	2,76	-4;28
-Kalol Power House-						
(i) Gross Receipts-Sale of Power	••••	••	••••	• • • •	44	69
(ii) Deduct-Working expenses	••	••		•	••••	
The state of the state of the state	Net Receipts	•••	·	·····	44	69
Power House in Janjira State.						
(i) Gross Receipts—Sale of Power	• •	••		• • • •	17 .	26
(ii) Deduct-Working expenses	••	••			40	60
Power House in Kolhapur State.	Net Receipts	••			23	34
R—Kolhapur Power House—						
(i) Gross Receipts—Sale of Power	••	••			94	1,45
(ii) Deduct—Working expenses		••	{······			
Electric Grid Department	Net Receipts	••			94	27
S-Electric Grid Schemes-					.]	
(i) Gross Receipts—Sale of Power	••	•			••••	1,14
(ii) Deduct—Working expenses	••	• •			••••	
	Net Receipte	•				1,14
0.**	Total, XLI		87		2,97	2,06

• .

290. A-Bhatgar Hydro-Electric Supply Scheme. The increase in the budget estimate for the next year under "Gross Receipts" is due to the increased consumption of electricity by the present consumers.

For purposes of appropriation, out of the total provision of 21 under "Deduct—Working Expenses" for the next year, ordinary establishment and tools and plant charges of 4 have been included in the demand under the head "50, Civil Works" and the remainder, viz., 17 has been included in the demand under this head.

291. B—Hubli Electric Supply Undertaking.—This Undertaking has been taken over by Govern; ment in the year 1944-45. The budget estimates of expenditure and revenue of this Undertaking, upto 1946-47 were shown under the head "81-A, Capital Outlay on Electricity Schemes". It was then decided that revenue accounts in respect of this Undertaking should be opened under the head "XLI".

The budget estimate for "Working Expenses" for the current year is 1,58. The increase in the revised estimate is due to special repairs to the plants at the Hubli Electric Supply Undertaking and expenditure on stock. The increase in the next year's budget estimate is due to additional provision for meeting the increase in the work charged staff and consumption of diesel oil and other stores.

292. Sub-Major Heads C to R.—The current year's revised estimates and the next year's budget estimates under these heads represent receipts and expenditure on account of the State owned power houses in the merged States areas.

293. S—Electric Grid Schemes.—It has been decided that the revenue receipts in respect of each Electric Grid Scheme should be recorded under "XLI" from the year 1949-50. The budget estimate for the next year under this head represents receipts on account of the Electric Grid Schemes. The receipts in respect of these Schemes for 1949-50 are, however, shown under the head "81-A—Capital Outlay on Electricity Schemes—Deduct—Receipts and recoveries on capital account".

Deduct—Working Expenses in respect of these Schemes have been provided for under "52-A—Other Revenue Expenditure connected with Electricity Schemes" and "81-A—Capital Outlay on Electricity Schemes" respectively.

104 . • 52-A, Other Revenue Expenditure connected with Electricity Schemes.

.

Pago 652 Civil Budget Estimates.	• • • •	Accounts, 1948-49.	Budget Estimate, 1949–50.	Revised Estimate, 1949–50.	Budget Estimate, 1950-51.
	Post-War Reconstruction and Development Fund	1,47	1,43	1,41	2,69,70

.

294. See explanation in the Post-War Reconstruction and Development Programme Estimates for the year 1950-51.

.

۰.

•			Accounts, 1948-49.	Budget Estimato, 1049-50.	Rovised Estimyte, 1949–50.	Budget Estimate, 1950–51.	- Page 653, Civil Budget Estimatos.
Works Establishment, Too	Electricity Ncheme.				• 68	•	
		Total .			68		-

# 53, Capital Outlay on Electricity Schemes met out of Revenue.

105

295. This head has been opened from 1939-40 to record Capital Expenditure on Electricity Schemes financed from Ordinary Revenues.

296. The revised estimate for the current year represents expenditure on purchase of a generating set for the Dharampur Power House and additions and alterations to the electric installations at the Nira and Lonand Sub-stations respectively.

# XLIII, Transfer from Famine Relief Fund and 54, Famine.

	а. А.			h	lever	nue.			
ge 79, vil Budget timates.	· · · · · · · · · · · · · · · · · · ·		·			Accounts, 1948-49.	Budget Estimate, 1949–50.	Revised Estimate, 1949–50.	Budget Estimate, 1950–51.
		<u>:</u>			-				
	Transfer from Famine	Relief Fur	nd	. •••		3,30	2,62	12,72	3,12
				Total		3,30	2,62	12,72	3,12
ge 653, vil Budget timates.				E	xper	nditure.	1		, 
						Accounts, 1948–49.	Budget Estimate, 1949–50.	Revised Estimate, 1949–50.	Budget Estimate, 1950–51.
	54-A, Famine Relief ASalaries and Estab BRelief Works	lishment	· · · · · · · · · · · · · · · · · · ·	<b></b> 	•••	72 1,68	1,00 4,50	3,95 19,00	70 1,00
	– D—Gratuitous Relief		•••	•••		2,40	5,00	14,28	1,30
	F-Miscellaneous	•••	•••	•••	]	15,26	40,60	55,00	10,03
	Savings due to per other than perm ance allowance Savings due to per `(pay and dearne	anent trave and conting centage cut	lling allo gencies on esta	wance and conv	vey-	·····		·····	<sup>.</sup> 4
		Total	, 54-A,	Famine Relief		20,06	51,10	92,23	12,99
ſ	c 54-B, Transfers to Fami	ine Relief l	Fund		••••			·····	·····
			Tot	al, 54, Famine		20,06	51,10	92,23	12,99
				Voted		20,06	51,10	92,23	12,99

#### Revenue.

297. The amounts representing interest and other recoveries of famine relief expenditure in the Famine Relief Fund are transferred to the revenue account under the head "XLIII, Transfers from Famine Relief Fund" for meeting the direct and indirect expenditure on Famine in each year. The current year's revised estimate and next year's budget estimate are based on the amounts of the famine fund receipts which will be available for this purpose.

#### Expenditure.

293. 54-A, Famine Relief.—The increase in the current year's revised estimate is due to prevalence of acute famine conditions in the State. Famine conditions are not expected during the next year, except in some parts of Mehsana and Ahmednagar districts.

299. 54-B, Transfer to Famine Relief Fund.—Under Section 7 (1) of the Bombay Famine Relief Fund Act, the accounts of the fund shall be made up at the end of each financial year, the securities belonging to the fund being valued at their market value on the last day of each year. Section 7 (3) of the Act provides that if the accounts so made up show that the balance in the fund at the end of such year falls short of Rs. 63 lakhs, the deficiency shall be made up from the revenue of the province. No provision was made in the current year's budget as it was not possible to forecast the market value of securities so far in advance. For the same reasons no provision has been made in the next year's budget estimates. The current year's revised has been placed at 'Nil' as it is expected, on the basis of the information available at present, that there will be no deficit in the Fund at the end of the current year.

		Accounts, 1948–49.	Budgot Estimato, 1949-50.	Rovised Estimate, 1949-50,	Budget : Estimate, 1951-51.	Pago 654, Civil Budgot Estimatus.
Privy Purse of the Rulers				• 68,75	• 94,60	
Allowance to relatives of the Rulers		•••••		9,52	- 11,17	
Cash allowances, Political Pensions, etc.			······	3,39	4,26	_
	Totals			81,66	1,10,03	
	Charged		•••••	U8,75	94,60	-
	Voted	•••••		12,91	15,43	

# 54-A, Territorial and Political Pensions.

300. In all 55 States (including Baroda and Kolhapur) and 254 estates and talukas have merged with the State of Bombay. Rulers of all the States and also 9 Talukdars who have expressed their option to that effect are eligible for privy purses. The amounts of these privy purses have been fixed by the Government of India, Ministry of State. The privy purse of H. H. the Maharaja of Baroda has been fixed at Rs. 26,50,000 per annum and that for H. H. the Maharaja of Kolhapur has been fixed at Rs. 11,00,000 per annum inclusive of Chhatrapati allowance of Rs. 1,00,000 per annum. The remaining States and Talukas can be divided into three categories, *i.e.*, (*i*) those whose rulers are in 'receipt of privy purse in excess of Rs. 1,00,000 per annum, (*ii*) those whose rulers are in receipt of privy purse exceeding Rs. 50,000 per annum, and (*iii*) the remaining States whose rulers are in receipt of privy purse exceeding Rs. 50,000 per annum, and (*iii*) the remaining States whose rulers are in receipt of privy purse annum. There are 18 States in the first category, 11 States in the second category and 31 States and Talukas in the third category. In case of certain Rulers, the privy purses were fixed during the year 1949-50, and therefore the revised estimate provides for the payment of arrears of the privy purses for the year 1948-49.

301. According to Article 291 of the Constitution of India the payment of privy purses guaranteed or . assured by the Governmet of India is charged on and payable out of the Consolidated Fund of India > and where the territories of an Indian State are comprised in a State such contribution is recoverable from the State, as may be determined by the President. Pending the settlement of the procedure for payment of privy purses in the light of the provision of the Constitution, the full provision is made in the Bombay State budget on that account and expenditure is shown as "charged". The expenditure on account of allowances to relatives and cash allowance and political pensions is shown as voted. In addition provision has also been made for allowances and jiwais to certain relatives of Rulers. The provisions under the major head represent expenditure on privy purse of Rulers and allowances to their relatives and cash allowances and political pensions of Rulers.

## 108-

# XLIV and 55, Euperannuation.

#### Revenue.

Page 79, Civil Budget Estimates.				•	Accounts, 1948–49.	Budget Estimate, 1949–50.	Revised Estimate, 1949–50.	Budget Estimate, 1950–51.
	Contributions for pension	ons and gra	tuities	,	 6,18	6,63	5,98	6,04
	Miscellaneous	•••		•••	 2,83	1,00	1,50	1,50
	Receipts in England	•••	•••	•••	 	1	1	1
	Deduci-Refunds		•••	•••	 	1	—1	1
				Total	 9,01	7,63	7,48	7,54

ges 5-658, vil Budget stimates.					Accounts, 1948-49.	Budget Estimate, 1949–50.	Revised Estimate, 1949–50.	Budget Estimate, 1950–51.			
¢	Superannuation and retired	l allowanc	Ce8	••••		1,25,53	1,34,71	1,52,12	1,41,57		
	Equated payments of com from capital	muted va	lue of pe	nsions transfe	erred	12,88	11,90	11,97	11,15		
	Compassionate allowances	•••	•••	•••		74	90	1,32	1,40		
	Gratuities	•••	•••	•••		44	44	49	58		
	Pensions for distinguished political considerations	and me	eritorious 	services or 	fo <b>r</b> 	9	10	10	10		
	Donations to service funds		•••	•••		29	30	30	30		
	Donations to Provident Fu	nds	•••	•••		21	32	67	83		
	Government Contribution pension Rules	payable :	under the	• I. C. S. fa 	mily 	2	2	2	2		
	Covenanted Civil Service I	Pensions	***	•••		86	1,07	1,09	1,10		
	Post-War Reconstruction a	nd Devel	opment p	rogramme	•••	17	62	42	84		
	Charges in England	•••	•••			27,52	26,26	30,23	30,13		
	DeductActual amount Governments	of pensio	ons recov	vered from	other		•••••	4,59	4,53		
	Deduct—Pensionary charg ments	es transfe	rred to Co 	ommercial De 	part- 	1,04	2,26	2,68	3,14		
				Tota	al	1,58,32	1,74,38	1,91,46	1,80,34		
				Charged	- 	5,83	6,09	6,99	6,61		
				Votec	a	1,52,49	1,68,29	1,84,47	1,73,73		

# Expenditure.

## Revenue.

302. The estimates for the current year's revised and the next year's budget have been framed on the basis of progress of current and past actuals.

## Expenditure.

۰.

303. Superannuation and retired allowances.-The estimates are based on the progress of current actuals.

304. Equated payments of commuted value of pensions transferred from capital.-Since 1926-27, the capital expenditure debited to the head "83-Payments of Commuted Value of Pensions" together with the interest accruing thereon is being repaid from revenue by equated payments spread over fifteen years. These equated payments are debited to this head. The next year's estimate is based on equated instalments in respect of actual expenditure from 1934-35 to 1948-49 and the estimated expenditure in 1949-50. 305. Compassionate allowances.—The increase in the revised and the next year's budget is on account of provision required to meet the expenditure on allowances sanctioned by the former State Governments to families of deceased Government servants.

306. Donations to Provident Funds.—The revised estimate and the next year's budget include provisions representing Government contributions to Provident Funds in respect of the State servants who opted for Contributory Provident Fund.

307. Post-War Reconstruction and Development Programme.—Necessary explanation is included in Detailed Estimates and Explanatory memorandum of the Post-War Reconstruction and Development Programme.

308. Charges in England.—The current year's revised and the next year's budget estimates are based on the latest report received from the High Commissioner.

309. Deduct—Actual amount of pensions recovered from other Governments.—The pension charges pertaining to the period prior to 1st April 1936 are being shared by Bombay and Sind in the manner specified in the Government of India (Constitution of Sind) Order, 1936. Broadly speaking Sind has to pay to Bombay the amount by which the total payment from Bombay treasuries in respect of pre-separation period exceeds 85 per cent. of the total liability of both the provinces for the period. Due to the partition of the country, the question of financial settlement of outstanding questions between this Government and Sind Government is separately under consideration. This Government is still getting recoveries from Sind Government. The estimates for the current year's revised and the next year's budget are based on the progress of current actuals.

310. Deduct—Pensionary charges transferred to Commercial Departments.—The pensionary charges which are debitable to the accounts of the Irrigation Department are shown as deductions from charges under this minor head. These charges depend upon the establishment charges and on works expenditure in a year.

# XLV and 56, Stationery and Printing.

# Revenue.

Page 80, Civil Budget Estimates.	@					Accounts, 1948-49.	Budget Estimate, 1949-50.	Revised Estimato, 1949–50.	Budget Estimate, 1950-51.
	• Stationery Receipts	•••		•••	•••	71	70	95	60
	Sale of Gazette and other	publication	E	•••	••••	1,74	1,31	2,00	1,76
	Other Press Receipts	••••				4,65	2,65	3,50	2,38
	Receipts in England	•••	•••	•••		1	1	1	1
	Recoveries of overpayment	8	•••	•*•		25	1	30	1
	Deduct-Refunds	•••		•••		•••••	1	1	1
	. `			Total		7,36	4,67	6,75	4,75

# Expenditure.

					<u> </u>		
Pages 658 o 667, Jivil Budget Estimates.	·			Accounts, 1948-49.	Budget Estimate, 1949-50.	Revised Estimate, 1949–50.	Budget Estimate, 1950–51.
				· · · · · · · · · · · · · · · · · · ·			·
¢	Stationer: Office and Stores	***	••• ••	2,57	2,00	3,11	2,57
r	Purchase of Stationery Stores		••••	. 51,68	17,25	44,72	32,00
	stationery Supplied to other Governm	ents	••• ••	••••••		3	
	Deduct—Value of Stationery supplied and Paying Departments	to other	Government	s 	—5	2	- 5
	II. Printing.						
	Government Presses	•••	••••	. 21,52	17,05	32,00	31,38
	Printing at Private Presses			. 23	7	1,13	18
	Cost of Printing work done by other G	overnmente	8 .	. Nil.			
	Deduct—Cost of Printing work don and paying Departments	e fo <del>r</del> othe 	r Government		1,00	52	82
	Charges in England	•••	••• •	. 7,80	2,15	5,17	2,89
	Savings on account of percentage on (other than permanent travelling gencies	nt on trave g allowanc 	elling allowand (a) and contin	L-			85
	Savings on account of percentage cut (pay and dearness allowance)	t on establi 	shment charge			•••••	1,52
			Total .	. 63,67	37,47	85,62	65,78

# 110

•

# Revenue.

311. Stationery Receipts.—The increase in the current year's revised estimate is due to larger supply • of articles of stationery to the private bodies than anticipated. The next year's estimate represents • normal receipts under this head.

312. Sale of gazettes and other publications.—The increase in the current year's revised estimate is mainly due to the large sale of publications of public interest. The next year's estimate represents normal receipts under this head.

313. Other Press Receipts.—The increase in the current year's revised estimate is due to supply of paper to some private bodies and the increase in work received for printing.

#### Expenditure.

314. Stationery Office and Stores.—The increase in the current year's revised estimate is mainly due to (i) the payment of certain amount of leave salary to the permanent Superintendent, Government Printing and Stationery, (ii) the continuance of certain temporary establishment for which no provision was made in the budget, (iii) the creation of certain temporary posts, (iv) the payment of arrears of pay and allowances to the staff according to their revised pay scales and allowances against the provision made for the same according to the old rates and (v) the increase in the supply of stationery articles to the several officers in the Province created as a result of the merger of States.

315. Purchase of Stationery Stores.—The increase in the current year's revised estimate is due to the purchase of paper required for (1) printing of publications like Bombay Code, etc., (2) Election work, (3) merged states presses and (4) levy scheme and also due to the purchase of typewriters etc. for the offices newly created in the merged areas. The next year's estimate is based on the assumption that there will be less expenditure in that year.

316. Government Presses.—The increase in the current year's revised estimate is mainly due to (1) the revision of pay and allowances of the staff of certain Government Presses in the Province, (2) the heavy purchase of machinery, (3) the introduction of second shift at the Government Central Press, Bombay, and the purchase of motor lorry, pully block, furniture, store articles and type cases required in connection with the expansion of the Yeravda Prison Press, Poona, (4) the printing of Government work entrusted to the private presses. The decrease in next year's estimate is due to the absence of provision for arrears of revised pay and allowances.

317. Printing at Private Presses.—The current year's revised estimates are based on the progress of expenditure incurred by the Commissioners of Divisions on printing of Government work at private presses.

318. Charges in England.—The current year's revised and the next year's budget estimates are based upon the report of the High Commissioner for India in London.

,

ia in Loi

## . 111

# XLVI and 57, Miscellaneous.

# Revenue.

			Re	evenue.		1	
• - · · ·				Accounts, 1948-49.	Budget Estimate, 1949 50.	Revised Estimate, 1949–50.	. Budget Estimate 1950-51.
• •				· · ·			
• Unclaimed deposite				12,73	6,33	6,33	10,76
Sale of old stores and materials	••	••		88	40	3,50	48
Sale of land and houses, etc.					1	••••	1
Fees for Government audit	••	••		20	33	33	27
Contributions	••	••	•••	<b>25</b> ·	27	27	27
Rents, rates and taxes	••	••		1	1	1	1
Other fees, fines and forfeitures	••	••		3,67	3,49	4,50	4,31
Recoveries of overpayments	••	••	••	13,94	1,60	2,50	<b>2,</b> 20
Collection of payments for services i	rendered	••		1,35	90	50	90
Miscellaneous	••	••		13,83	1,00	30,00	5,00
Receipts in England	••		••	19	••••	••••	• • • •
Net gain by exchange on remittance	e transactio	ons		••••		<b>4</b> 6	
Receipts from Deccan States	••	••	••	77	••••	••••	
		Total		47,82	14,34	48,40	24,21
•	Deduct-	-Refunds	[	—1,91	1,40	1,40	1,75
		Total		45,91	12,94	47,00	22,46

# Expenditure.

ages 68–680, ivil Budget istimates.	۰		Accounts, 1948–49.	Budget Estimate, 1949–50.	Revised Estimate, 1949–50.	Budget Estimate 1950–51.
C				```		
	Cost of Books and Periodicals		••••	1	1	1.
	Donations for charitable purposes	• •	21,19	3,06	9,18	3,07
	Special Commission of Enquiry	• •	15	••••	8	••••
	Petty Establishments		1,92	1,31	1,75	1,90
	Irrecoverable Temporary loans, and Advances writte	en off	8	15	10	10
	Rents, rates and taxes	••	5,67	2,47	2,47	2,17
	Contributions	• •	1,71,36	91,06	1,04,28	1,44,28
	Miscellaneous Compensations	• •	1	1	5	1
	Miscellaneous Darbar Charges	• •	2	5	4	4
	Charges in connection with the Village Panchayats A	Act	10,74	20,83	16,80	34,47
	Miscellaneous and unforeseen charges	•••	20,88	2,00,97	6,52	72
	Expenditure on displaced persons		16,12	••••	2,55	4,58
	Loss or gain by exchange	•	11		9.	
	Payments on account of Deccan States	· * .	47			
	Savings on account of percentage cut on travelling (other than permanent travelling allowance and allowance) and contingencies	expenditur conveyanc	 			
	Savings on account of percentage cut on establishm (pay and dearness allowance)	Ų		·····		50
		Total .	2,48,72	3,19,92	1,43,92	1,90,60

# 112

.

#### Revenue.

# 319. Unclaimed Deposits .--- The estimates have been framed on the basis of past and current actuals.

320. Sale of Old Stores and Materials.—The estimates under this head are of a fluctuating nature depending on old stores and materials available for sale.

321. Other fees, fines and forfeitures.—The receipts under this minor head are mainly on account of cattle pounds. The increase in the current year's revised estimate and the next year's budget, over the current year's budget is mainly due to receipts anticipated from the merged State areas, on account of Cattle pounds.

322. Recoveries of overpayments.—The revised estimate is based on the progress of actuals in the current year. The budget estimate for the next year has been framed on the basis of past and current next actuals.

323. Miscellaneous.—The increase in the current year's revised estimate is mainly due to the collection, during the year of cash balances with States merged in the Bombay State. The increase in the next year's budget estimate over the current year's budget is mainly due to receipts from Custodian fee.

## Expenditure.

324. Donations for Charitable purposes.—The increase in the revised estimate is due to increase in the payment of gratuitous relief to sufferers during the heavy rains in this State in the current year.

325. Special Commission of Enquiry.—The revised estimate is mainly due to the cost on account of (i) Legal Aid Committee to consider the question of giving legal aid to the poor at Government cost and (ii) Mofussil Forward Markets Enquiry Committee.

326. Contributions.—The increase in the revised estimate of the current year is mainly due to (i) grant-in-aid to Mofussil Municipalities on payment of dearness allowance, (ii) financial assistance to Bombay Flying Club, (iii) grant-in-aid to Sarvodaya Kala Mandir and (iv) grants to "B" Class Municipalities and Lunawada Municipality.

The next year's estimate registers an increase over the current year's budget mainly under the following items :---

(i) Grant-in-aid to Mofussil Municipalities, equivalent to 50 per cent. of expenditure incurred by them on payment of dearness allowance to their staff, 75 per cent. of non-agricultural assessment, and 15 per cent. of land revenues excluding non-agricultural assessment collected in their areas,

(ii) grant-in-aid to District Local Boards on account of expenditure incurred by them on payment of dearness allowance to their staff,

(iii) grant-in-aid to District Local Boards equivalent to (a) 15 per cent. of the land revenue collected in their areas and (b) 2 per cent. of gross forest revenue in their areas,

(iv) grant-in-aid to Local Bodies on account of revenues from fines credited to Government.

and

(v) grant-in-aid to the Bombay Flying Club.

327. Charges in connection with the Village Panchayats Act.—The current year's revised estimate is based on the progress of actuals.

The increase in the next year's budget estimate over the current year's budget is mainly under the following items. (i) Grant-in-aid on account of pay and allowances of Village Panchayat Secretaries, (ii) charges in connection with Village Panchayat elections and (iii) grant-in-aid to Village Panchayats on account of expenditure incurred by them on payment of dearness allowance to their staff.

The increase in the next year's budget under items (i) and (ii) above, is on account of (a) addition of new districts due to merger of States and (b) increase in the number of Village Panchayat Secretaries in view of policy of Government to establish Village Panchayats in all villages having a population of 1,000 and above and even in villages with a population below 1,000 provided 50 adults express a desire to have a Panchayat. The increase in the next year's budget under item (iii) above, is due to the absence of the provision in the current year's budget on account of grants equal to 50 per cent. of the expenditure incurred by Village Panchayats on payment of dearness allowance to all their employees except the Secretary.

328. Miscellaneous and Unforseen charges.—The decrease in the current year's revised estimate is mainly because of absence of provision of Rs. 2 crores on account of increased rates of dearness allowance, for which expenditure has now been spread over the respective major heads, partly counter-balanced by increase based on past and current actuals.

329. Expenditure on displaced persons—The increase in the revised estimate for the current year and the budget estimate for the next year is mainly due to (i) part of expenditure on Relief measures for displaced persons viz. Staff under the "Directorate", under the Collectors and under the Superintending Engineers being debited to this Government, (ii) entire expenditure on "Custodian of Evacuee Property" being borne by this Government and (iii) 50 per cent. of expenditure on the pay and allowances of the non-displaced persons, employed in connection with the "Rehabilitation Schemes" duly approved by Government of India, being debited to this Government.

.

мо-ш Вк Н 2003—15

# 114

# XLVI-A, Receipts from Road Transport Scheme.

Revenue.

Page 82, Oivil Budget Estimatcs.	• • • • • • • • • • • • • • • • • • •				Accounts, 1948–49.	Budget Estimate, 1949–50.	Revised Estimate, 1949–50.	Budget Estimate, 1950–51.
	e Oross Receipte	•			- 48,22	3,90,48	2,00,00	
	Deduct-Working exper	1965	••	•• ••		-2,81,11	-1,93,02	* • • •
	Net-Receipts		••		17,44	1,09,37	6,98	
	: ·			Total	17,44	1,09,37	6,98	

# 57-B, Capital Outlay on Road Transport Scheme financed from Ordinary Revenue.

# Expenditure.

Page 680, Civil Budget Estimates.		Accounts, 1948-49.	Budget Estimate, 1949-50.	Revised Estimate, 1949–50.	Budget Estimate. 1950–51.
	Passonger Bus Service-				
	Capital expenditure transferred from "82-B, Capital Outlay on Road Transport Scheme Outside the Revenue Account."		1,09,37	6,98	• • • • • \$
	Total		1,09,37	6,98	•••

330. See explanation given in the Detailed Estimates and Explanatory Memorandum of the Post-War Reconstruction and Development Programme for the year 1950-51.

L and 62, Miscellaneous	Adjustments	between	Central	and	Provincial	Governments.
-------------------------	-------------	---------	---------	-----	------------	--------------

Revenue.

				1	• · ·
	Accounts, 1948-49.	Budget Estimate, 1949-50,	Rovised Estimate, 1949–50.	Budget Estimates, 1950-51	Page 82, Civil Budget Estimates,
		, 	 		0
Agency charges under the Petroleum and Explosives Acts	14	7	• 14	14 👦	
	14	7	14	14	

Expendit	ure.

	Accounts, 1948–49.	Budget Estimato, 1949–50.	Rovised Estimate, 1949–50.	Budgot Estimate, 1950-51.	Pago 680, Civil Budget Estimates.
Amount to be passed on to the Government of India from the Provincial taxation on tobacco				.:	_

#### Revenue.

331. Officers of the Provincial Government who are district authorities under the rules framed under the Petroleum Act, 1934, and the Indian Explosives Act, 1884, administer these Acts and collect the license fees. Up to 1938-39 these fees were credited direct to Provincial revenues as agency fces. The Government of India, in consultation with the Auditor General, decided that these fees should be credited to central revenues as they were a part of central revenues and that it would pay an equivalent amount to this Government as payment for the work done by Provincial officers. According to this decision, the Accountant General, with effect from 1938-39, credits the total amount of fees received in the Province each year to central revenues by debit to the heads "IX, Stamps" and "XXIII, Police" to which fees are first credited and an equal amount is credited to this Province under this head. The current year's revised estimate and the next year's budget estimate represent this adjustment, equal amounts having been deducted from the receipts under "Stamps" and "Police".

## Expenditure.

332. This Government has accepted the Government of India's offer of an annual sum of Rs. 29 lakhs as compensation for the complete withdrawal of, and abstention from, all forms of taxation on tobacco within this Province from the 1st April 1943. This Government has also agreed to make over to the Government of India, the total net receipts realised under Provincial Tobacco taxation measures from the 1st April 1943. The current year's revised as well as the next year's budget estimate on account of the amount to be paid to the Government of India is nil.

LI and 63, Extraordinary Receipts and Charges, The LI and 1

Page 83, Livil Budget Estimates.	· · · · · · · · · · · · · · · · · · ·		-	1	Accounts, 1948–49.	Budget Estimates, 1949–50.	Revised Estimates, 1949–50.	Budget Estimates, 1950–51.
	-			. •		-		
¢.1.	Sale of Land	····	•••			·····	•••••	******
2.	Other items		•••		•••••	•••••	······	
3.	Subvention from the Central Gov	ernment—						5
	(a) Post-War Schemes	•••	•••	•••	93,00	2,27,00	2,11,57	33,12
	(b) National Highways	•••	•••	•••	33,63	95,31	36,99	59,18
	(c) Subsidy on account of merger	of States	•			• • • • • • • • • • • • • • • • • • •	2,12,00	2,36,00
			Total	•••	1,26,63	3,22,31	4,60,56	<b>3</b> ,2 <del>8,3</del> 0

Expenditure.

-----

5

San and the state of the second

Page 580, Civil Budget Estimates.		Accounts, 1948–49.	Budget Estimates, 1949–50.	Revised Estimates, 1949–50.	Budget Estimates, 1950–51.
	Expenditure on account of restoration of property confiscate during the C. D. O. Movement of 1942	1.72		7	
	Re	venue.	· · · ·	а. 	

333. Subvention from the Central Government—(a) Post-War Development Schemes.—The current year's revised estimates represent the share of the Government of India in respect of Post-War Reconstruction Schemes undertaken by this Government. The decrease in the next year's budget estimates is due to the decision of the Government of India to confine its grant to the G. M. F. Schemes.

334. Subvention from the Central Government—(b) National Highways.—The expenditure on National Highways is provided under "50, Civil Works" and is wholly recoverable from the Government of India. The current year's revised estimates and the next year's budget estimates show the recovery from the Government of India on account of National Highways which is credited under this head.

335. Subvention from the Central Government—(c) Subsidy on account of the Merger of States.—The current year's revised estimates and the next year's budget estimates represent the subsidy expected from the Government of India on account of the merger of States.

Expenditure.

336. Expenditure on account of restoration of property confiscated during the Civil Dis-obedience Movement of 1942.—The current year's revised estimate is based on the progress of actual expenditure recorded under this Sub-head.

11 11 1 N.

117

# LII-A and 64-A, Transfer from and to the Revenue Reserve (Post-war Fund) Reconstruction.

Receipts.

			•	-	· • · · ·
	Accounts, 1948–49.	Budget Estimate, 1949–50.	Revised Estimate, 1949–50,	Budget Estimato, 1950–51.	Page 83, Civil Budget Estimates.
		·····	•	<b>-</b>	-
Transfer from the Post-War Reconstruction and Development Fund	1 70	•••••	•••••	4,00	•

## Expenditure.

· · · · · · · · · · · · · · · · · · ·			Accounts, 1948–49.	Budget Estimate, 1949–50.	Rovised Estimato, 1949–50.	Budget Estimate, 1950–51.	Pago 681, Civil Budgot Estimatos.
Transfer to the Post-Wa Fund	r Reconstruction as	nd Development			2,57		•

337. The "Post-War Reconstruction and Development Fund" has been created to provide part of the finance for the expenditure on schemes of reconstruction and development including those comprised in the Post-War Reconstruction plan with the main object of raising the economic level of the country side and improving the conditions in various aspects of social economic and cultural life in the State. The fund is to be credited with sums which can be set apart from the balances and general revenues. The provisions made for transfer to the Fund are shown under this head.

338. It is proposed to withdraw a sum of Rs. 4 crores from the balance in the Post-War Reconstruction and Development Fund to finance capital expenditure to that extent in 1950-51. This sum has therefore been shown on receipt side for 1950-51.

339. No amount is available for transfer to the Fund during the next year.

The revised estimate represents the amount debited to the Special Development Fund in 1946-47 and transferred to this head in 1949-50.

# L-II-B and 64-B, Civil Defence.

Revenue.

Page 84, Civil Budget Estimates.		Accouuts, 1948–49.	Budget Estimate, 1949–50.	Revised Estimate, 1949-50.	Budget Estimate, 1950–51.
·			·	······	·
• Sale of Air Raid Precaution equipment	••	. 61	.1	. 7	1 -
Deduct-Share paid to Central Gove	rnment	3,63		—15	•••••
	Total		ì	8	1

Pages 681–690, Civil Budget Estimates.						Accounts, 1948-49.	Budget Estimate, 1949–50.	Revised Estimate, 1949–50.	Budget Estimate, 1950–51.
	Air Raid Precautions	••••	•••	••••		69	•••••	18	
	Press Censor	•••	•••			3	11	9	13
	Expenditure in connect	ion with int	terning of e	nemy subjects		•••••	2		1
	Establishment in connection with Registra Act, 1939				ners	66	76	74	75
	Establishment in connection with exam foreigners			on of activities of		30	32	32	34
	Motor spirit Rationing Scheme		•••			2,84	2,56	3,33	3,39
	Miscellaneous	•••	•••	•••		18	•••••		
	Charges in England		•••	• • • •		- 3	* ******	•••••	
	Deduct—Share recovered etc	d from othe 	er Governm	ents, Departm 	ients	+2,24	3,16	-4,02	—3,96
	Savings on account of p (other than perman yance allowance)	cut on trav lling allow 	velling expend ance and co	iture nve- 	•••••	•		—2	
	Saving on account of percentage cut on establishment ch (pay and dearness allowance)					•••••	•••••		2
				Total		6,97	61	64	62

## Expenditure.

#### Revenue.

340. The estimates provide for the Provincial share of A. R. P. receipts expected from the sale of A. R. P. furniture, stores etc, which are to be apportioned between the Central and State Governments in the same proportion in which A. R. P. expenditure was allocated between them.

341. Deduct.-Share paid to the Central Government.-Thecurrent year's revised estimate provides for the payment of a sum of 15 which had remained to be paid to the Government of India on account of its share in the total receipts credited by this Government in the past.

#### Expenditure.

342. The expenditure provided for under the minor heads " Expenditure in connection with interning of enemy subjects" "Expenditure in connection with Registration of Foreigners' Act, 1939" "Expenditure in connection with examination of activities of Foreigners" are wholly recoverable fro the Government of India. A part of the expenditure under ' Motor Spirit Rationing Scheme is to be borne by this Government and the remaining by the Central Government.

343. The revised estimate under A. R. P. has been placed at 18 on the basis of current actuals which are mostly on account of adjustment of past transactions.

344. The increase in the current year's revised and the next year's budget estimates under ' Motor Spirit Rationing Scheme ' is mainly due to (i) additional staff sanctioned for new offices at Baroda and Kolhapur and (ii) increased rates of dearness allowance.

345. Deduct-Share recovered from other Governments Departments, etc.-The increase in the current ar's revised and the next year's budget estimates is mainly due to the larger recovery expected from the Central Government under ' Motor Spirit Rationing Scheme.'

# 68, Construction of Irrigation, Navigation, Embankment and Drainage Works not charged to Revenue.

## Expenditure.

Provision for capital expenditure on irrigation works for which capital accounts' are kept is made under the head "68". The capital expenditure on these works may be defrayed from the general revenues of the Province, or from the Famine Relief Fund, or from other sources, such as loans, accumulated balances of the previous years, etc., but the major head "68" is intended to include only such expenditure as is incurred from the sources outside the ordinary revenues, and for this reason the provisions made from ordinary revenues, or from the Famine Relief Fund, are deducted in a lump sum from the gross provision made under this head and shown under a separate head, viz., "19".

The figures for the three years ending 1950-51 are shown below :---

				   	Accounts, 1948–19.	Budget Estimato, 1949–50.	Rovised Estimate, 1949–50.	Budget Estimato, 1950-51,	Pages 691-693, Civil Budge Estimates.
х • •					•				-
(a) Ordinary—									
Works	••	••	••	••	• • •	3,01	11,74	6,58	
Establishment—									
(i) Ordinary (including char	ges in Engl	and)	••	• •	••••	53	2,06	1,15	
(ii) Special	••	••	••	••	••••		22	49	
(iii) Pensionary Charges	••	••	••	••	• • • •	3	11	8	
Tools and Plant (Ordinary)	••	••	••	••	••••	5	18	10	•
Suspense	••	••	••	•••	48	••••		••••	
Charges in England	••	••	• •	••	••••	1	G	3	
Deduct—Receipts on Capital A	.ccount		••	••	••••	1	-1	1	
Lump deductions for probable	Savings	••	••	•••	• • • •	• • • •	••••	2,11	
			Total	••	48	3,62	14,30	6,31	_
(b) Post-War Reconstruction and	Developm	ent Progra	mmə	••	41,82	1,21,90	1,89,29	3,18,91	-
		Gran	d Total, '' 68 ''	••	42,30	1,25,52	2,03,65	3,22,22	_
			Charged	••	••••	••••	••••	••••	-
			Voted	••	42,30	1,25,52	2,03,65	3,22,22	

346. (a) Ordinary.—The increase in the current year's revised estimate is due to supplementary grants sanctioned for irrigation works in the merged States of Baroda, Kolhapur and the Deccan States. The next year's estimate provides for works in progress.

347. (b) Post-War Reconstruction and Development Programme.—See explanation in the Post-War Reconstruction and Development Estimates for 1950-51.

348. As explained under the head "XVII", all ordinary establishment and tools and plant charges of the Public Works Department are included in the demand for grant under the head "50, Civil Work". Out of the total amount of Rs. 3,22,22 the provisions of Rs. 30,52 and Rs. 2,55 for ordinary establishment and tools and plant charges, respectively, have, therefore, been included in the demand under the head "50, Civil Works" and the residue, viz., Rs. 2,89,15 has been included in the demand under this head.

70, Capital Outlay do	Improvement of	f Public Health	÷ •	
To, Capital Outlay of	rinbro to monte of		and the second second	1 1 1 L 1

с			pon					
Pages 694-703, Civil Budget Estimates.	• •	:			Accounts, 1948-49.	Budget Estimate, 1949–50.	Revised Estimate, 1949–50.	Budget Estimate, 1950-51.
٤	۲ <b>۰</b>						· · · · ·	
	I—Ordinary.					•		• -
	A—Kirkee Water Works	• •	••	••	53	77	. 82	25
	B—Sholapur Development Scheme	••	••	••	—3	50	24	52
(1)	C—Poona Cantonment Water Works	••	••	••[	41	- 88	91	36
	D-Ambernath Water Works	••	• •	•••	12	• • •	••••	
4	E—Bahiroba Pumping Station	••	••	_ ••	60	5	10	
	F—Ghorpuri Water Supply	••	••	•••	3	• • • •		••••
	G—Yervda Colony Drainage Scheme	••	••		1,53	1,81	1,87	* * * *
	H—Pipe Line from Hotgi Tank to Sholapur	••	••	. • •	10	••••	• • • •	••••
	I-Construction of wells below the Ekruk Tank	Dam at	Sholapur	••	1	• • • •		••••
	J-Karad Water Works	••	. <b>• •</b>		12		••••	••••
	K—Lohagaon Pumping Station	••		••		••••	••••	••••
	L-Miraj Water Supply	••	••	••	••••	••••	4,42	4,59
	M—Kundgol Water Supply	• •	• •	••	••••		90	67
	NKolhapur Water Supply Project	••	••	•••	••••	••••	1,93	****
	O-Emergency Water Supply to Dombivli	••	••	· · ·	••••	••••	92	••••
	P-Vijaynagar Housing Scheme	••		•••	••••	••••	56	
	Q—Charges in England	•••	••	•••	••••	••••		••••
	11—Post-War Reconstruction and Develop	nent Pro	gramme.				• • •	•
	A—Neersagar Water Supply Scheme	••	••	•••	7,51	25,70	25,00	36,58
	B—Piped Water Supply to Kalyan and Dombi	vli	• •	••		••••	••••	13,37
					10,71	29,71	37,67	56,34
	C Deduct—Lump sum deduction for probable savi	ngs	••	••	••••	-	••••	-17,51
	• . · · · -	· -	Tot	al	10,71	29,71	37,67	38,83

Expenditure.

349. Item I-A.—The next year's budget estimate represents the amount of annual instalment for the purchase of the Kirkee Water Works from the Government of India.

350. Item I-B.—The estimate under this head provides for expenditure on the diversion of the Sadar Bazar Nala, Sholapur. The decrease in the revised estimate for the current year is due to the delay in starting the work owing to difficulties in acquiring land for the work.

351. Item I-C.—The next year's provision is intended for the new work of constructing staff quarters and two-seated acqua privy at the Bund Bridge Pumping Station, Poona.

352. Item I-E.—The increase in the revised estimate for the current year is due to larger expenditure on the work of providing an additional electrically driven pumping set at the Bahiroba Pumping Station.

353. Item I-G.—The increase in the revised estimate for the current year is due to larger expenditure on the Yervda Colony Drainage Scheme (Stage I).

354. Item I-L.—The revised estimate for the current year represents expenditure on the Miraj Water Supply Scheme. The next year's provision provides for expenditure on the scheme including purchase of meters.

355. Item I-M.—The revised estimate for the current year and the budget estimate for the next year provide for expenditure on the Kundgol Water Supply Scheme.

356. Item I-N.—The revised estimate for the current year represents expenditure on the Kolhapur Water Supply Project.

357. Item I-O.—The revised estimate for the current year provides for expenditure on the Emergency Water Supply to Dombivli.

358. Item I-P.—The revised estimate for the current year represents expenditure on the Vijaynagar Housing Scheme.

359. Items II-A and B.—Explanations given in the Post-War Reconstruction and Development estimates for the next year.

# 72, Capital Outlay on Industrial Development.

•	Expenditure.	1	•			
	-	, 1	· · · ·		з ,	
		Accounts, 1348-40.	Budget Estimate, 1949-50.	Rovised Estimate, 1949–50,	Budget Retimate, 1950-51.	Page 704. Civil Budget Estimates.
				•		- 3
Investments in Government Commercial Undertakin		• • • • • • • •			-	
Sulphate of Ammonium Factory at Sindri in Bihar	1	• • • • •	25,00	••	18,75	
State Company for the manufacture of Penicillin, Sulpha Malarial Drugs	Drugs and Anti	1	•••	••••	38,50	
Post-War Reconstruction and Development Prog amme		• • • • •	••••	••••	1 83,02	
	Total	•••••	25,00	• · · • •	• 1,40,27	<b>-</b>

360. Sulphate of Ammonium Factory at Sindri in Bihar. —During the current year, this Government was not required to pay its contribution towards the Factory and hence the saving. It is not proposed to provide more than 18.75 lakhs next year to bring down other requirements for capital expenditure.

361. State Company for the manufacture of Penicillin, Sulpha Drugs and Anti-Malarial Drugs. The Government of Bombay has agreed to participate in the scheme for the manufacture of penicillin, sulpha drugs and anti-malarial drugs; along with the Government of India. Under this scheme the Union Government is to contribute 51 per cent. of the capital required. The balance of 49 per cent. is to be contributed by the Government of Bombay. According to the estimates of the capital requirements of the proposed factory submitted by the Committee constituted by the two Governments, the total amount required is Rs. 4 crores. It is proposed to make a provision of 38,50 during 1950-51 as this Government's contribution to the capital outlay on the Scheme on the basis mentioned above. (Vide New Item No. 121)

362. Post-War Reconstruction and Development Programme. -Variations under this minor head have been explained in the separate issue of Post-War Reconstruction and Development Programme Estimates.

# 80, Bombay Development Scheme,

363. All activities of the Development Department were originally financed from loan funds under the capital expenditure head "59 (now 80), Bombay Development Scheme", the capital receipts realised therefrom being taken in reduction of expenditure under the same head and the revenue receipts being shown under the head "XLII-Bombay Development Scheme". From the year 1927-28 revenue heads "42 (now 51) and XXXI (now XL)-Bombay Development Scheme" were opened for those schemes of the Development Department, on which capita! expenditure was complete, and the Industrial Housing Scheme was transferred to those heads. During 1928-29 two more schemes of water and electric supply • were transferred to the revenue heads. The Development Department was abolished from the 1st March 1930 and all charges pertaining to the schemes of the Department except those of the Back Bay Scheme. were transferred to the revenue heads with effect from 1930-31. Revenue accounts for the Back Bay Scheme have been opened with effect from 1939-40. The receipts and expenditure of a revenue nature in respect of that scheme appear from that year under the heads "XL" and "51" respectively. Only capital expenditure on that scheme required for the completion of the works already undertaken, and capital receipts are now recorded under this capital head.

364. The original plans for the reclamation of Back Bay provided for a sea wall from Chowpatty extending as far as Colaba Point and enclosing 1,100 acres of reclaimed land, this area being divided into eight blocks. Block No. I starts from opposite the Marine Lines Station and extends up to the Churchgate Station. Block No. II extends from the Churchgate Station to near the Back Bay Swimming Baths. The area from this point, past the old Cuffee Parade reclamation and beyond the Afghan Memorial Church at Colaba, is divided into five Blocks Nos. III and VII, while Block No. VIII admeasuring 245 acres abuts on the lands at Colaba point. A small portion of old reclaimed land near the Marine Lines Station had also been included in the Scheme.

In accordance with the decision of the Legislative Council in 1927, work in connection with the Back Bay Reclamation Scheme has been restricted to the reclamation and development of Blocks Nos. 1, II and VII and the reclamation of Block No. VIII without development with a connecting road along the existing foreshore between Blocks Nos. II and VII.

Blocks Nos. I and II comprising over 150 acres have been fully reclaimed and the plots in this area are now available for building purposes. Block No. VII comprised about 135 acres out of which about 47 acres at the east end have been fully reclaimed, leaving about 88 acres partially reclaimed. The partially reclaimed area is being completed by the slow but cheap process of filling with suitable building debris. At present the dry filling operations have been suspended. Block No. VIII comprising 245 acres was reclaimed and sold to the Government of India for Rs. 2,06,53,000.

The project estimate of the curtailed scheme sanctioned in March 1932 amounted to Rs. 7,23,06,000. Out of this, a sum of Rs. 4,77,000 is now being met from Revenue under "51-B.D. Scheme". Against the modified project estimate, the total expenditure (excluding interest) incurred to end of March 1949 is Rs. 6,22,93,441 leaving a balance of capital expenditure of Rs. 95,35,559 to be incurred. Government has at present no intention of embarking on any works in Block No. VII, beyond filling it up with suitable building debris. It has been found necessary, however, to incur expenditure on the development of Blocks I and II, viz., the provision of roads, drains and lights, as otherwise reclaimed land would have been unsaleable. These works are estimated to cost about Rs. 403 lakhs and have been started from 1934-35. An expenditure of Rs. 29,98 lakhs has been incurred to the end of 1948-49.

Pages 705-706 Civil Budget Estimates.				Accounts, 1948-49.	Budget Estimate, 1949–50.	Revised Estimate, 1949–50.	Budget Estimate, 1950-51.			
							•			
	Works	••		••	••	••	4	••••	7	••••
			of surplus pla	  int	••• •• ••	•••	1 5  8,90	- <b>3,44</b>	1 5  3,19	  3,50
					Total	• •		- 3,39	-3,06	- 3,45

The revised estimate for the current year under "Works" represents expenditure on certain works in connection with the improvement of the Back Bay Reclamation area.

The decrease in the current year's revised estimate under "Receipts of a capital nature" is due to smaller sales of lands in the suburban areas for industrial uses. The next year's budget estimate under this minor head is framed after taking into account advance payments of premia in respect of certain plots in the Back Bay Reclamation Scheme.

For purposes of appropriation, ordinary establishment and tools and plant charges are included in the demand under the head "50-Civil Works". As no works are expected to be carried out during 1950-51 under "80", these charges are nil.

# 81, Capital Account of Civil Works outside the Revenue Account.

Expenditure.

	<b></b>				Accounts, 1948-49.	Budget Estimato, 1949–50.	Rovisod <sup>3</sup> Estimato, 1949-50.	Budget Estimate, • 1960–51.	Pages 707-708, Cir Budget Estimator.
Ordinary-							•		• •
Original Works	••		••		18,29	10,50	36,94	11,51	•
Establishment Charges	••	••	••	••	<b>3</b> ,18	1,84	6,47	2,01	
Tools and Plant Charges	••	••	••		27	16	55	17	
Charges in England (Establish	hment)		•••	•••	9	5	18	6	
Deduct-Recoveries on Capita	Account	••	••	••	7			• • • •	
Deduct Lump sum deduction	for probable	••• <b>▼</b> ±ng∎	••					3,44	
• • •	·		Tote	J	21,76	12,55	44,14	10,31	•
B-Post-War Reconstruction	and Develop	ment Progra	<u></u>		64,00	1,62,57	1,85,70	· 6,90	
				ļ	/				•
C-Special Development Prog	Tadine .	••	••		••••		••••	••••	
DDeductAmount transform	ed from the l	Special Thur	4	ļ	·			• • • • • • • • • • • • • • • • • • •	•
		aboane a mi	u		••••			• • • •	
-1	· ·	•	Grand Total	۱ . [	85,76	1,75,12	2,29,84	17,21 -	

366. A-Ordinary.- The increase in the current year's revised estimate is mainly due to expenditure on (i) purchase of the property including structures and furniture etc. belonging to the Western India Turf Club, Poona, (ii) construction of Semi-permanent bungalows for Class I and II officers in Block No. III of the Back Bay Reclamation Scheme, Bombay and electric installation therein, (iii) construction of temporary quarters for the refugees at Godhra, (iv) construction of Sanad-Vichhia-Aniali-Road and (v) other urgent works taken up during the year.

The decrease in the next year's estimate as compared with the current year's revised estimate is majnly due to slowing down the progress and postponement of certain works decided upon by Government.

367. B—Post-War Reconstruction and Development Programme—See explanation in the Post-War Reconstruction and Development Estimates for 1950-51.

368. For purposes of appropriation, all ordinary establishment and tools and plant charges are included in the demand for grant und ir "50-Civil Works". Accordingly ordinary establishment charges of 29,57 and tools and plant charges of 2,46 have been included in the demand under "50-Civil Works". It has, however, been decided by Government to finance part of the Capital expenditure from the Post-War Reconstruction Fund. An amount of 1,30,00 has accordingly been transferred from the Fund for meeting capital expenditure under this head. After taking the amount of 1,30,00 into account, the net estimated expenditure under this head works out to a *minus* quantity. However, in accordance with the approved procedure, the amount of 1,15,18 (gross) exclusive of establishment and tools and plant charges has been included in the demand under this head.

#### 124

# Annobada an81-A, Capital Butlay on Electricity Schemes. Ishund .28

Page 709, r. الم الم الو Revised Budget Civil Budget . . . Budget Estimate, Estimate, Accounts, ا يعنيون timatos. .. . . . Batimate, 1.11.14 .14 1948-49. 1949-50. 1949-50, 112 112 192-1121 1950-51. ..... C er mainte da į -Ordinary A-1.1 . 1 f = 1 + 1 + 1(1) Works 5,16 1,30 2,80. . ngua (Dira 1948.6 15 $\mathbf{5}$ 9 (2) Establishment charges • 1-3 เวราหน้าว่าหน่าว เรา เร  $\{u_i\}$ ö ود و دو د د And a 5 Total, A 5,31 1,35 2,89 . . - dense stration of a ς. ginesia, te .40\* tobarde nav. 13,8 . . . . . ALC: ALC: ALC 14 10 1 B-Post-War Reconstruction and Development Programme 38,40 J,84,45 2,35,21 1,29  $\operatorname{tr}[0]$ 71.72 71.23 17.18 14.103 Total, A and B 43,71 1,85,80 2,38,10 • 1,29

## Hapenditure.

. 369. A-Ordinary-(1), Works.-Increase in the revised estimate is, on account, of provision of two 500-KW. Diesel Engine Generating sets and two switch boards for the Hubli Electric Supply Undertaking owing to the increase in demand for electric consumption. The work is to be completed in the current financial year. And a second provide the second secon

(2) Establishment.—This is worked out on the pro-rata basis on the works outlay relating to the Hubli Electric Supply Undertaking under the heads "XLI" and "81-A, Ordinary". The Secretariat charges are worked out at 1 per cent. on the works outlay! 

370. B-Post-War Reconstruction and Development Programme.-Variations under this minor head have been explained separately in the Post-War Reconstruction and Development Programme Estimates.

•)

# 82, Capital Account of Other Provinsial Works suiside the Revenue Account.

'125

900,000 U 1900,000 U 1900,000 U 1900,000 U	اليان ديمونون او حور 10 حوجر دودونو دو وي		, • , • . · · · · · · · · · · · · · · · · · ·	ja žudovačno∦ Internetionali I	Accounts, 1948-49.	Budget Estimate, 1949-50.	Rovised Estimate, 1949-50.	Budget Estimate, 5 1950-51.	Page 718, (1) Civil Rudget) Estimator
A-Ordinary-	<u>91,45.5</u>		2011	n 7 19. ju		·	·	- a neny i hoD	<u>ن</u>
Expenditure		:		ced persons		 	1,25,00	2,20,00	•
B-Post War Re	construction	11910	and the second	Voted (VET)	3) 30750 L - 4		onin 1,30,75		-
				rand Total	1,24,01	2,95,83	2,55,75	3,03,70	-

371. A—Ordinary.—The current year's revised and the next year's budget estimates are due to expenditure to be incurred on various Housing Schemes for displaced persons.

372. B-Post-War Reconstruction and Development Programme.-For variations under this minor head please see explanations given in the Post-War Reconstruction and Development Estimates for the year 1950-51.

Pago 710, Civil Budget Estimates.	C			Accounts, 194849.	Budget Estimate, 1949–50.	Revised Estimate, 1949–50.	Budget Estimate, 1950-51.
Conti C	ingencies	·	 	1,59,73	1,17,68	2,38,12	
•		•	Total	1,59,73	1,17,68	2,38,12	•••••

•

82-B, Capital Outlay on Road Transport Scheme outside the Revenue Account.

. 126

с. с

•

٠

373. See explanation given in the Detailed Estimates and Explanatory Memorandum of the Post-War Reconstruction and Development Programme for the year 1950-51.

	Accounts, 1948–49.	Budget Estimate, 1949-50.	Revised Estimate, 1949-50.	, Budget Estimate, 1950-51.	Page 711, Civil Buiget Entimates,
Payments of commuted value of pensions	7,07	6,42	7,31	6,40	- ,
Deduct-(1) Amount recovered from other Governments (2) Capital portion of equated payments out of revenue		9,55	9,58	9,10	
Total	3,29	3,13	1,77	2,70	-
Charged	75	- 66		- <b>.</b>	-
Voted	2,54	2,47	+- <b>1,11</b>	- 2,09	_

83, Payments of Commuted Value of Pensions.

127

374. Payments on account of commutation of pensions are accounted for under the capital head "83, Payment of Commuted Value of Pensions" and are repaid from revenue by equated payments of capital and interest spread over fifteen years. The equated payments in respect of commutations sanctioned in each year commence from the next following year. The total equated payments in respect of each year's commutations are debited to the head "55—Superannuation Allowances and Pensions and credits are transferred (a) to the Capital head "83" for the capital portion of the Payments and (b) to "22—Interest on Debt and other obligations" for the interest portion.

375. Payments of commuted value of pensions.—The revised estimate for 1949-50 takes into account payment in respect of applications for commutation of pensions actually received. The budget estimate for 1950-51 is based on anticipated demands based on past actuals.

376. Deduct—Capital portion of equated payments out of revenue.—The revised estimate for 1949-50 shows repayment from revenue of the principal portion of the equated instalments in respect of actual expenditure incurred on commutation of pensions from 1934-35 to 1948-49 while next year's estimate shows such re-payment in respect of actual expenditure from 1935-36 to 1948-49 plus the estimated expenditure in 1949-50.

э

Pages 718-724. **Givil Budget** Budget Revised Budget Betimates. Accounts. Estimate, Estimate, Betimete, 1949-80. 1948-49. 1940-40 1959-51. C issel y bobs 1.1 44. 8.17 9 110 10 59,86 8.49.88 2,61,26 A-Grain Supply Schemes 11,65 **B-Standard** Cloth Schemes -71 10,43 10,45 \*\*\*\*\*\* C-Other Miscellaneous Schemes 1,29 6,58,57 -82,37 1 D-Post-War Reconstruction and Development Programme .... ----3,96 . . . . . . ..... ..... Grand Total 14,98,78 -48,14 1,78,89 22,11 Charged 18,47 23,61 ..... ..... -1,50 Voted 14,98,78 -48,14 1,60,48

85-A. Capital Outlay on Provincial Schemes of State Trading.

Ô

377. In accordance with the Auditor General's suggestion, Government has opened with effect from the 1st April 1943, a new capital major head of account, viz., "85-A, Capital Outlay on Provincial Schemes connected with the War, 1939" to record disbursements and receipts from schemes connected with the last war. The nomenclature of this major head has been changed to "85-A, Capital Outlay on Provincial Schemes of State Trading" with effect from the 1st April 1946. Personal Ledger accounts were opened for these schemes and advances were sanctioned for them by debit to "Advances Repayable" in the Debt Section of the Accounts. The Personal ledger accounts have been retained under the new procedure which has been devised not only to provide the essence of control, but also to combine the advantages of a final head of account with those of personal ledger accounts without undue complications in accounts. 19378. The minor heads opened under this head are "Grain Supply Schemes", "Standard Cloth Schemes" "Other Miscellaneous Schemes" and "Post-War Beconstruction and Development

Schemes", "Other Miscellaneous Schemes" and "Post-War Reconstruction and Development Programme." The third minor head includes such schemes as "Scheme for the Purchase of seed for the Grow More Food Campaign", "Scheme for the purchase of Iron and Steel", "Scheme for the Distribution of Cloth and Yarn—Bombay City and Mofussil" etc. Two new sub-heads, viz., (1) "Scheme for the purchase and distribution of Iron, Steel and Cement for agricultural purposes" and (*ii*) "Government Cloth Shops" have been opened under this minor head with effect from the current year. The fourth minor head is intended to record transactions pertaining to the "Bombay Milk Distribution Scheme".

379. The transactions of the various schemes are recorded under the following detailed heads :---

- (1) Cost of Purchase.
- (2) Advances.
- (3) Suspense---
  - (a) Personal Deposits.
  - (b) Insurance Fund.
- (4) Deduct-Receipts and recoveries on Capital Account-
  - (a) Repayment of advances.
  - (b) Other receipts.
- (5) Deduct--Capital expenditure financed from ordinary revenues.

When a scheme is worked out without the aid of advance the expenditure is to be debited to (1). Since advances are provided for all the schemes, except the scheme for the purchase and sale of Gur, no expenditure is recorded under this detailed head in respect of the other schemes. (2) is intended to provide for advances granted for the working of the schemes. A corresponding credit is given to (3) (a) which also records the subsequent incomings and outgoings of the personal edger accounts. The amount set apart to cover possible losses by fire, etc., appears on the credit side under (3) (b). The debit side of this detailed head records the withdrawal from the fund, if and when necessary, to cover losses. All recoveries, including those of advances and ultimate profits, if any, are to be accounted for under (4) and any losses under (1). On the winding up of a personal ledger account, the final result would either wipe out the original issue or, if not, the balance may be either left to the debit of the capital account under (1) or written off to revenue account against (5). 380. Grain Supply Scheme.—The current year's revised estimate is based on the actual progress of transactions. The worsening as compared with the current year's budget is mainly due to larger allotment of overseas foodgrains from the Centre for the merged areas and better procurement in the Districts. The next year's estimate is based on the progress of current actuals.

381. Standard Cloth Scheme.—The scheme has already been closed. The betterment in the revised estimate is due to the expectation that the current year's provision for payment of arrears will not be utilised, as accounts have not been finalised. The next year's provision is intended for payment of these arrears.

382. Other Miscellaneous Schemes.—The large betterment in the current year's revised estimate is mainly due to larger receipts under the "Scheme for the distribution of Cloth and Yarn." The betterment is partly offset by the worsening under the (i) Scheme for the purchase of sceds for the "Grow More Food" Campaign and (ii) Government Cloth Shops Scheme.

# Debt, Deposits, Advances and Remittances.

# PUBLIC DEBT-DEBT RAISED IN INDIA.

# (I) PERMANENT DEBT.

# 

Page 85, Civil Budget Estimates.		- ,- *	÷ .	•••	Accounts, 1948–49.	Budget Estimate, 1949–50.	Revised Estimate, 1949–50.	Budget Estimate, 1950-51.
·	Loans bearing interest		•••	•••	•••••	6,00,00	5,94,15	: : '

383. This Government raised 3 per cent. Bombay Provincial Development Loan, 1962, during the current year and the provisions represent loan proceeds. The decrease in the revised estimate is due to discount paid (vide paragraph 103 (1) under "22, Interest").

			Disburs	ement.	•		
Page 725, Civil Budget Estimates.				Accounts, 1948-49.	Budget Estimate, 1949–50.	Revised Estimate, 1949–50.	Budget Estimate, 1950-51.
	Loans not bearing interest	 ***	•••				·····
	Expired loans—Charged	 •••		•••••			

384. A small sum of 98 on account of Bombay Development Loan, 1920, is lying unclaimed on 1st April 1949, but no provision is made either during the current year or the next year, as it is not possible to frame the estimate with any accuracy.

## (II) FLOATING DEBT.

## Receipts and Disbursements.

Pages 85 & 725, Civil Budget Estimates.	o .		Receipts.				Payments.			
E		Accounts, 1948-49.	Budgot Estimate, 1949-50.	Revised Estimate, 1949–50.	Budget Estimate, 1950–51.	Accounts, 1948–49.	Budget Estimate, 1949–50.	Revised Estimate, 1949–50.	Budget Estimate, 1950–51.	
	(a) Treasury Bills						•••••			
	(b) Other Float- ing Loans			22,97,00	7,10,00	•••••	•••••	22,97,00	7,10,00	

385. The provisions represent ways and means Advances during 1949-50. It is anticipated that necessity for ways and means advances will also arise during 1950-51. These advances are repaid during the same year.

# (III) LOANS FROM THE CENTRAL GOVERNMENT.

## Receipts.

Page 85, Civil Budgot Estimates.		Accounts, 1948–49.	Budget Estimate, 1949–50.	Revised Estimate, 1949–50.	Budget Estimate, 1950–51.
	<ul> <li>(i) Loans for Housing Programme</li> <li>(ii) Loans for Post-War Reconstruction and Development Programme</li> </ul>	······ ·	2,00,00 3,00,00		2,00,00
	(iii) Loans for Rehabilitation of displaced persons	•••••	•••••	2,35,00	2,50,00
1	Total		5,00,00	1	65 m-on <b>4,50,00</b>

•

386. (i) A loan of Rs. two crores was sanctioned by the Government of India for expenditure in connection with the Housing Programme of the Government during the year 1949-50. The Government of India, however, refused to disburse the amount in view of their economy programme. It is expected that Government of India will grant a loan of Rs. 200 lakhs next year.

з

(ii) Government of India have been moved to sanction loans of Rs. 250 lakhs for rehabilitation of displaced persons. These are required for housing of displaced persons (Rs. 220 lakhs), loans to displaced persons for crafts (Rs. 15 lakhs) and loans to displaced persons for housing (Rs. 15 lakhs) [vide paragraphs 439 (16)] Government of India have sanctioned total loans of Rs. 235 lakhs during the current financial year for housing of displaced persons (Rs. 142.5 lakhs) and for grant of loans to displaced persons (Rs. 92.5 lakhs).

(*iii*) Government of India agreed to a loan of Rs. three crores to this Government to meet the expenditure on capital schemes relating to the Post-War Reconstruction and Development Programme of this Government during the year 1949-50. That Government, however, refused to disburse the amount in view of their economy programme.

	Disburse	ement.				
		Account 4, 1948–49.	Budget Estimate, 1949–50.	Rovised Estimate, 1949–50,	Budget Estimate, 1950-51,	Page <b>726,</b> Civil Budget Estimatos.
Ropayment of Loans from the Center	al Government—	•,=				
(1) Consolidated debt	···· ··· ···	13,15	13,75	13,75	14,38	
(2) Bombay Municipality	•••• •••	66,55	69,88	69,88	72,33	
(3) Loans taken for Food Produ	ction Drive	•••••	1,00	3,50		
•	. :		i i	• · · · · · · · · · · · · · · · ·	· · · · · · ·	
	Total-Charged	-79,70	84,63	87,13	86,71	

387. (1) Vide paragraph 105 under "23, Appropriation for Reduction or Avoidance of Debt". The repayment to Government of India of the consolidated debt is made through this head.

388. (2) Vide paragraph 437 under "Loans and Advances by Provincial Government" which explains the different classes of loans borrowed by the Bombay Municipality from the Government of India. The Government of Bombay has accepted responsibility for the repayment of these loans and hence the credit on account of the repayments made by the Municipality in respect of these loans appears under the head "Loans and Advances by Provincial Government" and the repayments are passed on to the Government of India under the head "Loans from the Central Government". The repayment in respect of the three long-dated loans is included in (1) above and the repayment in respect of the other short-dated loans is shown under (2).

389. (3) The Government of India sanctioned two loans one of Rs. 9.22 lakhs and the other of Rs. 5 lakhs for giving tagai to cultivators in connection with the scheme for the construction and improvement of wells and tanks in scarcity and dry areas. Out of these amounts, Rs. 1 lakh were drawn in the year 1944-45 and Rs. 2.5 lakhs were drawn in the year 1945-46. It has been decided to repay the entire amount of Rs. 3.5 lakhs to the Government of India during the current financial year.

мо-111 Bk H 2003—17а

UNFUNDED	DEBT.
----------	-------

SPECIAL LOANS.	SPECIAL	Lo.	INS.
----------------	---------	-----	------

Pag' <b>s 85</b> & 725, Civil Budget Kstimates.	· · ·					Accounts, 1948-49.	Budget Estimate, 1949–50.	Revised Estimate, 1949–50.	Budget Estimate, 1950-51.
	r e	*						-	
	Receipts	•••	•••	***		•••••	1,00	2,35	1,75
	Disbursement	•••		•••		61	1,00	. 33	1,75

390. Government accepted the donations of Rs. 9 lakhs and Rs. 6 lakhs, respectively, for establishment of the Anand Institute from the Trustees of Sheth Mansukhlal Chhaganlal and Sheth Mungalal Goenka Trusts on certain conditions, one of these being, that Government should pay to Governing Body of the Institute, interest at 3½ per cent. on the donations, after deducting therefrom, the actual expenditure on buildings and equipment of the Institute. The Trustees accordingly paid Rs. 13.50 lakhs out of which a sum of Rs. 10-38 lakhs stands invested in long-dated securities, in order to reimburse to Government. the amount payable to the Governing Body as interest. The balance of the donation namely Rs. 1.50 lakhs was received in 1940-41. In 1946-47, Government accepted a further sum of Rs. 5,00,000 by way of donation from Sheth Amritalal Hargovandas towards the building and equipment of the College of Agriculture to be started at the Institute of Agriculture, Anand. Out of this, a sum of Rs. 4,00,000 was paid to the Governing Body of the Institute in 1946–47. The balance of Rs. 1,00,000 was paid to the Institute in 1947-48. In the revised estimate a sum of 33 has been provided on the basis of progress of actuals. A provision of 2,35 on the receipt side represents receipts from the sale of securities for expenditure so far incurred. In the next year an amount of 1,75 will be required for permanent water works, bungalow for the Director, and for construction of wells, installation of pumping plants, etc., and hence a provision equal to that amount has been made in the next year's budget on the disbursement side. Since this will involve sale of securities, an equal amount has been provided on the receipt side in the next year's budget.

## 133

# UNFUNDED DEBT.

3

# STATE PROVIDENT FUNDS.

## Receipts.

э

						۲ 		
				Accounts, 1948–49.	Budget Estimate, 1949–50.	Rovisod Estimato, 1949–50.	Budgot Estimato, 1950-51.	Page 85; Civil Budget Estimates.
General Provident Fund	•••	•••	••••	83,34	69,50	84,00	84,00	
I. C. S. Provident Fund	***		••••	6,99	3,00	3,00	3,00	
I. C. S. (Non-European Members) Pro	ovident Fu	ad		96	1,00	1,00	1,00	
Contributory Provident Fund	***	•••		3,40	1,50	• 2,00	2,00	
Other Miscellaneous Provident Fund		•••			•••••	•••••	*****	
		Total		94,69	75,00	90,00	90,00	_

#### Disbursements.

				Accounts, 1948-49.	Budget Estimate, 1949-50.	Rovisod Estimato, 1949–50.	Budgot Estimato, 1950-51.	Pago 725, Civil Budgot Estimaton
General Provident Fund	•••	•••	•••	63,66	60,00	60,00	60,00	
I. C. S. Provident Fund	***	•••		<b>4,</b> 07	2,00	2,00	<b>9</b> 3,00	3
I. C. S. (Non-European Members) Pro	ovident F	und	、•••	4	1,50	1,50	1,50	د
Contributory Provident Fund	•••	·		25	1,50	1,50	1,50	
Other Miscellaneous Provident Fund	•••	•••	•••	•••••				_
		Total		68,02	65,00	65,00	66,00	_

391. These are Provident Funds subscribed to by Government servants. In the contributory fund, the subscribers' deposits are supplemented by contributions from State revenues in lieu of pension. The amount at a subscriber's credit is paid to him on the termination of the service. During service, temporary withdrawals from the subscriber's own accumulations are allowed in certain circumstances.

392. The estimates on the receipts side, represent contributions of the subscribers to the Provident Funds, repayments of advances taken by subscribers from the funds with interest thereon, Government's contribution to the Contributory Provident Funds, and interest on the balances in the funds paid by Government for which provision is made under "22—Interest on Debt and Other Obligations".

393. On the disbursement side, provision is made for advances from and withdrawals of the balances in the Provident Funds.

# DEPOSIT NOT BEARING INTEREST.

FAMINE RELIEF FUND.

· • • •	
Receip	nte
TICOCO	$\omega$ .

<b>-</b> . <b>-</b>		necerp				
Page 86, Civil Budget Estimates.			counts, 8–49.	Budget Estimate, 1949-50.	Revised Estimate, 1949–50.	Budget Estimate, 1950–51.
AFamine Relief Fund				· ·		
(a) Transfer from the revenue account	•••	•••   • •			•••••	•••••••
(b) Interest receipts	•••	••••	2,11	2,12	2,12	2,12
(c) Recoveries of famine expenditure	•••		1,15	50	10,60	1,00′ ·
d) Sale of securities	····``		4,81	•••••		- - ••••••
(e) Gain on realisation of securities	•••		3	•••••		•••••
с. С	Total		8,10	2,62	1 <b>2,</b> 72	3,12

## Disbursements.

Page 725, Civil Budget Revised Budget Accounts, Estimate, Estimate, Estimate, Budget 1948-49. 1949-50. 1949-50. 1950-51. Estimates. 1 A-Famine Relief Fund-(a) Transfers to the revenue account 3,29 2,62 12,72 3,12 ••• L. (b) "Purchase of securities 4,81. لالرا 2,62 12,72 Total 8,10 3,12

394. According to the Bombay Famine Relief Fund Act, 1936, the Famine Relief Fund is to be maintained at a minimum of Rs. 63 lakhs on the 31st March of each financial year. The fund comprises— (i) Securities of the Government of India, and

(ii) Cash, including-

ι. i.

٤

- (a) interest on the invested securities;
  - (b) recoveries of famine expenditure : and

•	(0	i icoveries of familie experimente, and	· · · · · · · · · · · · · · · · · · ·		
	. (a	) contribution made from general revenues	under section $7(2)$ of the	ie Act in order to	)
		make up any deficiency by which the	total of items $(i)$ and $(i)$	i) (a) and (b) may	r
•	•	fall short of Rs. 63 lakhs.	-		-

395. The fund can be expended only upon -

- (1) the relief of serious famine in the State; and
- (2) the relief of distress caused by serious drought, flood or other natural calamities in the State.

٠..

Subject to the proviso that when the balance of the Fund exceeds the minimum of Rs. 63 lakhs, Government may utilise the excess to meet expenditure on protective irrigation works and other works for the prevention of famine in the State, or for the grant of loans to cultivators, either under the Land Improvement Loans Act, 1883, or under the Agriculturists' Loans Act, 1884, or to meet irrecoverable balance of loans granted under the said Acts, or for relief purposes or for the repayment of advances made by the Government of India.

Interest receipts and recoveries of famine expenditure in the current year are estimated at 2,12 and 10,60 respectively. The amount available for transfer to the revenue accounts under the head "XLIII-Transfer from the Famine Relief Fund" during the current year is, therefore, 12,72. The amount to be so transferred to the revenue account during the next year is 3,12.

**`**134

## 135

# DEPOSIT NOT BEARING INTEREST.

# APPROPRIATION FOR REDUCTION OR AVOIDANCE OF DEBT.

#### Receipts. Page 86, Civil Budges Accounts, Budget Revised Budget Katimates. 1948-19. Estimate, Estimate, Estimate, 1949-50. 1949-50, 1950-51, Appropriation for Reduction or Avoidance of Debts) (i) Sinking Funds 81,76 47,31 47,25 87,99 (ii) Other Appropriations 2,00 3,70 3,70 5,19Total 83,76 51,01 50,95 93,18 - 1 ы **д**Э

396. (i) The amounts of contributions to the sinking funds and depreciation funds created for loans' recorded under the head "23—Appropriation for Reduction or Avoidance of Debt" in the revenue section, are credited under this head. The profits realised on investment of the balances in the funds are also credited under this head. The increase in next year's budget estimate is due to contributions to sinking Funds being set apart on the basis of maximum rate for the 3 per cent. Bombay Provincial Development Loan, 1962 (vide paragraph 104 under the head "23").

(ii) The provision under this head corresponds to the provision under "B-Other Appropriations (i) Repayment of Consolidated Debt" minus the provision under "C-Transfer-Deduct" under the head "23". The increase in next year's budget estimate is due to larger provision for repayment of consolidated debt under "23".

	Accounts, 1948-49.	Budget Estimate, 1949-50.	Rovised Estimate, 1949-50.	Budget Estimato, 1950-51	Page 725, Civil Budget Estimites.
Appropriation for Reduction or Avoidance of Debt-				. :	-
Sinking Funds	21	12	17	27	

397. The payment of advance interest on securities purchased from sinking funds is debited to this head. The increase in the next year's budget estimate is on account of larger amount available for investment, owing to contributions to the Sinking Fund for the 3 per cent. Bombay Provincial Development Loan, 1962.

			SINKIN	FUND Rece	INVESTMENT	r Account.		.».	ing the first sector of £ and the all the sector of € and a sector of £
- <u></u>				1	Accounts, 1948–49.	Budget Estimate, 1949-50.	Revised Estimate, 1949-50.	Budget • Estimute, 1950-51.	Page 86, Civil Budget Estimates.
Sinking Fu Deprec	nd Investment iation Fund	Account	···· ····		1,92,77	1,92,76	-1,96,76	5 / <b>2,28,4</b> 6	_

398. The amounts realised on the maturity of treasury bills purchased out of the amounts of depreciation Funds minus the discount earned, are shown under this head. The discount is recorded under the head "Appropriation for Reduction or Avoidance of Debt—Sinking Funds—Receipts". The increase in the next year's budget estimate is due to credit that is required to be given to this head every three months next year on account of the maturity of the trearury bills purchased this year out of the balances in respect of Depreciation Funds of the 1955,1956 loans, and the 3 per cent. Bombay Provincial Development Loan, 1962.

	• •	- , -	D	isbur	sements.	• •. 	•		- 1) 805
· · · · · ·		- - -			Accounts, 1948–49.	Budget Estimate, 1949–50.	Revised Estimate, 1949-50.	Budget Estimate, 1950-515	<ul> <li>Page 725, Civil Budget Estimates.</li> </ul>
Sinking Fund Inve (i) Sinking Fu (ii) Depreciatio	nds	 			63,28 \$2,08,95	29,85 2,09,85	29,75 2,15,57	60,89 2,55,25	
			Total		2,72,23	2,39,70	2,45,32	3,16.14	_

399. (i) The amount expended on the purchase of securities of the amounts at the credit of sinking funds, is to be debited to this head. The sinking funds set apart for the 3 per cent. Bombay Government Loans, 1955, 1956 and 1958 respectively during the current year are invested in 3 per cent. State Government Loans of Bombay and Madras. The increase in next year's budget estimate is due to the amount set apart for Sinking, Fund of the 3 per cent. Bombay Provincial Development Loan, 1962 (vide paragraph 104 under "23.")

(ii) The cost of treasury bills purchased out of the amounts of depreciation funds is to be debited to this head. The increase in the next year's budget estimate is due to the amount set apart from depreciation fund of the 3 per cent. Bombay Provincial Development Loan, 1962.

#### DEBT REDEMPTION AND AVOIDANCE FUND.

Th I	
Roc	onnte
1100	erpts.

•

Page 86, Civil Budget Estimates.				Accounts, 1948-49.	Budget Estimate, 1949–50.	Revised Estimate, 1949–50.	Budget Estimate, 1950–51.
	Debt Redemption and Avoidance Fund-					·	
	(i) Contribution from Provincial Revenues			2,00,00		•••••	••••••
	(ii) Interest Receipts	•••		· 31,25	32,19	32,29	33,20
		Total	•••	2,31,25	32,19	32,29	33,20

400. With the approval of the Auditor-General Government has opened with effect from 1944-45 a new major head of account, viz., "Debt Redemption and Avoidance Fund" under "P-Deposits and Advances-Part II-Deposits not bearing interest-B-Reserve Funds" to record transactions in connection with contributions to the Fund and investments of the amounts set apart for that purpose. The aims and objects of the Fund are stated in paragraph 105. The amounts set apart for the Fund are to be credited to the detailed head "Contributions from the Provincial Revenues" and the interest received on investment of the fund is to be credited to the detailed head "Interest Receipts" under the minor head "Contributions from the Revenue Accounts". The increase in the next year's budget estimate under "Interest Receipts" is due to interest realised on securities to be purchased next year out of the interest receipts on the securities so far held.

#### Disbursements.

Page 725, Civil Budget Estimate:.	·		Accounts, 1948–49	Budget Estimate, 1949–50.	Revised Estimate, 1949–50.	Budget Estimate, 1950–51.
	Debt Redemption and Avoidance Fund	•••	 2, 19, <del>40</del>	32,11	32,17	33,08
••	(ii) Contribution from the Revenue Accou	nts				
	Payment of Advance-					
	Interest on securities purchased		 1,00	8	12	12
		Total	 2,20,40	32,19	32,29	33,20

<sup>401.</sup> The cost price of the securities purchased out of the amounts at the credit of the fund is to be debited to (i) above and the amount of advance interest paid on the purchase of the securities is to be debited to (ii) above. As the contributions to Debt Redemption and Avoidance Fund are discontinued with effect from the financial year 1949-50, the amount available for investment in securities will be limited to the interest accrued on the total accumulations in the fund. This also explains for lesser payment of advance interest on securities purchased in the year 1949-50 as well as 1950-51.

1	3	7	
1	۹.	1	

# PROVINCIAL SUGARCANE CESS FUND (BOMBAY).

-			Account <b>s,</b> 1948–49.	Budget Estimato, 1949–50.	Rovised Estimato, 1949–50. •	Budge Estimate, 1950-51.	Pages 86 andi 720, Civil Budget Estimator,
Receipts -		·····		34,87	- 99,86	43, <b>R</b> 6	•
Disbursement	···· ··· ··· ···	••••••••••••••••••••••••••••••••••••••	· · · · ·	<b>4,8</b> 2	4,82	2,06	

402. According to section 11 (1) of the Sugarcane Cess Act, 1948, the proceeds of the cess and fees recovered under this Act are to be credited first to the revenues of the State and after deduction of the expenses of collection, and recovery are to be transferred to a separate fund called the Provincial Sugarcane Cess Fund. The Fund is to be expended for the development and improvement of the cultivation, growth and marketing of sugarcane and other irrigated crops and for the development of agriculture in general in the State of Bombay. To record the amounts transforred to the Fund and the expenditure incurred therefrom a new major head ." Provincial Sugarcane Cess Fund (Bombay)" has been opened with effect from the financial year 1948-49. The total amount spent from the Fund appears on the payment side. As the cess is to be recovered with retrospective effect, i.e., from 1st January 1948 and since no recoveries were made in 1948-49, the current year's revised estimate under recoveries is expected to be more than the next year's budget estimate. The provision in the next year's budget estimate on disbursement side is on account of the five years' Scheme for Sugarcane Research in the Bombay Province.

-n Bk H 2003—I8

# DEPOSITS NOT BEARING INTEREST.

## PROVINCIAL ROAD FUND.

## Receipts.

Page 86, Civil Budget Estimates.	с. С.	•		Accounts, 1948–49	Budget Estimate, 1949–50	Rovised Estimate, 1949–50	Budget Estimate, 1950-51
	Provincial Road Fund	d					
	F-	vincial Road Fund		<del>6</del> 8,96	55,10	76,78	93,07
	Other Receipts	<i></i>	'	37	••••	1,25	•••••
	•		-			····	
	• •}		Total	69,33	55,10	78,03	93,07

Page 726, Civil Budget Estimate.

				•	Accounts, 1948–49	Estimate, 1949–50	Estimate, 1949–50	Estimate, 1950–51
Other Accounts-	<del>,</del>	· · · · ·						<b>_</b>
(i) (a) Modernising t	he Bomba	y—Poona I	Road	••••	•••••	•••••		
(b) Modernising t	he Bomba	yNasik H	Soad		•••••	•••••	••••	
(c) Other Roads	•••	•••	•••	•••	1,49	10,02	10,73	14,79
Establishment	•••					2,40	2,55	17,95
Tools and Plant	•••			···· 1	•••••	30	32	2,24
(ii) Grants-in-aid to D of roads.	istrict Lo 	ocal Boards	for improven	nents 				•••••
(iii) Approach roads t	o villages	•-•	•••		9,53	9,00	9,00	16,40
(iv) Other Charges	•••	•••	•••	•••	••••	•••••		
(v) Grants-in-aid for t	raffio ame	nities in Bo	ombay City	<b>.</b>	•••••	•••••		2,20
(vi) Transfer to Provi	ncial Ron	d Fund.	***	***	•••••	•••••	•••••	
(vii) Construction, im and existing Gov	ernment ]	at and mai: Roads	ntenance of r	16W 		•		60,00
		Tota	al—Charged	•••	11,02	21,72	22,60	1,13,58
				_	•	<u>ا</u>	·	

Disbursements.

Budget

Revised

Budget

403. Under section 9(3) of the Bombay Motor Vehicles Tax Act, 1935, as amended by the Bombay Charged Expenditure Act, 1939, if the net proceeds of the tax in any year exceed the sum of Rs. 26,57,000, the excess amount shall be entered in a separate account and shall be expended in such manner as the local Government may determine solely on the construction improvement and maintenance of new and existing roads including roads vesting in, belonging to, or managed by, any local authority. The expenditure from the Provincial Road Fund is to be treated as charged. The head "Provincial Road Fund" has been opened to record expenditure incurred therefrom.

#### Receipts.

404. The amounts entered on receipt side show the surplus realised in 1948-49 and the estimated surpluses for the years 1949-50 and 1950-51 together with the amounts credited to this head on account of refunds of grants, popular contributions, etc.

#### Disbursement.

405. The expenditure from the fund during the current year is mainly on Vindoli-Kim-Mandvi-Bansda Road, Surat-Dhulia Road, construction of a submersive causway over the river Indrayani at Dehu and other Roads and on Approach Roads to Villages. Next year provision of 94,98 has been made for works in progress and special repairs to existing Government roads, 16,40 have been set apart for approach roads to Villages and 2,20 for grants to Bombay Municipality for providing traffic amenities in Bombay City.

# DEPOSITS NOT BEARING INTEREST.

_			Speci	al Devel	OPMEN	t Fund.				<b>P</b>
•						Accounts, 1948–49.	Budgo <b>t</b> Estimato, 1949–50.	Rovised Estimato, 1949–50.	Budget Estimaco, 1950-51.	Pages 86 & - 720, Civil : Budget Estimato.
				<del></del>		- <u></u> ,		•		-•
Receipts	••	••	• •	•••		1				·
Disbursements	••	••	••			12,44	25,03	27,22	36,90	
<u> </u>	<u> </u>			··				<u> </u>		-

406. The "Special Development Fund" was created at the end of 1938-39. Contributions were made to the Fund by transfers from the revenue balances in each year from 1938-39. The fund was utilised till the end of 1946-47 for financing schemes of a beneficient or nation building character e.g., development scheme of agriculture, education or public health, including experimental schemes. It has also been laid down that expenditure from this Fund should either be non-recurrent or spread over a limited period not extending beyond five years. The main object in creating the Fund is to ensure that it will remain available only for specified purposes and that unutilised grants lapse not to the general revenues but to the Fund itself. In order to ensure this, the following accounting procedure has been laid down. Expenditure on different development schemes is recorded in the revenue section under the major heads concerned and equivalent credit is given at the same time under the corresponding receipt heads or under the head "XLVI-Miscellaneous" with a per contra debit to the Fund in the deposit section.

407. Government has decided that with effect from 1947-48, the Special Development Fund should cease to exist as a means of financing miscellaneous and largely unconnected schemes of development since most of the schemes can appropriately be regarded as part of the co-ordinated and general programme of development which is designated Post-War Reconstruction. But special development in context of the general plan has real significance if meant to describe that part of the programme which is for the special uplift of backward classes. The fund will, therefore, continue to operate with regard to schemes for the special uplift of backward classes. The next year's provision for receipts and expenditure have been made on the basis indicated above.

## DEPOSITS NOT BEARING INTEREST.

· ••••••••••••••••••••••••••••••••••••								•	•
					Accounts, 1948-49.	Budget Estimate, 1949–50.	Revised Estimate, 1949–50.	Budget Estimate, 1950–51.	Fages 86 å 726, Civil Budget Estimates,
		· · · · · · · · · · · · · · · · · · ·		* * * * * * * *		-			-
Receipts	••	••	••				2,57	,	
<b>Disburs</b> ements		••		•••••	. 1,70,00			4,00,00	

## POST-WAR RECONSTRUCTION (AND DEVELOPMENT) FUND.

408. This head records the receipts of the amount transferred to the Post-War Reconstruction and Development Fund by the debit to the head "64-A, Transfer to the Revenue Reserve (Post -war Beconstruction and Development) Fund" (vide paragraph 337). It is proposed to withdraw a sum of Rs. 4 crores from the Post War Reconstruction and Development Fund during 1950-51 to finance certain capital works under "81-Capital Account of Civil Works outside the Revenue Account" and "81-A-Capital outlay on Electricity Schemes". The amount to be withdrawn will be credited under the Major Head "L-II-A-Transfer from the Post-war Reconstruction and Development Fund" (vide paragraph 338).

# DEPOSITS NOT BEARING INTEREST.

► 36 kad_ xvi		DEPRECIATION RESERVE FUND-GOVERNMENT PRESSES.											
	· .	•						Accounts, 1948–49	Budget Estimate, 1949–50.	Revised Estimate, 1949–50.	Budget Estimate 1950-51.		
و		<u></u>			<u> </u>	· · ·	<u></u> .	, 					
	Receipts			•••	•			- 38	51	67			
	Disbursements			•••		•••	•••	42	51	1,25	4		

409. The object of this Fund is to provide a reserve sufficient to meet, as required, the cost of the renewal and replacement of plant, machinery and furniture in the Government Central Press and the Yeravda Prison Press. The receipts consist of—

(a) the amount set apart for depleciation, calculated on the value of the plant, machinery and furniture in use in the press concerned.

(b) the book value of plant, machinery and furniture disposed of during the year. The "Disbursements" represent withdrawals made for the purpose of expenditure. The Expenditure is booked in the revenue section under the head "50, Stationery and Printing" with a corresponding "deduct" entry.

410. The balance in the depreciation fund for Government Press was 83 at the end of 1948-49 and it is estimated at "18" at the end of the next year, as follows :---

Receipts         38       67       84          Total        1,30       1,55       1,14         Disbursements           42       1,25       96		-			·			Accounts, 1948–49.	Revised Estimate, 1949–50.	Budget Estimate, 1950–51.
Receipts         38       67       84         Image: State S	······································					<u> </u>	•			<u> </u>
Total 1,30 1,55 1,14 Disbursements 42 1,25 96	Opening Balance	•••• · ·	• ••••	<b>4</b> ••••	· ···	, '•••		- 92	88	30
Total      1,30     1,55     1,14       Disbursements        42     1,25     96	Receipts	e		••••	<b>,</b>	\$* <b>*</b>		- 38	67	84
Disbursements 42 1,25 96			~ ~ ~	····		Total	••••	1,30	1,55	1,14
Closing Balance	Disbursements		ł	••••			••••	42	1,25	
	Closing Balance	•	•••• <sup>!</sup>		•••		•···	<b>8</b> 8	30	18

# DEPOSITS NOT BEARING INTEREST.

#### DEPOSITS OF DEPRECIATION RESERVE OF COMMERCIAL CONCERNS. **.** . . Receipts. . Page 86, Civil Budget Accounts, ▼ Budget Rovised Budget Estima tos. 2 1948-49 Estimato, Estimate, 1930-01. Estimate. 1949-50. 1949-50. .... ; -• • A-Depreciation Reserve Fund of Nasik Distillery ... 202121 · 68 **T**otal . 1 $\mathbf{20}$ 21 21 $\mathbf{68}$

#### Disbursement.

	Accounts, 1948-49.	Budget Estimate, 1949-50.	Rovised Estimato, 1949–50,	Budget Estimato, 1950-51.	Page 726, Civil Budget Estimates.
A-Depreciation Reserve of Nasik Distillery-Renewals and Replace	- 29	1,00	73	70	
Total .	. 29	1,00	73	70	-

411. The sum of 20 set aside annually for depreciation is credited on the receipts side under this head with a corresponding debit to the head "8-Provincial Excise". The amount required for renewals and replacements is met from the Depreciation Reserve, and it is provided on the disbursement side under this head with a corresponding deduct entry under "8-Provincial Excise". In the next financial year, however, it is decided to make a provision of 68.

<sup>412.</sup> The position of the Nasik Distillery Depreciation Reserve Fund is shown below :--

				ľ		ounts. 3–49.	Rovised 1949-	Estimates, -50.	Budgot Estimatos, 1950-51.		
		_			Cash.	Investment.	Cash.	Investment.	Cash.	• Investment.	
Opening balance		·			1,39	17,25	1,30	17,25	78	17,25	
Receipts `	• •			••	20		21		68		
			Total		1,59	17,25	1,51	17,25	1,46	17,25	
Disbursements					29		73		79		
Closing balance	••				1,30	17,25	78	17,25	67	17,25	

١

#### DANGS DISTRICT RESERVE FUND

Pages 36 & 276, Civil Budget Estimates.		e		<u>.</u>			Accounts, 1948-49.	Budget Estimate, 1949–50.	Revised Estimate, 1949–50.	Budget Estimate, 1950-51.
* <del>*</del> •.					. <u>.</u>					
-	Reenipts		••				• • • •	•	22,76	••••
	© Disbursements	'	••		۰	. ••	••••	3,86	7,30	3,61

413. Though the transactions of the Dangs District form part of the Public Account of this Government, these are taken against the accumulation of the Dangs revenue in accordance with the intention of Government to keep the receipts and payments on account of the Dangs District separatefrom the accounts of this State with a view to utilising the surplus, if any, realised from the Dangstowards the amelioration of the condition of the Dangs people. The following procedure of accounting has, therefore, been prescribed for the Dangs District.

414. The receipt and expenditure of the Dangs Area will be recorded in the Revenue Section in lump separately on the Receipt and Expenditure sides of the State Section of the accounts of the Government of Bombay. Any difference between the Receipt and Expenditure sides will be transferred at the end of each year to a Deposit Fund (Reserve Fund) in the Deposit Section of the State Government accounts. The balance of the reserve transferred from the Government of India will also be credited to this deposit head. The debt and remittance transactions of the Dangs will be recorded direct under the relevant debt and remittance heads in the State section of the Government accounts. The investments transferred from the Government of India and any other investments made hereafter from the Dangs District Reserve Fund will be debited to a separate head of account in the Deposit Section.

415. In accordance with the above procedure an amount of 7,30 representing the anticipated deficit during the current year has been transferred to the Dangs District Reserve Fund and an amount of 3,61 representing anticipated deficit in the next year has been transferred from the Dangs District Reserve Fund to meet the estimated excess expenditure of the Dangs Administration during 1950-51. The Receipts of 22,76 during the current financial year represent the balance of the Reserve Transferred from the Government of India.

142

# DEPOSITS NOT BEARING INTEREST.

# DEPOSITS OF LOCAL FUNDS.

-

• ~

# Receipts.

	<b></b>				Accounts, 1948-49.	Budget Estimate, 1949-50.	Rovisod Estimate, 1949-50.	Budget Estimate 1950-51.	Page 86, Civil Budget Estimates.
man die differenza in the									
District Funds	••	••	••	•••	7,08;18	4,70,00	5,17,67	4,70,00	
Other Funds-								•	
Municipal Funds	••	••	••	•••	81,85	50,00	1,00,00	50,00	
Port and Marine Funds	••		••	• • •	3,67	4,30	4,30	4,30	
Education Funds	••	- +	••		4,52,35	3,70,00	5,70,00	3,70,00	
Medical and Charitable Funds	••	••			3	3	3	3	
Village Panchayat Funds	••		••		9,83	5,00	7,00	4,07	
Other Miscellaneous Funds	••	••	••	• •	60	67	1,00	1,00	•
· .									
ξ.			Tota	1	12,51,51	9,00,00	12,00,00	9,00,00	•

. . .

...

-

•

- -----

-

# Disbursements.

			··· ·		-	1			Page 726
<b>5</b> -					Accounts, 1948-49.	Budget Estimate, 1949–50.	Rovisod Estimato, 1949–50.	Budgot Estimato, 1950–51,	Civil Bucgo Estimator
									-
District Funds	••		••	••	6,61,30	4,70,00	5,17,67	4,70,00	
Other Funds-								_	
Municipal Funds	· ·	•••	••	•••	81,56	50,00	1,00,00	· 59,00	•
Port and Marine Funds		••	••		2,96	4,30	4,30	4,30	л
Education Funds	••	••	••		4,04,22	3,70,00	5,70,00	3,70,00	
No. Medical and Charitable Fu	s	•••	••		4	3	3	3	
Village Panchayat Funds	• •				7,72	5,00	7,00	4,67	
Other Miscellaneous Funds	• •	••	••	••	61	67	1,00	1,00	
		-		ı.					-
			Total		11,58,41	9,00,00	12,00,00	9,00,00	
			•			<u>_</u>			

416. The estimates represent expected deposits and withdrawals in the account of District Local Boards, Local Funds and Municipalities banking with Government.

·

# DEPOSITS NOT BEARING INTEREST,

# DEPARTMENTAL AND JUDICIAL DEPOSITS. CIVIL DEPOSITS.

# $Receipts_{\Lambda}$

sits poaits s Deposits its	•••	. : ete		 	1,95,74 1,27,52	1,70,00 1,01,00	2,85,00	2,10,00
porits 5 Deposits its	•••	•••		••		•		
s Deposits its	• ••	·			1,27,52	1,01,00	1,51,50	
its		·	••					1,01,00 - :::::::::::::::::::::::::::::::::::
•		± '#			26,48	19,50	29,25	19,5
<b>F</b>				••	6,17,49	5,00,00	7,50,00	5,00,0
	· ·	• -	. •		18,39	20,00	20,00	20,0
Deposit <b>s</b>			• ••		70,84	25,00	, c <sup>+</sup> 47,50	.25.0
funds	••	••	••		23,77	9,00	13,50	
rk done for In	ndian States,	Public or P	rivate indivi	duals.	22,76	14,70	. 32,05	14,7
	Government	servants i	for work do	me for	59	70	1,05	7
osits in the Co	ontributory a	nd General	Provident I	unds.	20	10	15	1
giving Fund	••	••	-	••	47	••••	••••	
· ·· <del>··</del> ····	· •- •	- ·	х Л-1-	,  -	11.04.95	8 80 00	12.00.00	9,00,0
	ork done for In a received by es	ork done for Indian States, a received by Government as	ork done for Indian States, Public or F s received by Government servants s	ork done for Indian States, Public or Private indivi a received by Government servants for work do so posits in the Contributory and General Provident H sgiving Fund	ork done for Indian States, Public or Private individuals. a received by Government servants for work done for bes	ork done for Indian States, Public or Private individuals. 22,76 a received by Government servants for work done for os	ork done for Indian States, Public or Private individuals.       22,76       14,70         a received by Government servants for work done for es       59       70         posits in the Contributory and General Provident Funds.       20       10         sgiving Fund         47	ork done for Indian States, Public or Private individuals.       22,76       14,70       32,05         a received by Government servants for work done for ess         59       70       1,05         posits in the Contributory and General Provident Funds.       20       10       15         sgiving Fund         47

e

jet •	· ·					Accounts, 1948–49.	Budget Estimate, 1949–50.	Revised Estimate, 1949–50.	Budget Estimate 1950–51.
-	c	<del></del>		<u>.</u> <del></del>	<u> </u>				[
								<u> </u>	
F	Revenue Deposits	••	••	••	••	1,46,42	1,70,00	2,35,00	2,10,00
C	Civil Courts Deposits	••	••	••		1,21,19	1,01,00	1,41,50	1,01,00
C	Iriminal Courts Deposits	:•	••	••		20,85	19,50	29,25	19,50
I	Personal Deposits	••	••	••		5,85,26	5,00,00	7,50,00	5,00,00
I	Forest Deposits	••	••			19,58	20,00	30,00	20,00
J	Public Works Deposits	••	••	••		40,79	25,00	47,50	25,00
1	Trust Interest Funds	• •	•			34,79	9,00	13,50	9,00
]	Deposits for work done for India individuals	n States, 	Public ,.	Bodies or j	orivate	14,18	14,70	32,05	14,70
נ	Deposits of fees received by Ge private bodies	vernment	servants	for work do	ne for 	52	70	1,05	70
٦	Unclaimed Deposits in the Gener	al Provide	nt Fund	••		1	10	15	10
•	Victory Thanksgiving Fund		••	••		16	••••	••••	
1	Unclaimed Deposits in Indi (Provident)	ian Civil	Services	Provident	Fund				
	Deposits for Weights and Meas Measures Act, 1932	ures under • •	the Bo	mbay Weigh	ts and				
				Tota	1	9,83,75	8,60,00	12,80,00	9,00,0

417. The transactions brought to account under this head relate to deposits received from the public in the course of Government business, such as deposits made in Revenue Courts in connection. with revenue administration, deposits in Civil or Criminal Courts, deposits for work done by Government for public bodies, deposits relating to forest administration and public works, etc.

.

Pages Civil 1 Estim

•

# DEPOSITS NOT BEARING INTEREST.

# DEPARTMENTAL AND JUDICIAL DEPOSITS ---OTHER ACCOUNTS.

.

. . . .

• • • •

2,00,00 2,25,00 8,90 20,65,00

26,63,37

83,00

1,28

....

• • • •

1,97,20

1,24,61

5,22

....

3,41,28

б

. . . . 3

. . .

•••

• •

...

• •

• •

•••

••• ••• ••• •••

Total

••

••

••

•••

4,31

2,50,14

3,31,49

. . . .

. . . .

6,10,01

6,58

1,19

15

7

. . . .

. . . .

....

••••

••••

45,00

58,91

1,98

5

1

#### Receipts.

	Accounts, 1948-49.	Budget Estimate, 1949–50.	Revised Estimate 1949–50, i	Budget Estimate 1950–51,	Page 88, Civil Budget Estimator.
(1) Subvention from the Central Road Fund	Rs. 17,96	Rs. 9,14	Rs. 9,37	Re.	_
<ul> <li>(2) Deposit account of grant from the Central Government for development of the cottage and small scale wollen industries</li> <li>(3) Deposit account of grants made by the Indian Contral Cotton</li> </ul>				7,47	
Committee (4) Deposit account of grants made by the Imperial Council of Agricul- tural Research (5) Deposit account of grants from the Central Government for the	 1,79	2,50 1,22	7,00 1,08	2,95 1,39	
(6) Deposit account of grant made by the Indian Contral Account Committee		 G	 G	·	
<ul> <li>(7) Deposit account of grant for the Relief to the cotton growers</li> <li>(8) Deposit account of the grants from the Indian Central Sugar- cane Committee</li> <li>(0) Private Depositions and contribution Fund</li> </ul>			 1,19	1,98	
<ul> <li>(9) Privato Donations and contribution Fund</li> <li>10) Deposit account of grant from Indian Contral Tobacco Committee</li> <li>11) Contral Cotton Committee Research Fund</li> </ul>	1,95  4,32	20 	5,00 	20	
<ul> <li>12) Deposit Account of grant made by the Indian Central Oil Seeds Committee</li> <li>13) Accounts of the Deccan States</li> <li>14) Accounts of Gujerat States</li> <li>15) Accounts of Janjira States</li> </ul>	2,66,18 4,30,31 16,55	1,42,17 1,07,67 5,57	7 2,25,00 2,35,00 4,20	1	
6) Accounts of the Baroda States	••••		19,75,00 50,00	20,00	-
. Total	7,40,29	2,69,81	25,12,97	. 34,08	
Disbursements.		·			• • •
	Accounts, 1948–49.	Budget Estimato, 1949-50.	Rovised Estimate, 1949-50.	Budget Estimate, 1950–51.	Pago 728, Civil Badgri Estimatos.
					-
	Rs.	Rs.	Rs.	Ra.	
1) Subvention from the Contral Road Fund	17,71	9,14	11,92	7,47	
2) Deposit account of grant from the Contral Government for Development of the cottage and small scale woollen industrics 2) Deposit account of grant made by the Indian Contral Cottage	••••		••••		
3) Deposit account of grants made by the Indian Central Cotton Committee		2,50	7,00	2,05	
4) Deposit account of grants made by the Imperial Council of Agricultural Research	3	1,22	1,08	1,39	
5) Deposit account of grants from the Central Government for the Development of Handloom Industires			,		
6) Deposit account of grants made by the Indian Contral Cocoanut Committee		G	G	G	
7) Deposit account of grant for the relief of ground nut culti- vators					

(13) Accounts of the Deccan States

(14) Accounts of the Gujerat States

(15) Accounts of the Janjira States

(16) Accounts of the Baroda Estate

(17) Bank of Baroda and Other Accounts

(b) Deposit account of the grant from the Indian Central Sugarcane
(c) Deposit account of the grant from the Indian Central Sugarcane
(f) Private Donations and Contributions Fund
(lo) Deposit account of grant from Indian Central Tobacco Committee ...
(li) Central Cettae Committee Research Fund

(10) Deposit account of grant from Indian Contral Totacto Committee (11) Contral Cotton Committee Research Fund
 (12) Deposit Account of grant made by the Indian Central Oil Seeds Committee

.

418. The annual petrol tax receipts allocated to state Government are held by the Government of India until they are actually required by state Governments for expenditure. Thus the state Government can ask for the allotment from the Government of India only after utilising the unspent balance at the end of the previous year. The amounts received from the Government of India are credited on the receipt side under this head and the expenditure is shown in the disbursement side. The actual expenditure is, however, recorded in the first instance in the revenue sections under the head "50-Civil Works" and a corresponding credit is given to the receipt head "XXXIX-Civil Works" in the revenue section by transfer from the Fund. The amount estimated to be received during the current year is 9,37, while the anticipated expenditure is 11,92. The expenditure on petrol tax works, during next year has been estimated at 7,47 and the same figure has been adopted for the estimate on the receipt side.

419. The transactions relating to the grants of the Indian Central Cotton Committee appear both on the receipts and disbursements side of the state Accounts, with effect from 1937—38. They are of the nature of transactions in a personal deposit account and do not affect the revenue section.

420. The Accounting procedure for subsidies from the Imperial Council of Agricultural Research, Sugar Excide Fund and Indian Central Oil-seeds Committee is similar to that followed in the case of subvention from the Central Road Fund, the relevant heads in the revenue section being "XXIX and 40, Agriculture", "XXX and 41, Veterinary", and "XXXI and 42, Co-opration".

421. A new minor head designated "Deposit account of grants from the Indian Central Sugarcane Committee" has been opened and the grants from the Committee provisionally accounted for under the two minor heads "Deposit account of the grants made by the Imperial Council of Agricultural Research," and "Deposit Account of grants for the Sugar Excise Fund" have been adjusted.

422. A new minor head designated "Deposit Account of the grant made by the Indian Central Tobacco Committee has been opened from the year 1947—48. The accounting procedure is similar to that in the case of subvention from the Central Road Fund, the relevant heads in the revenue section being "XXIX and 40, Agriculture".

423. New minor head designated "The Private Donations and Contributions Fund" has been opened with effect from the year 1947—48. The Fund is formed from the donations given by the public for general or specific purposes and is to be utilised for the schemes and objects for which the donors have given their subscriptions. The donations will be credited in the first instance to the Fund in the Deposit Section of the Account. The expenditure incurred from the Fund will be entered under the relevant service major heads by opening suitable sub-heads and detailed heads for the purpose with due regard to the general principles of accounting as laid in Article 30 of the Account Code, Volume I, while an equivalent amount will be transferred to the corresponding revenue head of account by debit to the Fund in cases where control over expenditure rests with Government. In other cases the expenditure will be debited direct to the Fund.

424. It was decided to maintain separate accounts for the integrated states collectively till merger, of States. For the purpose, one account is maintained for the Deccan States, one for the Janjira State one for the Gujerat States, and one for Baroda State. The transactions are shown in lump in Monthly Cash Account and List of Payments under the minor heads "Accounts of Deccan/Gujerat/Janjira States" under the major head "Other Accounts" in the section "P-Deposits and Advances —Part II— Deposits not bearing Interest-C-Other Deposit Accounts". Expenditure on such items as I.S.F. Port Okha, etc., regarding which Government have not yet taken any final decision are continued to be recorded under these minor heads even after merger of the States.

146

#### 147

# ADVANCES NOT BEARING INTEREST.

#### ADVANCES REPAYABLE.

#### Receipts.

	·			Accounts, 1948-49.	Budget Estimate, 1949–50.	Revised Estimate, 1949–50,	Budget Estimato, 1930–51.9	Page 91; ) Civil Budgoli Estimates,
Zivil Advances—								
Advances for the purchase of produ	cer gas plant	••	••	••••	••••		••••	
Advances for the purchase of passa	gə	••	• •	· • • •	• • • •			
Objection Book Advances .	• ••	••	• •	9,43	6,00	10,00	6,00	
Forest Advances	• ••	••		51,57	39,00	55,00	39,00	
Advances for purchase of Motor Car	18	••	•••	5		••••		
Advances to the students and other l	Indians in the Ur	nited Kingdom		••••		••••		Y
Other Advances .		••		82	5,00	25,00	5,00	- ' }
Expenditure by Public Works on pri	vate water course	8	• •		••••	••••	••••	·
Advances to Bombay Municipality fo	or A. R. P. Schem	C8	••	38	••••	••••	••••	-
Advances in connection with Boy Limited	mbay Wood I • • ••	oistillery Comp	any,				••••	
Advances to officers of the Agricultur	ra Department	••	•••	2,44	••••	••••		
		Total		64,69	50,00	90,00	, 50,00	•

#### Disbursements.

.

		Accounts, 1948–49.	Budget Estimate, 1949–50.	Revised Estimate, 1949–50.	Budget Estimate, 1950-51.	- Page 730, Oivil Budget Estimator.
Civil Advances-						3
Advances for the purchase of producer gas plant Voted		••••			••••	
Advances for the purchase of passages	••	••••				,
Objection Book Advances Voted		11,22			6,00	
Forest Advances	••	50,54	39,00	50,00	39,00	
Advances to the students and other Indians in the United Kingdom	•••	2			• • • •	•
Advances for equipment to Government servants transferred fr West Pakistan	rom • •	2,68		52	* • • •	
Advances to officers for purchase of Motor Cars		••••		8	••••	
Other Advances Voted			5,00	. 25,00	5,00	
Advances to the Officers of the Agricultural Department Voted	••	1,11,34	•••••	1,09,40	••••	
Miscellaneous Advances		1,16			• • • •	
Total		1,76,96	50,00	2,00,00	50,00	,
Total Voted		1,26,40	11,00	J,49,92	11,00	

425. Advances of pay and travelling allowance made to Government Servants under order of transfer, etc., and the recovery of such advances constitute the main transactions booked under "Objection Book Advances". Advances made to officers of the Forest Department to meet incidental expenses and the recovery of such advances are shown under "Forest Advances". In the current year's revised estimates advances to the extent of Rs.  $109 \cdot 4$  lakhs have been given to the Officers of the Agricultural Department for the purpose of opening Personal Ledger Accounts in connection with "Grow More Food" scheme, scheme of seed distribution, manure mixture scheme and scheme for the procurement and distribution of groundnut cake.

жо-п Вк Н 2003—19а

.

### ADVANCES NCT BEARING INTEREST.

#### PERMANENT ADVANCES.

Pages 91 and 700, Civil Budget Estimates.			•		Accounts, 1948–49.	Budget Estimate, 1949-50.	Revised Estimate, 1949–50.	Budget Estimate, 1950-51.		
							•			
	Roceipts	•••	· · ·	••	••		1,24	1,00	1,00	1,50
:	Disbursements	••	••	••	••	•••	4,12	1,00	<b>2,</b> 50	1,50

.

(26. Permanent advances are advances granted to Government servants who have to meet certain classes of expenditure before they can place themselves in funds by drawing bills. The estimate on the di burcement side is on account of such advances. The estimate on the receipts side is on account of reimbursement by officers of permanent advances not required by them. • • ``

Accounts with the Government of Burma.

Pages 91 and 730, Civil Budgot Æstimstos.		- -	<u> </u>		<u>_</u> `	•••	Accounts, 1948–49.	Budget Estimate, 1949–50.	Revised Estimate, 1949–50.	Budget Estimate, 1950-51.	
	Receipts Disbursements	••	•••	••	••		11 18	15 15	15 15	15	

427. This head records transactions of the Government of Burma through the books of the Government of Bon bay.

#### Accounts with the Reserve Bank.

10			- ··· –						· ·		·
Pages - 91 and 780, Givil Budget Estimates.	(							Accounts, 1948–49.		Revised Estimate, 1949–50.	Budget Estimate, 1950–51.
•		<u></u>			<u>.</u>	<u> </u>		<u> </u>		· · ·	
(											
	Receipts .		••	••		••		46	60	30	. 60
	Disbursements	3	••	••	••	••	•••	23	60	72	60

428. Transactions on account of the Reserve Bank occurring at treasuries or sub-treasuries within this State are carried by Governments until they are cleared by the Accountant Goneral with the Bank. If the net total of the monthly statement sent by the Accountant General is a credit, arrangement is made to di burse the amount to the Bank, and if the net total is a debit, the amount is recovered from the Bank and credited to this head.

#### Accounts with the Government of Pakistan.

Pages 91 and 730, Qivil Budget Estimates.	···						Accounts, 1948-49.	Budget Estimato, 1949-50.	Revised Estimate, 1949-50.	Budget Estimate, 1950-51.
1		<del></del> .		······	· · · ·	·  .			- <del></del>	- <u> </u>
	Receipts			••.			49,14	70,00	1,00,00	70,00
,	Disbursements	<b>***</b> **	<b>*•</b>	· · · · ·		•••	82,53	70,00-	·1,00,00	70,00

429. This head records transactions of the Government of Pakistan through the books of the Government of Bombay.

. . .

• • · • •- •· · 1

.....

ene i e su su su

### SUSPENSE ACCOUNTS.

#### Receipts.

Budget

· · · · · · · · · · · · · · · · · · ·				Arcounte, 1948–49.	Budget Estimato, 1919-50.	Rovised Estimato, 1949-50.	Budget Estimate, 1950 51.	Pape 01, Civil Budg Estimates
				R3.	R3,	R3.	<b>P</b> .	•
Suspense Accounts	***	•••	•••		13,00	30,00	10,00	
Local Public Works Expenditure		•••			•••••	5		
Central Accounts Office	•••	•••	•••	20	3,00	15,00	10,00	
Cash Balanco Investment Account	•••	•••		98,36,93	41,08,87	3,90,80	1,90,75	
Departmental Adjusting Account				85,57	4,32,00	7,54,95	5,00,00	
Recoveries of service pryments	•••			97,61	20,00	4,00,00	1,89,00	
Discount on Treasury Bills		•••			-		· · · · · · · · · · · · · · · · · · ·	
			Total	1,00,19,10	46,08,87	15,90,80	8,99,75	•

Disbursements.

1. T		· · · · ·		Accounts, 1948-49,	Budgot Estimate, 1949-50.	Rovised Estimate, 1949-50.	Budget Estimate, 1950-51.	Papos 731, Civil Budgot Estimatos.
		· · · · ·		R <sub>8</sub> .	Rs.	. Rs.	Rs.	-
Suspense Accounts	•••	•••		13,09	15,00	30,00	25,00	
Local Public Works Expenditure	- •940t	***	•••			5	5	
Central Accounts Office-								~
Reserve Bank Suspense	•••	• • •		7,80	3,00	50,00	10,00	
Cish Balance Investment Account	*•	•••		73,72,20	40,01,23	8,43,97	э ,	
Departmental Adjusting Account	•••	•••	•	7,80,63	4,32,00	7,54,95	3,61.95	
Recoveries of service payments		•••		94,96	50,00	3,05,00	3,00,00	
Discount on Treasury Bill		•••		*****	*****			
• ·		Total		82,74,73	45,01,23	20,43.97	7,00,00	

430. Under the minor heat "Suspense Account" and "Local Public Works Expenditure" is recorded the expenditure on purchase of stores, road materials, etc., and the amounts expended are cleared by credit when the stores, etc., are issued to departments by debit to the proper head.

431. Under the head "Central Accounts Office Reserve Bank Suspense" are recorded transactions relating to Reserve Bank Suspense which show credit and debits on behalf of the Government of India, other State Governments, Indian Stores Department and Charges in England. It has been decided by the Auditor General that with effect from 1941-42, the system of showing the credit by " minus debit " instead of "plus credit" should be followed by all State Governments. The effect of this decision is that the debit side is expected to be mostly cleared by the reductions due to credit and consequently no provision is required in the budget.

432. Under the head "Cash Balance Investment Account" are recorded transactions of the State Government by way of investment of its cash balances in short and lorg term loans, e.g., the Treasury Bills of the Government of India, or of other State Governments and the Government of India, Securities or loans of other State Governments. The profits derived from such investments are credited as receipts under the head "XX-Interest-Interest realised on investments of Provincial balances" in the revenue section. The amounts appearing under this head on the disbursements side is the total of the amounts invested for short or long periods from time to time during the course of the year, and on receipts side the total amounts realised on maturity (less the discount earned or interest derived therefrom) during the year.

433. The head "Departmental Adjusting Account" is intended for recording the provisional adjustments of departmental receipts and payments and inter-departmental transfers.

434. The head "Recoveries of service payments" is intended for recording the recoveries made in the course of audit before they are finally brought to account.

149

150

#### CHEQUES AND BILLS.

#### Receipts.

i 19 & , Civil et nates.				· · · ·	!		Accounts, 1948-49.	Budget Estimate, 1949–50.	Revised Estimate, 1949–50.	Budget Estimate 1950-51
	<u> </u>									·
	Pre-Audit Cheques						12,08,57	8,00,00	14,20,00	14,00,0
	Departmental Cheques		••	· • •	• •		2,13,55	2,00,00	2,00,00	2,00,0
					Total	••••	14,22,12	10,00,00	. 16,20,00	16,00,0
		 Dis	burðement	8				·		
	Pre-Audit Cheques	••	• •		••	••	12,04,84	8,00,00	14,40,00	14,00,0
	Departmental Cheques	••	••	••	••	•	2,15,29	2,00,00	2,00,00	2,00,0
					Total		14,20,13	10,00,00	16,40,00	16,00,0

435. The disbursement side of this account includes debits of the following transactions :--

(1) Cheques issued in payment of bills at the pre-audit counters of the Accountant General's. Office.

(ii) Departmental cheques in the case of officers of departments authorised to draw money on cheques, rendering account to the Accountant General.

(111) When these transactions are passed on to the service or other heads concerned, this head is cleared by a credit on the receipt side. The estimates, both on the receipt and disbursement sides, are framed on the basis of past and current actuals.

Pages 92 & 731, Civil Budget Estimates.	(						Accounts, 1948-49.	Budget Estimate, 1949–50.	Revised Estimate, 1949–50.	Budget Estimate, 1950–51.
¢.						·	····			,,,,,,,,
	Receipts	• •	••	••	••		7,37	2,00	6,00	6,00
	Disbursements	••	••	••	••	••	8,05	2,00	6,00	6,00

•

Departmental and Similar Accounts.

436. Under this head are debited the monthly cash balances held by departmental officers in the Forest, Excise and Public Works Departments outside the generally available cash balances. Credit is taken under this head when the cash balances are cleared in the accounts of subsequent months. The estimates, both on the receipt and disbursements sides, are framed on the basis of past and current actuals.

# LOANS AND ADVANCES BY PROVINCIAL GOVERNMENT.

(1)	REPAYMENT	OF LOAN	GIVEN TO	PRESIDENCY	CORPORATIONS.
-----	-----------	---------	----------	------------	---------------

#### Receipts.

3	16.4	)	٦,	
	د.	٠.	•••	••
	**.6.	• • •	- ÷	•

LINPE TOMPS

4

	Accounts, 1948–49.	Budget Estimato, 1949–50.	Rovised Estimate, 1949–50.	Budget Estimato, 1959- <b>5</b> 1.	- Page 92, Civil Budge Estimatos.
:				•	-
2) Repayment by the Bombay Municipality of the loans given to it for improvement purposes and included in the consolidated					
debt	6,00	6,21	6.21	6,42	
b) Repayment by the Bombay Municipality of other loans	67,51	70,88	70,88	73,37	
			]		
	73,51	77,09	77,09	79,79	

437. The loans advanced to the Bombay Municipality have been divided for purposes of repayment into four classes viz.(i) loans utilised for improvement purposes, granted to the late Improvement Trust, (ii) those utilised for general purposes, (iii) loans for development purposes and (iv) loan for the construction of the Vihar Lake and Water Works. The outstandings on 31st March 1937 of loans advanced in 1931-32, 1932-33 and 1935-36 under (i) have been included in the consolidated debt referred to in paragraph 103 (8) under "22, Interest on debt and other obligations" and are being repaid by the Bombay Municipality in equated half-yearly instalments over 44 years from 1937-38. The other loans under (i) are being paid by fixedinstalments of principal spread over 30 years with accrued interest on the outstanding amounts. The Municipality is repaying (ii) by equated annual instalments of principal and interest over 30 years. The loans under (iii) for development purposes were taken by the Municipality in 1923-24 and 1924-25. In both cases it repaid on 2nd April 1929 the accumulations in the sinking funds maintained by it. The balance of the 1923-24 loans outstanding at the beginning of 1934-35 is being repaid by equated annual instalments of principal and interest spread over a total period of 30 years the last instalment being payable on 31st March 1954. The balance of the 1924-25 loans is being repaid by equated annual instalments of principal and interest spread over 30 years from 1929-30. The loan of 82,67 advanced in 1935-36 to liquidate the portion of the Bombay Development Loan outstanding with the Bombay Municipality is being repaid by equated instalments of principal and interest spread over 15 years. The loan under (iv) was given by the Central Government, but the amount of 13,30 outstanding on 31st March 1937 has been transferred to this Government on that date. The loan is repayable in monthly instalments of 9 with interest for a period of sixty years beginning from 1893.

#### (2) LOANS TO GOVERNMENT SERVANTS.

		й 1 . – – – – – –	Advance	es and Recove	eries.	·			3 Damas 00 b
		ounts, 8–49.	Budget I 1949–1	Estimate, 1950.	Revised 1 1949	Estimate, —50.	Budget I 1950	Cetimate, 51.	- Pagos 92 & 731, Civil Budget Estimates,
	Advances.	Recoveries.	Advances.	Recoveries.	Advances.	Recoveries.	Advances.	Recoveries,	-
Loans to Govern- ment servants.	4,20	1,65	3,89	1,03	3,36	, 2,01	3,36	1,49	

i.

.

438. The decrease in the current year's revised and next year's budget estimate under advances is due to lesser demands for advances for the purchase of motor vehicles from Government servants. The revised estimate under recoveries is based on the basis of progress of actuals.

.

# (3) Advances to Cultivators, Local Bodies and Other Advances and Recoveries.

Pages 92 and 31, Civil Sudget Stimates.			Accounts	, 1948–49.		Estimate, 9-50.	Revised 1 1949		Budget E 19	stimate, 50–51.
		•	Advances.	Rocoveries.	Advances.	Recoveries.	Advances.	Recoveries.	Advances.	Recoveries
	с 1.	• Loans to Municipalities, dis- trict and other Local Fund Committees for public works		2,24	2,00	2,01	10,87	1,43		1,12
	2.	Loans ard Advances in cen- nection with Post-War Re onstruction and Deve- lopment Programme			1,85,98		5,04,36	••	3,99,07	••••
	3.	Loans to land holders and other notabilities	••	18		22	22	25	••	50
	4.	Loans to Cultivators	3,44,26	1,00,32	1,70,05	1,01,55	5,38,04	1,50,47	1,50,00	1,50,38
	5.	Loans through Co-operative Societies Bank	2	 				••	••	 
	6.	Loans for the purposes of Co-operative Societies Act	43	24	. 10	10	17,00	8,10	1,00	3,13
	7.	Loans to Co-operative Multipurpose Societies	2,05		25	· 1	50	5	2,00	6
	8.	Loans to non-agriculturists in flood affected areas	3,05	14		10	4,37	50		10
	9.	Loans to Co-operative Housing Societics	6,45	6	••	6	••	6	••	6
	10,	Loans to Co-operative Housing Societies in floods affected areas	••				3,00			
	<b>11.</b>	Loans under the State- aided Building Schemo	19	46		53		44		14
:	12.	Loars for Development of Fisherics	3,06	90	5,90	1,50	5,90	1,00	4,00	1,75
	13.	Loans to other Small Industries	6,84	55	20,00	50	10,00	22	10,00	50
	14.	Loans for establishment of grain depots .	7	8	20			29	20	26
	15.	Loans to subsidised medical practitioners	••		3	•••		••	3	••••
	16.	Advances in connection with relief and rehabilitation of displaced persons	11,20		13,77		1,06,17	35	34,25	3,90
	17.	Loans to Cottage Industries	h		1,55	50	10,00	1,15	10,00	1,50
	18.		5,09	2,55	2,97	50	52,83	92	7,95	12
	19.			••			8,00	12,00	•••••	
		Total	4,12,26	1,07,72	4,02,80	1,07,25	12,71,26	1,77,23	6,18,50	1,63,32

439. 1. Loans to Municipalities, district and other Local Fund Committees for Public Works.—The provision of 10,87 in the current year's revised estimate of advances is on account of 2,00 to Islampur Municipality, 60 to Bandra Municipality, 25 to Nacik Municipality, 14 to Dharwar Municipality, 22 to Navalgurd Municipality, 41 to Mehmedabad Municipality, 1,20 to District Local Board, Ahmedabad, 1,05 to Agricultural Troduce Market Committees and 5,00 for loans to local bodies for financing the capital cost of water supply works in the merged areas of Bareda State. The next year's budget estimate under recoveries includes repayment of 1,06 by Municipalities and 6 by Agricultural Producee Market Committees.

2. Locans and Advances in connection with Post-War Reconstruction and Development Programme.—Vide explanations given in the Post-War Reconstruction and Development Estimates for the next year.

3. Loans to Landholders and other Notchilities.—The current year's revised estimate includes advances to Saranjam Estate, Hubli; and recoveries from the Thakore of Amod, Sardar L. N. Helikar and Kumar Saheb Pratapsinhji. Next year's revised estimate includes recoveries from Sheth Maneklal. Parshotamdas in addition to the recoveries from persons mentioned above.

c

4. Loans to Cultivators.—The increase in the current year's revised estimate is due to larger demands for tagai advances from cultivators, demand for tagai advances from cultivators in merged state areas and tagai advances in connection with potato cultivation scheme, mixed manure scheme and relief to cultivators for distress caused by Cyclone.

6. Loans for the purposes of Co-operative Societies Act.—The increase in the current year's revised estimates under advances and recoveries is on account of temporary advances granted to Bombay Provincial Co-operative Land Mortgage Bank. These advances are repayable during the current financial year. The current year's revised estimate under advances also includes advances to co-operative societies in connection with Lift Irrigation Scheme. A portion of latter advances is expected to be recovered during the financial year 1950-51.

7. Loans to Co-operative Multipurpose Societies.—Increase in the next year's budget estimate is on account of provision for advances to Co-operative Societies for building warehouses under the Warehouses Act.

8. Loans to Non-agriculturists in flood affected areas.—The current year's revised estimate under advances includes provision of loans to sufferers of heavy rain in Bijapur and Sholapur and of loans to sufferers of oyclone.

10. Loans to Co-operative Housing Societies in flood affected areas.—The provision of 3,00 in the current year's revised estimate of advances is on account of the scheme sanctioned by the Government in order to enable the victims of the flood affected areas in Ahmednagar District to construct houses through the agency of Co-operative Housing Societies.

12. Loans for Development of Fisheries.—The next year's budget estimate under advances includes 1,30 on account of loans in connection with the Post-War Scheme of establishment of ice plant, etc., as against a provision of 3,20 in the current year's revised estimate.

13. Loans to other Small Industries.—The decrease in the current year's revised estimate under advances is due to lesser demand for loans under State-Aid to Industries Rules.

16. Advances in connection with relief and rehabilitation of displaced persons. The increase in the current year's revised estimate and the next year's budget estimate is on account of a large demand from displaced persons for loans for Crafts, etc., and for construction of houses. The loans will be given from the advances to be granted by the Government of India to this Government for the purpose.

17. Loans to Cottage Industrics.—Increase in the current year's revised estimate and next year budget estimate is on account of increased demands from trained artisans for the purchase of tools and appliances through Co-operative Societies of artisans.

18. Other Miscellaneous Loans.—In addition to several small advances, the current year's revised estimate includes following advances :—

4,50 Advances in connection with the scheme for conversion of night soil into manure.

1,00 Advances in connection with the scheme for financial assistance to small-scale dairy farmers.

3

20,00 Advances to Shri Shahu Chhatrapati Mills at Kolhapur.

12,00 Loans in connection with the scheme for cultivation of waste lands.

15,00 Guarantee sum to Bagalkot Cement Company.

Next year's budget estimate under Advance includes a provision of 7,93 for loans in connection with the scheme for cultivation of waste lands.

19. Current year's revised estimates under recoveries and advances are based on the progress of actuals.

# REMITTANCES.

#### Receipts.

Page 92, Civil Badget Estimate.	•	Arcounts, 1948-49.	Budget Estimate, 1949-50.	Revisori Estimato, 1949-50.	Budget Estimate, 1950-51.
	(a) Other local remittances→	/	·		9 - 81 
	Cash remittances and adjustments between officers rendering account to the same Accountant General	63,76,22	55,00,00	80,00,00	81,50,00
	(b) Romittances by Bills		•••••	•••••	******
	(c) Adjusting account botwoon Control and Provincial Governments	2,33,35	2,00,00	<mark>, 1,50,00</mark>	2,50,00
,	d) Adjustment Account with Railways	62,50	60,00	C0,00	65,00
•	(e) Inter-Provincial Suspense Account		40,00	8,00	12,00
, ;	(f) Reserve Bank of India Remittances	39,27,42	35,00,00	42,00,00	44,00,00
	Total	1,07,86,99	93,00,00	1,24,18,00	1,28,77,00

#### Disbursements.

Page 731, Civil Revised Budget B idget Accounts, Estimate, Budget Lstimate, Estimate, 1948-49. 1949-50. 1949-50. Est.mato. 1950-51, . (a) Other local romittances-Cash remittances and adjustments between officers rendering account to the same Accountant General 65,25,97 55,00,00 80,30,00 81,50,00 (b) Adjusting account between Central and Provincial Governments 2,21,17 2,00,00 1,50,00 2,50,00 (c) Adjusting account with Railways 60,49 60,00 60,00 65,00 (d) Inter-Provincial Suspense Account -12,39 .40,00 8,00 12,00 (e) Reservo Bank of India Romittances 39,36,72 35,00,00 42,00,00 44,00,00 Total 1,07,31,96 93,00,00 1,24,48,00 1,23,77,00

> 440. The estimates under this, both on the receipts and disbursements sides, are framed on the basis of current actuals. 化合金 机合金金

Item (a) relates so cash remittances between treasuries, excise remittances, forest remittances, in ا Public Works remittances, transfers between Public Works Officers and miscellancous remittances. Items (b) and (d) are intended for recording remittance transactions on behalf of Central and

other State Governments.

٠

:

Item (c) has been opened with a view to recording the transactions of the Railway Department separately from other transactions of the Central Government. Prior to the 1st April 1939 these transactions were adjusted under the head "Adjusting account between Central and Provincial Governments."

Transactions relating to supply bills-local and foreign-and remittance transfer receipts were being recorded under item (e).

154

### STATEMENT OF NEW ITEMS OF EXPENDITURE PROVIDED IN THE EURGET FOR 1950-51 (EXCLUDING NEW ITEMS PERTAINING TO FOST-WAR RECONSTRUCTION AND DEVELOPMENT PROGRAMME).

٠

)

мо-т Вk H 2003---20s

### 7, LAND REVENUE.

# MINISTER IN CHARGE—HONOURABLE MR. M. R. DESAI.

400

ITEM 1.	Scheme for the	construction of	village chavd	is.	•	الا بالا ما	
Recurrent		Rs.	1,40,000	Non-recurrent	•••	Rs.	N <b>a.</b> 2
Total	•••	··· ·· ·· ·· ·· ·· ·· ·· ·· ·· ·· ·· ··	·· 1,40,000 ···	Ultimate annual recurre	ent	••• ,,	ب , 1,40, <b>0</b> 00

Remarks.—During the Collectors' conference convened in July 1948, it was brought to the notice of Government that the position in respect of the village chavdis in this state was not satisfactory and it was therefore necessary to undertake a programme for construction of chavdis. Accordingly the question of constructing village chavdis was discussed in the conference and it was suggested to Government that an adequate annual grant should be provided by Government to encourage the construction of chavdis by the village panchayats and villagers. Government accepted this suggestion and has now decided to place the following amounts for the purpose at the disposal of the Commissioners for being distributed among the Collectors in their respective divisions.

				L	t, et al.	Rs.
Commissioner, Northern Division	<b></b> ü	• • •	•••			65 <b>,000</b>
Commissioner, Central Division		•••	•••		***	45,000
Commissioner, Southern Division	l°° ∎ 1 U ≤ 1	1 1	ан ( <sup>3</sup> ар) •••		***	30,000
· · · · · ·	111		14.50			
It is accordingly proposed to provide an ,	amount of	Rs. 1.40.00	) in the ne	+ 4. <u>.</u>	tal	1,40,000
•		1' '1 6		-	-	

(a) A set of the se

ITEM 2. Appointment of temporary additional staff for detecting unauthorised non-agricultural use of agricultural lands and breaches of non-agricultural use authorisation in the Bombay Suburban District.

Recurrent	•••• 2	Rs.	13,630	Non-recurrent	Rs. , Nil.
Total	***	••• ,,	13,630	Ultimate annual recurrent	,, Nil.

Remarks.--The Bombay Suburban District is mainly an urban district and has its importance on account of its situation near the city of Bombay. Since the constitution of this district in 1920, there has been a regular tendency on the part of the holders of lands to convert agricultural lands into non-agricultural holdings without the permission of proper Government authority and to commit breaches in the terms of the non-agricultural agreements. This tendency has ever been on the increase and with the present revenue staff of the district which is absolutely necessary for the normal work, it is not possible to check and detect unauthorised non-agricultural use of agricultural lands and breaches of non-agricultural use authorisation in the Bombay Suburban District properly and adequately. In order, therefore, to take up a systematic review work and to deal with the cases of the type, mentioned above, adequately and expeditiously an additional establishment of 1 Mamlatdar, 1 Aval Karkun, 2 surveyors, 2 survey coolies and 2 peons is proposed to be entertained for a period of one year in the first instance. The estimated cost of the establishment per annum is as shown below :--

10 - 10 - 1 <b>11</b>					Cost
(1) Ray of Establishment-	• • •	( •			Rs.
1 Mamlatdar in the grade of Rs. 250—15—325	•••	•••	•••	•••	3,000
1 Aval Karkun in the grade of Rs. 140-8-220	•••	•••	•••	***	1,680
2 Surveyors in the grade of Rs. 75-5-140-E.B			•••	***	1,800
2 Survey Coolies in the grade of Rs. 35-1/2-40	. * . • • •	* • • •	•••	***	840
2 Peons in the grade of Rs. 35-1/2-40	•••	•••	•••	•••	840

Total, Pay of establishment ... 8,160

### 7, LAND REVENUE-contd.

## MINISTEE IN CHARGE-HONOURABLE MR. M. R. DESAL. (2) Allowances and Honoraria-Cost, Sida (a). Dearness Allowance-Rs, 1 Mamlatdar at the rate of Rs. 60 per mensem 720 1 Aval Karkun at the rate of Rs. 50 per mensem 600· 2 Surveyors at the rate of Rs. 45 per mensem 1,080 2 Survey coolies at the rate of Rs. 35 per mensem 840 2 Peons at the rate of Rs. 35 per mensem 840 (b) Compensatory Allowance-1 Mamlatdar at the rate of Rs. 50 per mensem 600. (c) House-Rent Allowance-2 peons and 2 survey coolies at the rate of Rs. 6 per mensem 288 (d) Travelling Allowance—Ordinary **50** (e) Conveyance Allowance-1 Mamlatdar at the rate of Rs. 50 per mensem 600 1 Aval Karkun at the rate of Rs. 26 per mensem 312 2 Surveyors at the rate of Rs. 26 per mensem 6246,554 Total, Allowances and Honoraria ... (3) Contingencies— 135 Cost of season tickets to 2 survey coolies and 2 peons Total, Contingencies 135 ... Grand Total 14,849 i.e., 15,000 in round figures. Provision required for the next year for 11 months is Rs. 13,630." Ļ Rs. · · · 1.1 ٠ Recurrent .... 1,53,630 Grand Total-7, Land Revenue { Non-recurrent. Nil. Total .... 1,53,630

. .

• • •

 $\epsilon t$ 

ι.

158.

#### 8, PROVINCIAL EXCISE.

#### MINISTEB IN CHARGE-HONOURABLE MR. L. M. PATIL.

ITEM 3. Provision on account of the creation of four posts of Superintendent of Excise, in Class II Service in the grade of Rs. 220-15-400-E.B.-20-500-E.B.-25-650 for the districts of Breach, Panch Mahals, Ahmednagar and West Khandesh,

Recurrent	••	Rs.	Nil.	Non-recurrent	Rs. , 22,800
Total	.≓ ₽ ♥	•• ;;	22,800	Ultimate annual recurrent	

Remarks.—In consequence of the intensification of the prohibition measures in the whole of the Province (including the merged states) it was found that the existing charges of the Superintendents of Excise were too unwieldy to be managed efficiently. Government therefore considered it administratively necessary to re-organise the entire Excise Department and to reduce the excise charges to one district each. Accordingly it was decided that each district should be in charge of a Superintendent who should be a class II officer except in the heavy and important charges of (1) Bombay, (2) Ahmedabad, (3) Poona and (4) Sholapur, which should be in charge of class I officers. This proposal involves the creation of 4 additional posts of Superintendent of Excise in class II for the districts of Broach, Panch Mahals, Ahmednagar and West Khandesh. The annual expenditure on this account will be Rs. 22,800 as shown below :--

Rs.

t *				Total	••	••	22,800
	Pormanent Travelling Allowance		••	••	•••	••	9,300
н. До 3 и	Dearness allowance	••	••		••	• •	2,880
derr er uts	Pay of Officers (4 Superintendents of I	Excise)	••	••	• •	••	10,500

It is proposed to sanction the above staff, temperarily, for a period of one year. The total provision for the year 1950-51 is Rs. 22,800 (recurring).

■PERFORMENT PROFESSION PORT	, <u>i</u> + 1	:						
ITEM 4 Provisio	n on account o	of expendit	ure on esta	blishment for the Proj	paganda Vans.	9		J
Recurrent	••	Rs.	49,252	Non-recurrent	••	Rs.	Nil.	٩
Total	••		49,252	Ultimate annual re-	current	•• »,	Nil.	

Remarks.—The Provincial Prohibition Board has, with the sanction of Government purchased 21 vans fitted with projectors, generators, microphones, amplifiers, loudspeakers, films, gramophones, etc., with a view to carrying on intensive prohibition propaganda from village to village throughout the whole State.

With the marging of States, the Provincial Prohibition Board has to propagate the Prohibition Scheme in as many as 28 districts (exclusive of Dangs). Each van requires the entertainment of the staff consisting of one Driver, one Projectionist and one cleaner in the grades given below :--

Driver-Rs. 50-2-60-3-75.

Projectionist-Rs. 61-3-85.

Cleaner-Rs. 30-1/2-35.

٠

٦. ۲

Government has already sanctiond the necessary staff for 5 vans and similar staff is required to be sanctioned for the remaining 16 vans. It is therefore proposed to make a provision of Rs. 49,252 in the next year's budget estimates as shown below :---

							Rs.	
Pay of Establishment	••	• •	••	••	••	••	27,172	
Dearness Allowance	••	••	••	••	••	••	22,080	
							49,252	

The total provision required for the year 1950-51 is Rs. 49,252 (recurring).

- 160

# 8, PROVINCIAL EXCISE —contd.

### MINISTER IN CHARGE-HONOURABLE MR. L. M. PATIL.

ITEM 5. Provision for a canteen under the auspices of the City Prohibition Committee at the corner of Sayaney Road and Elphinstone Road, Bombay.

Recurrent	••••	Rs.	52,650	Non-recurrent	Rs. Nil.
TSie	·	••• ,,	52,650	Ultimate annual recurrent	••• ,,

Remarks.—With a view to ameliorating the conditions of mill workers and weaning them away from drink by providing healthy refreshments at reasonable rates a canteen has been started at the corner of Sayaney Road and Elphinstone Road under the auspices of the City Prohibition Committee from 21st August 1949. The Indian Tea Market Expansion Board has given the free services of its staff from some time and has promised all co-operation in running the canteen. To begin with, the following staff has been appointed :—

1 Cook on a basic salary of Rs. 55 per mensem plus two free meals or As. 12 in lieu thereof.

2 Assistant Cooks on a basic salary of Rs. 40 per mensem each plus 2 free meals or As. 12 in lieu thereof.

3 Order boys on a basic salary of Rs. 30 per mensem plus 2 meals or As. 12 in lieu thereof.

2 Table boys on a basic salary of Rs. 25 per mensem plus 2 free meals or As. 12 in lieu thereof.

1 Cleaner on a basic salary of Rs. 20 per mensem plus two meals or As. 12 in lieu thereof.

The expenditure on the above staff is estimated at Rs. 6,000 per annum. In addition it is necessary to appoint one Manager and two Assistant Managers on Rs. 80 and 50 per mensem respectively plus free meals when the Indian Tea Market Expansion Board withdraws its staff. The expenditure on this staff will be Rs. 3,550 per annum. The annual recurrent expenditure on staff will be Rs. 9,550 plus Rs. 2,100 for rent and Rs. 1,000 on Electricity and Sundry bills, *i.e.*, a total of Rs. 12,650 per annum. The annual expenditure on raw materials has been estimated at Rs. 40,000 bringing the total annual expenditure to Rs. 52,650. As against this expenditure the canteen is expected to yield about Rs. 54,000 per annum by sale proceeds and Rs. 1,800 by way of rent bringing a net profit of Rs. 3,150 per annum.

The proposal is to be reviewed after six months.

۰.

5. av			<b>L</b> /8,
	Recurrent	***	1,01,902
Grand Total—8, Provincial Excise	Non-recurrent	•••	22,800
	Total		1,24,702
	••		· · · · · · · · · · · · · · · · · · ·

Ra

# 161

## 12, CHARGES ON ACCOUNT OF MOTOR VEHICLE ACTS.

### MINISTER IN CHARGE-HONOURABLE MR. MORARJI R. DESAI.

ITEM 6. Increase in Grade IV establishment of the Motor Vehicles Department,

Recurrent	• • •	Rs. 20,580	Non-recurrent	•••	Rs. Nil.
Total	•••	,, 20,580	Recurrent		, Niles

Remarks.—Additional executive and clerical staff has been sanctioned in the Motor Vehicles Department from time to time in order to cope with the increased work in the offices of the Provincial Transport Officer and Regional Transport Officers. IV Grade establishment has, however, not been proportionately increased to meet the minimum requirements of the increased staff. Besides, the existing strength of this establishment in the offices concerned is lower than the standard strength sanctioned for Government offices. In view of this, and the increased volume of work both clerical and executive, it is proposed to sanction increased Grade IV establishment as shown below, for a period of one year in the first instance.

Provincial Transport Office, Bombay.

Five peons in the scale of Rs. 35-1/2-40.

Regional Transport Office, Bombay.

Four peons in the scale of Rs. 35-1/2-40.

Regional Transport Office, Ahmedabad.

Three peons in the scale of Rs. 30-1/2-35.

Regional Transport Office, Poona.

Three peons in the scale of Rs. 30-1/2-35.

Regional Transport Office, Belgaum.

Four peons in the scale of Rs. 30-1/2-35.

Regional Transport Office, Thana.

One naik in the scale of Rs. 35-1-45.

Three peops in the scale of Rs. 30-1/2-35.

Sub-Offices.

Ratnagiri ... Dhulia ... Jalgaon ... Ahmednagar...

The extra expenditure involved on account of the proposal mentioned above, is as follows :----

Pay of Establishment—	···· ··· ··· ··· ··· ··· ··· ··· ··· ·						, Rş, .
Allowances, Honoraria, etc.	•••	• · · · · · · · · · · · · · · · · · · ·	•••	· · ··	•••	م الجين المريم المريم الم	9,660
Dearness Allowance	•••	•••		•••		* * ***	10,920
					T	otal	20,580

	Recurrent	•••	20,580
Grand Total—12, Charges on account of Motor Vehicle Acts	{ Non-recurrent	•••	
• • •	Total	•••	20,580

\_\_\_\_

# 25, GENERAL ADMINISTRATION.

# MINISTER IN CHARGE-HONOURABLE MR. B. G. KHER,

ITEM 7. Making the post of the Director of Archives, Bombay, permanent.

. . . .

Recurrent	•••	Rs.	Nil.	Non-recurrent	Rs. Nil.
Total	<b>***</b> ' '	••• 53	Nil.	Ultimate annual recurrent	,, 10,164

Remarks.—Government created temporarily in July 1947 a post of the Director of Archives, Bombay, in the Secretariat Record Office, Bombay, with a view to putting the scheme of the reorganisation of the Secretariat Record Office on a sound basis. The pay scale attached to the post is Rs. 500—25—700—E.B.—50—1,150. The Director is not only in the charge of the Secretariat records but his jurisdiction has been recently extended to whole of the State thus putting him virtually in charge of all Government records except those in the Alienation Office, Poona, which is in the charge of the Commissioner, Central Division. The Director is however in charge of the research, preservation and publication of the Alienation Records. As the Secretariat Record Office in the process of its reorganisation is beginning to function as the archival centre for the province and as its functions are accordingly gradually increasing, the need to keep it permanently in charge of a separate officer of outstanding archival experience has become inevitable. Government has, therefore, decided to place the post of the Director of Archives Bombay, the average annual cost of which is Rs. 10,164 on a permanent footing.

MINISTER IN CHARGE-HONOURABLE MR. V. L. MEHTA.

ITEM 8. Creation of a temporary branch in the Finance Department for revising the Financial Publications.

Recurrent	••	Rs.	13,440	Non-recurrent	••	Rs. Nil.
Total	••	•• >>	13,440	Ultimate annual recur	rent.	•• " Nil.

Remarks.—A revision of the Financial Publications of this Government, especially Financial Rules, Treasury Orders, Bombay Civil Services Rules, and Manuals of Financial Powers and Contingencies, has long been due on account of the various additions and amendments made to them in the course of the last few years. Copies of these publications are also out of stock. Offices created in recent years as well as many offices in the State areas integrated with this Province have had to work without these essential publications. Demands from these offices are being temporarily met by reprinting these publications. It is, therefore, proposed to revise all the Financial Publications after taking into account the provisions of the new Constitution. The work involved is whole time and has to be completed expeditiously. It cannot be entrusted to any of the existing branches in the Finance Department. It is, therefore, proposed to create a temporary branch with the normal strength of one Superintendent, one Senior Assistant, two Junior Assistants and one clerk, for a period of one year in the first instance. The cost involved in the proposal comes to Rs. 13,440 as shown below.

C-Secret	int and	Headquarters	Establisht	mentsK	-Civil	Secretariat-	-Financ	e Depa	rtmen	l
Pay—			~ .		•••		್ರಾ ಜಾರಿ '	- Rs.	nor " Set at	ille Elle
One Junior S	uperinter	ident on the sci	ale of Rs.	32020	-440	ers da las És	7.07 <u>7</u> 4	320	-per i	mensem.
One Senier A	ssistant	on the scale of ]	Rs. 210—1	15300	••	••	••	210	22.	2 <b>99</b> -
Two Junior 4	sistante	s on the scale of	f Rs. 120-	-10-200-	-E.B			240		
One clerk on	the scale	of Rs. 75-5-	-140E.B	.—8—220	<b></b>	••	••	75	<b>37</b>	<b>\$</b> 3
	<sup>(</sup> • a	I							-	
•••						To	tal	845	"	,,
carness Allowar	¢¢	•	••	•••	•••	•••	•••	275	**	<b>37</b>
• • • • • • •	• •	4442 A.M.L		1. T. A. 194			:	<del>_</del>	-	
Grant L	·· ·					Grand To	tal	1,120	\$3	"
وريها مندور البحا معامية							or	13,440	per a	annum.
								<del></del>	<b>.</b>	

#### 163

# 25, GENERAL ADMINISTRATION-contd.

# MINISTER IN CHARGE-HONOURABLE MR. M. R. DESAI.

ITEM 9. Making permanent certain temporary posts in the Oriental Translator's office.

Recurrent	•••	Rs.	Nil.	Non-recurrent	•••	Rs.	Nul.
Total	•••	••• ,,	Nil.	Ultimate annual recur	rent	••• ,,	8,730

Remarks.—A number of posts were sanctioned on a temporary basis to cope with the increase in work in the O. T.'s office. The posts mentioned below were added to the establishment from time to time since 1942 and have been continued on a temporary basis till the 28th February 1950. This increase in work in O. T.'s office shows no sign of abatement and in fact it appears that the work will continue to increase still further on account of the merger of the Deccan States and also the recently merged states, viz. Kolhapur and Baroda. Government is now convinced that the amount of work in the O. T.'s office is not likely to decrease and as such the staff mentioned below will be required permanently. It is accordingly proposed to make permanent the following temporary posts which are of 5 years' standing, with effect from the 1st April 1950.

2. The average expenditure on account of this proposal is Rs. 8,730 as follows :---

Nature of post and particulars of item.	_   					Annual aver cost.	-
						R.	
4 Junior Translators (120-10-200	0—E.B.—10	-250)	•••	***	•••	6,846	
1 Clerk (Rs. 75-5-140-E, B8-	-220)		•••	•••		1,020	
1 Peon (Rs. $35 - \frac{1}{2} - 40$ )		513		• • •	•••	432	
1 Hamal (Rs. 35-1-40)	***	4.00-	•••	***	•••	432	• •
					-	· · ·	
		•				8,730	
					-		

ITEM 10. Making permanent some of the staff attached to the Rural P cadcasting Section of the Directorate of Publicity, Bombay.

Recurrent	· - 2 ***	Rs.	Nil.	Non-recurrent	•••	Rs.	Nil.
Total	•••	••• ,,	Nil.	. Ultimate annual cost	•••	445 JJ	66,888

Remarks.—The scheme of Rural Broadcasting was inaugurated in 1943. Out of the 800 radio sets, sanctioned by Government, 611 sets are at present in operation. Government has sanctioned 225 additional sets for the current year. The scheme has immense propaganda value and there is no doubt that it will expand further. The staff engaged for this work is at present temporary. It is essential that some of the posts should be made permanent, so as to give, more confidence to the existing members and to attract well qualified technicians who are very reluctant to apply for the temporary posts. It is proposed to make permanent the following temporary posts which are of 5 years' standing :—

Name of post.				Scale of pay.	Average annual cost.		
Pay of Officers	harge	<b>* •</b>	 8 8		Rs. 500-30-650-E.B45-1,1	<b>Rs.</b>	
• • • • • • • • • • • • • •					Total	11,196	
Pay of Establishment-	_					and the second second second second second second second second second second second second second second second	
2, Assistant En		<b>.</b>	• •	· i.	(1) Rs. 355-15-400-E.B20 500.		
Technical Assista	nts		••	<b>}</b> •	(4) Rs. 220-15-340	14,208	
Supervisors	• •	••	• •	۰.	(10) Rs. 150-10-220-E, B 270.	-10 26,520	
Head Mechanic	- 14 k	5.5	• •		(1) Rs. 100-5-150	. 1,572	
Clerks	••		• •		(2) Rs. 75-5-140-E. B8-2	20. <b>3,360</b>	
<b>Ty</b> pişt	۰.	<b>.</b> .	• •	۰.	(1) Rs. 75-5-140-E.B8-22	0 1,680	
Storekeeper	۰.	<b>λ</b> •	<b>.</b> .	• •	(1) Rs. 75-5-140	1,380	
Peons (office)	٠.	· •	<b></b>		(3) Rs. 35- <u>1</u> -40	··· <b>1,368</b>	
			•		Total		
		• • • • • • • •		•.	. Grand Total	66,888	

No-1 Bk H 2003-21a

#### 164

# 25, GENERAL ADMINISTRATION-contd.

# MINISTER IN CHARGE-HONOURABLE MR. M. R. DESAI:

ITEM 11. Continuation of Niphad Prant in Nasik District as a permanent measure.

Recurrent	• •	., Rs. Nil.	Non-recurrent	Rs.	Nil.
сь Total		, Nil.	Ultimate annual recurrent	•••••	<b>16,94</b> 3

Remarks.—In order to deal satisfactorily with the problems connected with food supply and post-war reconstruction, Government created the third Prant of Niphad in Nasik District for a period from 2nd November 1943 to 29th February 1944 in the first instance. Accordingly the following additional establishment was sanctioned for the new Prant :—

(a) One post of Deputy Collector in the scale of Rs. 300-20-420-E.B.-20-480-E.B.-20-520 plus such allowances as are admissible in respect of that post under the rules.

(b) One Shirastedar in the grade of Rs. 80-5/2-95.

(c) Three Clerks in the scale of Rs. 25-5/2-55.

(d) Three peons on Rs. 13 per mensem each. Thereafter a post of clerk and a post of a Naik were also sanctioned for the new Prant.

Government has since continued this Prant from year to year up to 28th February 1950. Though the war is over, the work in the Prant Office in connection with procurement, distribution and supply schemes has in no way decreased. On the contrary owing to Tenancy legislation and other ameliorative measure the work has actually increased. Government is now convinced that the new Prant is essential for administrative as well as public convenience. Having regard to the general increase in the work and as the present arrangement is conducive to the public convenience, it is proposed to continue the Prant as a permanent measure with effect from 1st March 1950. The following staff is also proposed to be continued permanently from the same date. The ultimate annual recurrent cost of the proposal will amount to Rs. 16,943 as detailed below :

Prant	Office.	Ninh	ъr
L IUNG	Unice.	LY UDHU	uv

1					· .	Averagé ou Rs.
(i) One post of Deputy Collector in $533 \times 12 = 6,396$	the scale o	of Rs. 350	30500 	-E.B.—3 	0—650.	6,396
	,	•		•	••	
						6,396
······································						••.
Pay of Establishment (i) One Shirastedar in the scale of Rs. 1	00—8—140.	130 × 12	= 1,560	• • '	• •	1,560
(ii) Three Clerks in the scale of Rs. $= 2,952$	46—3 <b>—</b> 85—] 	E.B.—4—12 	55130. 	82  imes 1	$2 \times 3$	2,952
(iii) One Naik in the scale of Rs. 35-1-	-45. $41 \times 1$	2 = 492		••	••	492
(iv) Three peons in the scale of Rs. 30-1,	$/2-35.3 \times$	$33 \times 12 =$	1,188	• •		1,188
	-					6,192
<ul> <li>(i) Tentage Allowance to Deputy Collector</li> <li>(ii) Permanent Travelling Allowance to D</li> <li>(iii) Permanent Travelling Allowance to S</li> </ul>	eputy Collec Shirastedar.	tor 238 $ imes$ 1:		• • •	۶. ۲.	134 2,856
(iv) Permanent Travelling Allowance	to 4 Cler	ks at Rs	. 26-4 as.	each.		420
(iv) Permanent Travelling Allowance $12 \times 3 = 245$	to 4 Cler	ks at Rs 	. 26-4 as.	each.	26-4 ×	420 945
$12 \times 3 = 245$	to 4 Cler	ks at Rs 	. 26-4 вз. 	each.	$26-4 \times$	
$12 \times 3 = 245 \dots \dots$	••		••• • • • • •	each.	26-4 × 	945
$12 \times 3 = 245 \dots \dots$	to 4 Cler		••• • • • • •	each.	26-4 × 	945
$12 \times 3 = 245 \dots \dots$	••		••• • • • • •	each.	26-4 × 	945 
$12 \times 3 = 245$ 25	••		••• • • • • •	each.	26-4 × 	945      Cost:  Rs.  6,396
$12 \times 3 = 245$ 25 (i) Pay of Officers (ii) Pay of Establishment	, General Adı 		••• • • • • •	• each. ••	26-4 ×  Total	945 
$12 \times 3 = 245$ 25	••		••• • • • • •	• each. ••	26-4 ×  Total	945 4,355 Cost: Rs. 6,396

### 25, GENERAL ADMINISTRATION—contd.

#### MINISTER IN CHARGE-HONOURABLE MR. M. R. DESAI.

ITEM 12. Continuance of Rahuri Prant in Ahmednagar District as a permanent measure,

Recurrent	••••	Rs.	Nil.	Non-recurrent	••	Rs.	Nil.
Total		•• ,,	Nil.	Ultimate annual recurrent	••	,,	16,451

Remarks.—In order to deal satisfactorily with the problems connected with food supply and post-war reconstruction, Government created the third prant of Rahuri in Ahmednagar District for a period from 27th November 1943 to 29th February 1944 in the first instance. Accordingly the following additional establishment was sanctioned for the new Prant :—

(a) One post of Deputy Collector in the scale of Rs. 300--20-420-E.B. -20-480 E.B. - 20-520 plus such allowances as are admissible in respect of that post under the rules.

(b) One Shirastedar in the grade of Rs. 80-5/2-95.

(c) Three Clerks in the scale of Rs. 25-5/2-55.

e

(d) Three peons on Rs. 13 per mensem each. Thereafter a post of Naik was also sanctioned for the new Prant.

.

. \*

Government has since continued this Prant from year to year upto 28th February 1950. Though the war is over, the work in the Prant Office in connection with procurement, distribution and supply Schemes has in no way decreased. On the contrary owing to Tenancy legislation and other ameliorative measures the work has actually increased. Government is now convinced that the new Prant is essential for administrative as well as public convenience. Having regard to the general increase in the work and as the present arrangement is conducive to the public convenience, it is proposed to continue the Prant as a permanent measure with effect from 1st March 1950. The following staff is also proposed to be continued permanently from the same date. The ultimate annual recurrent cost of the proposal will amount to Rs. 16,451 as detailed below :--

#### Prant Office, Rahuri-

int Office, Rahuri—							Average Cost. R8.
Pay of Officers—							
(i) One post of Deputy Colle $533 \times 12=6,396$	ctor in tl	he scale of	Rs. 350—3	30500E. • •	B30650 	•	6,396
					Tota	1	. 6,396
Pay of Establishment—							
(i) One Shirastedar in the sci $130 \times 12 = 1,560$	ale of Rs. 	100-8-14	40. 	۰.	نه ه <u>ن</u> ا	• •	1,560
(ii) Three Clerks in the scale $82 \times 12 \times 3 = 2,952$	e of Rs.	46385- ••	-E.B4 - ••	-125513 ••	0. ••	••	2,952
(iii) Three peons in the scale	of Rs. 30	-1/235.				• • •	1.100
$3 \times 33 \times 12 = 1,188$	••	• •	••	••	• •		1,188
				, .	Tota	l	5,700
Allowance, Honoraria, etc.—		•					
(i) Tantage Allowance to Dep Rs. 11-2as. $\times$ 12=134	puty Colle	ector—	• •	4.8	<b>•</b> •	• •	134
( <i>ii</i> ) Permanent Travelling Al $238 \times 12 = 2856$	lowance t	o Deputy C	ollector		••	••	2,856
( <i>iii</i> ) Permanent Travelling A $35 \times 12 = 420$	llowance	to Shirasted	lar—		•		420
	lomondo	to 2 Clarks					
(iv) Permanent Travelling Al Rs. 26-4 as. × 12=945		1'.	••				945
				Total	• •		4,355
25, General Administration—							Cost. Re:
(i) Pay of Officers	* *	* *		4.4		* *	6,39 <b>6</b>
(ii) Pay of Establishment	• •	<b></b>		å <b>.</b>		••	5,700
(iii) Allowance and Honorari	a etc.	4 ē		• •	•• •••••	n jim i 👘	4,355
Ultimate annual recurren	nt cost to	Governmen	ıt	<b>à a</b>	* *		16,451

#### 166

## 25, GENERAL ADMINISTRATION-contd.

#### MINISTER IN CHARGE-HONOURABLE MR. M. R. DESAI.

ITEM 13. Entertainment of three Legal Assistants borne on the cadre of the Legal Department.

Recurrent		Rs.	5,910	Non-recurrent	Rs.	Nil.
Total	н м. В м.	• • • •	5,910	Ultimate annual recurrent	• • • •	Nil.

... Remarks .--- In paragraph 98 of its Report the Administrative Enquiry Committee has recommended that three posts of Legal Assistants borne on the cadre of the Legal Department should be created each in Revenue, Home and Health and Local Government Departments. Government has accepted the Administrative Enquiry Committee's recommendation. It is therefore proposed to create these posts for a period of one year in the first instance for the financial year 1950-51. The cost of the proposal for the year 1950-51 will be as follows :----

Pay of Establishment—							Rs.
3 Legal Assistants (120-10-200	)E.B	10—250)			• •		4,260
Allowances and Honoraria, etc.—							, <sup>1</sup>
Dearness Allowance	••	••	••	• •	••	: • •	. 1,650
					·. ·		
					Tota	l •	5,910
			•	• •	· · · .	•	
۰.						•	

ITEM 14. Continuance of Khalapur Taluka in Kolaba District as a permanent measure. Recurrent Rs Nil. N/1

LUCULLUL	•	•	• •	· · 140.	1.00.		· · 10.	11 00.
, Total	C	••	; · · •,	•• ,,	Nil.	Ultimate annual recurrent	•• >>	13,146

Remarks.-With a view to facilitating efficient administration of certain heavy talukas of the Kolaba District, Government considered it expedient to adjust the boundaries of talukas of Karjat, Pen and Panvel in Kolaba District and to create a new taluka called the Khalapur Taluka for a period of two years in the first instance with effect from 1st August 1945. Accordingly the following staff was sanctioned for this new taluka for a period coterminous with the period of the taluka :----

1 Mamlatdar in the grade of Rs. 200-15/2-260.

1 Aval Karkun in the grade of Rs. 80-5/2-95.

2 Clerks in the grade of 60-5/2-75.

2 Circle Inspectors in the grade of Rs. 25-5/2-55.

بيالا بسب

3 Clerks in the grade of Rs. 25-5/2-55.

۰.

11 Peons.

Government has continued this taluka and the staff from time to time upto 28th February 1950. Though the war is over the work in the Taluka Office has in no way decreased. On the contrary owing to the Tenancy Legislation and such other ameliorative measures introduced by Government the work has actually increased. Government is thus convinced that the new taluka is essential for administrative as well as public convenience. It is therefore, proposed to continue the Khalapur Taluka permanently with effect from 1st March 1950. It is proposed to make the following posts only permanent with effect from 1st March 1950 :---

Mamlatdar.

1 Aval Karkun.

2 Clerks.

1 Naik.

v.6 Peons.

2 Circle Inspectors.

# 25, GENERAL ADMINISTRATION-consid.

# MINISTER IN CHARGE-HONOUBABLE MB. M. R. DESAI.

The Ultimate Annual Recurrent cost of the proposals will amount to Rs. 13,146 inclusive of Rs. 2,598 debitable to "7, Land Revenue" as detailed below :---

## STATEMENT I.

	table to "25,	General Ac	immistration			
Pay of officers—						Rs.
(i) One post of Mamlatdar in the g Rs. 250-15-325	rade of					•
300×12=3,600	• •	• •	••	• •	••	3,600
Pay of Establishment—						
(i) One Aval Karkun in the grade Rs. 100-8-140 130×12=1,560	of					1 600
(ii) Two Clerks in the grade of— Rs. 46—3—85—E.B.—4—125	··· 	• •	••	••	••	1,560
82×2×12=1,968 (iii) One Naik in the grade of Rs. 35-1-45	•••	• •	•••	• •	••	1,968
$42 \times 12 = 504$ (iv) Six Peons in the grade of	••	••	••	••	••	504
Rs. $30-1/2-35$ $33 \times 6 \times 12=2,376$	••	••	••	• •	.,	2,376
ATY						6,408
Allowance, Honoraria, etc Permanent Travelling Allowance to	o Mamlatdar 4	$5 \times 12 \times 12$	540	••	••	540
• • • • • •						540
25, General Administration—	•					Rs.
(i) Pay of officers	••	••	••	••	••	3,600
(ii) Pay of Establishment (iii) Allowance, Honoraria, etc.	••	••	••	•••	•••	6,408 540
				Total		10,548
40	STATE	MENT II.			_	
(i) Pay of Establishment—						
Two Circle Inspectors in the grade Rs. 46-3-85-E.B4-12			•	-		
82×2×12=1,968	••	••	••	•••	••	1,968
(ii) Allowance, Honoraria, etc.—						-
$\begin{array}{c} & \begin{array}{c} & \begin{array}{c} & \end{array} \\ \hline & \end{array} \\ \hline & \begin{array}{c} & \end{array} \\ \hline & \end{array} \\ \hline \\ \hline \\ & \begin{array}{c} & \end{array} \\ \hline \\ \hline \\ & \end{array} \\ \hline \\ \hline \\ \hline \\ \hline \\ \hline \\ \hline \\ \hline \\ \hline \\ \hline \\$	o the Circle In 	spectors		••	••	630
ter State:			Total—7, La	and Revenue		2,598
The cost under "25, General Adminia	stration " and	"7, Land	Revenue" ta	iken togethe	r works	at Rs. 12
ollows :						Rs. 3,600
Pay of officers Pay of Establishment— Rs. 6,408+1,968=8,376	•••	- · ·	••	• •	• •	8,376
Allowance, Honoraria etc.— Rs. 540+630=1,170	• •		 • •	••	··-	1,170
2 · • · · · · · · · · · · · · · · · · ·		_	rent cost to G			13,146

19,350 Recurrent ... . • Non-Recurrent .. Grand Total-25, General Administration . . • • • • 19,350 Total .. ..

,

٠

.

### 168 ``

# . . 27, ADMINISTRATION OF JUSTICE.

# MINISTER IN CHARGE-HONOURABLE MR. M. R. DESAI.

Recurrent		Rs.	27,080	Non-recu	rrent		4 . 4	Nil.
Total			27,080	Sec. Sec.	Annual Rec	urrent	•••	。 [1] 1] 23 - F
<i>Remarks.</i> —The r ber of cases are strate's Court at in the first insta	instituted l t Bombay C	h <del>u tha Railw</del>	av Police	It is, thereig	ore, propose	d to open	a specia	al rresid
The cost involve	d during th	e financial ye	ar 1950-51	will be Rs. 2	27,080 as de	tailed below		¥7 ≥ N
Pay of Officers-		• •		•••••••••••••••••••••••••••••••••••••••	• • • • •	· · · · · ·		Rs.
1 Presidenc	y Magistrate	in the grade	of Rs, 1,00	0—30—1,300	$0$ ( $\overline{1},000 \times 1$	1)		11,00
Pay of establishm	nent-					n an an an an an an an an an an an an an	, ,	
2017 1 Judicial c and 1 Interpret	in the	e grade of Rs.	. 16010	240	• • •••		τις μ. 42 μ 	8,52
5 Clerks in	the grade of	$^{-11} Rs. 75 - 5 - 5$	-140E.B	-6-200. (7	$5 \times 11 \times 5$ )	677 M -7156) •••	n a s'f) 5 a a 1 2 √ ●●●	<b>4,</b> 12
2 Peons an	> in the	grade of Rs.	35 <u>1</u> 40	•••	•••		, . , • <b>•</b> .• ,	1,15
·····		11 × 3). of Rs. 45—1		×11)	•••	• • • • • • • • • • • • • • • • • • •	•••	49
· · · · · · · · · · · · · · · · · · ·	• •			•		<b>Tota</b> l		9,29
Allowances, Hor	noraria, etc	· ·		•••			-	
Dearness allo 1 Presiden		te at 10 per c	ent. of his p	ay (100 $ imes$ 1	1)	•••		1,10
1 Judicial 1 Interpre		5 each. (55 )	× 11 × 2)			_	•••• • •	1,2
-		h. $(45 \times 11)$	•	***	•••	· · · · · · · · ·		2,4'
100		1 Chaprasi a		ch. $(35 \times 1)$	1 × 4)	•••		1,5
•					· · · · · · · · · · · · · · · · · · ·		. • • • <del>-</del>	6,3
666 Contingencies 2016	ې مېرېنې نوې مېد د م	n Fridar Salta	•••	•••	44 <b>4</b>	•••	••••	4
and a second second second second second second second second second second second second second second second Second second br>Second second	المشدية بدراشا	ومرج المرجع مرج		s., * €	- Total Ex	penditure	• • •	27,0
art. To the		· · ·					ب م جن م <sup>یری</sup> م	
	anent reviva	al of two pos		• •	. · ·		1 - Y	· ·
Recurrent			Nil.	Non-rec	urrent	•••		Nil.

Remarks.—The cadre of Civil Judges (Junior Division) consisted of 112 Judges prior to 1931. In 1931-32 as a measure of economy ten of these posts were retrenched by abolishing or linking certain courts. The ten posts though retrenched were not abolished but kept vacant. Subsequently in 1934-35 with the increase of work six of the ten posts were revived permanently. In 1939 due to heavy arrears in the Districts two more posts were temporarily revived; these two posts have been continued from time to time and the present sanction expires on the 28th February 1950. The institution of suits has been on the increase with the result that arrears have piled up. On the recommendation of the High Court it is now proposed to restore the two posts permanently to the cadre of Civil Judges (Junior Division). The pay scale of the posts is Rs. 300-300-320-20-500-30-650.

## 27, ADMINISTRATION OF JUSTICE-contd.

### MINISTER IN CHARGE-HONOURABLE MR. M. R. DESAI.

ITEM 17. Absorption of Section-writers on the Appellate Side of the High Court in Government service.

Recurrent	•••	•••	Rs.	13,680	Non-recurrent	Rs.	Nil.
Total	•••	• •••	••• ;;	13,680	Ultimate annual recurrent	•••• 33	19,080

Remarks .- The Section-writers on the Appellate Side of the High Court are at present being paid from their earnings received from the parties and they are not considered as Government servants. They are therefore not entitled to the privileges which Government servants enjoy. The Section-writers on the Original Side of the High Court were absorbed into Government service in 1942, while the section-writers in the molussil were absorbed into Government service in 1948. The High Court therefore recommended that section-writers on the Appellate Side of the High Court should also be absorbed into Government service and that six posts of section-writers in the scale of Rs. 75-5-140-Efficiency Bar-8-220 should be created for the purpose. Government has accepted the recommendation of the High Court and has decided to sanction six posts of section-writers in the scale of Rs. 75-5-140-Efficiency Bar-8-220 and to absorb the existing section-writers in those posts. It is estimated that an expenditure of about Rs. 10,080 under "Pay of Establishment" and Rs. 3,600 under "Dearness Allowance" will be incurred during the financial year 1950-51.

ITEM 18. Making permanent three posts of Judges in the Bombay City Civil and Sessions Court.

Recurrent	•••	Rs.	Nil.	Non-recurrent	Rs.	Nil.
Total	***	••• 33	"	Ultimate annual recurrent	••• }3	72,000

Remarks .-- The Bombay City Civil and Sessions Court was established on the 16th August 1948. Four posts of Judges (including the Principal Judge) were created for the Court. The post of Principal Judge is permanent and the remaining three posts are temporary, having been created for a period of one year in the first instance. The Principal Judge assumed charge of his appointment on the 16th August 1948 and the remaining Judges on the 1st September 1948. The work in the Court has steadily increased with the result that it has become necessary not only to continue the three temporary posts of Judges up to the 28th February 1950, but also to sanction one more post of Judge for a period of one year in the first instance. Judging from the working of the Court, during the past year, it seems that four Judges (including the Principal Judge) is the barest minimum required for the proper working of the Court. It is, therefore, proposed to make permanent, with effect from the 1st March 1950, the three posts of Judges which have been continued further up to the 28th February 1950. The average annual cost of the proposal comes to Rs. 72,000 (recurrent) as shown below :--

Pay of Officers-				
3 Judges on a salary of Rs. 2,000 per mensem each	·	• • •	Rə.	72,000 ·

ITEM 19. Making permanent four posts of Presidency Magistrates.

Recurrent	 ••	Rs.	Nil.	Non-recurrent	Rs.	Nil.
Total	••	•• ``99	23	Ultimate annual recurrent	,, 1,	13,284

Remarks .- There are at present 23 posts of Presidency Magistrates in Bombay City and Greater Bombay. Of these, fourteen are permanent and nine temporary.

The quantum of work in seven (excluding the two which will be considered separately) out of the nine Courts is on a par with that of the rest of the permanent Courts in Bombay. Government has, therefore, decided that 4 posts of Presidency Magistrates out of the said seven should be made permanent, with effect from the 1st March 1950. The average annual cost of the proposal comes to Rs. 1,13,284 (recurrent) as shown below :--

Rs.

Pay of Officers-					
4 Presidency Magistrates in the grade of Rs. 1,000		300	••	• • •	56,784
Pay of Establishment-					
4 Judicial Clerks in the grade of Rs. 160-10-240		••		••	10,368
4 Interpreters in the grade of Rs. 160-10-240					10,368
18 Clerks in the grade of Rs. 75-5-140-6-200		••	• •		28,296
7 Peons in the grade of Rs. $35-1/2-40$	••	••	• •	•• }	5,016
4 Hamals in the grade of Rs. $35-1/2-40$	••	••	••	•• )	2,452
4 Chaprasis in the grade of Rs. 45-1-50	••	••	••	••	4,404
			Grand Total		1,13,284
		Recu	rent	•••	40,760
Grand Total—27, Administration of J	ustice	{ Non-1	recurrent		• • • •
		ľ I I	Total	•••	40,760
		C			

#### 28. JAILS AND CONVICT SETTLEMENTS.

### MINISTER IN CHARGE—HONOURABLE MR. M. R. DESAI.

### ITEM 20. Installation of power-looms in the Ahmedabad Central Prison.

Recurrent	•••	Rs. 1,42,476	Non-recurrent	Rs. 50,070
Tota!	•••	,, 1,92,546	Ultimate annual recurrent	,, 1,93,190

Remarks.—The Jail Reforms Committee appointed by Government in September 1946 recommended inter alia the installation of power-looms in Jail Factories. The recommendation was accepted by Government and the Inspector General of Prisons was requested to prepare a detailed scheme in this connection. The Inspector General of Prisons in consultation with the Director of Industries, Bombay, submitted a scheme for the introduction of power-looms in the four Central Prisons at Yeravda, Ahmedabad, Belgaum and Nasik Road and the three District Institutions, viz. the Arthur Road Prison, Bombay, the Thana District Prison and the Borstal School, Dharwar. Government administratively approved the scheme. The scheme envisaged starting of a power-loom factory with 12 power-looms at each of the four Central Prisons and with 4 power-looms at each of the three District Institutions. Government has, however, now decided to start a power-loom factory only at one Prison, viz. Ahmedabad Central Prison. The scheme is not only self-supporting, but is expected to be profit-yielding also. Apart from improving the production of textiles in the Jail and making it more paying, the scheme will provide training to prisoners in the operation of power-looms, etc., so that they could readily get work in mills on release. The provision required on account of the staff proposed to be sanctioned and on account of the power-looms, etc., for the scheme during the year 1950-51 is as shown below :—

Pay of Establishment—	Rs.
1 Jobber at Rs. 100 per mensem in the scale of Rs. 100-4-120-5-160	1,100
1 Godown-Keeper at Rs. 46 per mensem in the scale of Rs. 46-3-85-4125-5130	506

				•	•		
					Total		1,606
etc.—	•						
	isem						495
		***	•••	• • •	••••		495
U 100. It	рег шецзеш	•••	•••	•••	•••	***	100
						·	
					$\mathbf{Total}$	•••	990
•••				•••	***	•••	1,20,000
• • •				•••	***		4,000
	•••		•••	•••		•••	2,880
		-	•••	•••	•••		4,000
ture					•••		2,000
			•••		***	•••	7,000
						·	
					Total		1,39,880
	per men t Rs. 4!   ture	per mensem .t Rs. 45 per mensem   ture	per mensem .t Rs. 45 per mensem  	per mensem .t Rs. 45 per mensem    ture	per mensem .t Rs. 45 per mensem  	etc.— per mensem .t Rs. 45 per mensem Total Total  	etc.— per mensem t Rs. 45 per mensem Total Total ture

$\mathbf{N}0$	n-recu	rrin	<u>g</u>

Tools and Plants (12 power-looms at Rs. 1,100 each, 3 Dobbies at Rs. 250 each, 5 Assorted Machines at Rs. 3,654 each) Petty construction to Jail buildings (Machine foundation	450 each, 15 Mo  for foundat	•••	36,570
Grouting, erection of A. C. Motors, etc.)	 •••	••••	1,500
Unforeseen expenditure (Transport, Electric Service, etc.)	 •••	•••	12,000
• • •	Total	••••	50,07 <b>0</b>
	Grand Total	•••	1,92,546

#### 171

### 28, JAILS AND CONVICT SETTLEMENTS-contd.

#### MINISTER IN CHARGE—HONOURABLE MR. M. R. DESAI.

1TEM 21. Starting of a leather factory at the Yeravda Central Prison.

Recurrent	••	Rs. 2,22,038	Non-recurrent	Rs.	70,000
Total	••	, 2,92,038	Ultimate annual recurrent	•• ,,	2,27,072

Remarks.—The Jail Reforms Committee appointed by Government in September 1946 made a recommendation inter alia for the erection of one leather factory in one of the Jails, to be equipped with modern machinery and providing both manufacture and training. The Director of Industries was requested to consider the question of starting a leather factory on the lines of the recommendation of the Committee at the Yoravda Central Prison, and to submit a detailed scheme, regarding the type of leather goods, which could be manufactured, the machinery and equipment, the staff, the provision for training etc. The Director of Industries accordingly submitted a detailed scheme. The Inspector General of Prisons scrutinised the scheme and suggested modifications to it to a certain extent. Government accorded administrative approval to the scheme as modified by the Inspector General o Prisons. It is now proposed to start the leather factory at the Y. C. Prison from the 1st April 1950. The machinery proposed to be installed is the minimum required for an economic unit and is capable of producing 200 pairs or chappals per day. The scheme is not only self-supporting, but is expected to be profit-yielding also. Apart from this, the scheme has an additional attraction of employing and training prisoners who will be able to earr a living as skilled men on release. The provision required on account of the staff proposed to be sanctioned and or account of the machinery, etc., for the scheme during the year 1950-51 is as shown below :--

-- ---

Pay of Establishment—							Rs.
<ol> <li>Manager at Rs. 270 per m</li> <li>Mistries at Rs. 72 per men</li> <li>Clerk in the scale of Rs. 4</li> <li>Store-Keeper in the scale</li> </ol>	nsem in the 6—3—85—	scale of R 4—125—5	ls. 72—4—1 5—130	.00	390  	• • • • • •	2,970 4,752 506 506
					Tota	.1	8,734
Allowances, Honoraria, etc.—						-	
Dearness Allowance—							
1 Manager at Rs. 60 per me 6 Mistries at Rs. 45 per men 1 Clerk at Rs. 45 per mense 1 Store-Keeper at Rs. 45 pe	nsem each m	•••	•••	••	••	•••	660 2,970 495 495
1 DI010-ICCepci 20 115. 10 pc	I MUBUR	***	••	••	Tota	-	3,620
Contingencies—					1008	<b>1</b>	
Recurring-							
Tools and Plants Raw Materials (Leather) Electric Power Convict Labour	•• •• ••	••	• • - • •	••	••• ••	•••	3,784 1,98,860 2,000 5,040
		•			Tota	al	2,09,684
				$\mathbf{T}_{0}$	tal—Recurri	ng	2,22,038

#### Non-recurring-

Petty constructions to buildings and Electric installation charges Tools and Plants (Machines, Hand tools, Work benches, tools, trays, etc.)	••	23,000 47,000
Total—Non-recurring	<b>*</b> •	70,000
Grand Total	••	2,92,038
C Recurrent		3,64,514
Grand Total—28, Jails and Convict Settlements Non-recurrent	•••	1,20,070
Total	•••	4,84,584

.

### 29, POLICE.

#### MINISTER IN CHARGE-HONOURABLE MR. M. R. DESAI.

<b>I</b> TEM 22.	Making permanent certain additional staff in the C. I. D. for postal interception duties for Special Branch I
	Office.

•	Recurrent	•••	Rs.	Nil.	Non-recurrent	•••	Rs.	Nil.
	Totai	•••	••• 77	Nil.	Ultimate annual recurre	ent	••• ,,	49,311

Remarks.—A staff of 2 Sub-Inspectors and 22 Head Constable Writers was sanctioned in 1941 for postal interception duties at the various Post Offices in Greater Bombay. This staff has been continued since then on a temporary basis and is looking after the postal interception work. The strength of this branch has since been augmented to cope up with the increased interception work. By means of such interception the Special Branch of the Criminal Investigation Department obtains very valuable information, whereby it is possible to take adequate steps to prevent breach of law. Subversive activities are in these days on an increase. It is therefore necessary that this staff should be made permanent.

A staff of 4 Head Constable-Writers and 5 clerks was sanctioned in 1944 and 1941 for the Record Office, Special Branch I and for the Special Branch I Office, respectively. The work of the Special Branch has increased considerably and there is no sign of any decrease in work. It is therefore necessary to make this staff permanent.

The cost of the proposal is as follows :---

Pay of Establishment—				Rs.	a.	р.
2 Sub-Inspectors in the scale of Rs. 170-5-245	•••	•••		424	0	0
2 Sub-Inspectors Special pay at Rs. 30 per mensem each	•••	•••	•••	60	0	0
5 Clerks in the scale of Rs. 75-5-140-6-200	•••	•••	•••	655	0	0
5 Clerks special pay at Rs. 15 per mensem each	•••	•••	•••	75	0	0
26 Head Constable-Writers on Rs. 60-1-75		•••	•••	1,768	0	0
26 Head Constable-Writers special pay at Rs. 7 per mensem eac		***	•••	182	0	0
26 Head Constable-Writers duty allowance at Rs. 15 per menser	n each	•••	•••	390	0	0
Allowances, Honoraria, etc.—						
Travelling Allowances (Fixed)—						
2 Sub-Inspectors at Rs. 28 per mensem each	•••	•••	· •••	56	0	0
Clothing Allowance—						
2 Sub-Inspectors at Rs. 12–8–0 per mensem each	•••	•••	•••	25	0	0.
House Rent—						
26 Head Constables at Rs. 10 per mensem each	•••	•••	• • •	260	0	0
Contingencies-						
Rent of quarters-	~ ~					
2 Sub-Inspectors at Rs. 60 per mensem each				120	0	0
26 Head Constable-Writers at Rs. 3-10-0 per mensem each	••• - •			94	4	0
		Total	***	4,109	4	0
-					Х	12
	Cara -	Total		 /0.911		
	Grand	TOPAL	•••	49,311	0	0 <u> </u>

ITEM 23. Additional staff for Chembur Relief Camp under the Ghatkopar Police Station.

Recurrent		••	Rs.	35,897	Non-recurrent	••	Rs.	Nil.
Total	$\mathbf{i}$	••	••• ),	35,897	Ultimate annual recu	ırrent	•• • • • •	Nil.

Remarks.—Owing to the rapid development of Chembur and the surrounding villages and due to increase in crime in this locality, it is considered necessary to have a full-fledged Police Station at Chembur. Due to want of accommodation, however, this is not possible immediately. It was, therefore, held that so long as a Police Station is not established at Chembur, Police staff at the Ghatkopar Police Station should be increased to give adequate protection to the people of this area. Accordingly Government sanctioned in August 1949 for a period up to 28th February 1950 an additional staff of 1 Deputy Inspector, 2 Sub-Inspectors, 1 Head Constable-Writer, 3 Head Constables and 15 Constables in addition to the staff of 1 Sub-Inspector, 2 Head Constables and 10 Constables

.172

### 29, POLICE-contd.

# MINISTER IN CHARGE-HONOURABLE MR. M. R. DESAI.

-sanctioned for this purpose in February 1948. It is proposed to continue the staff for a period of one year beyond 28th February 1950 and the following provision is accordingly required to be made for the next financial year :---

.Pay of Establishment—				Rs.	A	n
1 Deputy Inspector at Rs. 325 fixed						<b>,</b>
2 Sub-Inspectors in the scale of Rs. 170-5-245	••	••	••	325		0
4 Head Constables in the scale of Rs. $60-1-75$	••	••	• •	340		0
15 Constables in the scale of Rs. $45-1-55$	• •	• •	••	240		0
Writer's Duty Allowance to one Head Constable R	ייי יוק	••	• •	675		0
Allowances, Honoraria, etc.		• •	• •	15	0	• 0
Travelling Allowance, fixed-						
1 Deputy Inspector at Rs. 20	••	••	••	20	0	0
2 Sub-Inspectors at Rs. 15	••	• •	• •	30	0	Q
Clothing Allowance-						
3 Officers at Rs. 12–8–0 per mensem each	••	••		37	8	0
House Rent—						
4 Head Constables at Rs. 10 per mensem each				40	0	Ô
15 Constables at Rs. 7 per mensem each			•••	105	ŏ	ŏ
Dearness Allowance—			•••	200	v	v
1 Deputy Inspector at Bs 70 par mangam				70	Δ	Δ
2 Sub-Inspectors at Rs. 55 per mensem each	• •	• •	••	$\frac{70}{110}$		0 0
4 Head Constables at Rs. 45 per mensem each	••	• •	• •	180	ŏ	0
15 Constables at Rs. 35 per mensem each	• •	• •	••	525	0	Ő
Contingencies—		• •	• •	010	v	U
Rent—						
1 Deputy Inspector at Rs. 90 per mensem				00	~	0
2 Sub-Inspectors at Rs. 60 per mensem each	•••	•••	•••	90		0
	•••	•••	•••	120	0	0
Clothing Charges—						
19 Head Constables and Constables at Rs. 3–10–0	***	***	•••	68	14	0
				2,991	6	0
				•		12
		Grand Total		35,896	8	0
·				Э		•

ITEM 24. Grant of advance increments of pay to constables of the Bombay City Police Force in proportion to Educational qualifications.

Recurrent		•••	Rs.	26,400	Non-recurrent	* • •	Rs.	Nil.
Total	1 A	•••	•••• ,, •	26,400 ·	Ultimate annual rec	urrent	••• ,,	26 <b>,</b> 400

Remarks.—With a view to encourage the enlistment of educated men in the Police Force Government had sanctioned the scheme of grant of advance increments of pay to constables of the Bombay District Police Force in proportion to educational qualifications. The principle of offering inducement by service advantages to educated men having once been accepted it could not be withheld in the case of the Bombay City Police men, as the necessity for such a concession in the Bombay City Police Force is as keen as it is in the districts. The policy of Government is to encourage, as much as possible, recruitment of educated men to the Police Force. Several measures have been taken towards achieving this, the grant of advance increments of pay being one of them. Government, therefore, proposes to sanction the scheme of grant of advance increments of pay to constables of the Bombay City Police in proportion to educational qualifications as in the case of the Bombay District Police Force, with slight changes. The number of advance increments proposed to be given is 3 to Matriculates and above, 2 to those who have passed the Vth and VIth Standards English and 1 to those who have passed the IIIrd and IVth Standards (English) and Standard VII (Regional).

The cost of this proposal for the year 1950-51 is as shown below :---

	۱.	Cost po	r mei	nsem.
Pay of Establishment—		Rs.	a.	р.
143 Constables—Matriculates and above—143 $\times$ 3=429		429	0	0
227 Constables—Standards V and VI—227 $\times 2=454$		454	0	0
1,517 Constables-Standards III and IV (English), Standard VII (Regional)-	$1,517 \times$			
1 = 1,517		1,517	0	0
Scale of Pay	tal	2,400		0 11
Rs. 45—1—55			_	
Grand To	tal	26,400	0	0

### 29, POLICE-contd.

## MINISTER IN CHARGE-HONOURABLE MR. M. R. DESAI.

**TTEM 25.** Making permanent the additional writer staff of three Head Constables and five Constables sanctioned for certain Police Stations in the Poona District.

Recurrent	• •	Rs.	Nil.	Non-recurrent	Rs.	Nil.
Total	••	••• >>	Nil.	Ultimate annual recurrent	••• >>	5,112

Remarks.—In 1945, an additional writer staff of 3 Head Constables and 5 Constables was sanctioned for the five Police Stations in Poona District viz., Haveli, Dehu Road, Indapur, Baramati and Dhond Police Stations as the sanctioned clerical strength could not cope with the work at these police stations and the Sub-Inspectors were forced to get Constables and Head Constables, who should be employed on other duties, to do clerical work. The staff in question was then continued from time to time as a temporary measure, as the circumstances which necessitated the sanction for this staff remained unchanged. As there is no appreciable decrease in crime and the work is also not likely to be reduced, it is proposed to make this staff permanent. The provision required on account of this staff would be as follows :---

	Pay of Establishment—					Rs.	8.	р.
	3 Head Constables at Rs. 50 per mensem each	••		••	••	150	0	0
	Writer's duty allowance to 3 Head Constables at Rs.	10 per m	ensem eac	h	••	30	0	0
	5 Constables in the scale of Rs. $30-1/2-35$	••	••	••	••	165	0	0
	Writer's duty allowance to 5 Constables at Rs. 5 per	mensem e	ach	••	••	25	0	0
	Local Compensatory Allowance-							
	3 Head Constables at Rs. 5 per mensem each	••	••	• •	••	15	0	0
	5 Constables at Rs. 3 per mensem each	••	••	••	••	15	0	0
	Literacy Allowance							
	3 Head Constables at Rs. 2 per mensem each	••		••	••	6	0	0
c	5 Constables at Rs. 2 per mensem each	••	••	••	••	10	9	0
Ð	Clothing Allowance-					416	0	0
	3 Head Constables at Rs. 1–4–0 per mensem each	••	••	• •	••	3	12	0
	5 Constables at Rs. 1-4-0 per mensem each	••.	••	••	• •	6	4	<b>0</b> .
				Total	••	426	0	0
							×	12
				Grand Total	••	5,112	0	0

ITEM 26. Making permanent of the staff sanctioned for the Local Intelligence Branches in certain districts.

Recurrent	<b>***</b>	Rs.	Nil.	Non-recurrent	•••	Rs.	Nil.
Total	•••	••• 37	Nil.	Ultimate annual reci	urrent	••• ,,	47,656

Remarks.—In 1942 Government sanctioned creation of the Local Intelligence Branches for some 17 Districts where such branches did not exist in the past. In view of the growth in political and communal movements and awakening in the political consciousness in the country Government sanctioned the appointment of a Sub-Inspector for each District Local Intelligence Branch in addition to other staff. This staff has been continued from time to time on a temporary basis since 1942. Constabulary staff sanctioned for these Branches was made permanent in 1945. The necessity of retaining this staff was accepted since long but as the question of amalgamation of the Local Crime Branches and Local Intelligence Branches in the Districts was under the consideration of Government, this staff was continued on a temporary basis. It has since been decided that these Branches

## 29, POLICE-concld.

# MINISTER IN CHARGE-HONOURABLE MR. M. R. DESAI.

should remain untouched under the control of the District Superintendents of Police. It is desirable that the posts of 17 Sub-Inspectors sanctioned in 1942 and continued since then on a temporary basis should be made permanent. The cost on this account is as follows :---

		29, Po	lice—C (1) (	a)—Police I	Proper.			.1	,	
Pay of Establishn	nent—							Rs.	8.	p.
• •	ectors of Police	e in the sca	ule of (Rs. 12	205190-	-E.B10	-210)		2,873	0	0
						,				
Special pay	at Rs. 10 per n	iensem eau	30 10r 17 Suc	-inspectors	•••	•••	***	170		
Allowances, Hono	oraria, etc.—							3,013	0	0
Conreyance All	owance_									
v	allowance at R	s. 26 per 1	nensem each	for 16 Sub-	Inspectors	•••		416	0	θ
-	allowance P. T	_				tailway <b>s</b>	•••	52	8	0
Clothing Allow	ance—									
Clothing allo	wance at Rs. 4	-2-8 per r	nensem each	for 17 Sub-	Inspectors	•••	•••	70	13	4
Compensatory .										
Compensator mensem	ry local allowa	nce for one	Sub-Inspect	tor in Than	a District	at Rs. 4	5 per	45	0	0
House Rent All	lowance									
Ahmedabad	Rural and Bro	ach and N	lasik	•••	•••	•••	•••	50	0	0
Panch Maha				•						
Belgaum										
-	} 15	each	•••	•••	•••	•••	***	75	0	0
Bijapur	1									
Kanara	J							,		,
· Kaira	•••	•••	•••	•••	•••	• • •	•••	18	0	Ð
Surat	•••	***	•••	•••		***	***	30	0	0
Thana	•••	•••	•••		•••	••••	•••	35	0	0
Ahmednagar	and West Kh	andesh )	·						•	•
Satara		Ì	>20 each	•••	***	•••	•••	60	0	0
Dharwar		,			•••			16	0	0
	•••	•••	•••	•••				15	0	0
Kolaba	• •	***	***	•••	***	•••	•••	30	0	
G. I. P.	•••	•••	•••	***	•••	•••	***			
Ratnagiri	•••	•••	•••	***	- • •	•••	***	15 	0	
								344	0	0

.

.

Total, per mensem ... 3,971 5 4

 $\times$  12 months

3

	Total, per annum	4	47,656 0 0
			Rs.
Grand Total—29-Polic•	Recurrent	•••	62,297
Grand Total-29-Police	{ Non-recurrent	•••	
	L Total	•••	62,297

### 33-A, DANGS DISTRICT.

## MINISTER IN CHARGE-HONOURABLE Mr. M. P. PATIL.

ITEM 27. Additional	l staff for Agri	cultural Dep	artment in	the Dangs District.			•
Recurrent	•••	Rs.	8,376	Non-recurrent	•••	Rs.	Nil.
Total	•••	••• >?	8,376	Ultimate annual recu	urrent	••• 33	Nil.

Remarks.—Following staff has been sanctioned for Agricultural Department in the Dangs District on a temporarybasis up to the 28th February 1950:—

- (1) One District Agricultural Officer in Bombay Agricultural Service, Class II.
- (2) Three Field Kamgars, in the grade of Rs. 55-3-85.
- (3) One Senior Clerk, in the grade of Rs. 100-8-140.
- (4) Two Junior Clerks, in the grade of Rs. 46-3-85-E.B.-4-125-5-130.
- (5) One Fieldman peon and two peons, in the grade of Rs. 30-1/2-35.

The retention of this staff on a permanent basis has been proposed separately. The work of Agricultural Department in the Dangs District is being put on the same basis as in the other districts of the State and it is, therefore, necessary to appoint additional staff to cope up with the work. It is proposed to sanction the following additional staff on a temporary basis with effect from the 1st April 1950 to the 28th February 1951 in the first instance the cost of which during 1950-51 will be Rs. 8,376 :--

#### I. Pay of Establishment—

...

(1) One Agricultural Officer in the grade of Rs. 80-5-100-8-140-E.B10-200	Rs. 880
(2) One Agricultural Assistant in the grade of Rs. 55-3-85-E.B4-125-5-140	605
(3) One Field Kamgar in the grade of Rs. 55-3-85	605
(4) One Head Clerk in the grade of Rs. 100-8-140-10-150	1,100
(5) One Junior Clerk in the grade of Rs. 46-3-85-E.B4-125-5-130	506
(6) One peon in the grade of Rs. 30-1/2-35	330

. . .

										•				
									,			Total		4,026
		. <b>u</b>	· •		د د د		ف م		• - •		••	• •		
						-			• • •			• · · -		
:	-		<b></b> ●						··· <b>·</b>		<b>.</b> .			
I	Allova	nces and .	Honoraria											
I	Dearne	ss Allowa	nce	•••		•••		•••		•••		***	•••	2,750
n -	<b>Fravell</b>	ing Allow	ance	•••		•••		•••		•••		•••	•••	500
. ]	Bad cli	imate allo	wance	•••		•••		•••		• •		•••	•••	. 1,100
;		· ···	5. 1 U T		•	,						•		
	2.											Total	•••	4,350
·		-			•		· •	÷.,		·.	Grai	nd Total	4 <del>7</del> 6	8,376
			-				、						<u></u>	

### 176 ·

## 33-A, DANGS DISTRICT-contd.

### MINISTER IN CHARGE-HONOURABLE DR. M. D. D. GILDER.

ITEM 28. Expansion of the Medical Organisation in the Dangs.

Recurrent		• • • <sub>0</sub> 00 0	Rs.	20,360	Non-recurrent	•••	Rs.	51,052
Total	۰.	•••	,,	71,412	Ultimate annual recurre	ent	••• ,,	12,840

The Medical Organisation of the Dangs District at present consists of only three dispensaries, viz., (i) Sampson Dispensary, Ahwa, (ii) Silver Jubilee Dispensary, Waghai and (iii) Subir Dispensary. The population of the Dangs is 24,576 comprising mostly of Bhils and Konkani Kunbis with an admixture of Warlis, Gamtas and others. The "Dangs" is "Bhagat Minded" and it is considered that it would be necessary for some time to come at least to take medical aid to him at his door rather than expect him to approach a medical centre when required. It is, therefore, proposed to start two mobile dispensary Units for the District with effect from 1st April 1950 to cater to the needs of the population with the staff as shown in the statement below.

on-recurrent				•		0.00	Rs.
Construction of re	sidential quarters f	or the sta	ff and garage	s for the va	ns	•••	18,852
Motor Vans (2)	- 1 - • • •	•••	•••	•••	•••		32,000
Tarpulin to cover	the Vans	•••	•••	•••	•••	•••	200
			4				
		• •					51,052
ecurrent—	• • • • • • • •						

#### Recurrent-

It is proposed to appoint the following staff for each of the two mobile units on the pay and allowances as shown below :---

	B. M. S. Class III Officer	•••	1	
	Compounder	•••	1	
	Dresser	•••	1	
	Servant	•••	1	
••	Chauffeur	•••	1	
	anditure is also estimated on other items fo	n angh diang		3

Expenditure is also estimated on other items for each dispensary as under :---

						Per annum per u	ait.
						Rs.	•
Grant for medicine	•••	•••	•••	***	***	<b>51,000</b>	•
Petrol and Oil for the Van	•••	•••	•••	•••		1,400	
Repairs (tyres, tubes, etc.)		•••	•••	•••	•••	600	
Other contingencies		., •••	· · · · · · · · ·	•••		250	7
	•						
						3,250	

	Expenditure on average basis.				Expenditure for the year 1950-51.						
Serial No.	Designation.	No. of appoint- ments.	Scale of pay.	Average cost.	Special pay for touring duties.	l olimate	Total.	Pay.	Special pay for touring duties,	Bad olimate allow- anos.	Dearness altowance.
I	2	3	<b>4</b> -	5	6	7	8	9	. 10	11	· 12
<b></b> -			Rs.	Rs.	Rs.	Rs.	Rs.	Rs.	Rs.	Rs.	Rs.
1	B. M. S. Class III Officers.	2	120-6-180-E. B8-260- E. B10-300	192	20	20	464	2,640	440	<b>440</b> ′ /	1,210
2	Compounders	2	55—3—85—E. B. 4—125—5—130.	91	10	20	242	1,210	220	440	990
3	Dressers	2	301/235	33	5	10	96	660	110	<b>22</b> 0	770
4	Servants	2	30-1/2-35	33	5	10	96	660	110	220	770
5	Chauffeurs	2	50—2—60	56	10	· 20	172	1,100	220	440	990
		1	· · · ·		'	Total	1,070	6,270	1,100	1,760	4,730=13,860

 $1,070 \times 12 = 12,840.$ 0`;

The proposal involves a recurrent expenditure of Rs. 12,840 per annum on average basis. мо-т Вк Н 2003—23

#### 177

• • • •

440

MINISTER IN CHARGE-HONOURABLE DR. M. D. D. GILDER.

ITEM 29. Continuance of the staff required for the two Mobile Hygiene Units in Dangs District.

Recurrent	***	Rs. 37,011	Non-recurrent	Rs.	Nil.
Tota	•••	" 37,011	Ultimate annual recurrent ···	••• ,,	Nil.

Remarks .-- The formation of two Mobile Hygiene Units with the staff as shown below forms one of the items of í I the development schemes for the Dangs District. The district is backward and there are no adequate medical facilities. The formation of mobile hygiene units will enable effective anti-epidemic measures to be organised in the area and also rural medical relief can be organised for the benefit of the villagers. The following staff has been sanctioned up to 28th February 1950 and it is proposed to continue the same till 28th February 1951 in the first instance, the proposal involving the following recurrent expenditure :---· . ..

Pay of Establishment-	Contraction and			en a tre production	Part of the Be
2 Medical Officers-Rs. 1 E. B10-300	120—6—180— 	-E. B8- 	-260—		
Special Pay at Rs. 30	• • • •••	• / • •••	•••		660
2 Sanitary Inspectors—Rs.			•••	92  imes 2  imes 11	2,024
2 Drivers-Rs. 60-4-100	•••	•••		60  imes 2  imes 11	1,320
2 Cleaners-Rs. 30-1/2	35	•••		30  imes 2  imes 11	
4 Peons-Rs. 30-1/2-35	s y est ees	•••	• , ° • t •••	$30 \times 4 \times 11$	1,320
4 Labourers-Rs. 30-1/2-	<b>35</b>	* ***	•••	$30 \times 4 \times 11$	1,320
	:	***			a
	<u>i</u> An ang mana	••• • • • • • • • •	·	Kalina (Marina (Marina) - A	Total 9,944

### Allowances and Honoraria-

4 Peons at Rs. $17\frac{1}{2}$ $\frac{35}{2} \times 2 \times 11$ 77 4 Labourers at Rs. $10\frac{1}{2}$ per mensem $\frac{21}{2} \times 4 \times 11$ 46 35		- 	•	••	•••	Ū	temporary		400	  35	$\sim 0^{-1}$	9 - 1 1 				201
4 Labourers at Rs. 10 <sup>1</sup> / <sub>2</sub> per mensem $\frac{21}{2} \times 4 \times 11^{-1}$ 46 2 Drivers at Rs. 17 <sup>1</sup> / <sub>2</sub> per mensem $\frac{35}{2} \times 2 \times 11^{-1}$ 38 0:0.12 Cleaners at Rs. 11-6-0 per mensem $\frac{35}{2} \times 2 \times 11^{-1}$ 38 0:0.12 Cleaners at Rs. 11-6-0 per mensem $\frac{100}{100000000000000000000000000000000$						-		•	•••	4					• • •	38
2 Drivers at Rs. $17\frac{1}{2}$ per mensem 7 $\frac{35}{2} \times 2 \times 11$ 38 0:0.12 Cleaners at Rs. 11-6-0 per mensem 4 $\frac{11-6}{2} \times 2 \times 11$ 38 0:0.1 Cl.2 Cleaners at Rs. 11-6-0 per mensem 4 $\frac{11-6}{2} \times 2 \times 11$ 38 0:17 Cl.3 Cl.2 Cleaners of private practice - 2 Compensatory allopance of loss of private practice - 2	4	Peons a	t Rs. 17	1 <u>1</u>	1. <sup>11</sup> .	• • • • • •	•••		•••	$\frac{35}{2}$	× 2	× 1	1.			77
6:2.12 Cleaners at Rs. 11-6-0 per mensem $1$ Total, Permanent Travelling Allowance $$ 2,62 0:7 C13 C C C C C C C C C C C C C C C C C C		Laboure	ers at R	s. 10 <u>1</u> p	er mens	iem				$\frac{21}{2}$	× 4	×1	<b>1</b>			<b>4</b> 6
6:2.12 Cleaners at Rs. 11-6-0 per mensem $1$ Total, Permanent Travelling Allowance $$ 2,62 0:7 C13 C C C C C C C C C C C C C C C C C C	ei <b>2</b>	Drivers	at Rs.	17 <u>1</u> per	mensen	a 7	•••	ì		$\frac{35}{2}$	imes 2	×1	11 11	•		<b>3</b> 8
Conversatory allopance for loss of private practice											(	• •••=••		 i	• • • • • •	
Ottal, Permanent Travelling Allowance     2,62       0:7     0:2     0:7 <td>0404<b>2</b></td> <td>Cleaner</td> <td>s at Rs.</td> <td>. 1160</td> <td>per me</td> <td>nsem</td> <td>f * ****</td> <td></td> <td>t 12 ••••</td> <td>11-6</td> <td><b>× 2</b></td> <td><math>\times 1</math></td> <td>ľ.</td> <td>317 E.</td> <td>n ett. Gerie</td> <td>25</td>	0404 <b>2</b>	Cleaner	s at Rs.	. 1160	per me	nsem	f * ****		t 12 ••••	11-6	<b>× 2</b>	$\times 1$	ľ.	317 E.	n ett. Gerie	25
$\begin{array}{c ccccccccccccccccccccccccccccccccccc$	001	623		1 * *	1.1			Tota	l, Per	nane	nt_Tr	avell	ing Al	lowance	 Friceprish •••	2,63
Compensatory allowance or loss of private practice-	677	C13		<i>ι</i>	:     v.				 	: ·	e 1, 1		х х			
Compensatory allowance or loss of private practice									; 	<b>e</b>	f:: ! ·	n	2		e 'rener	
	Comp	ensatory	allowar	rce jor l	loss of	private	practice-	- • <del>•</del>		ſ.,	<u>:</u> :'	-	2	' <b></b>	ands Star M	,

Total, compensatory allowance for loss of private practice ...

## MINISTER IN CHARGE-HONOURABLE DR. M. D. D. GILDER.

$\begin{array}{c c c c c c c c c c c c c c c c c c c $	· · Rs.		· .	<b>د</b>	•				•					nate Allowa	
2 Salitary Inspectors at Rs. 20 per mensem       20 × 2 × 11         2 Cleaners at Rs. 10 per mensem       10 × 2 × 11         4 Labourers at Rs. 10 per mensem       10 × 4 × 11         4 peons at Rs. 10 per mensem       10 × 4 × 11         5 Maileary Inspectors at Rs. 20 per mensem       20 × 2 × 11         2 Medical Officers at Rs. 20 per mensem       20 × 2 × 11         2 Medical Officers at Rs. 20 per mensem       20 × 2 × 11         2 Darge Allowances—       20 × 2 × 11         2 Medical Officers at Rs. 20 per mensem       20 × 2 × 11         2 Dirvers at Rs. 10 per mensem       20 × 2 × 11         4 Labourers at Rs. 10 per mensem       10 × 4 × 11         4 Peons at Rs. 35 per mensem       55 × 2 × 11         2 Oleaners at Rs. 35 per mensem       55 × 2 × 11         4 Labourers at Rs. 35 per mensem       35 × 10 × 11         4 peons at Rs. 35 per mensem       35 × 10 × 11         11/2       55 × 2 × 11         11/2       11         11/2       11         11/2       11         11/2       11         12 Sanitary Inspectors at Rs. 50 per mensem       55 × 2 × 11         13/2       11         14 Debourers at Rs. 35 per mensem       55 × 2 × 11         11/2       11				• ,	11	2~	~ ?	9A N			nsem	20 per me	ers at Rs. ;	edical Offic	<b>2</b>
2 Drivers at Rs. 20 per mensem       20 × 2 × 11         2 Cleaners at Rs. 10 per mensem       10 × 4 × 11         4 Labourers at Rs. 10 per mensem       10 × 4 × 11         4 peons at Rs. 10 per mensem       10 × 4 × 11         2 Sanitary Inspectors at Rs. 20 per mensem       20 × 2 × 11         2 Drivers at Rs. 20 per mensem       20 × 2 × 11         2 Sanitary Inspectors at Rs. 20 per mensem       20 × 2 × 11         2 Drivers at Rs. 20 per mensem       20 × 2 × 11         2 Cleaners at Rs. 10 per mensem       10 × 4 × 11         4 Labourers at Rs. 10 per mensem       10 × 4 × 11         4 Labourers at Rs. 10 per mensem       10 × 4 × 11         50 × 2 × 11       11         2 Ordeners at Rs. 10 per mensem       50 × 2 × 11         2 Medical Officers at Rs. 50 per mensem       50 × 2 × 11         2 Medical Officers at Rs. 50 per mensem       50 × 2 × 11         2 Medical Officers at Rs. 50 per mensem       50 × 2 × 11         2 Ordeners at Rs. 35 per mensem       50 × 2 × 11         3 So ito × 11       11         4 Labourers at Rs. 35 per mensem       50 × 2 × 11         4 Labourers at Rs. 35 per mensem       50 × 2 × 11         4 Labourers at Rs. 35 per mensem       50 × 2 × 11         50 × 2 × 11       50 × 2 × 11 <td< td=""><td>· · · · · · · ·</td><td></td><td></td><td></td><td></td><td></td><td></td><td></td><td>••</td><td></td><td>mensem</td><td><b>₹s.</b> 20 per</td><td>ectors at J</td><td>initary Ins</td><td>2</td></td<>	· · · · · · · ·								••		mensem	<b>₹s.</b> 20 per	ectors at J	initary Ins	2
2 Cleaners at Rs. 10 per mensem       10 × 3 × 11         4 Labourers at Rs. 10 per mensem       10 × 4 × 11         4 poons at Rs. 10 per mensem       10 × 4 × 11         7 Dangs Allowances—       2         2 Medical Officers at Rs. 20 per mensem       20 × 2 × 11         2 Cleaners at Rs. 20 per mensem       20 × 2 × 11         2 Cleaners at Rs. 10 per mensem       20 × 2 × 11         2 Cleaners at Rs. 10 per mensem       20 × 2 × 11         2 Cleaners at Rs. 10 per mensem       10 × 4 × 11         4 Labourers at Rs. 10 per mensem       10 × 2 × 11         4 Labourers at Rs. 10 per mensem       10 × 4 × 11         5 × 2 × 11       10 × 4 × 11         4 Labourers at Rs. 50 per mensem       10 × 4 × 11         2 Cleaners at Rs. 50 per mensem       50 × 2 × 11         10 × 4 × 11       11         2 Cleaners at Rs. 35 per mensem       45 × 2 × 11         11 ± 2 Cleaners at Rs. 35 per mensem       50 × 2 × 11         12 Cleaners at Rs. 35 per mensem       10 × 4 × 11         11 ± 2 Cleaners at Rs. 35 per mensem       10 × 4 × 11         12 Cleaners at Rs. 35 per mensem       10 × 4 × 11         13 ± 1 ± 2 ± 1 ± ± ± ± ± ± ± ± ± ± ± ± ± ±	440								••			ensem	$.~20~{ m per}~{ m m}$	rivers at R	2
4 Labourers at Rs. 10 per mensem        10 × 4 × 11         4 peons at Rs. 10 per mensem        10 × 4 × 11         Total, Bad Climate Allowance         2 Medical Officers at Rs. 20 per mensem        20 × 2 × 11         2 Dangs Allowances—         20 × 2 × 11         2 Sanitary Inspectors at Rs. 20 per mensem         20 × 2 × 11         2 Cheaners at Rs. 10 per mensem        10 × 4 × 11          4 Labourers at Rs. 10 per mensem        10 × 4 × 11          4 Labourers at Rs. 10 per mensem        10 × 4 × 11          4 Labourers at Rs. 10 per mensem         10 × 4 × 11         50 × 2 × 11         11          2 Medical Officers at Rs. 55 per mensem             2 Medical Officers at Rs. 50 per mensem              2 Medical Officers at Rs. 35 per mensem               2 Medical Officers at Rs. 35 per mensem	- 440											lensem	s. 10 per n	eaners at ]	<b>2</b>
4 peons at Rs. 10 per mensem       10 × 4 × 11         Total, Bad Climate Allowance         2 Medical Officers at Rs. 20 per mensem       20 × 2 × 11         2 Sanitary Inspectors at Rs. 20 per mensem       20 × 2 × 11         2 Divers at Rs. 20 per mensem       20 × 2 × 11         2 Cleaners at Rs. 10 per mensem       10 × 4 × 11         4 Labourers at Rs. 10 per mensem       10 × 4 × 11         2 Dearness Allowance       10 × 4 × 11         2 Medical Officers at Rs. 55 per mensem       55 × 2 × 11         2 Sanitary Inspectors at Rs. 50 per mensem       55 × 2 × 11         2 Dearness Allowance       55 × 2 × 11         2 Medical Officers at Rs. 55 per mensem       55 × 2 × 11         2 Cleaners at Rs. 35 per mensem       53 × 10 × 11         35 × 10 × 11       35 × 10 × 11         4 peons at Rs. 35 per mensem       10 × 4 × 11         4 peons at Rs. 35 per mensem       10 × 4 × 11         4 peons at Rs. 35 per mensem       10 × 4 × 11         4 abourers at Rs. 40 per mensem       10 × 4 × 11         4 abourers at Rs. 40 per mensem       10 × 4 × 11         4 peons at Rs. 35 per mensem       10 × 4 × 11         (a) Medicines and instruments       10 × 11         (a) Medicines and instruments       10 × 11         (b)	220											mensem	Rs. 10 per	abourers at	4
Dongs Allowances—       2         2 Medical Officers at Rs. 20 per mensem	440	•										sem	10 per mer	ons at Rs.	• 4
Dongs Allowances—         2 Medical Officers at Rs. 20 per mensem       20 × 2 × 11         2 Sanitary Inspectors at Rs. 10 per mensem       20 × 2 × 11         2 Cleaners at Rs. 10 per mensem       10 × 2 × 11         4 Labourers at Rs. 10 per mensem       10 × 4 × 11         4 Peons at Rs. 10 per mensem       10 × 4 × 11         55 × 2 × 11       11         2 Medical Officers at Rs. 55 per mensem       55 × 2 × 11         2 Sanitary Inspectors at Rs. 50 per mensem       50 × 2 × 11         2 Divers at Rs. 35 per mensem       50 × 2 × 11         1 During at Rs. 35 per mensem       50 × 2 × 11         2 Cleaners at Rs. 35 per mensem       55 × 2 × 11         1 During at Rs. 35 per mensem       55 × 2 × 11         2 Cleaners at Rs. 35 per mensem       55 × 2 × 11         2 Cleaners at Rs. 35 per mensem       55 × 2 × 11         3 5 × 10 × 11       35         4 peons at Rs. 35 per mensem       50         (a) Medicines and instruments       50         (b) Stationery       50         (c) Supply of petrol       50         (d) Oil and spare parts       40         (d) Oil and spare parts       40         (d) Oil and spare parts       40         (d) Oil and spare parts       40 <t< td=""><td>. 440</td><td></td><td></td><td></td><td></td><td>~ .</td><td></td><td></td><td>••</td><td></td><td></td><td></td><td></td><td></td><td></td></t<>	. 440					~ .			••						
Dongs Allowances—         2 Medical Officers at Rs. 20 per mensem       20 × 2 × 11         2 Sanitary Inspectors at Rs. 20 per mensem       20 × 2 × 11         2 Cleaners at Rs. 10 per mensem       10 × 2 × 11         4 Labourers at Rs. 10 per mensem       10 × 4 × 11         4 Peons at Rs. 10 per mensem       10 × 4 × 11         55 × 2 × 11       11         2 Medical Officers at Rs. 55 per mensem       55 × 2 × 11         2 Sanitary Inspectors at Rs. 50 per mensem       50 × 2 × 11         2 Divers at Rs. 35 per mensem       50 × 2 × 11         10 Z Vers at Rs. 45 per mensem       50 × 2 × 11         2 Cleaners at Rs. 35 per mensem       55 × 2 × 11         11 2 Cleaners at Rs. 35 per mensem       55 × 2 × 11         2 Cleaners at Rs. 35 per mensem       55 × 2 × 11         2 Cleaners at Rs. 35 per mensem       55 × 2 × 11         35 × 10 × 11       35         4 peons at Rs. 35 per mensem       50         (a) Medicines and instruments       50         (b) Stationery       50         (c) Supply of petrol       50         (d) Oil and spare parts       40         (d) Oil and spare parts       50         (d) Oil and spare parts       50         (e) 11       12,0         <	<u> </u>	·						_					•		
2 Medical Officers at Rs. 20 per mensem	2,420	•		Allowance	ite	lima	Cli	l, Bad	Tota	•					•
2 Medical Officers at Rs. 20 per mensem	<u> </u>								•					llowances_	Dangs
2 Sanitary Inspectors at Rs. 20 per mensem 2 Drivers at Rs. 10 per mensem 4 Labourers at Rs. 10 per mensem 2 Medical Officers at Rs. 55 per mensem 2 Medical Officers at Rs. 55 per mensem 2 Medical Officers at Rs. 55 per mensem 2 Medical Officers at Rs. 55 per mensem 2 Medical Officers at Rs. 55 per mensem 2 Cleaners at Rs. 35 per mensem 4 Labourers at Rs. 35 per mensem 4 Labourers at Rs. 35 per mensem 4 Labourers at Rs. 35 per mensem 4 Labourers at Rs. 35 per mensem 4 Labourers at Rs. 35 per mensem 4 Labourers at Rs. 35 per mensem 4 Labourers at Rs. 35 per mensem 4 Labourers at Rs. 35 per mensem 4 Labourers at Rs. 35 per mensem 4 Labourers at Rs. 35 per mensem 4 Labourers at Rs. 35 per mensem 4 Labourers at Rs. 35 per mensem 4 Labourers at Rs. 35 per mensem 5 Contain and instruments 5 Contain and in connection with the re-organisation of the Police, Fugge / 5 Contain and in connection with the re-organisation of the police fugge / 5 Contain and in the police fugge / 5 Contain and in the police fugge / 5 Contain and in the police fugge / 5 Contain and in the police fugge / 5 Contain and in the police fugge / 5 Contain and in the police fugge / 5 Contain and in the police fugge / 5 Contain and in the police fugge / 5 Contain and in the police fugge / 5 Contain and in the police fugge / 5 Co	·							00.			0.90m	) 0 no <del>r</del> mo	rs at Ra í		•
2 Drivers at Rs. 20 per mensem 2 Cleaners at Rs. 10 per mensem 4 Labourers at Rs. 10 per mensem 2 Medical Officers at Rs. 55 per mensem 2 Sanitary Inspectors at Rs. 50 per mensem 4 Labourers at Rs. 35 per mensem 4 Labourers at Rs. 35 per mensem 4 Labourers at Rs. 35 per mensem 4 Labourers at Rs. 35 per mensem 4 Labourers at Rs. 35 per mensem 4 Labourers at Rs. 35 per mensem 4 Labourers at Rs. 35 per mensem 4 Labourers at Rs. 35 per mensem 4 Labourers at Rs. 35 per mensem 4 Labourers at Rs. 35 per mensem 4 Labourers at Rs. 35 per mensem 4 Labourers at Rs. 35 per mensem 5 Contain Labourers at Rs.	440	•							••		monsom	$\sim por mo$	ectors at R	nitary Insi	28
2 Cleaters at Rs. 10 per mensem       10 × 2 × 11         4 Labourers at Rs. 10 per mensem       10 × 4 × 11         4 Peons at Rs. 10 per mensem       10 × 4 × 11         7 Peons at Rs. 10 per mensem       10 × 4 × 11         7 Dearness Allowance       2 Medical Officers at Rs. 55 per mensem       55 × 2 × 11         1 2 Drivers at Rs. 45 per mensem       50 × 2 × 11       1,1         2 Cleaters at Rs. 35 per mensem       50 × 2 × 11       1,1         2 Cleaters at Rs. 35 per mensem       53 × 10 × 11       3,6         1 4 peons at Rs. 35 per mensem        4         1 4 peons at Rs. 35 per mensem <t< td=""><td>440</td><td></td><td></td><td></td><td></td><td></td><td></td><td></td><td></td><td></td><td>цензещ</td><td>nsem</td><td>20 Der me</td><td>ivers at R</td><td>21</td></t<>	440										цензещ	nsem	20 Der me	ivers at R	21
4 Labourers at Rs. 10 per mensem       10 × 4 × 11         4 Peons at Rs. 10 per mensem       10 × 4 × 11         7 Dearness Allowance       2 Medical Officers at Rs. 55 per mensem       55 × 2 × 11         2 Sanitary Inspectors at Rs. 50 per mensem       50 × 2 × 11       11         2 Drivers at Rs. 45 per mensem       50 × 2 × 11       11         2 Oleaners, at Rs. 35 per mensem       45 × 2 × 11       12         2 Cleaners, at Rs. 35 per mensem            4 Labourers at Rs. 35 per mensem             4 Labourers at Rs. 35 per mensem <tr< td=""><td>440</td><td></td><td></td><td></td><td></td><td></td><td></td><td></td><td></td><td></td><td>••</td><td>ensem</td><td>3. 10 ner m</td><td>eaners at F</td><td>·2 (</td></tr<>	440										••	ensem	3. 10 ner m	eaners at F	·2 (
4 Peons at Rs. 10 per mensem       10 × 4 × 11         Total, Dangs Allowance         2 Medical Officers at Rs. 55 per mensem       55 × 2 × 11         2 Sanitary Inspectors at Rs. 50 per mensem       50 × 2 × 11         2 Divers at Rs. 35 per mensem       45 × 2 × 11         2 Cleaners at Rs. 35 per mensem       35 × 10 × 11         35 × 10 × 11       35         4 Labourers at Rs. 35 per mensem       71         112       Total, Dearnoss Allowance         114       Total, Dearnoss Allowance         115       Total, Dearnoss Allowance         114       35 × 10 × 11         115       35 × 10 × 11         114       36         114       11         114       11         115       11         114       11         114       11         114       11         114       11         115       11         115       11         115       11         115       11         115       11         114       11         115       11         115       11         115       11	220.										• •	mensem	Rs. 10 ner	bourers at	41
Dearness Allowance—       2       Medical Officers at Rs. 55 per mensem	440	,		•					••		••	sem	0 per men	ons at Rs	41
Dearness Allowance—         2 Medical Officers at Rs. 55 per mensem         2 Sanitary Inspectors at Rs. 50 per mensem         2 Drivers at Rs. 45 per mensem         2 Cleaners at Rs. 35 per mensem         4 Labourers at Rs. 35 per mensem         4 Labourers at Rs. 35 per mensem         7 2 Cleaners at Rs. 35 per mensem         7 4 Labourers at Rs. 35 per mensem         7 5 × 2 × 11         7 6 Labourers at Rs. 35 per mensem         7 7 1         7 7 1         7 8 peons at Rs. 35 per mensem         7 9 peons at Rs. 35 per mensem         7 1 1         7 9 peons at Rs. 35 per mensem         7 1 1         7 9 peons at Rs. 35 per mensem         7 1 1	. 440	•		1	11	ХI	<b>(</b> 4)	10 X	••		••	50111	· Por mon		
Dearness Allowance—         2 Medical Officers at Rs. 55 per mensem         2 Sanitary Inspectors at Rs. 50 per mensem         2 Drivers at Rs. 45 per mensem         2 Cleaners at Rs. 35 per mensem         4 Labourers at Rs. 35 per mensem         4 Labourers at Rs. 35 per mensem         7 2 Cleaners at Rs. 35 per mensem         7 4 Labourers at Rs. 35 per mensem         7 5 × 2 × 11         7 6 Labourers at Rs. 35 per mensem         7 7 1         7 7 1         7 8 peons at Rs. 35 per mensem         7 9 peons at Rs. 35 per mensem         7 1 1         7 9 peons at Rs. 35 per mensem         7 1 1         7 9 peons at Rs. 35 per mensem         7 1 1	0 (100		ţ.	Allowanon	nera	Don	а) т	Tote	•		•••	• · •	• •	••	
2 Medical Officers at Rs. 55 per mensem	2,420	• '£	••	Anowance	ugo	17411	ـ راد	1000							
2 Sanitary Inspectors at Rs. 50 per mensem       50 × 2 × 11       1,1         2 Drivers at Rs. 45 per mensem       45 × 2 × 11       1,1         2 Cleaners at Rs. 35 per mensem       5,2       1,35 × 10 × 11       3,6         4 Labourers at Rs. 35 per mensem       5,10       1,1       3,6         5,10       × 11       3,6       1,1       3,6         5,11       × 1       × 1       3,6       1,1       3,6         5,11       × 1       × 1       × 1       3,6       1,1       3,6         5,11       × 1       × 1       × 1       1,1       3,6       1,1       3,6         5,11       × 1       × 1       × 1       × 1       1,1       3,6       1,1       3,6         5,11       × 1       × 1       × 1       × 1       1,1       3,6         11,12       × 1       × 1       × 1       × 1       1,1       3,6         11,12       × 1       × 1       × 1       × 1       1,1       1,1       1,1         11,12       × 1       × 1       × 1       × 1       × 1       × 1       1,1         11,12       × 1       × 1       × 1       × 1       × 1 <td><b></b></td> <td></td>  <td>Allowance-</td> <td>Dearnes</td>	<b></b>												-	Allowance-	Dearnes
2 Sanitary Inspectors at Rs. 50 per mensem       50 × 2 × 11       1,1         2 Drivers at Rs. 45 per mensem       45 × 2 × 11       1,1         2 Cleaners at Rs. 35 per mensem       50 × 2 × 11       1,2         4 Labourers at Rs. 35 per mensem       50 × 2 × 11       35 × 10 × 11       3,6         5 × 2 × 11       50 × 2 × 11       1,1       1,1       1,1         4 Labourers at Rs. 35 per mensem       50 × 2 × 11       3,6       1,1       3,6         5 × 10 × 11       3,5 × 10 × 11       3,6       1,1       3,6         5 × 10 × 11       50 × 2 × 11       1,1       3,6       1,1       3,6         5 × 10 × 11       50 × 2 × 11       1,1       3,6       1,1       3,6         5 × 10 × 11       50 × 2 × 11       1,1       3,6       1,1       3,6         5 × 10 × 11       50 × 10 × 11       1,2       1,1       1,1       1,1         1 / 12,0       1 / 10 × 10 × 10 × 10 × 10 × 10 × 10 × 1	· 1′910			. 1	11	× 1	2 >	.55 X	-		sem	5 per mei	cs at Rs. 5	dical Offic	21
2 Drivers at Rs. 45 per mensem       45 × 2 × 11         2 Cleaners at Rs. 35 per mensem       35 × 10 × 11         4 Labourers at Rs. 35 per mensem       35 × 10 × 11         35 × 10 × 11       36         112.       Total, Dearnoss Allowance       7,1         112.       Total, Allowances and Honoraria       15,0         112.       Total, Allowances and Honoraria       15,0         (a) Medicines and instruments	1,100										mensem	s. 50 per	ectors at R	nitary Insp	2 8
2 Cleaners at Rs. 35 per mensem	990								••			nsem	45 per me	ivers at R	2 I
4 Labourers at Rs. 35 per mensem       35 × 10 × 11       35         4 peons at Rs. 35 per mensem       Total, Dearness Allowance       7,1         112,       Total, Allowances and Honoraria       15,0         (a) Medicines and instruments         6,0         (b) Stationery             (c) Supply of petrol             (d) Oil and spare parts             MINISTER IN CHARGE—HONOURABLE MB. M. R. DESAI.            M 30. Continuance of the staff sanctioned in connection with the re-organisation of the Police Funce / (The police Funce / (The police / Europe / (The police / Europe / (The police / Europe / (The police / Europe / (The police / Europe / (The police									·., ]			ensem	. 35 per m	eaners at R	2 (
Image: A peons at Rs. 35 per mensem       Total, Dearnoss Allowance       7,1         Image: A peons at Rs. 35 per mensem       Total, Dearnoss Allowance       7,1         Image: A peons at Rs. 35 per mensem       Total, Dearnoss Allowance       7,1         Image: A peons at Rs. 35 per mensem       Total, Dearnoss Allowance       7,1         Image: A peons at Rs. 35 per mensem       Total, Allowances and Honoraria       15,0         Image: A peons at Rs. 35 per mensem       Total, Allowances and Honoraria       15,0         Image: A peons at Rs. 35 per mensem       Total, Allowances and Honoraria       15,0         (a) Medicines and instruments         6,0         (b) Stationery             (c) Supply of petrol             (d) Oil and spare parts             MINISTER IN CHARGE—HONOURABLE MR. M. R. DESAI.            M 30. Continuance of the staff sanctioned in connection with the re-organisation of the Police Fullor, for the police Fullor, for the police Fullor, for the police Fullor, for the police Fullor, for the police Fullor, for the police Fullor, for the police Fullor, for the police Fullor, for the police Fullor, for the police Fullor, for the police Fullor, for the police Fullor, for the police Fullor, for the police Fullor, for the po	3,850	• •			11	$\times 1$	10 3	$35 \times$				mensem	<b>ks. 35 per</b> :	bourers at	🧠 <b>4 I</b>
III       Total, Allowances and Honoraria       15.0         tingencies       Image: Ima									•• ) .			em	5 per mens	ons at Rs.	.;; <b>4</b> P
If Max       Total, Allowances and Honoraria       15.0         tingencies	<u> </u>			4.11	-		<b>n</b>	1 1 ـ ـ ـ ٢	1						
tingencies       Recurrent-         (a) Medicines and instruments       6,0         (b) Stationery       5         (c) Supply of petrol       4,0         (d) Oil and spare parts       11,5         Total       12,0         MINISTER IN CHARGE-HONOURABLE MR. M. R. DESAI.         Minister in charge-Honourable Mr. M. R. DESAI.         Minister in charge - Honourable Mr. M. R. DESAI.         Minister in charge - Honourable Mr. M. R. DESAI.         Minister in charge - Honourable Mr. M. R. DESAI.         Minister in charge - Honourable Mr. M. R. DESAI.	7,150	•	• •	Allowance	<b>0</b> 88 .	arno	Dea	otal, .							
tingencies       Recurrent-         (a) Medicines and instruments       6,0         (b) Stationery       5         (c) Supply of petrol       4,0         (d) Oil and spare parts       11,5         Total       12,0         MINISTER IN CHARGE-HONOURABLE MR. M. R. DESAI.       12,0         Minister in charge Honourable Mr. M. R. DESAI.       12,0         Minister in charge Honourable Mr. M. R. DESAI.       12,0         Minister in charge Honourable Mr. M. R. DESAI.       12,0         Minister in charge Honourable Mr. M. R. DESAI.       12,0         Minister in charge Honourable Mr. M. R. DESAI.       12,0         Minister in charge Honourable Mr. M. R. DESAI.       12,0	15.067			Honoraria	nd 1	ด ดก	ncas	llowar	otal						L
Imagencies       Recurrent         (a) Medicines and instruments       6,0         (b) Stationery       5         (c) Supply of petrol       4,0         (d) Oil and spare parts       1,5         MINISTER IN CHARGE       HONOURABLE MR. M. R. DESAI.         M 30. Continuance of the staff sanctioned in connection with the re-organisation of the Police Fusier/         (c) 1       district of Dangs.		بىئىيەت	••				1000		••••••						
Recurrent—	(2.515.) 								,						ngencie
(a) Medicines and instruments	• •										• • •		• • •		+
(a) Medicines and instruments	5 1 1 211	<b>)</b>		· · · · · ·					•••••			•••	•••		
(b) Stationery (c) Supply of petrol (d) Oil and spare parts MINISTER IN CHARGE—HONOURABLE MR. M. R. DESAI. M 30. Continuance of the staff sanctioned in connection with the re-organisation of the Police Forger (c) 11 district of Dangs.	6,000	•				•	•	•	••		•••	nts	l instrume		
(c) Supply of petrol (d) Oil and spare parts MINISTER IN CHARGE—HONOURABLE MR. M. R. DESAI. MINISTER IN CHARGE—HONOURABLE MR. M. R. DESAI. M 30. Continuance of the staff sanctioned in connection with the re-organisation of the Police Forget (c) (f) (f) (f) (f) (f) (f) (f) (f) (f) (f	500			••			•	•	••		••	••			
Int. (d) Oil and spare parts       Int. Int. Int. Int. Int. Int. Int. Int.	4,000	• • •	÷ •	• •			•		••		••	••			
Total . 12,0 Total . 12,0 MINISTER IN CHARGE—HONOURABLE MR. M. R. DESAI. M 30. Continuance of the staff sanctioned in connection with the re-organisation of the Police Forge, (CV (CV)	•	• 1 17	•. •	····		• .	•.	۰.	•••		••		parts	il and spar	(d)
MINISTER IN CHARGE—HONOURABLE MR. M. R. DESAI. M 30. Continuance of the staff sanctioned in connection with the re-organisation of the Police Forger e e1 district of Dangs.	10.000	<u> </u>		m · 1											
MINISTER IN CHARGE—HONOURABLE MR. M. R. DESAI.	12,000	•	••	Total										**	
MINISTER IN CHARGE—HONOURABLE MR. M. R. DESAI.	·		•												14.4
M 30. Continuance of the staff sanctioned in connection with the re-organisation of the Police Forge, (2) (1) district of Dangs.					١L	ESA	DE	M. R	e Mr	OURA	ARGE-HO	ER IN CH	Minist	• • • •	 ~ •
(1 - 21) district of Dangs. $(1 - 21)$ $(2 - 1 - 3)$ $($	ed 49 														
(1 - 21) district of Dangs. $(1 - 21)$ $(2 - 1 - 3)$ $($	arsje, jin - t	é Ťe	olici	of the P	ion	isati	anis	re-org	th the	tion	d in conne	sanction	f the staff	ntinuance	30. (
-	-		-	,									Dangs.	district of	
				-	-				recurr	N			•••		ecurrei
Total ,, 35,270 Ultimate annual recurrent ,, Nil.															

<u>Remarks.—Consequent</u> upon the merger of the Dangs area in the State of Bombay, it was found desirable to re-organise the Police Force in that area so as to bring it up to the standard prevailing in other districts in the State, of Bombay. The following establishment was therefore sanctioned for a period of one year with effect from the date of the merger of the area :—

1 Sub-Inspector.

\_16\_Head\_Constables.

63 Constables.

Actual experience, however, "showed that it was desirable to have a post of a Deputy Superintendent of Police to be in charge of the Police Force in that area. Accordingly the following additional staff was sanctioned for a like period :---

1 Deputy Superintendent of Police.

1 Sub-Inspector.

2 Clerks.

1 Peon.

**■o-**I Bk H 2003--23a

### MINISTER IN CHARGE-HONOURABLE MR. M. R. DESAI.

The position of the whole staff was recently reviewed and Government has decided to continue the staff mentioned in paragraph 1 above only for a further period up to the 28th February 1951. The provision required for the staff during the financial year 1950-51 is as shown below. Since the current year's provision of Rs. 41,500 has been admitted in the budget estimates of the next financial year, the additional provision required to be made as a statement of New Item is Rs. 35,270. . . .

Pay of Establishment—	סו סוק	010			$\mathbf{Rs}$
1 Sub-Inspector in the scale of Rs. 120-5-190-J		-210	•••	•••	12
16 Head Constables in the scale of Rs. 75, 70, 60 and			•••	•••	80
1 Head Constable-Writer allowance at Rs. 10 per n	iensem	• • •	•••	•••	]
63 Constables in the scale of Rs. 35-1/2-40	• • •		•••	•••	2,20
2 Constables-Writer allowance at Rs. 5 per mensem		•••	•••	•••	. I
· · · · · ·			1		3,14
Allowances, Honoraria, etc.—	• •			•	·
,		•		1. e	
Conveyance allowance—	1			t	
1 Sub-Inspector at Rs. 25 per mensem each	•••	•••	•••	•••	2
Clothing allowance-					
1 Sub-Inspector at Rs. 6 per mensem each	•••	P	•••	و او او او او او او او او او او او او او	
Dearness allowance-	·	•	ring in the second second second second second second second second second second second second second second s	 	• • • • • •
1 Sub-Inspector at Rs. 45 per mensem each	· · ·		• .		4
16 Head Constables at Rs. 35 per mensem each	•••				56
63 Constables at Rs. 25 per mensem each	•••	•••	•••	!	1,57
P					2,21
					·
Bad Climate Allowance					
1 Sub-Inspector at Rs. 20 per mensem each	•••	•••	•••	•••	2
16 Head Constables at Rs. 15	•••	•••	•••	•••	24
63 Constables at Rs. 10 per mensem each	•••	•••	•••	•••	63
•	• •	· ·	• _ • · ·	۰.	·
Titore or ollower of	•	•			89
Literacy allowance-	• •	••			
44 Men at Re. 1 per mensem each	***	` <b>•••</b>	• • •	•••	4
· · ·				_	
ntingencies					3,14

Contingencies- Clothing of	 charges	• <sup>1</sup> • • • •	• •	۰. t		. ·	• . •	1. 1. 11	Rs.	 я	 n
79 Men Ammunit	at Rs. 1–4– ion charges– at Re. 0–4–	0 per month —	ı each	• :	, <b></b>	- 1	•••	•••• - E. 1999 (19 - 1997 (1997) - 1999	98	<b>4</b>	ົ0
	•	•									
· · ·	· •••	18.7 <b>2</b> - 19	• \$2×=	1. 1. A. A.	۹.,	•	• •••		107	8.	Ó

<u>ىرى بىرىم بىرى يەرىمە بىرە بىرى بىلەر تارىخى بىلەر بىرى بىلەر بىرى بىلەر بىرى بىلەر بىرى بىلەر بىرى بىلەر بىرى</u> and the second second second second second second second second second second second second second second second

- Total per month ... 6,397 8 0  $\times 12$ and a state of the particular
  - Level and the generation of the star •

Section and the for

## Total per annum .... 76,770 . 0 0

a standard state

- . St. In matrix straps, and or
  - And sugar the start of the st
    - 1.144.8.2
      - 1 20 E

### MINISTER IN CHARGE-HONOURABLE MR. M. M. NAIK NIMBALKAR.

ITEM 31. Scheme for development of village industries in Dangs District.

Recurrent	••	Rs.	28,770	Non-recurrent	, .Rs,	410
Total	••	•• ,,	29,180	Ultimate annual recurring	•• >>	Nil.

Remarks .-- The scheme for development of village industries in Dangs District is in execution since September 1948. Government has sanctioned a scheme for the current year at an estimated cost of Rs. 29,790 (Recurring Rs. 14,890, Non-Recurring Rs. 14,900). Under the scheme, Committee has opened one main centre and six sub-centres for development of village industry. The main activities consist of training in spinning and weaving, oil pressing, bee-keeping, etc. The Committee intends to extend the scheme during the next year and the total provision asked for is Rs. 59,180 (Recurring Rs. 46,380, Non-Recurring Rs. 12,800) as detailed below :--

<b>.</b>	1 i F		. A	HUWĄ		••		••				
Principal Centre-										Da		-
Recurring—										Rs. 4	<b>L.</b>	p.
Salaries-	D. 150		0 U	• •						1,800	0	0
Sanchalak at I	ns. 190	•••	• •	• •	••	••		••				
Accountant R	s. $100 \times 12$	2	••	••	••	••		••		1,200	0	0
Travelling Ex	penditure	•••	••		••	••				5 <b>00</b>	0.	0
Office Expendit	ure—	4 <b>I</b>										
Printing and S	,	1	::	• •	• •	••		• •		200	0	0
Postage		••	••	• •	••	••		• •		100	0	0
Miscellaneous						••		•		100	0	0
Literature and		. • •	. •	·		••		•		100	0	0
							Tota	1.		4,000	0	
		• •	<b>e</b> o							3		
Von-recurring—										500	0	٥
Equipments	•••	•••		•••	•••			•	•	000	U	v
				Total Recurring	••	4,000	0	0				
				Non-recurring	••	500	0	0				
: · ·				_								
ý				Total	••	4,500	0	0	I	`•	÷	
<u>.</u>								_				
Training of Wea	vers—		۰									
Recurring—			_						•	1,200	0	0
	Instantor	of Ra 1m	) nor mi									
One weaving										0 000		
					••		ı	•		2,880	0	v
One weaving Scholarship to					••	••		•		2,880 200		
One weaving Scholarship to Wastage	o 12 student	ts. (Rs. 2			••	••	•				0	
One weaving Scholarship to	o 12 student	ts. (Rs. 2			••	•••	•			200	0	0
One weaving Scholarship to Wastage Books and Li	o 12 student	ts. (Rs. 2			••	•••	•			200	0	0
One weaving Scholarship to Wastage Books and Li	o 12 student	ts. (Rs. 2	20 × 12	2 × 12)  	••	••• ••• ••• •••	•			200 100	0	0 0
One weaving Scholarship to Wastage Books and Li	o 12 student	ts. (Rs. 2	20 × 12	2 × 12)  	••• •• •• •• ••	••• ••• ••• •••	•			200 100 4,380	0 0 .' 0	0 0 
One weaving Scholarship to Wastage Books and Li	o 12 student	ts. (Rs. 2	20 × 12	2 × 12)  	•••	••• ••• ••• •••	•			200 100	0 0 .' 0	0 0
One weaving Scholarship to Wastage Books and Li	o 12 student	ts. (Rs. 2	20 × 12	2 × 12)  	•••	··· ··· ··· ···	•			200 100 4,380	0	0 0 0

•

.

J,

Total, Recurring and Non-recurring ... 4,580 0 0

## MINISTER IN CHARGE-HONOURABLE MR. M. M. NAIK NIMBALKAR.

Rooman				· · · ·	··· .	6 - 1 - 1. <sup>-</sup>	. •	•	•. •	Rs.		. Ľ
Recurring—			<b>t</b> 1		:	·						_
Salaries—		105		·	•			• •		1 500	`	
Principal Inst	ructor at R	ts. 125 per	mensem	•••	••	••			••	1,500	-	v
Carpentry Ins	tructor at 1	Ks. 125 per	r mensem	• •	•••	••		•••	••	1,500		· 0-
Blacksmith Ir	structor at	. Ks. 100 p	er mensem	••		••	L		••	1,200		0
Tailoring Inst	ructor at R	s. 100 per	mensem	••	••	••	:•		••	1,200	-	0
Ghani Instruc	tor at Ks. 7	(5 per men		· · · · · · · · · · · · · · · · · · ·	່ຄົ້	່າ ເກັນ 1ຄ	a .	•	••	900	0	0
Scholarships t	o 30 studen	its at Ks. 2	zu, each per	mensem (n	e. 20 X	50 X 12	)	· ·	••	200	, U	_ <b>0</b> -
Office Expendit	ire—				• •	Rs.	a.	р.	÷.,		• •	
Printing and S		•	• •		·	250		` <b>0</b> ·· ·			• • •	
	nationery	• •	••	••	••	120	0	Õ		-	•	
Postage Miscellaneous	••	• •	••	•••• =	•••	130	-	•				
Miscellaneous		• •	• •	• •	••		•	<u> </u>		500	, d	- 'n
										500.	·	U
Literature and B	ooks		• •							200	Δ	<u> </u>
()Wood, raw mater		ds etc.)		•••		••		•	•		-	0
	Tain (ormood	uu, 0001)	::	::	::	•••		Ų	•	5;000		v
(F) (F) (F)					Т	otal, Rec	urri	no		19 200	0	
Non-recurring—		• •	• •	• ·	. 4			<u>~</u> б	• • •	10,400	, y	v
v										10.000	-	
Building	'e 'e	·• ·•	**	••	••	•••	1.4	' 1	N4 T	10,000		
Equipments	••	••	••	••	••	Ŧ				1,000	0	0
						Rs.	<b>a</b> . j	p	, . · ·		.:	0
Tools for Carpen	t <b>ry</b>	••	••	••	••	1,000	0	0		•		
Blacksmithy	••	· • •	• •	•••	••	5 <b>00</b>	0.1	0 :	·• 1·	أنعيب والا	1.	
Tailoring	••	••	••	••	••	500	0	0			ł	
-2 p +1 +1			• •		• •	<u> </u>		_ ·	•	2,000	0	<b>0</b> .
() · · · · · · ·										10.000	<del>.,</del>	<u> </u>
		• •			• •	••			• • •	13,000	· 0	0
0 0 000			. л	otal Dame	ina and	N			114	 		
			T	otal, Recur	ing and	. INOII-TECU	urrit	чg С.	•	94,200 	υ	U.
Pottery and Bamb	on Work											
•												
Recutring	••											
One pottery expe			••	••	••				•	1,200	0	0
Bamboo work ex	pert at Rs.	. 100 per n	nensem	••	••	• •			• •	1,200		
<sup>(1</sup> Two Assistants a	t Rs. 60 pe	r mensem	each	· • • •	***	* 4 **		•4	• •	1,440		. 0
Literature	••	••	• •	• •	• •	••		•	•	100	0	0
	ea (5	તું છે છે.		. A CART						<u> </u>		
		<b>.</b>	••							3,940	0	0
Non-recurring—	()		· · ·	. 1997 (- J. 1997 ).								
$\mathbf{Equipment}$	••	••	••	. 194 <u>12 17</u> 192 . • •		• •				100	0	0
Temporary shed	s at 4 place	s (Rs. 100	× 4)	• •	••			,		400	0	0
Tools and access	ories				• •			r		500	0	0
	() ()	Late 1.	•• • • • • • •	-								
										1,000	0	0
		·						c.		17. <u>17. 1</u>	• •	<u> </u>
			I	l'otal, Recur	ring and	i Non-rec	urii	ng i	· •	4,940	0.	0
												1
O O OF	••	• •		كوه في المل الم ال	o energe	e97.1977.14	. • • • •	بور با	· · · · ·	in <b>D</b> a <sup>tio</sup>	<u>ر</u> ب	-
Self; sufficiency K	hadi Contre									пs.	а.	p.
	nuus Comite	·••	·· • • •	ONE CENTRE	$\mathbb{C} \times \mathbb{C}$	S NYS S C SA SA	· • •	19 Jul 2		obi dod		
Recurring-			TOP	SUR ORDIKE								
	···		•	• •	• •	••			•	100.00		~
Salary of the	WULKEL (KS	$0.00 \times 12$	7 Q A /71 V	•• ••	••• •• •• ••	•••			••	960		0
3 (Scholarship fo	ж 20 stuaei		1-0-U (1 <u>*</u> X	20 X 2) 10	r z mo			2.20		T. 300.		0
Wastage	anding To	•• strumonts	for the Alex	 	·· ··	••			••	100	0	0
Distributing	of Khad: -	nadioiner	amonget +h	ostudorta	X 40)	•••		•	••	300	0	0
<b>Books and lit</b>		neuremes,	amongst the	c suudents	•••	•••		•	•••	100	0	0
DOORS AND IL	CIAULICS	•••	•••	•••	•••	•••		•	•••	100	0	0
Office Expend	diture—					$\mathbf{D}_{\mathbf{n}}$	~	n				
						Rs.	a.	-		parateor-	·no]	<u>,</u>
	1 <b>1</b> 1 1 1 1 1 1 1 1 1 1 1 1 1 1 1 1 1					60	0	0	;	-		
Printing an	nd Statione.	ry	• • •	•••	•••		•	-		د يې رو ور دو په د	. ***	
Printing ar Postage	••	ry	• • • • • •	•••	•••	.60	Õ	0	•	puondini.		
Printing an	••	ry 	• •••	•••	••••		•	-		ம்மைழர்கள் <b>200</b>		~

.182

•

.

-

¢

•

2,060 0 0

Total, Recurring ...

MINISTER IN CHARG	E-HON	OURABLE MR. 1	И. М.	NAIK NIMBA	ALKAR,	R8.	a.	p.
Non-recurring Equipment	•••	· ···		• •••	•••	100		
For One centre. Total, Recurring	and Non	-recurring	•••	• •••		2,160	 0	0
For 6 centres (Rs. 2,160 $\times$ 6)	•••	•••	•••	• •••	•••	12,960		
· · · · · · · · · · · · · · · · · · ·	•••	SUMMARY.	• .	. <b>.</b>				
Name of sub-head.	• •	•		on-recurring.	Recurring.	т	otal.	
1. Principal centre at Ahuwa	•••	•••	•••	Rs. 500	Rs. 4,000		R 4,5	8. 00
2. Travelling of Weavers	•••	•••	•••	200	4,380		4,5	
3. Industrial School	•••	•••	•••	13,000	19,200	:	32,2	
4. Pottery and Bamboo work	•••	•••	•••	1,000	3,940		4,9	40
5. Self-sufficiency khadi centres	•••	:. <b>:</b> 	•••	600	12,360	· ]	2,9	6 <b>0</b>
·· · · · · · · ·		Total	 	15,300	43,880	5	9,18	 30

A sum of Rs. 30,000 is included in the next year's budget on the basis of the current year's sanctioned. The additional provision required on scheme during 1950-51 is Rs. 29,180.

ITEM 32. Establishment for the development of co-operative movement in Dangs district.

$\mathbf{Recurrent}$	<b></b>	•••	•••	Rs.	6,100	Non-recurrent	Rs. `	Nil.
Total		***	•	··· <b>,,</b>	6,100	Ultimate annual recurrent	*** ,,	Nil.

Remarks.—For the organisation of co-operative activities in the newly created Dangs district, the employment of the following establishment was sanctioned in September 1948 for one year in the first instance :—

	•••				Grade.
One post of co-operativ	ve develop	ment Officer	•••	•••	Rs. 150-10-300.
One post of clerk	•••	•••	•••	•••	Rs. 46-3-85-4-125-5-
One post of peon	•••	•••	•••	•••	Rs. 30-1/2-35.

2. There is at present only one Dangs Pradesh Multi-purpose Society with its area extending over the whole district to cater to the needs of the backward class people. Intensive preliminary work is necessary so as to facilitate a planned development of the area. It is therefore proposed to continue the above establishment till 28th February 1951 in the first instance.

3. The expenditure during the next financial year on this account would be Rs. 6,100 as follows :---

					·	Rs.
Pay of establishment	•••	•••	 	•••	•••	2,940
Allowances and Honoraria	•	•••	 •••		•••	3,160
• <u>-</u> .					-	6,100
			 		-	

MINISTER IN CHARGE-HONOURABLE MR. L. M. PATIL.

ITEM 33. Provision on account of expenditure on Education and Propaganda and other recreational activities in furtherance of total prohibition in Dangs District.

Recurrent	r +++		Rs.	44,505	Non-recurrent	Rs.	23,950
Total	•••	• •	••• ,,	68,455	Ultimate annual recurrent	,,	Nil.

Remarks.—Consequent on the constitutional changes, a new district called "Dangs" has been constituted and in view of the Government's policy of complete prohibition throughout the State, it was necessary to bring the excise administration of that district on level with that of other districts in the State. For this purpose Government constituted the District Prohibition Committee for the Dangs District, whose functions *inter alia* are to advise and help the Provincial Prohibition Board in respect of the Government's Prohibition Policy and programme. A staff

٩

#### \_183

э

## MINISTER IN CHARGE-HONOURABLE MR. L. M. PATIL.

consisting of one District Prohibition Officer, one Head Clerk, two clerks and two peons has also been sanctioned The expenditure on this staff and that on propaganda and ameliorative activities is as shown below :---

•	y of Establishment—						Rs.	$\mathbf{Rs.}$
	1. District Prohibitio	on Officer			•••	· •••	1,855	
	1 Head Clerk				•••	•••	1,200	
	2 Clerks				•••		1,330	
		•••	•••	•••			720	
	2 Peons	•••	•••	***	***	***	960	
	Bad Climate Allowa	nce	***	•••	•••	•••	900	
						-	·	
							. 6 <b>,065</b>	
					<b>-</b> - >	-		,
AL	lowance and Honoraria		• •	• •		۰۰,	·	,
110	Travelling Allowance				• •	•••	3,180	`
	House Rent Allowan	Ce					960	
	Dearness Allowance			•••	•••	•••		Υ.
	Dearness Anowance		•••	•••	* • •	•••	3,180	
						-	7 900	
		r				· _	7,320	18,38
						,		10,00
onting	gencies—							
Ed	ucation and Propagand							
	Kalapathak, drama,	Kirtan, etc.	•••	•••	•••	•••	5,000	
•	Powada Parties			•••	•••	•••	2,500	
	Advertisement and F	Publicity	•••	•••	•••	•••	··· 600	
	Printing of Leaflets		•••	•••	•••	•••	••• 600••••	
	Purchase of Newspaj	pers	***	• • •	•••		1,000	
	Public Meetings	-	•••	•••	•••	•••	3,000	
	Running expenses of	van			•	2 g	5,000	
	Prizes	. ,	•••	•••	•••	•••	1,500	
	Miscellaneous		***	•••	•••	**•	1,500	
		<b>.</b>		•••	•••	•••	1,000	
						-		
					-	•	20,700	
		•••	•••		•••		<u> </u>	
So	cial Welfare and Recre							
	Structure and fencin		•••	•••	• • •	•••	4,250	
	Furniture for centre		•••	•••	•••	•••	1,500	
	Musical instruments		• • •	• • •	• • •	•••	5,000	
	Equipments including	ng Akhadas	•••	•••	•••	** •	5,000	
	Subsidies to Welfare	e Institution	s	• • •			1,000	
							5,000	
		aff	•••	• • •	•••	•••		
	Remuneration of sta Canteens	aff	•••	•••	•••	•••	7.000	
	Remuneration of sta Canteens	aff	•••	•••	•••	•••	$7,000 \\ 1.420$	
	Remuneration of sta	aff	••••	···· ···· ···	•••• ••• •••	•••	1,420	,
	Remuneration of sta Canteens Rural Welfare	aff	···· ··· · ··· · ···	••• ••• •••	••• ••• •••	••• ••• •••		<i>,</i>
	Remuneration of sta Canteens Rural Welfare	aff	•••	••• ••• •••	•••• •••• •••	••• ••• •••	1,420 2,000	,
	Remuneration of sta Canteens Rural Welfare	aff	•••	•••• •••• ••••	•••• ••• •••	••• ••• •••	1,420	
0	Remuneration of sta Canteens Rural Welfare Miscellaneous	aff	•••	••• ••• •••	•••	••• ••• •••	1,420 2,000	، ۱۵۰۰ - ۱۵۰۰
0	Remuneration of sta Canteens Rural Welfare Miscellaneous		••••	   ng office rea	  		1,420 2,000 32,170	۰ . اپې ۲
0	Remuneration of sta Canteens Rural Welfare Miscellaneous <i>Other Charges</i> — Office expenses and	Miscellaneo	••••	  ing office ren	  1t	···· ····	1,420 2,000 32,170 500	, так
0	Remuneration of sta Canteens Rural Welfare Miscellaneous	Miscellaneo 1 Telegrams	  us includi 	-	  nt		1,420 2,000 32,170	и 1 — 1 фес 1 — 1 фес

ø

55,070 68,455.

2,200

.

## MINISTER IN CHARGE-HONOURABLE DR. JIVRAJ N. MEHTA.

Serial No.	Executive Division.	Locality.		Locality.		Name of work.	Estimated cost.	Proposed provision.	Romarks.
1	2	3		4	5	6	7		
	<u> </u>				Rs.	Rs.			
1	Navsari an Dang Division.		Dis-	Construction of Central Hospital at Ahwa.	•••••	1,00,000	It has been considered desirable by Government that the development of the Day District must be given his		
2	Do	. Do.	•	Construction of buildings for Veterinary dispensary at Ahwa.	•••••	30,000	priority as it is a very but ward area. There is a fu fledged District staff (t Collector, Civil Surgeon, etc		
3.	Do	. Do.		Construction of village schools in Dangs District.		35,000	at Ahwa and it is considured necessary to provide them witho the means-reads a buildings-which will enal		
4	Do	.  Do.	• • •	Construction of residential board- ing schools in Dangs District.		35,000	thom to perform their dut in connection with the develor ment of the area. These soy works are accordingly propos		
5	Do	. Do.		Construction of causeways on Purna and Dhadhar rivers in Dangs District.		1 <b>,50,0</b> 00	to be taken up in 1050-51 it is considered that they walso greatly help in amelio tion and development of t Dangs District. The S.		
6	Do	. Do.	•••	Special improvements to Waghai- Navapur Road.		50,000	South Gujarat Circle, is be instructed to submit the pla and estimates for the we immediately for approval		
7	До	. Do.	•••	Special improvements to Waghai- Nasik Road.		<b>50,00</b> 0	Government.		
						4,50,000			

•

ITEM 34. List of New Major Works for 1950-51 under the head "33-A-Dangs District-N-Civil Works".

Rs.

9

	Recurrent			1,80,392
Grand Total-33-A, Dangs District	Non-recurrent	•••	4	5,25,412
	l	Total		7,05,804

мо-л Вk H 2003—24

.

### 37, EDUCATION.

### MINISTER IN CHARGE-HONOURABLE Mr. B. G. KHER.

ITEM 35. Making permanent the posts of Research Assistants at the Royal Institute of Science, Bombay.

Recurrent	••	Rs. Nil.	Non-recurrent	Rs. Nil.
Totak	••	, Nil.	Ultimate annual recurrent	, 10,260

Remarks.—The question of the abolition of all undergraduate teaching from the Royal Institute of Science and of leaving it to concentrate its attention on post-graduate and research work was engaging the attention of the Advisory Committee of the Institute for many years. In the year 1943 the Advisory Committee resolved not to recommend the abolition of Junior and Senior B.Sc. Classes but at the same time expressed its opinion that the ultimate object should be to convert the Institute into a purely research Institute and that in order to intensify the training in research and to accelerate the output of research work, Government should take immediate steps to create new posts of Research Assistants and to appoint to these posts persons of high research qualifications and experience. A post of a Research Assistant in Chemistry was accordingly created for a period of two years in the first instance from June 1944 and it has been continued since then. A similar post of a Research Assistant in Physics was first created for the academic year 1947-48 in the first instance and it has also been continued since then. A second post of Research Assistant in Organic Chemistry was created for a period of one year in the first instance up to 10th March 1949 and has also been continued since then. The tenure of the three posts of Research Assistants expires in March 1950. Such periodical continuance of the posts of Research Assistants unsteady and also hampers the research work. It is, therefore, proposed to sanction the posts on a permanent basis.

ITEM 36. Scheme for deputing untrained teachers for training at Government cost at Government S. T. Colleges.

•	Recurrent	•••	Rs.	15,000	Non-recurrent	•••	Rs.	Nil.	Č.
•	Total	•••	••• ,,	15,000	Ultimate annual recurren	nt	••• ,,	Nil.	

Remarks.- In view of the shortage of trained graduates for appointment as Assistant Masters in Government Secondary Schools and Training Institution<sup>3</sup>, Government sanctioned, as an experimental measure, a scheme for the training of 25 teachers (15 men and 10 women) at the Government Secondary Training Colleges at Government cost annually with effect from 1947. This experiment has proved to be successful and the institutions concerned are now in a position to maintain a fairly satisfactory percentage of trained graduates. In view, however, of the establishment of new Training Colleges, and also of the increase in the inspecting staff the need for trained graduates is still felt. It is, therefore, proposed to make a provision of Rs. 15,000 in the next year's budget and to continue the scheme with such number of teachers as can be deputed within that provision.

ITEM 37. Duplication of the 3rd year Architectural classes at the Sir J. J. School of Art, Bombay.

	Recurrent	•••	Rs.	11,200	Non-recurrent	Rs.	5,000
•	Total	•••	••• ,,	16,200	Ultimate annual recurrent	••• >>	11,200

Remarks.—Government has accepted the Art Education Committee's recommendation in regard to the reorganisation of the Architectural Section at the Sir J. J. School of Art, Bombay, with a view to provide increased facilities for the teaching of Architecture. Accordingly 1st year and 2nd year classes were duplicated during the years 1948-49 and 1949-50 respectively. It will be necessary to duplicate the 3rd year classes with effect from the academic year 1950-51. The proposal involves an additional expenditure as detailed below on the visiting staff as well as on furniture and equipment :—

		Rs.
	•••	11,200
•••	•••	5,000
Tota	l	16,200 ,
	•••	

ITEM 38. Revision and Redistribution of Scholarships at the Engineering Colleges and Technical Institutions in Bombay State.

Recurring	•••	Rs.	10,000	Non-recurring	•••	Rs.	Nil.
Total	•••	••• ,,	10,000	Ultimate annual recurre	ent	••• ,,	Nil.

Remarks.— In order to make adequate provision for joining Engineering Colleges and Technical Institutions it is proposed to revise and redistribute the Scholarships at the Engineering Colleges and Technical Institutions in the Bombay State. The additional cost of Rs. 10,000 on account of open merit, Intermediate and Backward class, and free-studentships in the Degree and Diploma Courses for 1950-51 (Rs. 8,000 for the Diploma Courses and Rs. 2,000 for the Degree Courses) is proposed in the next year's budget.

#### 37, EDUCATION-contd.

### MINISTER IN CHARGE-HONOURABLE Mr. B. G. KHER.

ITEM 39. Tata Institute of Social Sciences, Bombay : payment of recurring grant to -...

Co: Recurring		Rs. 20,000	Non-recurring	Rs.	Nil.
Total	••		Ultimate annual recurrent	•••••••••••••••••••••••••••••••••••••••	Nel.

*Remarks.*—Government sanctioned to the Tata Institute of Social Sciences. Bombay, a recurring grant of Rs. 5,000 per year for 3 years with effect from 1947-48 towards its cost of its expansion programme. The period for which the recurring grant was sanctioned expires with the end of the financial year 1949-50. The Institute is also paid recurring grants in connection with the maintenance of a medical social work section. In view of the useful work done by the Institute, it is considered that on the lines of the grants paid to the Non-Government Arts and Science Colleges, it should be paid a recurring grant taking into account its expenditure. The Arts and Science Colleges have been sanctioned block grants for the triennium commencing from the year 1949-50 and in addition dearness allowance grants at  $\frac{1}{3}$  of their expenditure on dearness allowance to their staff. It is accordingly proposed to sanction a block grant of Rs. 15,000 per year to the Institute for the triennium commencing from the year 1950-51 and in addition a grant towards its expenditure on payment of dearness allowance to its staff at the rate of  $\frac{1}{3}$  of the expenditure on payment of dearness allowance to its staff at the rate of  $\frac{1}{3}$  of the expenditure on payment of dearness allowance to its staff at the rate of  $\frac{1}{3}$  of the expenditure on payment of dearness allowance to its staff at the rate of  $\frac{1}{3}$  of the expenditure on payment of dearness allowance to its staff at the rate of  $\frac{1}{3}$  of the expenditure on payment of dearness allowance to its staff at the rate of  $\frac{1}{3}$  of the expenditure on payment of dearness allowance to its staff at the rate of  $\frac{1}{3}$  of the expenditure on payment of dearness allowance grant will roughly be Rs. 5,000 per annum.

ITEM 40. Inspectorate posts of Deputy Educational Inspectors of Banaskantha, Sabarkantha, South Satara and Dangs and clerical and inferior staff.

Recurrent		••	Rs.	<b>3</b> 5,00 <b>0</b>	Non-recurrent	Rª.	Nil.
Total	••	••	•• ,,	35,000	Ultimate annual recurrent	• • • • • • • • • • • • • • • • • • • •	Nil.

Remarks.—For the new four Districts of Banaskantha, Sabar Kantha, South Satara and Dangs, the following staff has been sanctioned by Government on a temporary basis up to 28th February 1950 :--

Four posts of Deputy Educational Inspectors in Bombay Educational Service Class II scale of Rs. 220-15-400-E.B.-20-500-E.B.-25-650.

*Thirteen* posts of Assistant Deputy Educational Inspectors (one post for Dangs and 4 posts each for the other three districts) in the scale of Rs. 70-5-130-E.B.-6-160-8-200 (starting pay Rs. 100).

Fourteen posts of Clerks (two posts for Dangs and 4 posts each for the other three districts) in the scale of Rs. 46-3-85-E.B.-4-125-5-130.

*Twenty one* posts of peons (one post each for the 4 Deputy Educational Inspectors, one post each for the offices of the 4 Deputy Educational Inspectors, one post each for the 13 Assistant Deputy Educational Inspectors) on the pay admissible to Government peons in those localities.

The new districts were necessitated by the merger of several states and other areas in this Province. It is proposed to sanction the above staff for a period of one year in the first instance. A provision of Rs. 35,000 is accordingly, proposed in the next year's budget.

ITEM 41. Starting of a Technical Institute at Surat.

ه ۲۰۰۹ می ۲۰۰۹ م است در ما

4

Recurrent	••	Rs. Nil.	Non-resurrent	Rs. 2,00,000
Total	•	,, 2,00,000	Ultimate annual recurrent	,, Nil.

Remarks.—Government has accepted the donation of Rs. 5,20,000 offered by Dr. S. S. Ghandhy of Surat for the establishment of a Technical Institute at Surat. Originally a technical High School at Surat was contemplated under the P. W. R. Scheme No. 95 and was later given up for want of funds. However on account of the donation, the establishment of a Technical Institute from ordinary revenues was pursued. Though the staff proposed has been approved in principle, the estimates in respect of the same will be included in the budget estimates of 1951-52 as the Institute would commence to work during that year. Prior to that the school will have to be equipped and the provision proposed may therefore be allowed to stand.

المتفسف والولوا المراجع فالمتحاف المتحاد فتتحا فتتحا والمحافظ والمحا

ITEM 42. Short-term training courses for new entrant teachers.

Recurring		Rs.	45,500	Non-recurring	., Rs.	Ni'.
Total	••	•• ,,	45,500	Ultimate annual recurring	• • • <b>93</b>	45,500

Remarks.—Under the scheme of compulsory primary education a large number of primary teachers are being recruited during the past few years. Many of such teachers have had no previous teaching experience and have been appointed straight after passing the P. S. C. examination. They do not possess working knowledge of the technique of teaching and consequently the standard of instruction imparted by them is poor. It is, therefore, proposed to start a short-term training course of 2 months for such teachers at Government Primary Training Institutions. The District School Boards and Authorised Municipalities will also be allowed to conduct such courses subject to the following conditions :—

(a) the course should be of at least two months' duration;

(b) the syllabus and the time table of work should have the approval of the Director of Public Instruction ; wo-17 Bk H 2003-24a

### 37, EDUCATION-contd.

### MINISTEE IN CHARGE-HONOURABLE MR. B. G. KHER.

(c) the trainees should stay on the premises during training; and

(d) every effort should be made to ensure that the courses are run economically and, in particular, to see that the courses are run on the basis of self-help, as far as possible.

In this wey about 2,000 teachers will be trained at Government Training Institutions and some few Teachers will be trained at the training courses organised by the District School Boards and Authorised Municipalities. The cost on account of these courses will be as follows :---

A-Courses run by Government	·						. Rs.
Travelling Allowance to 1,4	100 teacher	s at Rs. 5 o	each for 70	per cent. (	teachers	<b>;•</b>	7,000
Extra allowance to Instruc	tors at Rs.	. 20 per me	nsem (one l	nstructor	for 40 teache	ers) <sub>:</sub>	2,000
Contingencies	••	••	••	••	ر • •	••	2,500
Stipends to 600 teachers at	Rs. 20 pe	r mensem e	ach for 30 j	per cent. t	eachers	-1.	24,000
					,		35,500
B-Courses run by Local bodies	3	••	••		• ••	••	10,000
					Total	••	45,500

ITEM 43. Additional staff for the effice of the Joint Director of Technical Education for work in connection with technical institutions from the merged States.

Recurrent	••	Rs.	6,300	Non-recurrent	Rs.	1,500
Total		• • »»	7,800	Ultimate annual recurrent	•••••	14,760

Remarks.—Consequent on the merger of the States, the control of the technical institutions in merged States passed on to the Joint Director of Technical Education. The office work in the Joint Director of Technical Education's office has as a result increased. There are now seven more technical institutions under the Joint Director of Technical Education and with regard to some of these and others of the merged states certain schemes of reorganisation or expansion are to be pursued. The recurring and non-recurring cost involved for 1950-51, will be as detailed below :—

	Establishment.			Expenditure during 1950-51.	Total Ultimate liability to Government.
	Resurrent.			Rs.	Rs.
1.	Noting Assistant scale of 150-10-230	••	••	1,800	.2,760
2.	Junior clerks scale Rs. 75-5-140-E.B6-200	••	••	1,800	4,800
1.	Typist scale Rs. 75-5-140-E.B6-200	•	••	900	2,400
2.	Junior clerks scale Rs. 75-5-140-E.B6-200			1,800	4,800
		Total		6,300	1,4,760

Non-Recurrent.

Furniture

••	••	1,500	
Recurrent	••	6,300	
Non-recurrent	••	1,500	
Total	•••	7,800	<del></del> 

#### 37, EDUCATION-contd.

### MINISTER IN CHARGE-HONOURABLE MR. B. G. KHER.

ITEM 44. Vocational Guidance and Information Service.-Scheme for the establishment of a guidance Burean.

Recurrent	••	Rs. 9,3	370 Non-recurrent		Rs.	2,000
Total	••	,, 11,3	370 Ultimate annua	al recurrent	•• ,,	Nil.

Remarks.—One of the greatest draw backs of our educational system is that vocational guidance and information service is completely lacking. The question of building up such a service has been engaging the attention of Government for some time. The establishment of a vocational guidance bureau is assential from the point of view of (1) supplying information to pupils regarding the various trades and professions available and (2) of determining the pupils aptitude for particular jobs.

2. The immediate objectives of this organisation would be-

(i) the collection of information relating to different occupations and its dissemination to pupils;

(ii) standardisation of psychological tests with a view to ascertain aptitudes for different vocations of boys in secondary schools in this Province;

(iii) preparation of standard record cards with the object of instituting a proper system for the collection of suitable data in respect of secondary school boys.

3. In order to carry on this work, a small nucleus organization would be necessary. The organization contemplated is-

(a) 1 Class I Officer;

(b) 2 Non-Gazetted posts in the grade of Rs. 160-10-250. These persons will be trained M.A.s and B.A.s possessing special aptitude for this kind of work.

(c) 1 Qualified Typist Cierk in the grade of Rs. 75-5-200.

It is proposed to sanction the scheme and the staff in connection therewith for three years in the first instance. The proposal involves recurrent and non-recurrent cost as shown below :---

	-				Ē	cponditure during 1950-51.	
Recurring-						Rs.	
(i) Pay of Officers							
Vocational Guidance C	)tficer, ]	B. E. S. Clas	s I scale	• •	••	3,300	
(ii) Pay of Establishment—	,						
	2 Assistants in the scale of Rs. 160-10-250						
(iii) 1 Clerk Typist in the	scale of	Rs. 75-5-	-1406200	• •	• •	823	
(iv) Allowances, Honoraria, (a) Dearness Allowanc		••:		••	••	1,725	
(v) Contingencies—							
Recurring	••	••			••	• • • •	
Non-recurring			• •	• •	••		
Books and equipment	••	••	••	• •		2,000	
<b>.</b> .						0.270	
Recurring	••	••	••	••	••	9,370	
Nou-recurring	· •		••	••	••	2,000	
				Total		11,370	

ITEM 45. Description Training of Secondary teachers in craft at the Sir J. J. School of Art, Bombay.

Recurrent	'	Rs.	14,462	Non-recurrent		Rs.	2,288
Tota'			16,750	Ultimate annual recu	ırrent	,,	Nil.

Remarks.—Covernment has accepted that in the first three years of the High Schools, Craft and Citizenship Training should be introduced. It is, therefore, necessary to have a large number of teachers trained in crafts. The training of these teachers is of great urgency though schools have been directed to introduce crafts in place of English which has been abolished it has not been possible to do so for want of trained teachers. Of the various institutions which would be utilised for the purpose the Sir J. J. School of Art is one of them. It is

### 190

### 37, EDUCATION-concld.

### MINISTER IN CHARGE-HONOURABLE MR. B. G. KHER.

proposed under the present scheme to provide for the training of 150 teachers at the Reay Art Workskop of the J. J. School of Art. Each of them will be trained in two crafts within a term of six months. The scheme is proposed to be sanctioned for a period of 3 terms i.e. 18 months. During the entire period a total number of 450 teachers will be trained in the various crafts. The proposal involves a recurrent cost of Rs. 14,462 and non-recurrents cost of Rs. 2,288 as shown below during the year 1950-51 on 11th month basis.

Recurrent—		-		·			· ·	
Pay of Establishment—	an an an an an an an an an an an an an a	•				•	Rs.	
(i) Special pay of	f two Superintend	ents at Rs. 40 pe	er mensem	each	•	•	. 80	ر ر
	o 12 teachers at R	-		•••	•••		. 480	· .
(iii) Special Pay	to 4 Hamals at R	s. 10 per mensen	ı each	•••	•••		40	
						• • •		
				¢			600	
<u>° 1</u>	· · ·		<b>for 1</b>	l months (6	)0 × 11)	•••	6,600	
(iv) Contingencies	s (Recurrent)		•	•••	<b>, 1</b>	•••	7,862	
	•			· · · · · · · · ·	· .	_		'
				Total recu	rrent 7		14,462	· ·
Non-Recurrent— Equipment		ي رو مين مين قيار موجودي	1 1 1 1 1			, —		
		••••••••••••••••••••••••••••••••••••••		•••	* •*• • · · ·		2,288	
en de la servicie de la servicie de la servicie de la servicie de la servicie de la servicie de la servicie de La servicie de la servicie de la servicie de la servicie de la servicie de la servicie de la servicie de la serv		t af standard and a standard and a standard and a standard and a standard and a standard and a standard and a s An an an an an an an an an an an an an an			•			
5 1 L 1 4				Total non-	recurrent	•••	2,288	-
<b>.</b>	MINISTER IN CE	IABGE—HONOUR	ARIN MR	ር ጉ ጥለፑለ	SE			1.
	et				· .			
	(To be finance	xed from the Spe	cial Devel	opment Fun	d).			
ITEM 46. Freestudentsh	ips to Backward	Class students	in Technie	cal and Ind	lustrial Sc	hools.	- ,	
Recurrent	<b>«</b> '	e .		ن الم	2 N.	· . •		
TICOULICHO	Rs.	20,000	Non-recuri	renț	· · · ·	, R	s. Nil.	
. Total	•••• ••• •,	20,000	Ultimate A	Annual Recu	rrent	••• •	, - 20,000	

Remarks.—In its 52nd meeting held at Poona the Backward Class Board recommended to Government that students belonging to Backward Classes should be granted exemption from the payment of fees which are payable in Technical schools. Government has already granted the concession of free-studentships to all eligible Backward Class students reading in secondary schools and colleges. It is now proposed to extend this concession of free-studentship to all eligible Backward Class pupils studying in recognised Technical and Industrial Schools of this Province. A provision of Rs. 20,000 will be required for the next year's budget to make good the loss of the fee receipts incurred by non-Government Technical and Industrial Schools.

		•		Rs.
	. [		•••	
Grand Total-37, Education	··· <	Non-Reccurent	۱، ••••	2,10,788
12 m s	(	To	tal	3,97,620

#### 38, MEDICAL.

#### MINISTER IN CHARGE—HONOURABLE DR. M. D. D. GILDER.

TTEM 47. Sanctioning on a permanent basis facilities for training of Nurses and Midwives at Civil Hospital, Nasik.

Recurrent	•••	Rs.	Nil.	Non-recurrent	•••	Rs.	Nil.
$\mathbf{Total}$	***	••• >>	Nil.	Ultimate annual recurr	ent	••• >>	9,239

Remarks.—Facilities for training of only 14 probationer nurses existed at the Civil Hospital, Nasik, which is 100 bedded Hospital. The necessity for expansion of facilities for training of probationery nurses and midwives was however keenly felt in order to increase the output of trained nurses and midwives. Government has accorded sanction to the training of four additional probationers in General Nursing and six probationers in Midwifery Course at the Civil Hospital, Nasik, for a period of one year in the first instance.

At present there is an acute shortage of trained nurses and midwives all over the Province and it is quite essential to continue the training of four additional probationers in General Nursing and six probationers in Midwifery Course at the Civil Hospital, Nasik, on a permanent basis with effect from 1st April 1950.

4 Probationers for general nursing. P remaining 9 months	•	for the first	3 month	is and Rs. 20 fo	r the	1,248
6 Probationers for training in Midwifer	y. Payat F		e fi <b>r</b> st 3 n	nonths and at R		_,
for the remaining 9 months		•••	•••	•••	•••	1,296
Allowances, and Honoraria—			,			
Messing allowance at Rs. 45 per mont	h for 10 Prob	ationers	•••	••••	•••	5,400
Uniform allowance at Rs. 75 per annu			•••	•••	•••	750
Dhobi allowance at Rs. 2-14-0 per mo		•••	•••	•••	•••	345
Honorarium to Lecturer for Midwifery	r students	*** * *	•••	***	••• '	- 100
Contingencies-						
Contingencies Rs. 100 per annum	•••	•••	•••	•••	•••	100
				Grand total	 . •••	9,239

ITEM 48. Making permanent the post of the Professor of Dentistry and Dental Surgeon at Sir C. E. M. Dental College and Hospital, Bombay.

Recurrent	•••	Rs.	Nil.	Non-recurrent	Rs. Nil.
Total	•••	··· ; ;	Nil.	Ultimate annual recurrent	,, 13,486

Remarks.—In the interest of efficient administration of the Sir C. E. M. Dental College and Hospital, Bombay, a full-time post of Professor of Dentistry and Dental Surgeon on the staff of the College in addition to the existing Honorary Staff is sanctioned for a period of three years at present. This post has proved to be quite useful from the point of the teaching of students. It is, therefore, necessary that the post should be continued on a permanent basis from 1st March 1950. The details of the ultimate annual expenditure involved in the proposal, are furnished below :—

<b>W0180</b>								Annual recurrent expenditure.
Bombay Co	scale of Rs. 6 ompensatory a allowance : 1	llowance, 7	$5 \times 12$	•••	· · · · · · · · · · · · · · · · · ·	•••	•••	Rs. 10,944 900 1,642
		-·· • · •	•			Total		13,486
ITEM 49. Establis Recurrent Total	hment of Tub	erculosis Cl Rs.	inics.—Exter 15,264 15,264	Non-recur		• •	Rs	Nil. 13,248

Remarks.- Government have sanctioned the establishment of T. B. Clinics at eight Mofussil Hospitals with the following Staff:-

Staff.			No.	of Appointm	ents.	Honorarium and scale of pay.
<ol> <li>(1) Hon. M. O.</li> <li>(2) Assistant M. O.</li> <li>(3) Nurse</li> </ol>	(B. M. S. C 	l. Officer)	•••	1 1 1	•••	Rs. 50. Rs. 120–300. Rs. 100 per mensem <i>plus</i> House Rent Allowance of Rs. 15 per mensem.
<ul> <li>(4) Clerk</li> <li>(5) Ward boy</li> <li>(6) Sweeper</li> </ul>	••••	• • •	•••• •••	1 1 1	•••	Rs. 55–130. Rs. 30– $\frac{1}{2}$ –35. Rs. 30– $\frac{1}{2}$ –35.

#### 38, MEDICAL-contd.

#### MINISTER IN CHARCE- HONOURABLE DR. M. D. D. GILDER.

Prior to the sanctioning of these clinics, there were already six clinics functioning at the Civil Hospitals mentioned below with 1 Hon. Medical Officer and 1 Nurse each :--. . -

1. I	he Sassoo	n Hosp	itals, Poona.	·	7	امان م رافر ر	· · · · · ·
2. <sup>,</sup> T	he Civil H	ospital	Ahmedabad.		<b>.</b>		
3.	Do.	do.	Nasik.		• ·		
4.	Do.	do.	Surst.		-		t (* 1
5.	Do.	do.	Belgaum.			· · · ·	2 <sup>+</sup>
6.	Do.	do.	Sholapur.				,

2. According to the recommendations made by the Special Officer (T. B.) a well conducted and well equipped T. B. Clinic is essential. In order to fulfil the purpose for which they have been established it is necessary to augment the Staff at these six clinics originally opened on the lines of the Staff sanctioned for the eight clinics mentioned above. In view of financial stringency it is proposed to sanction the entertainment during the year of the following staff for four clinics at the Sassoon Hospitals, Poona, Ahmedabad, Belgaum and Sholapur only on the pay and allowances shown against them :---

Designation.		Number of posts.	Scale of pay.	H. R. A.
<ol> <li>Assistant M. O. B.M.S. Class III Officer.</li> <li>Ward servants</li> <li>Sweeper</li> </ol>	r .:	1 1 1	$\begin{array}{c} 260 - E.B 10 - 300. \\ R_{3} \cdot 30 - \frac{1}{2} - 35 \end{array}$	Rs. 10 (for Sholapur and Belgaum.) Rs. 20 (for Poona and Ahmedabad.) Rs. 1—8—0 Rs. 1—8—0

The proposal involves a recurrent expenditure of Rs. 13,248, per annum on average basis. The provision required during the year 1950-51 is Rs. 15,264 - (vide statement attached).

Classification of the Expenditure-							Rs.
38, Medical—							
B. Hospitals and Dispensaries.							
B-2-Mofussil Hospitals and Dis	pensaries.						
B-2 (2) Pay of Establishment.	-						Rs.
B. M. S. Class III Officer-							
Class III Establishment	••	••	•••	•••	•••	•••	5,760
Class IV		•••	• • • •	•••	•••	•••	2,880
. B2 (3) Allowances and Hono	oraria, etc.						
Dearness Allowance	•••	•••	•••	•••	•••	•••	5,760
House Rent Allowance	•••	•••	•••	•••	•••	••	864
					Te	otal	15,264

#### STATEMENT.

Expenditure to be incurred during the year 1950-51.

On average basis

			Expense	Expenditure during 1950-51.							
Serial No.	Designation.	No. of posts.	Scale of pay	Average cost.	H. R.	Total.	Pay.	D. A.	H.R.	А. То	otal.
	Assistant Medical Officor, B.M.S. Cl. III	4	1206180 E.B8260 E.B10300.	192	10 20 Poona and Ahmed- abad.	28	120	50	10 20 at Poona and Ahmed- abad.	·7·	40
2	Ward servants	. 4	30- <u>1</u> 35	33	180	138	30	35	18	0 26	6
3	Sweeper	. 4	$30 - \frac{1}{2} - 35$	33	180	138	30	35	18	0 26	6
					110	04×12				1272×	12
				Total	Rs.	13,248		1	Cotal	Rs. 15	5,26

#### 38, MEDICAL-contd.

## MINISTER IN CHARGE-HONOURABLE DR. M. D. D. GILDER.

ITEM 50. Improvement in Nursing Service at Government Hospitals. Additional Nursing Staff required to attain the ratio of one nurse to 2.5 beds at the hospitals which are training centres for nurses and one nurse to 5 beds at non-training hospitals.

Recurrent	••	Rs.	50,144	Non-recurrent	Rs.	. Nil.
Total	••	•• ,,	50,144	Ultimate annual recurrent	•• ,,	53,879

Remarks .- So long the nursing staff at the various Government Hospitals in the State was under the control of the Nursing Associations and as the financial position of these Associations was not satisfactory, the Associations provided very inadequate staff at these hospitals. Since 1947, the nursing arrangements at all Government Hospitals have been taken over by Government and the staff is now entirely under the Government control. The nursing staff at the various Government Hospitals in the State is quite inadequate to provide efficient nursing of patients at the hospitals. The condition at a majority of the Government hospitals in the mofussil especially, is very unsatisfactory. The Health Survey and Development Committee (which is widely known as Bhore Committee) in its report which was made after great deliberations and mature considerations has recommended that the scale of nursing staff to beds should be one nurse to 2.5 beds, if the existing condition of understaffing the hospitals with consequent overwork is to be improved with due consideration of the existing unsatisfactory condition and in order to provide adequate nursing arrangements at these hospitals for the efficient working of the hospital in the interest of patients it was proposed to Government to provide nursing staff at a ratio of one nurse to 2.5 beds where training schools for nurses and midwives exist and at other hospitals at the rate of one nurse to every 5 beds. In view of the financial stringency it is not possible for Government to give effect to the above proposal at once at any of the institutions to the proposed revised rates. Government have however decided to give effect to the part of the proposal. For this purpose, it will be necessary to create the following additional appointments on the nursing establishments at the Government Hospitals :---

		•		25	(vide detailed statement attached).
Night Superintenden	its	••	••	4	
Staff Nurses	••		••	19	
Sister Tutors	••	••	••	<b>2</b>	

This proposal will involve a recurring expenditure of Rs. 50,144 during the year 1950-51 and an ultimate annual recurrent expenditure of Rs. 53,879 in subsequent years.

Statement showing the additional nursing staff required according to the ratio of one nurse to $2 \cdot 5$ beds for hospitals
where student nurses and student midwives are trained and at one nurse to 5 beds at other Civil Hospitals.

	Name of the Hospital.		Matron.	Assistant matron.	Sister Tutor.	Sistors.	Staff nurses.	Night Suporin- tendent.	House and linen keeper.	Student Nurses.	Total Nursing staff.
1.	J. J. Group of Hospitals, Bomba	y		••	1		4		••		5
2.	St. George's Hospital, Bombay	••		••	1	••	••	••	••	••	1
3.	Civil Hospital, Ahmedabad	••	••	••	••		••	1		••	1
4,	Civil Hospital, Kaira	••	••				2	••	••	••	2
5.	Civil Hospital, Broach	••	••	••	••	••	2		••	••	2
6.	V. S. Civil Hospital, Thana	••		••	••			1	••	••	ł
7.	Sassoon Hospitals, Poons		••	••		••	••	1	••	••	1
8.	Civil Hospital, Nasik			••	•••		1	1		••	2
9.	Civil Hospital, Satara	•••	••	••	••		2		••	••	2
10.	Civil Hospital, Alibag		••	••	••		2		••		2
11.	Civil Hospital, Ratnagiri		••	• •	••	••	2	••	••		2
12.	Civil Hospital, Karwar	• •	••	••	••	••	2		• ••		2
13.	Civil Hospital, Godhra	••		••	••	••	2				2
		_			•		<u> </u>				
	Total .	••	••	••	2		19	4	••		25

#### 194

### 38, $MEDICAL \rightarrow contd.$

#### MINISTER IN CHARGE--HONOURABLE Dr. M. D. D. GILDER.

Statement showing the extra expenditure involved on account of entertainment of extra nursing staff to attain the ratio of one nurse to  $2 \cdot 5$  beds at the training schools for nurses and the ratio of one nurse to 5 beds at non-training centres.

			Cost dı	iring 1950–51	•	۰,		•		·	· ·	
Name of the Hospitals.	So	ale of pay. per	Comp. Local allow- ance. monsem.	Messing allow- ance. per mensom.	a a	nifon llow ince nen		Dhol allow ance 1. per mens	7- 2.	D. A. at Ird of the sancr tioned.	Recurring expendi- ture for 11 months.	Ultimate annual recurring oxpen- diture on average basis.
BOMBAY HOSPITALS.		<u> </u>	Rs.	Rs.		Rs	,	Rs.		Rs.	Rs.	Rs.
J. J. Group of Hospitals-										, '	•	
I Sister Tutor	••	200—10—250 (av. 242).	15	60	6	4	0	Ę	ñ	55/3	3,350	3,969
4 Staff Nurses	••	80—5—100 (av. 97)	10	60	6	4	0	t	5	45/3	7,755	8,676
											11,105	12,645
St. George's Hospital Bombay—												•
1 Sister Tutor	••	200	15	60	6	4	0	· · • •	5	55/3	3,350	
							Te	otal, Bomb	ay Ho	spitals	14,455	16,614
MOFUSSIL HOSPITALS.											• • •	<u>.</u>
4 Night Superintendents	••	125-5-150 10200(Av. 168) Spl. Pay Rs. 30 per mensem.	1 12/8 1 at 7	3 at 45 1 at 60	6	4	0	2 14	0	55/3	10,314	<b>12,</b> 582
15 Staff Nurses	• •	80—5—100 (av. 97).		3 at 60 12 at 45		4	0	2 14	0	45/3	25,375	24,683
		(34.07).		12 86 45				To	tal, A	lofussil	35,689	37,265
• L							Te	otal, Bomb	ay Ho	ospitals	14,455	16,614
									Gran	d Total	50,144	53,879

ITEM 51. Infantile paralysis.-Payment of grant to the Society for the Rehabilitation of Disabled and Crippled children for maintenance of a children's Orthopaedic Hospital.

Recurrent		•••	R3.	75,000	Non-recurrent	Rs.	Nil.
Total	•••	•••	,,	75,000	Ultimate annual recurrent	···· ,,	Nil.

Remarks.-The Society for the Rehabilitation of Disabled and Crippled children has been working since 1947 and is doing very useful work in the treatment of Poliomyelitis. It may be recalled that recently there was a sudden outbreak of the disease in the city which caused considerable anxiety to the public and it is feared that it may start again during the next monsoon. The Society proposes to construct a children's Orthopaedic Hospital and has asked for a grant of Rs. 5 lakhs for the purchase of land and equipment and the construction of a building required for the Hospital and a maintenance grant of Rs. 1,80,000 per annum for it. Government has sanctioned a grant of Rs. 5 lakns to the Society during the current year for the above purposes on the following conditions :-

(1) the grant shall be utilised only for the purposes mentioned above,

(2) the plot to be purchased must be approved by Government in the first instance,

(3) plans and estimates of the buildings to be constructed on the plot should be subject to the previous approval of Government,

(4) the buildings constructed on the plot of land shall always be used for the purposes of the Children's Orthopaedic Hospital for the rehabilitation of disabled and crippled children. If, at any time, they cease to be so used the buildings, as well as the plot, shall vest absolutely in Government. For the purpose of this condition, the decision of Government as to whether the buildings are being used for the purposes of the children's Orthopaedic Hospital for the rehabilitation of disabled and crippled children or not shall be final and conclusive, and no reference in this respect shall lie to a Court of Law,

(5) the affairs of the hospital shall be managed by a Managing Committee on which Government should have the right to nominate at least 1/4th of the total number of members.

## 38, MÊDICAL-contd.

MINISTER IN CHARGE—HONOURABLE DR. M. D. D. GILDER. "

It is also proposed to give to the Society for the maintenance of the proposed Orthopaedic Hospital a recurrent grant equal to 1th of the approved expenditure minus the fees received from patients, subject to a maximum of Rs. 75,000 with effect from the next year, if the Government of India contribute a similar amount, subject to the following conditions :--

(1) the hospital shall be open for inspection by the Surgeon General or by any other officer whom he or Government may depute for the purpose;

(2) admissions to the hospital shall be made irrespective of caste, creed or community;

(3) the schedule of fees to be charged at the hospital and any amendment or addition thereto, shall be subject to the previous approval of Government;

(4) the conditions of service, including pay and allowance, honoraria, benefit of pension or contributory fund..... etc., of the staff of the hospital shall be subject to the previous approval of Government;

(5) the grant will be calculated only on expenditure approved by the Surgeon General;

(6) the affairs of the hospital shall be managed by a Managing Committee on which Government shall have the right to nominate at least 4th of the total number of members.

The grant will be sanctioned for a period of one year in the first instance, the position being reviewed thereafter.

ITEM 52. J. J. Hospital.-Additional staff for the Venereal Department.

Recurrent	R.	5,527 Non-recurrent	Rs.	Nil.
Total	• • >>	5,527 Ultimate annual recurrent	•• ,,	NiL

Remarks .- The work of the Venercal Department at the J. J. Group of Hospitals, Bombay, has increased many fold but the staff has not expanded proportionately thus resulting in lack of efficiency both as regards teaching of medical students, as well as treatment of patients. It is, therefore, absolutely necessary to augment the following additional staff for efficient management of the Venereal Department and also in the interest of teaching of the students and treatment of patients from 1st April 1950 to 28th February 1951.

Serial No	Designation of the post.	1	Annual expendi	ture.
			Rs.	
1	One Honorary Assistant Venereologist-Honorarium Rs. 85 per mensem.	••	. 935	
2	One trained Laboratory Technician Scale of Rs. 140-10-200, Dearness Allowance Rs. 50, Bombay Compensatory Allowance Rs. 12-1/2, House Rent Allowance Rs. 20	••	2,447	
3		· • • ,	. 880	1
	One Houseman-Pay Rs. 70 per mensem, Dearness Allowance Rs. 45	••	1,265	•
	Total, expenditure	•••	5,527	•

The proposal involves total and annual expenditure of Rs. 5,527.

ITEM 53. Grant-in-aid to Bhil Sudhar Samiti, Dhulia.

Recurent	Rs.	10,000	Non-recurent	Rs Nil.3
Total	••• ,,	10,000	Ultimate annual recurrent	,, 10,000

Remarks.-The humanitarian work done by the Bhil Sudhar Samiti, Dhulia, in respect of providing medical relief in the Bhil area during the last twelve years has been appreciated by Government which has increased its grants from Rs. 750 in the beginning to Rs. 10,000 (non-recurring). The Samiti is providing medical relief and supplies medicines to school children in Bhil area without distinction of caste or creed and it is therefore, proposed to pay the Samiti from the next year grant in kind instead of in cash. In view of this the Samiti will be able to replenish its requirements of medical stores through the Civil Surgeon, Dhulia, who will arrange for the supply of medicines to it. For this purpose a lump sum provision of Rs. 10,000 per annum is proposed to be placed at the disposal of the Civil Surgeon, Dhulia, from the next year.

ITEM 54. Merging of the Gujarat States in the Province of Bombay-Taking over of the Medical Organisation of the Sabar Kantha District.

Recurrent	Rs. 2,34,937	Non-recurrent	) ) • •	Rs. Nil.
Total	" ~2,34,937	Ultimate annual recu	rrent	,, 2,24,486

Remarks.-As a result of the merger of States, a new district has been constituted called the Sabar Kantha District. A statement showing the names of hospitals and dispensaries in this district indicating proposals for their continuance or otherwise, the staff proposed for them and the scales of pay applicable to the proposed staff is attached.

The proposals involve an annual expenditure of Rs. 2,24,486 on average basis. The provision required during the year 1950-51 is Rs. 2,34,937.

мо-п Вк Н 2003—25а

.•				Staff Propos	sed.	
Serial No.	Name of Hospital or Dispensery.	Proposal of the S. G.	Designation.	No. of Appoint- ments.	Scale of pay.	Remarks
1	2	3	4	5.	6	7
,		· ·			Rs.	
1	Sir Pratap Hospital, Himatnagar.	Proposed to be conti- nued as a B.M.S. Class I charge.	B.M.S. Class I Office	r 1	350—30—650—E.B.—45— (Probationers Rs. 300 fo years)	1,100 r 2
			B.M.S. Class III Offic	ers 3 (1 Lady)	120-6-180-E.B8-26 E.B10-300.	0—
			Nurses Clerks	6 7	80-5-100 (2) 100-8-140. (5) 46-3-85-£.B4- 125-5-130.	
			Compounders	3	55385E.B4125- 5130.	-
			Peons Peon Ward-servants Sweepers Cooks	$\begin{array}{cccc} & 2 \\ & 1 \\ & 16 \\ & 6 \\ & 2 \end{array}$	30-1/2-35 30-1/2-35 30-1/2-35 30-1/2-35 (i) 30-1/2-35.	For the Medl. Store.
			Chowkidar Water-men Dhobis	$egin{array}{ccc}&1\&2\&2\&2 \end{array}$	(ii) 25 30—1/2—35 30—1/2—35 30—1/2—35	
2	Seth V. U. Hospital & Shri Maniben Amritlal Parikh Maternity Home, Idar.	To be continued as a B.M.S. Class II charge.	B.M.S. Class II Office	er 1	220—15—400—E.B.—20— 500—E.B.—25—650 (Pr bationers Rs. 200 for 2	
•			Woman B.M.S. Class Officer.	III 1	years). 120-6-180-E.B8-260 10-300.	
			Compounders	2	55-3-85-E.B4-125- 5-130.	-
	•		Dresser Ward-servants	$   \begin{array}{ccc}                                   $	301/235 301/235	
	•		Washer-man	1	30-1/2-35	
	c		Sweepers Water-woman (Par time)	2 rt- 1	30-1/2-35 (To be paid from contigencies.)	n-'
3	Bayad Dispensary	To be continued as a B.M.S. Class II charge.	B.M.S. Class II Offic	er 1	220-15-400-E.B20- 500-E.B25-650. (Probationers Rs. 200 fo	
			Compounder	1	2 years). 5535	-
•			Peon-Dresser Water-man (Part-tin	1 ae) 1	30-1/2-35 To be paid from continge	n-
			Sweeper (Part-time)	1	cies. To be paid from continge cies.	n-
4	Monghraj Disponsary	To be continued as a B.M.S. Class II charge.	B.M.S. Class II Offic	cer 1	220-15-400-E. B20 500-E.B25-650. (P. bationers Rs. 200 for	ro-

				owcoper (rate-time)	T
4	Monghraj Dispensary	••	To be continued as a B.M.S. Class II charge.	B.M.S. Class II Officer	1
				Compounder	1
				Peon-Dresser Water-man (Part-time)	1
				Sweeper (Part-time)	1
-5	Bhiloda Dispensary	••	To be continued as a B.M.S. Class III	B.M.S. Class III Officer	1
•			B.M.S. Class III charge.	Compounder	1
	•			Peon-Dresser Water-man (Part-time)	1 1
6	Vadali Dispensary	••	To be continued as a B.M.S. Class II charge.	Sweeper (Part-time) B.M.S. Class II Officer	1 1
				Compounder	l
				Peon-Dresser	I

#### · 1 1 Waterman (Part-time)

Sweeper (Part-time) .. 1

# bationers Rs. 200 for 2 years). 55-3-85-E.B.-4-125-5-130.

30 - 1/2 - 35To be paid from contingen-cies.

# To be paid from contingencies

120-6-180-E.B.--8-260-E.B.-10-300. 55-3-85-E.B.-4-120-5-130. 30-1/2-35. To be paid from contingen-To be paid from contingencies 220-15-400-E.B.-20-500-E.B.-25-650. (Pro-bationers Rs. 200 for 2

- years.) 55-3-85-E.B.-4-125-5-130. 30-1/2-35Rs. 6 to be paid from con-tingencies. Rs. 6 to be paid from con-tingencies.
- tingencies.

## 38, MEDICAL-contd.

.

\*

## MINISTER IN CHARGE—HONOURABLE DR. M. D. D. GILDER.

-

.

•

erial No.	Name of Hospital or	Proposal of the S. G.	·	Staff	Propos	ed.	Romarks
1	Dispensary.	3	Designation.		. of vint- nta.	Scale of pay.	IVOILIATEN
	 		4		5	6	7
7	Vijaynagar Dispensary .	To be subtinued as					
•	, d	. To be continued as a B.M.S. Coss III charge	•	heer	1	120-6-180-E.B8-260 E.B10-300.	)
			Compounder	••	l	553	
-			Peon-Dresser	••	1	30-1/2-35.	
8	Satlasna Dispensary	. Do	B.M.S. Class III Off	icer	1	120-6-180-E.B8-200 E.B10-300,	<b>-</b> .
			Compoundor	••	1	55-3-85-E.B4-125-	
			Peon-Dresser	••	l	5	
9	Ranasan Dispensary	Proposed to be closed	******	•••		*****	
0	Ilol Dispensary	Proposed to be converted	Medical Officer	••	1	75	
		into an S. M. P. Centre and to con-	Compounder	•••	1	55385E.B1125	
		tinue on the existing basis till then.	Peon-Dresser	, 1	L	5—130. 30—1/2—35.	
	•					, - <b>, -, -</b> , -, -, -, -, -, -, -, -, -, -, -, -, -,	
1	Sathamba Dispensary	To be continued as a B.M.S. Class III charge.	B.M.S. Class III Official	cer :	1	120-6-180-E.B8-260- E.B10-300,	-
		,	Compounder	•••	I	55-3-85-E.B4-125-	
			Peon-Dresser		1	5-130. 30-1/2-35	
			Sweeper (Part-time)	•••	1	To be paid from contin- genoics.	
2	Badoli Dispensary	To continue on the	Medical Officer			75	
		existing basis for the present. The question	Compounder	•••	1	55-3-85-E.B4-125- 5-130.	
		of its conversion into a combined Medical	Water-man (Part-tin		1	30-1/2-35 To be paid from contingen	-
		and Public Health . Unit will be considered			1	cios. To be paid from contingen-	
		later on in consultation with the D. P. H.			-	cios.	
		•				5	•
3	Chitroda Dispensary		Medical Officer	]	L	75	
		existing basis for the present. A B. M. S.	Peon-Dresser	3	<b>1</b> .	12	
		Class III officer will be posted when one	Water-man (Part-tin	ne) l	1	To be paid from contingen- cies.	
		becomes available.	Sweeper (Part-time)	1	L	To be paid from contingen- cies.	
£	Virpur Dispensary	Proposed to be closed	Vaidya	•••	1	65	
	1	provided it is admis- sible under the terms	Peon Water-man (Part-tin	• • •		11 To be paid from contingen-	
		of the donation.	WRCEI-MAIL (I BI C-UM		•	cies.	
		Pending this, it is to be continued on the	Sweeper	1	1	To be paid from contingencies.	•
		existing basis.			-		
5	Verabar Dispensary	To be continued on the	Modical Officer			75	
		existing basis.	Peon-Dresser Washer-man (Part-ti	ime)		11 To be paid from contin-	
			Water-man (Part-tin		1	cics. To be paid from contingencies.	
8	Choriawad Dispensary	Proposed so be converted		•		Rs. 2,248 per annum if an	
	·	into an S. M. P. centre.				allopathic type of centre is opened.	
T	Jaswantgadh Dispensary	To be continued as a	B.M.S. Class III Offic	or I		120-8-180-E.B8-260-	
		B.M.S. Class III charge.	Compounder	1		E.B10-300. 55-3-85-E.B4-125-	
			Peon-Dresser	1		4—130. 30—1/2—35.	•
3	Gorol Dispensary	Proposed to be closed		•••			
•	Champalapur Dispensary.	To be continued on the		· · _		75	•
	-		Peon-Dresser Water-carrier (Part-tip	1 me) 1		11 To be paid from contingoncies.	•

### 198

## 38, MEDICAL-contd.

## MINISTER IN CHARGE- HONOURABLE DR. M. D. D. GILDER.

			_		Sta	ff Prop	osod.	· · -
berial No.	Name of Hospital or Dispensary.	 •	Proposal of the S. G. –	Designation.	App	o. of point- ents.	Scale of pay.	Remark
1	2		3	<b>'</b> 4	ł	5	6	7 <sup>:</sup>
· · ·	· · · · · · · · · · · · · · · · · · ·		· · · · · · · · · · · · · · · · · · ·	<u> </u>		•••••	<u> </u>	
	• •			•			Ra.	·
20	Poshina Dispensary .	•••	To be continued as a B.M.S. Class fill charge.	B.M.S. Class III Offic Compounder		1	120-6-180-E.B8- 260-E.B10-300. 55-3-85-E.B4-125-	
		•	•	Peon-Dresser	•••	1	5—130. 30—1/2—35	
	•		<b>,</b>	Water-man (Part-tin	•	1	To be paid from contin- gencies.	· · · ·
	· ,•			Sweeper (Part-time)	••	1	To be paid from contin- gencies.	
21	Bamna Dispensary	•••	To be continued on the existing basis pending its conversion into a	Medical Officer Compounder Peon-Dresser	•••	1 1 1	75 15 11	
			combined Medical and Public Health Unit.	time).	Part- Part-	$\left. \begin{array}{c} 1\\ 1 \end{array} \right\}$	To be paid from contin- gencies.	- -
	<u>.</u>			time)		- <b>)</b>	, <b>p</b>	
22	Malpur Dispensary	••••	To be continued as a B.M.S. Class II charge.	B.M.S. Class II Offic	ær	1	220-15-400-E.B20- 500-E.B25-650(Pro- bationers Rs. 200 for 2	
			÷:	Compounder	•••	1	years). 55 <u>-</u> -3 <u>-</u> 85E.B4125→	
				Peon-Dresser Sweeper (Part-time)		1 1	5—130. 30—1/2—35 To be paid from contin- gencies.	
23	Vadgam Dispensary	•••	To be continued as a B.M.S. Class III charge.	B.M.S. Class III O	fficer	1	120-6-180-E.B8- 260-E.B10-300.	tur ti
	•		,	Compounder Peon-Dresser	•••	1	55-3-85-E.B4- 125-5-130. 30-1/2-35.	
			• • •	Sweeper (Part-time)	•••	1	To be paid from contingencies.	
24	Ambaliara Dispensary c	•••	Proposed to be closed	*****	٠	· ;• .	••••••	
25	Tintoi Dispensary	•••	To be continued as a B. M. S. Class III charge.		III	1	120-6-180-E.B8-260- E.B-10-300.	
				Compounder	••	•	55—3—95—E.B.—4—125— 5—130.	5 5 6 ¥ 5 5 1
			• • •	Peon-Dresser Sweeper (Part-time Water-man (Part-ti	 ) me).	$\begin{pmatrix} 1\\1\\1 \end{pmatrix}$	30-1/2-35. To be paid from contingen- cies.	
26	Mohanpur Dispensary	••	Proposed to be conver- ted into an S. M. P. Centre.	••••	·	<b>.</b> .	a an an an an an an an an an an an an an	Rs. 2,248 p annum if. Sillonat h
	•			1	•			type centre opened.
27	Sudasna Dispensary	••	To be continued on the existing basis. A B. M. S. Class III	Officer.	IIÌ	1	120—6—180—E.B.—8—260— E.B.—10—300.	-
			Officer will be posted if and when one becomes available.	•		1	55—3—85—E.B.—4—125— 5—130.	1 动 制
	· · · ·			Nurse Peon-Dresser		1 1	80 - 5 - 100. 30 - 1/2 - 35.	
28	Valasna Dispensary	••	To be continued on the existing basis.	B. M. S. Class Officer. Peon-Dresser	s. 111	1 1	120-6-180-E.B8-260- E.B10-300. 30-1/2-35.	

ITEM 55. Acquisition of land for the Leprosy Hospital, Ratnagiri.

Recurrent		Rs.	Nil.	Non-recurrent	Rs.	27,050
Total	· •	<b>،</b> ،،	27,050	Ultimate annual recurrent	••• ,,	Nil.

Remarks.—At present the inmates of the Leprosy Hospitals, Ratnagiri, have no facilities for doing agricultural work in the compound of the Hospital as the Hospital did not have land for the purpose. There is, however, about 6 acres of suitable private land adjoining the Hospital and it is proposed to acquire this land at a cost of Rs. 27,050. It is considered necessary that the Leprosy Hospital, Ratnagiri, should have some agricultural land attached to it in order to provide occupation for the inmates of the Hospital.

## 38, MEDICAL-concld.

MINISTER IN CHARGE-HONOURABLE DR. M. D. D. GILDER.

ITEM 56. Purchase	of Hospital	equipment.		$\mathbf{r}_{i} = \mathbf{r}_{i} \mathbf{r}_{i}$	,	
Recurrent	••	Rs.	Nil.	Non-recurrent	Rs.	46,000
Total	• •	•• ,,	46,000	Ultimate annual recurrent	••• ),	Nil,

Remarks.-Most of the existing surgical and other equipment in the Government Hospitals in Bombay and Poona has become very old and unserviceable, as very little has been spent on this item during the last seven or eight years. Extensive replacements of equipment have, therefore, become absolutely essential and new types of equipment and instruments are required to be purchased immediately in order to ensure the smooth and efficient working of these hospitals and to keep the teaching hospitals abrest of the times. It is estimated that a sum of over Rs. 51 lakhs is necessary to equip all the Government Hospitals in Bombay and the Sassoon Hospitals, Poona, properly, but as it is not possible to find all the funds required in one year, it is proposed to add to the equipment gradually by sanctioning special grants for the purpose annually. A special non-recurring grant of Rs. 46,000 is therefore proposed in the next years budget as shown below :---

						Rs.
(1) St. George's Hospital, Bombay	••	••	• •	••	••	21,200
(2) J. J. Group of Hospitals, Bombay	••	••	••	• ••	• •	9,550
(3) Cama and Albless Hospitals, Bombay	••	••	• •	••	••	5,150
(4) G. T. Hospital, Bombay	••	••	••	••	• •	3,125
(5) M. A. Podar Hospital, Worli, Bombay	••	••		••		2,825
(6) Sassoon Hospitals, Poona	••	••	••	••	••	4,150
					-	46,000
	. •				-	

ITEM 57. Appointment of a venereal diseases control demonstration team for Bombay State parallel to the team of the World Health Organisation.

$\mathbf{Recurrent}$	•••	Rs.	5,610	Non-recurrent	•••	Rs.	Nil.
Total	•••	••• ,,	5,610	Ultimate annual rec	urrent	••• ,,	Nil.

Remarks .--- In consonance with its general policy to combat diseases and its causes on a World-wide basis, the World Health Organisation has agreed to send a Venereal Diseases Demonstration Team to the Bombay Province for Veneral Diseases control in this State. The team will enter upon its duties in this State early this year. As already agreed to, the Bombay Government will be required to provide a parallel team to work along with the Demonstration team of the World Health Organization. As control of venereal diseases is an urgent problem in this State, the assistance of World Health Organisation for demonstration in the control of venereal diseases is quite necessary.

The proposal involves the following recurrent expenditure during 1950-51 :		Rs.
Honoraria to two Honorary Junior Venereal Surgeons at Rs. 85 per mensem each 85×2×11		1,870
Total	••••	1,870
Pay of Establishment—		
Two Technicians (1 for J. J. Group of Hospitals, Bombay and 1 for Cama and Albless Hospitals, Bombay) in the scale of Rs. $120-8-200-10-250$ $120\times2\times$	11	2,640
Total	•••	2,640
Allowances and Honoraria—		
Dearness allowance—		
Two Technicians at Rs. 50 per mensem each $\dots  \dots  50 \times 2 \times 11$	•••	1,100
$\mathbf{T}$ otal	•••	1,100
Total recurring expenditure during 1950-51		5,610
<b>Recurrent</b>	•••	3,96,482
Grand Total-38, Medical	at	73,050
Tetal	 ••••	4,69,532

#### 39, PUBLIC HEALTH.

### MINISTER IN CHARGE-HONOURABLE MR. G. D. VARTAK.

#### (To be Financed from the Special Development Fund.)

ITEM 58. Ameliorative measures for Backward Classes-slum clearance.

Recurrent		Rs. Nil.	Non-recurrent	Rs. 1,70,000
Total	••	,, 1,70,000	Ultimate annual recurrent	, Nil.

Remarks .- On the recommendation of the Ad Hoc Committee appointed by Government in 1942 for considering ways and means for ameliorating the conditions of the Backward Classes, Government decided to provide annually in the budget estimates an amount of Rs. 30,000 for slum clearance in Backward areas. The provision of Rs. 30,000 was first made in the budget estimates for 1943-44 and has since been made every year. In the year 1949-50 the provision of Rs. 30,000 was made in the budget as usual and an additional provision of Rs. 1,70,000 was also made as Government felt that the time had come to make a proper beginning in the matter of slum clearance in backward areas. On account of absence of proposals from local bodies it has not been possible to utilise the provision made every year, and so far, no progress has been made in the matter of slum clearance in backward areas. Recently some municipalities have come forward with their schemes of slum clearance for backward classes and the Board of Health has recommended that such municipalities should be paid grants in-aid up to 50 per cent. of the cost of the schemes. Government, therefore, feels that during the next year more municipalities would come forward to take advantage of this provision and undertake slum clearance schemes in their areas. Government proposes to make in the next year's budget a total provision of Rs. 2 lakhs including the usual provision of Rs. 30,000 for grants to municipalities for slum clearance schemes in Backward class areas. Additional funds to the extent of Rs. 1,70,000 will be thus necessary during the next year.

#### MINISTER IN CHARGE—HONOURABLE DR. JIVRAJ N. MEHTA.

ITEM 59. Additional temporary establishment for the office of the Public Health Engineer to Government.

Recurrent	••	Rs.	9,400	Non-recurrent	••	Rs.	Nil.
Total	••	• • >>	9,400	Ultimate annual recurre	ent	•• ,,	Nil.

Remarks.—It is proposed to sanction the mariginally noted additional establishment for the office of the Public Health Engineer to Government. In view of the recent re-organisation Establishment. Scale of pay. of the Public Health Engineer's Circle and the taking over of all Public Health Works of the merged states including those of Kolhapur and Rs. (1) Overseer 80--5--100-8-140-E.B.-Baroda, the work in the office of the Public Health Engineer to 10-220-E.B.-10-270 Government has increased considerably. In addition to the normal (2) Senior Clerk 140-10-190 •• supervision of construction works, preparation projects, and framing of (3) Typist 92-8-140 •• preliminary reports on numerous prospective schemes of water supply •• and drainage for District and Borough Municipality and Village

Panchayats of the Province, the office of the Public Health Engineer is entrusted with the work of scrutinising cases of schools buildings from sanitary and hygienic point of view and minor sanitary schemes. Besides this, the Public Health Engineer has to supervise and inspect the Public Health Schemes carried out by the different local bodies. The result is that the office is over worked and the establishment proposed for the office of the Public Health Engineer is, therefore, quite essential. The establishment will be sanctioned on a temporary basis for the period from the 1st April 1950 to the 28th February 1951 in the first instance. The average cost involved during the year 1950-51 # Rs. 9,400 as detailed below :---

Item.						Апеоний.
						Rs.
(a) Pay of Establishment	••	• •	••	••	••	6,700
(b) Allowances	••	••	••		••	2,700
					<u></u>	9,400
						```

ITEM 60. Remodelling the old distribution system at Kolhapur.

(4) Clerk

Recurrent	t	•••	Rs.	Nil.	Non-recurrent	•••	Rs.	59,900
Total	•••	·•••	••• ,,	59,900	Ultimate annual recurre	ent	••• ,,	Nil.

Remarks.-The distribution system at Kolhapur is very old and the sizes of pipe lines are small. Consequently there is great scarcity of water at certain tail end positions. It is, therefore, proposed to extend the pipe lines in such areas. There is a pressing demand from the public for water supply.

The work is estimated to cost Rs. 90,900 with secretariat charges at 1 per cent. The plans and estimates are under preparation. A provision of Rs. 59,900 is required for expenditure on the work during 1950-51.

## 39, PUBLIC HEALTH-contd.

## MINISTER IN CHARGE-HONOURABLE Dr. M. D. D. GILDER.

ITEM 61. Creation of additional posts of vaccinators for the newly added areas in Gujarat District.

Recurrent Total	••	Rs.	11,649	Non-recurrent	Rs.	Nıl.
	• •	•• »	11,649	Ultimate annual recurrent	••• ••	Nıl.

. Remarks.—As a result of the merger of States in Gujarat Districts, some new areas have been added to it. The vaccination work in the states areas has to be carried out regularly in order to avoid outbreak of small-pox and to protect the lives of persons and, therefore, the appointment of 6 additional vaccinators for the Gujarat Districts is absolutely necessary. It is, therefore, proposed to create 6 additional posts of vaccinators for the newly formed areas in Gujarat Districts for a period of one year in the first instance. The proposal involves the following expenditure :—

Pay of Estabhshment —								Rs.	n	
6 Vaccinators-Rs	.45-1-55-	-E.B1				$45 \times 6 \times 11$		2,970		- Р- - О
6 peons at Rs. 30-	-1/235		• •	••	••	30×6×11	•••	1,980		
		•				Total	-	4,950	0	0
Allowances and Honora	ra—						-		<u> </u>	
Permanent Travelling	Allowance_									
6 Vaccinators at R 6 Peons at Rs. 5‡		• •	••	••	••	26‡×6×11 5‡×6×11	•••	1,732 346		0 0
,	•		Total—	Permanent	t Travell	ling Allowance		2,079	0	0
Dearness allowance—										
12 Vaccinators (6) ar	nd peons (6)	at Rs. 3	ó per mensem		• •.	$35 \times 12 \times 11$	••	4,620	0	0
		•		Total–	-Dearne	ss Allowance	 • •	4,620	0	0
	· .	,	То	tal—Allow	ances ar	d Honoraria	 	6,699	0	0
					Total—	expenditure		11,649	0	0
TEM 62. Water supp	ly to Leper	Colony,	Kolhapur.	·· ·-	•		, <del>,</del>	•		
Recurrent		Rs.	Nil.	Non-re	ourrent	•••	F	Rs. 1,00,	000	,
Total	•••	••• ,,	1,00,000	Ultima	te annu	al recurrent	•••	N.		

Remarks.— There is a leper colony at Kolhapur, known as the Shenda Park Leper-Colony in which 115 lepers are accommodated. There is accommodation for 400 lepers in the colony but it has not been possible to utilise this accommodation owing to the difficulty of water supply. It has not been possible for Government to implement its Post-War Reconstruction Scheme regarding the establishment of leper colonies in this Province for want of suitable sites and it is considered that the existing leperhomes should be expanded to the fullest possible extent. The Public Health Engineer to Government was therefore asked to draw up a scheme for the supply of water to the Leper Colony at Kolhapur. While drawing up the Scheme, the Public Health Engineer found that the Tanners colony and other developing areas enroute, which are clamouring for supply of water, could also be included in the scheme. He has therefore drawn up a scheme for the supply of water to the Leper Colony. The Scheme is estimated to cost Rs. 2,38,800 and to bring in an annual revenue of Rs. 37,950. It is proposed to take up the work during the year 1950.51, and to make a provision of Rs. one takh in the budget estimates for 1950-51.

ITEM 63. Scheme for Malaria Control measures in Panch Mahals District.

•	Recurrent	•••	Rs. 4,47	7,000	Non-recurrent	•••	Rs.	53,000
	Total	•••	,, 5,00	,000	Ultimate annual recurre	nt	••• ,,	Nıl.

Remarks.— The question of successfully tackling malaria in this State has been engaging the attention of Government for several years. A permanent malaria organisation has been established in the State and it has carried out malaria surveys and started anti-malaria measures in Kanara, Dharwar, Poona and Thana Districts. Anti-malaria measures have also been started in the current financial year (1949-50) in the Districts of Ahmedabad, Bijapur and Kaira. The malaria survey in *Panch Mahals* was carried out during the year 1948-49 and comprehensive scheme for control in the *Panch Mahals* has been formulated. Panch Mahals is a backward District and the incidence of Malaria is very high. Survey work alone is of no benefit to the people unless it is followed by control measures. The expenses incurred on survey work, will therefore be wasted unless control measures are introduced, without delay. The malaria control schemes in operation in other Districts have brought great relief to the malaria stricken population for those Districts and there is a clamour for extending such schemes to the remaining **no-n Bk H 2003-26** 

#### 39, PUBLIC HEALTH-contd.

### MINISTER IN CHARGE- HONOURABLE DR. M. D. D. GILDER.

districts also. It would not therefore be advisable to postpone introduction of control measures in the districts which are already surveyed. The Government of Bombay while asking for assistance from the World Health Organization in the form of D. D. T. supplies either free of cost or at concession rates have informed the Govern. ment of India that this scheme is proposed to be included in the budget for 1950-51 and have subsequently given an undertaking that the scheme would be continued beyond 1950. These are schemes for urgent health improvement and they help in the grow more food campaign. It is, therefore, necessary to introduce the malaria control scheme without any delay as it is amply proved that the prevelance of malaria in the rural population greatly hampers the agricultural pursuits of the villagers. The scheme is proposed to be sanctioned for a period of two years in the first instance. The proposal involves the following recurrent and non-recurrent expenditure during the year 1950-51 :--- Rs. .... Pay of Officers-1 Medical Officer at Rs. 220 in the scale of Rs. 220-15-400-E.B. 20-500-E.B. 25-400-E.B. 650. (New recruits will not be allowed to draw increments during the probationery period of two years).  $(220 \times 1 \times 11)$ ••• 2,420 Special pay at Rs. 30 per mensem.  $(30 \times 1 \times 11)$  ... 330 ... 2,750 ومعتوتين أحصو Pay of Establishment-4 Assistant Medical Officers at Rs. 120 per mensem in the scale of Rs. 120-6-180-E.B.- $\delta$ - 200- E.B. - 10-300. (120 × 4 × 11) ... Special pay Rs. 20 per mensem. (20 × 4 × 11) ... Malaria Supervisors et Br. 100 in (1) ... ••• 5,280 2 Malaria Supervisors at Rs. 120 in the scale of Rs. 120-6-180-E.B.-8-260-E.B.- $10-300. (120 \times 2 \times 11) \dots \dots \dots \dots$ Special pay Rs. 20 per mensem. (20 × 2 × 11) \dots \dots \dots \dots 10-300. ( $120 \times 2 \times 11$ ) 2,640 440 4 Malaria (Sanitary) Inspectors at Rs. 92 in the scale of Rs. 92-4-120-E.B.-5-160. •••• •••• •••• •••• 4,048  $(92 \times 4 \times 11)$ 1 Senior clerk at Rs. 100 in the scale of Rs. 100-8-140-10-150.  $(100 \times 1 \times 11)$ 1,100 1 Clerk at Rs. 100 in the scale of Rs. 100-8-140.  $(100 \times 1 \times 11)$  ... 1,100 1 Clerk at Rs. 55 in the scale of Rs. 46-3-85-E.B.-4-125-5-130. (55 × 1 × 11) 605 3,630 11 Peons at Rs. 30 in the scale of Rs. 30-1/2-35.  $(30 \times 11 \times 11)$ 5 Drivers at Rs. 60 per mensem in the scale of Rs. 60-4-100.  $(60 \times 5 \times 11)$ 3,300 1,650 5 Cleaners at Rs. 30 in the scale of Rs. 30-1/2-35.  $(30 \times 5 \times 11)$  ... 12 Insect Collectors at Rs. 40 in the scale of Rs. 40-1-50-2-60.  $(40 \times 12 \times 11)$ 5,280 24 Havildars on pay Rs. 40 per mensem in the scale of Rs. 40-1-50-2-60 for 6 months. 5,760  $(40 \times 24 \times 6)$ ••• ••• ••• 120 Sepays at Rs. 30 in the scale of Rs. 30-1/2-35 for six months.  $(30 \times 120 \times 6)$ 21,600 ..... 57,313 Contractor Contractor • . • - - 4 or Rs. 57,300 . . . . 516 671 in round figures. Rs. . . . Compensatory allowance for loss of private practice for 1 Medical Officer at Rs. 50 per per . mensem.  $(50 \times 1 \times 11)$  ... 550 .... Compensatory allowance for loss of private practice for 4 Assistant Medical Officers at 1,320 🗆 Rs. 30 per mensem.  $(30 \times 4 \times 11)$  ... 1,870 Permanent Travelling Allowance 1,100 1 Medical Officer at Rs. 100 per mensem.  $(100 \times 1 \times 11)$ 550 Plus 50 per cent. increase ... . . . . . . 4 Assistant Medical Officers ]. 2 Malaria Supervisors and  $\stackrel{.}{\downarrow}$  at Rs. 27-8 per mensem each. (27-8×10×11) 3,025 4 Malaria Inspectors 550 5 Drivers at Rs. 10 per mensem each.  $(10 \times 5 \times 11)$ 5 Cleaners at Rs. 6-8-0 per mensem each.  $(6-8\times5\times11)$ --- 358 1,440 24 Havildars at Rs. 10 per mensem for 6 months per mensem each.  $(10 \times 24 \times 6)$ 4,320 120 Sepoys at Rs. 6 per mensem each for six (6) months.  $(6 \times 120 \times 6)$ 9,693 Plus 75 per cent. increase in Permanent Travelling allowance 7,269

figures.

18,610 in round

## 39, PUBLIC HEALTH- contd.

## MINISTER IN CHABGE-HONOURABLE DR. M. D. D. GILDER.

	TOMOOREDEE DR. HI. D. D	. GILDER.		
Irdinary Travelling Allowance—				Rs.
(As per Bombay Civil Services Rules) for	11 peons and 12 Insect Coll	ectors		3,150
Dearness Allowance—				0,200
	(1 00 1-)			
1 Medical Officer at Rs. 60 per mensem.	$(1 \times 60 \times 11)$	• •	••	660
4 Assistant Medical Officers at Rs. 50 per :	mensem each. $(50 \times 4 \times 11)$	***	••	2,200
2 malaria Supervisors at Rs. 50 per mense	m. $(50 \times 2 \times 11)$	• •	••	1,100
4 Malaria Inspectors at Rs. 45 per menser	a. $(45 \times 4 \times 11)$	••		1,980
3 Ulerks at Rs. 45 per mensem each. (45	$\times 3 \times 11$		•••	1,485
12 Insect Collectors at Rs. 35 per mensem	each. $(35 \times 12 \times 11)$		• •	4,620
5 Drivers at Rs. 45 per mensem each. (4)	$5 \times 5 \times 11$		••	2,475
15 Cleaners and 11 Peons at Rs. 35 per me	usem each. $(35 \times 16 \times 11)$	••	••	
24 Havildars and 120 Sepoys at Rs. 35 per	mensem each for six month	 18. (35×144×6)	••	6,160
,		16. (UUX144X0)	· ·	30,240
				50,920
	Total Allowances	and Honoraria	••	74,550
lecurrent-Contingencies-				·
D.D.T. approximately 90,000 lbs. at Rs.	3 per lb. Aromex 22 500 go	llons at Ra 1_&A .	107	
gallon. Soap 6,150 lbs. at Re. 1 per l	h	uone en Trei 1-0-0 h	001	9 40 400
Replacement and maintenance of equipme	nt such as numns hannals	hualasta ata (173).	••	3,00,000
are required frequently for replacement	at and maintenance as the	DUCKELS CLO. (1D	1686	
are required frequently for replacement hard use daily in the field)	te and maintenance as th	ey are put to v	егу	<b>-</b>
	•• •• ••		•••	5,000
Miscellaneous office contingencies, cost of	over-aus laboratory equip	ment, office rent	for	
head-quarters and sub-units etc.	•• •• ••	• •	• •	2,000
Maintenance of trucks at Rs. 300 per truc	k per month for 6 months.	(300×5×6)	••	5,400
			-	
				3,12,400
Contingencies-Non-recurrent-				
ton warmant				
Ion-recurrent— Cost of 3 trucks including body-building				N/ 004
		• •	<b>a</b> 1	36,000
100 pumps at Rs. 60 each	•••	* :	•• .	6,000
· 300 barrels at Rs. 30 each		• •	•••	9,000
Office furniture	•• •• ••	••	`	2,000
•				
An Andreas State and Andreas State and Andreas State and Andreas State and Andreas State and Andreas State and Andreas State and Andreas State and Andreas State and Andreas State and Andreas State and Andreas State and Andreas State and Andreas State and Andreas State and Andreas State and Andreas State and Andreas State and Andreas State and Andreas State and Andreas State and Andreas State and Andreas State and Andreas State and Andreas State and Andreas State and Andreas State and Andreas State and Andreas State and Andreas State and Andreas State and Andreas State and Andreas State and Andreas State and Andreas State and Andreas State and Andreas State and Andreas State and Andreas State and Andre Andreas State and Andreas Stat Andreas State and Andreas Andreas State and Andreas State and	Non-	recurrent cost	••	53,000
	Tota	l Contingencies		3,65,400
		•	·	
	Total expenditure	during 1950-51	· ·	5,00,000
	· ·			
TEM No. 64. Scheme for Malaria Control me	easures in West Khandesh	District.		
Recurrent Rs. 3,45	6,600 Non-recurrent	•••	Кв.	52,400
Tak-1				

L

Total ... ... ,, 3,98,000 Ultimate annual recurrent ... ,, Nil.

Remarks.-The question of successfully tackling malaria in this State has been engaging the attention of Government for several years. A permanent malaria organisation has been established in the State and it has carried out malaria surveys and started anti-malaria measures in Kanara, Dharwar, Poona and Thana Districts. Anti-malaria measures have also been started in the current financial year (1949-50) in the Districts of Ahmedabad, Bijapur and Kaira. The malaria survey in West Khandesh was carried out during the year 1948-49 and a comprehensive scheme for Malaria control in the West Khandesh has been formulated. Commulative child-hood spleen rate is 35 per cent. in West Khandesh. This rate shows the prevalence of a very high degree of endemicity of malaria in West Khandesh District. Survey work alone is of no benefit to the people unless it is followed by control measures. The expenses incurred on survey work will, therefore, be wasted unless control measures are introduced without delay. The malaria control schemes in operation in other Districts have brought great relief to the malaria stricken population of those Districts and there is a clamour for extending such schemes to the remaining districts also. It would not, therefore, be advisable to postpone introduction of control measures in the districts which are already surveyed. The Government of Bombay while asking for assistance from the World Health Organisation in the form of D. D. T. supplies either free of cost or at concession rates have informed the Government of India that this scheme is proposed to be included in the budget 1950-51 and have subsequently given an undertaking that the scheme would be continued beyond 1950. These are schemes for urgent health improvement and they help in the grow-more-food-campaign. It is, therefore, necessary to introduce the malaria control scheme without any delay as it is amply proved that the prevalence of malaria in the rural population greatly

мо-п Вк Н 2003-26а

### 39, PUBLIC HEALTH-contd.

### MINISTER IN CHARGE-HONOURABLE Dr. M. D. D. GILDER,

ø

hampers the agricultural pursuits of the villagers. The scheme is proposed to be sanctioned for a period of two years in the first instance. The proposal involves the following recurrent and non-recurrent expenditure during the year 1950-51:---

### Pay of Officers-

1 Medical Officer at Rs. 220 in the scale of Rs. 22	0-15400	-E.B20-500-E.	.B.—	
25-650. (New recruits will not be allowed	to draw	increments during	the	
probationary period of two years) $(220 \times 1 \times 11)$	•••	••••		2,420
Special pay at Rs. 30 per mensem. $(30 \times 1 \times 11)$	• • •	•• •••	•••	330

### Pay of Establishment-

	•			
	4	Assistant Medical Officers at Rs. 120 per mensem in the scale of Rs. 120-6-180-E.	B	
		$8-260-E.B10-300.$ ( $120\times 4\times 11$ )		5,280
		Special pay at Rs. 20 per mensem each. $(20 \times 4 \times 11)$	••• : ,	880
		Two Malaria Supervisors at Rs. 120 in the scale of Rs. 120-6-180-E.B8-2	60—	
		E.B. $-10-300$ . (120×2×11)	•••	2,640
		Special pay at Rs. 20 per mensem. $(20 \times 2 \times 11)$	•••	440
	4	Malaria Sanitary Inspectors at Rs. 92 in the scale of Rs. 92-4-120-E.B5-	160.	
		$(92 \times 4 \times 11)$	•••	4,048
	1	Senior clerk at Rs. 100 in the scale of Rs. $100-8-140-10-150$ . $(100\times1\times11)$	•••	1,100
	1	Clerk at Rs. 100 in the scale of Rs. 100–8–140. $(100 \times 1 \times 11)$	•••	1,100
	1	Clerk at Rs. 55 in the scale of Rs. $46-3-85-E.B4-125-5-130.$ (55×1×11)		605
	11	Peons at Rs. 30 in the scale of Rs. $30-1/2-35$ . $(30\times11\times11)$		3,630
	5	Drivers at Rs. 60 per mensem in the scale of Rs. $60-4-100$ . $(60\times5\times11)$	•••	3,300
	<b>5</b>	Cleaners at Rs. 30 in the scale of Rs. $30 - 1/2 - 35$ . $(30 \times 5 \times 11)$	•••	1,650
	12	Insect Collectors at Rs. 40 in the scale of Rs. $40-1-50-2-60$ . $(40 \times 12 \times 11)$	•••	5,280
	24	Havildars on pay Rs. 40 per mensem in the scale of Rs. $40-1-50-2-60$ , for six mon	ths.	
		$(40 \times 24 \times 6)$	•••	5,760
1	20	Sepoys at Rs. 30 in the scale of Rs. $30 - 1/2 - 35$ for six months $(30 \times 120 \times 6)$	•••	21,600
				• .

57,313

Rs.

2,750

or Rs. 57,300

· · · · · · · · · · · · · · · · · · ·			in r	ound figure
Allowances and Honoraria—				Rs.
Compensatory allowance for loss of private practice for 1 Me $(50 \times 1 \times 11)$	•••	••••	0. 	550
Compensatory allowance for loss of private practice for 4 Ass at Rs. 30 per mensem each. $(30 \times 4 \times 11)$	istant Me	ical Officers	•••	1,320
				1,870
ermanent Travelling Allowance-				
1 Medical Officer at Rs. 100 per mensem. $(100 \times 1 \times 11)$ 50 per cent. temporary increase		*** ***	· · · ·	1,100 550
4 Assistant Medical Officers, 2 Malaria Supervisors, and 4 Malaria Inspectors $\left. \right\}$ at Rs. 27–8–0 (27-8×10×11)	4 i i i	<b>***</b>	•••	3,025
5 Drivers at Rs. 10 per mensem each. $(10 \times 5 \times 11)$ 5 Cleaners at Rs. 6–8–0 per mensem each. $(6-8 \times 5 \times 11)$	* • *	•••	1.1 1.1	550 358
24 Havildars at Rs. 10 per mensem for 6 months. $(10 \times 24 \times 6)$ 120 Sepoys at Rs. 6 per mensem each for 6 months. $(6 \times 120 \times 6)$	***	•••	 	1,440 4,320
Plus 75 per c	ænt. temp	orary increase	<u>-</u>	9,693 7,269

.

Total Permanent Travelling Allowance

.

. . .

<sup>... 18,612</sup> or Rs. 18,610 in round figures.

## 39, PUBLIC HEALTH-contd.

.

MINISTER IN	CHARGE-HONOURABLE	DR.	M. I	D. D.	GILDER.
-------------	-------------------	-----	------	-------	---------

Ordinary Travelling Allowance-							Rs.
(as per Bombay Civil Service	Rules) for 11	peons and	l 12 Insect Co	ollectors	***	•••	3,150
Dearness Allowance							· · · · ·
1 Medical Officer at Rs. 60 pe	r mensem (	$1 \times 60 \times 1$	1)		•		660
4 Assistant Medical Officers a	t Rs. 50 per n	ensem ea	wh $(4 \times 50)$		***		3,200
2 Malaria Supervisors at Rs.	50 per mensei	$n = (2 \times 5)$	i0~11)	<b>X II</b> )	•••	•••	1,100
4 Malaria Inspectors at Rs. 4	5 per mensem	$(4 \times 45 \times$	(11)	* • •	•••	•••	1,100
3 Clerks at Rs. 45 per mensen	n each $(3 \times 4)$	$5 \times 11$		•••	•••	•••	1,485
12 Inspect Collectors at Rs. 3	5 per mensem	each (1	$2 \times 35 \times 11$			•••	4,620
5 Drivers at Rs. 45 per mense	meach (45)	$\times 5 \times 11$	,			•••	2,475
5 Cleaners and 11 peons at Rs	s. 35 per mens	em each	$(16 \times 35 \times 1)$	1)	•••		6,160
24 Havildars and 120 sepoys a	t Rs. 35 per n	ionsom ea	ch tor 6 mont	this (35 $\times$		•••	30,240
	-				·		50.090
				•			50,920
			Total Allowa	nces and	Honoraria	•••	74,550
ingencies—							
ngencies— Recurrent→							
DDT approximately 70,000 ll	os. at Rs. 3 pe	er lb.				)	
Aromex 17,500 gallons at Rs.			***	•••			2,00,000
Soap 5,250 lbs. at Re. 1 per lb			•••	•••	•••	}	<b>,</b> , , , ,
Replacement and repairs t	o equipment		is pumps, b		uckets, etc. (		
require frequent replacem	ent and ma	intenance	as they ar	e put to	very hard	daily	
use in the field)	•••	•••		•••	•••	•••	3,600
Miscellaneous office contingen		veralls la	bour, equipi	nent, offi	ce rent for	head-	
quarters and sub-units, etc.	, 200 1 1					•••	2,000
Maintenance of trucks at Rs.	300 per truck	per mont	h for six moi	1115 (300	X3X6)	***	5,400
						•	2,11,000
				·			
Non-recurrent—							
Cost of 3 trucks including bod	ly buildings	***	* * *	***	•••	•••	。 36,000
90 pumps at Rs. 60 each		•••	•••	•••	•••	•••	5,400
300 barrels at Rs. 300 each		•••	• • •	• • •		• • •	9,000
	•••	***	• • •	•••		•••	2,000
Office furniture							52,400
				Non-	recurrent cos	τ	02,100
					recurrent cos Contingencie		2,63,400

ITEM 65. World Health Organisation. Appointment of plague control demonstration team for Bombay State parallel to World Health Organisation Team.

Recurrent	•••	Rs.	38,638	Non-recurrent	Rs.	Nil.
Total	***	ور ۲۰۰	38,638	Ultimate annual recurrent	6.6 yg	Nil.

Remarks.—In consonance with its general policy to combat diseases and its causes on a World-wide basis the World Health Organisation has agreed to send a Plague Demonstration Team to the Bombay Province for plague control in this Province. The team will enter upon its duties in Sholapur District of this Province early this year. As already agreed to the Bombay Government will be required to provide a parallel team to work along with the Demonstration team of the World Health Organisation. As control of plague is an urgent problem in this Province, the assistance of World Health Organisation for demonstration in the control of plague is likely to be very useful.

The proposal involves the following recurrent expenditure during the year 1950-51 :---

Pay of Officers-								Rs.	
1 Plague Epidemiologist	, Class I sea	ale Rs. 350		-E.B45-	-1,100	$350 \times 11 \times 1$		3,850	
1 Entomologist-Class I	I scale Rs.	220-154	100E.B	-20500]	Е.В.	000111		<b>5</b> 490	
25-650	*	***	***	***	***	$220 \times 11 \times 1$	<u> </u>	2,420	-
					Total Pa	y of Officers		6.270	
						- <b>y</b>			

## 39, PUBLIC HEALTH—concld.

e

•

•

## MINISTER IN CHARGE-HONOURABLE DR. M. D. D. GILDER.

MINISTER I	N CHARGE-HONOURABLE	e Dr. M. D. D.	GILDER.	
Pay of Establishment-			. •	Rs.
1 Senior clerk in the scale of Rs. 1			100×11×1	1,100
1 Junior clerk in the scale of Rs.			$\dots 55 \times 11 \times 1$	605
4 Sanitary Inspectors-scale Rs. 9			$\dots 92 \times 11 \times 4$	
8 Field and Laboratory Technicia	ns in the scale of Rs. $40-$	and the second second second second second second second second second second second second second second second	$\dots$ 40×11×8	- 3,520
• 8 Peons on Rs. 30- <u>1</u> -35	4 <b>* *</b>	···	$\dots 30 \times 11 \times 8$	2,640
		Total Pay of	Establishment	11,913
• •	· ·	·	• • • •	······································
Allowances and Honoraria-	• . •			
	_	e netatet		
Dearness Allowance-	•	• •		• = • · · · · · · · · · · · · · · · · ·
1 Plague Epidemiologist at Rs. 70		•••	$ 70 \times 11 \times 1$	<u>1</u>
1 Entomologist at Rs. 60 per mens		•••	$\dots 60 \times 11 \times 1$	660
1 Senior Clerk at Rs. 45 per mense			$ 45 \times 11 \times 1$	495
1 Junior Clerk at Rs. 45 per mens		•••	$ 45 \times 11 \times 1$	495
4 Sanitary Inspectors at Rs. 45 pe			$\dots 45 \times 11 \times 4$	1,980
8 Field and Laboratory Technician	as at KS. 35 per mensem		$35 \times 11 \times 8$	3,080
8 Peons at Rs. 35 per mensem	••• •••	•••	$\dots$ 35×11×8	3,080
		Total Dear	mess Allowance	10,560
• • • • • • • • • • • • • • • • • • •		· · · · ·	•	*
House Rent Allowance-			•	
1 Plague Epidemiologist at Rs. 1'	7 8 D not monsoni		17101101	192-8
1 Entomologist at Rs. 10 per men			$17\frac{1}{2} \times 11 \times 1$ $10 \times 11 \times 1$	192-0
1 Senior Clerk at Rs. 7 per menser			M	77
1 Junior Clerk at Rs. 7 per menser			$  \frac{7 \times 11 \times 1}{7 \times 11 \times 1} $	77
4 Sanitary Inspectors at Rs. 7 per		•••	17.477.4	308
8 Field and Laboratory Technicia			$ 7 \times 11 \times 4$ 5 \times 11 \times 8	440
8 Peons at Rs. 5 per mensem		•••	$5\times11\times8$	440
		Total House ]	Rent Allowance	1,645
<b>Travelling Allowance</b> (lump sum)				5,500
	Tot	al Allowances	and Honoraria	17,705
	•			
Contingencies-	an an an		9.00 a.a.	الاختماد
Rent for buildings and Office and Other contingencies	Laboratory at Rs. 150 pe	r meńseni 	···· 150×11	1,650 1,100
· ;	· · ·			2,750
	Total recui	rrent expendit	ure for 1950–51	38,638
· · ·			e - 1	
		·		
	/	· -	Recurrent	8, <b>Š</b> 2,287
	Grand Total—39, Public	Health	Non-recurrent	4,35,300
			Tota	1 12,87,587
	•		L.	
			••••••	100 - 100 100 - 100 100 - 100 100 - 100

•

### 40, AGRICULTURE.

MINISTER IN CHARGE-HONOURABLE MR. M. P. PATIL.

ITEM 66. Making permanent the post of Statistician, Department of Agriculture in the B. A. S., Class I.

		•			,	
Recurrent	•••	Rs.	Nil	Non-recurrent	Rs.	Nil ·
Total	•••	••• ,,	Nil	Ultimate annual recurrent	••• ))	8,700

Remarks.—The post of Statistician, Agricultural Department was originally sanctioned in July 1945, for a period of five years, in the first instance for providing for effective technical supervision over (1) the work of erop-outting experiments for estimating the normal yields of all important crops in the State, (2) the compilation, analysis and collation of the statistical data in connection with the agricultural experiments and (3) the preparation of crop forecasts and the season and crops Report of the State. Statistics plays a very important part in modern experimental work and the advice and guidance of the statistician are required by agricultural officers engaged in research work in the State. As the need for the post of statistician is of a permanent nature, it is now proposed to make this post permanent from the 1st March 1950. The ultimate annual recurrent cost is Rs. 8,700.

Statistician, B. A. S., Class I, in the scale of Rs. 350-30-650-E.B45-1,100	•••	, Rs. 8,700	,ł
o Ttal	•••	8,700	, <b>'</b> ,
	-	<u> </u>	

ITEM 67. Enforcement functions under the Fruit Products Control Order, 1948, in the Bomhay Province.

Recurrent	•••	I	Rs.	22,324	Non-recurrent	•••	•••	Rs.	Nil
Total	•••	•••	"	22,324	Ultimate annual recur	rent	•••	,,	Nil

Remarks.—With a view to control the quality of fruit products manufactured in India, the Government of India have promulgated the Fruit Products Control Order, firstly under the Defence of India Rules and later continued under the Essential Supplies Temporary Powers Act. This Control Order seeks to control the quality of the various products manufactured in India on the basis of certain specifications which have been laid down. Since 1st July 1946, when the Control Order Scheme was enforced, the operation of this Order has rested with the Central Government. As development of agriculture and horticulture and of industries ancillary to it, like fruit preservation, is primarily a concern of the State Governments, the Government of India have with effect from the 1st March 1949, transferred to this Government the work of the enforcement functions under the Order as far as the Province of Bombay is concerned. The Government of India, however, continue to co-ordinate the activities in all the Provinces by suggesting and laying down quality standards and also handle other matters of all India importance such as imports and exports, tariff, freight, cess, etc.

	I.	Capital expenditure on a laboratory	•••	•••	••• :	•••	16,000
١	II.				-		
		(i) One Biochemist in the Bombay Agrice					
••		(ii) Two Agricultural Officers, in the grad	le of Rs. 21	0—10—300.	المراجع المراجع	· • •	
e,		(iii) One Agricultural Assistant, in t 4-125-5-140.				<b>.B.</b>	en la Mati
		( <i>iv</i> ) One Peon, in the grade of Rs. $30-\frac{1}{2}$	35.		•	• •	
	ÍII	. Inspectorial staff at Bombay up to 28th H	ebruary, 19	50, only-	• ·		n o prosid
	<u>^</u> :	(i) One Inspector of Fruit Products in t	he Bombay	Agricultura	al Service, C	lass II.	
		(ii) One Clerk, in the scale of Rs. 46-	3—85—E.Ĥ	34-125-	-5130.		
•		(iii) One Peon, in the scale of Rs. $30-\frac{1}{2}$		· ·	• *	•	

The staff mentioned above will have to be continued during 1950-51 and an expenditure of Rs. 22,324 will be required on its continuance during the next year. The details of the expenditure are given in the following statement.

Items, I	Provision for 1950-51 (from 1st March 1950 to 28th February 1951). 2	
I. Pay of Officers—	Rs.	The second second second second second second second second second second second second second second second second second second second second second second second second second second second second second second second second second second second second second second second second second second second second second second second second second second second second second second second second second second second second second second second second second second second second second second second second second second second second second second second second second second second second second second second second second second second second second second second second second second second second second second second second second second second second second second second second second second second second second second second second second second second second second second second second second second second second second second second second second second second second second second second second second second second second second second second second second second second second second second second second second second second second second second second second second second second second second second second second second second second second second second second second second second second second second second second second second second second second second second second second second second second second second second second second second second second second second second second second second second second second second second second second second second second second second second second second second second second second second second second second second second second second second second second second second second second second second second second second second second second second second second second second second second second second second second second second second second second second second second second second second second second second second second second second second second second secon
1. One Bio-chemist in the B. A. S., Class II, in the scale o Rs. 220-15-400-E.B20-500-E.B25-650.	f 2,640	Note.—As the post are not yet filled in, provision on the minimum of the scales has
2. One Inspector of Fruit Products in the B. A. S., Class II in the scale of Rs. 220-15-400-E.B20-500- E.B25-650	[, 2,6 <b>4</b> 0	been shown.
	5,280	

### 40, AGRICULTURE-contd.

Items.		Provision for 1950–51 (from 1st March 1950 to 28th February 1951).	Ro	marks.	: •
ou <sup>2</sup> . 1		2	3	۰. ۱	
· • • • • • • • • • • • • • • • • • • •					·,
		Rs.			
I. Pay of Establishment—		- <b>1</b> 0-0-0-1			i
1. One Agricultural Officer (trained in Bacteric scale of Rs. 210-10-300.	ology) in th	е 2,520			
2. One Agricultural Officer (trained in Chemi scale of Rs. 210-10-300.	stry) in the	в 2,520			•
3. One Agricultural Assistant in the scale of Rs —E.B.—4—125—5—140.	3. 5538	5 660			
4. One Junior Clerk in the scale of Rs. 46-3- 4-125-5-130 (Bombay), at Rs. 55 per		- 660			
<b>5.</b> Two Peons in the scale of Rs. $30-1/2-35$ (o and the other at Bombay).	ne at Poon	a 720			
	Total	. 7,080			i i
III. Allowances and Honoraria.			·	,	
1. Travelling allowance		. 750	1	· ·	•
2. Dearness allowance					
3. Compensatory local allowance for the staff at	t Bombay				
4. House rent allowance	• ••	. 1,164			
	otal	. 7,464		· ·	
					,
IV. Contingencies.				· · ·	•
1. Office expenses and miscellaneous		. 300			
2. Apparatus and chemicals		. 2,000			
3. Cost of samples collected for analysis	• ••	. 200		х	•
	Total	. 2,500			
Grand 7	Fotal .,	. 22,324			

### MINISTER IN CHARGE-HONOURABLE MR. M. P. PATIL.

ITEM 68. Continuance of the temporary post of Horticulturist to Government in the Bombay Agricultural Service, Class I on a permanent basis.

Recurrent	***	Rs.	Nil	Non-recurrent	•••	. Rs.	Nil
Total	•••	,,	Nil	Ultimate annual recurrent		• 23	13,200

Remarks.—The post of Horticulturist to Government in the Indian Agricultural Service, which was formerly held by Dr. G. S. Cheema, was held in abeyance on Dr. Cheema's appointment to officiate as Director of Agriculture, and a temporary post of Horticulturist to Government in the Bombay Agricultural Service, Class I, was created and Mr. S. R. Gandhi appointed to it from the 28th January 1946. The post of Horticulturist in Class I of the Bombay Agricultural Service has since been continued on a temporary basis and its present sanctioned period will expire on the 28th February 1950. It is now proposed to continue this post on a permanent basis with effect from the 1st March 1950. The main duties of the Horticulturist to Government are (i) teaching of Horticulture at the College of Agriculture, Poona, (ii) research work in horticulture and (iii) supervision of the horticultural work in the State. As these duties are not only very important but are also of a permanent character, it is essential to make the post permanent. The ultimate annual recurrent cost is Rs. 13,200.

ITEM 69. Scheme for improvement of farm-yard manure in villages.

53 E				
Recurrent	•••	Rs. Nil.	Non-recurrent	Rs. 14,54,060
$\mathbf{Total}$	•••	,, 14,54,060	Ultimate annual recurrent	*** 19 \$}

Remarks.—It is well known that our farmers prepare farmyard manure out of the daily wastes collected from their cattle byres, etc. In many cases, the method adopted by the farmers is unscientific and unhygienic, which needs to be improved to a great extent. The farm refuse such as weeds, stubbles, stalks and trash is either burnt or thrown

### 40, AGRICULTURE-contd.

## MINISTER IN CHARGE-HONOURABLE MR. M. P. PATIL.

away. Similarly the cattle urine which is very rich in nitrogen is almost completely wasted. Cattle dung is partially used for fuel purposes by most of the cultivators. The available dung and litter is either thrown in heaps or in irregular pits at any vacant place in the village near the cattle byre, thus spoiling the village sanitation.

The resulting manure is not only poor in quality but is quite meagre in quantity. The proper method of preparing farm-yard manure consists in utilising all the available farm and house-hold wastes, as bedding under the cattle, for absorbing the valuable urine.

With a view to improving the quality and output of farmyard manure in the State, Government has sanctioned, in October 1949, a scheme at an estimated cost of Rs. 35,14,177 spread over a period of two years and five months from October 1 of this year to February 29, 1952. The scheme is designed for improvement of cattle byres, conservation of all organic refuse from fields and villages and its use as bedding under the cattle for absorbing urine which is rich in nitrogen and systematic construction and filling of manure pits.

A subsidy of Rs. 2 will be granted for every new pit dug.

The scheme is calculated to produce about 1,05,00,000 tons of farmyard manure per year and to bring about an increase of 50 per cent. in the quantity and of 0.7 to 1.3 per cent. in the nitrogen content of the manure produced in the State. The additional production of foodgrains by application of the manure will be about 56,000 tons.

An amount of Rs. 14,54,060 as shown below, will be required for the scheme during the next year :----

(1)	Subsidy at Rs. 2 per pit	300	•••	=	•••	•••	•••	Rs. 14,00,000
(2)	Cost of leaflets, posters, s	-	be suppli	ed by the	Director		• •••	20,000
(3)	Pay of 4 analysts in the s samples		100—5—1 		-10—200 	for analyis	sing	4,900
(4)	Dearness allowance for 4	analysts at th	e sanction	ed rate		•••	***	2,160
(5)	Expenditure on demonstr	ations at the	rate of Re	. 1,000 pe	er district		•••	27,000
		١				Total		14,54,060

The scheme is essential in the interests of the Grow More Food Campaign.

ITEM 70. Sanctioning certain additional staff on a temporary basis for the office of the Director of Agriculture.

$\mathbf{Recurrent}$	•••	Rs.	Nil	Non-recurrent	Rs.	25,080
Total	•••	••• 39	25,080	Ultimate annual recurrent	••• ,,	Nil

Remarks.—As a result of the considerable increase in work in the office of the Director of Agriculture owing to the rapid expansion of the Agricultural Department during the last 5 years and owing to the creation of 8 additional districts in the State, due to the merger of the States, the present staff is found to be inadequate. The following additional staff is, therefore, proposed to be sanctioned from the 1st April 1950, up to the 28th February 1951, in the first instance :—

- (1) 4 Senior Superintendents in the scale of Rs. 220-10-300.
- (2) 3 Assistant Superintendents in the scale of Rs, 100-8-140-10-150.
- (3) 5 Senior clerks in the scale of Rs. 100-8-140.

The cost during 1950-51 will be Rs. 25,080 as shown below :---

I.	Pay of Establishment— (1) 4 Senior Superintendent	s in the grad	le of Rs. 22	20—10—	300	•••	R5. 9,680
	(2) 3 Assistant Superintende	ents in the s	cale of Rs.	100-8-	-14010150	•••	3,300
	(3) 5 Senior clerks in the sca	ale of Rs. 10	0	•••	•••	•••	5,500
			Total,	Pay of	Establishment		18,480
II.	Allowances and Honoraria-						
	Dearness allowance		***	•••	•••	•••	6,600
		• •		•	Grand Total		25,080
		-			Rounded to	•••	25,100

#### 40, AGRICULTURE-concld.

#### MINISTER IN CHARGE—HONOURABLE MR. M. P. PATIL.

ITEM 71. Appointment of staff for work in connection with the Agricultural Census.

÷	Recurrent		Rs.	30,020	Non-recurrent	Rs.	2,000
'	Total	•••	••• ,,	32,020	Ultimate annual recur <sup>r</sup> ent	••• ,,	Nil

Remarks.-The F. A. O. intends to conduct a world Agricultural Census in 1951. The Government of Bombay has already agreed to participate in this Census. The Director, Bureau of Economics and Statistics has been vested with the responsibility for all work relating to the organisation of the Agricultural Census including the, Livestock Census. He will work in close co-operation with the Statistician, Department of Agriculture and will be responsible for maintaining liaison with the Government of India and for the necessary administrative measures. It is proposed to appoint extra staff only where absolutely necessary for work in connection with the Census. The total estimated cost on account of the Census will be Rs. 4 lakhs as shown below :--

•	(1) Cost of the extra primary staff	•••	***		•••	•••	Rs. 66,700
•	(2) Cost of the Supervisory staff		•••	•••	•••	•••	1,85,400
	(3) Cost of the office staff	•••	•••	***	•••	•••	72,900
	(4) Contingencies	•••	•••	•••	•••	•••	75,000
,					Total	•••	4,00,000
			·	,		-	

The Government of India has been approached with a request to share 50 per cent. of the total expenditure to be incurred on the Agricultural Census.

It is necessary to appoint some staff from the 1st January 1951, especially the staff connected with the training of talathis and some of the headquarters staff. The following staff is proposed to be appointed to begin with from the 1st January 1950 :=

...(1) 1 Deputy Director, Bureau of Economics and Statistics in the scale of Rs. 440-30-650-45-920.

(2) 4 Statistical Officers in the scale of Rs. 300-20-600.

(3) 2 Assistants in the scale of Rs. 120-10-200-E.B.-10-250.

The estimated cost on account of this staff during 1950-51 will be Rs. 32,020 as shown below :---

		¥
	Pan	of Officers_

Pay of Officers—			•	·		Rs.
(1) 1 Deputy Direct		omics and S	tatistics	•••	• • •	880
(2) 4 Statistical Office	cers	•••	• • •	***	***	2,400
						3,280
Pay of Establishment—	. <b>.</b> •	<b>.</b> .		=.		
(1) 2 Assistants (2) 6 Clerks	• • •	•••	•••	•••	•••	480
(2) O Clerks	••••	•••	•••	***	•••	900
,						1,380
Allowances and Honorari	ia—			•		
Dearness Allowance	••••	•••	•••	***		1,360
Travelling Allowand		•••	***	•••	•••	6,000
•* • • • ••• •••	· <u> </u>		· · .	Total	•••	7,360
Contingencies-						
OUT OF Printing of forms, s	tationery and 2 cal	culating mac	hines, etc.		•••	20,000
and a second second second second second second second second second second second second second second second			G	rand Total		32,020
	• • •					
						Rs.
6.3 B	•		Recurrent	***		52,344
• • • • • • • • • • • • • • • • • • •	and Total—40, Agri	culture	{ Non-recurre	ent		14,81,140
			Tot	tal		15,33,484

### 21<u>7</u>

## 41, VETERINARY.

#### MINISTER IN CHARGE-HONOURABLE MR. M. P. PATIL

ITEM 72. Grant of extra mural training allowance to the students at the Bombay Veterinary College, and the bar

Recurrent	•••	Rs.	7,000	Non-recurrent	Rs N.N.I.
Total	•••	•••	7,000	Ultimate annual recurrent	R & with off star Well

Remarks.—In order to give practical training in animal husbandry under the revised course of studies for B.So. (Vety.) degree of the Bombay University, extra mural training for a period of three months has been made compulsory during the 3rd and 4th year of the course before a student can appear for the final year examination of the veterinary course. The students are required to go for extra mural training to various dairy cattle breeding farms, etc., at Malad, Palghar, Poona, etc. From previous experience, it is found that it is difficult for the students to manage this expenditure within the amount of stipend. It is, therefore, proposed to grant, each year, to students in the 3rd and 4th year of the B.Sc. (Vety.) degree course, Rs. 50 per mensem each *extra* during the period of mural training for three months and also III Class Railway fare and actual bus fare for journey in this connection. The expenditure involved on account of this proposal, during the year 1950-51, will be Rs. 7,000 as shown below :---

lowances,	Honoraria, etc.—		· ••*	*** * *	nd Research.	r as i es passe	H. C Rs. W.
Fretro v	ours training	llowence et	"Ra' 50 nor	monsom to	doch etudent	for three / h	tree to deal?
montl	is and also III	Class Rail	waý fare an	d actual bus	fare for jour	ney in this	i i an ann d'ann. Ta chuirteachtacht
conne	ction	•••	•••	**** SEP1+12*	Stars Face Cat	And Ball to 24	7,000
	•••	,					
· · · · · ·	••• 	Г Г <b>у</b>		N	•	Total	7,000

ITEM 73. Scheme for introduction of breeding by artificial insemination for rapid improvement of livestock.

Recurrent	•••	 . Rs. 39,678	Non-recurrent	Rs.	49,280
Total Charles	•••	 . ,, 88,958	Ultimate annual recurrent		Nil.

Remarks.-Artificial Insemination has 'come to be 'recognised as the most scientific and expeditious method of breeding improved livestock of the desired type. The method is being successfully employed for improvement of all kinds of livestock in Europe as well as in America and the process may be said to have passed the experimental stage. It is, therefore, proposed to introduce this remarkable method of building up improved livestock in our State. Government has accordingly decided to start an Artificial Insemination Service Scheme. To extend the benefits of the service, it is proposed to open centres and sub-centres in various intensive dairying and cattle breeding tracts of the State. Since survey work of Poona proper and of the villages round about supplying milk to Poona has been completed by the Dairy Development Section of the Agricultural Department it is proposed to start the work of artificial insemination by opening a centre at Poona (at the Boat Club buildings, Kirkee) and then slowly to spread the service to other parts of the State. In addition there will be two more artificial insemination centres one at Aarey and the other at Anand. The work of these centres will be co-ordinated by the proposed main centre at Poona. It is estimated that there are about 10,000 animals in Poona and the round about villages. In the beginning, one-third of this number, i.e., about 3,000 animals, would be brought under the scheme. The cost of the scheme is estimated at Rs. 1,75,878 (non-recurring Rs. 49,280 and recurring Rs. 1,26,598) spread over a period of three years. It is proposed to charge a fee of annas 8 for members of co-operative societies and Re. 1 for non-members for each animal receiving service under the scheme. The total cost involved during 1950-51 will be Rs. 88,958 as shown below :----

				•	1		Rs.
Pay of Establishment- 2 Assistant Artificial In	seminatio	on Officers i	n the grade	of Rs. 210-			5,04
<ol> <li>Veterinary Assistant 200 plus special pa</li> <li>Clerk-cum-Laborator</li> <li>Stockmen in the grad</li> </ol>	Surgeon i y of Rs. 3 y Assistan le of Rs. 5	n the grade 0 per mens 1t in the gra 15	of Rs. 80 em de of Rs. 4	-51008-  6385	—140—Е.В  Е.В.—125–		1,56 66 1,98
3 Peons in the grade of	<b>Rs. 30</b> ]	1/235	***	***	<b>* * *</b>	***	1,08
							10,3
•		•				2 2011	
Allowances, Honoraria, etc Travelling allowance	<u>ند</u> ه • ه		***		***		1,9
Dearness allowance	à	•••	•••	, ***	•••	***	5,4
House rent allowance			640 ·		***	***	87
						•	8,2

! .

## 212

•

## 41, VETERINARY-contd.

## MINISTEB IN CHARGE-HONOURABLE MR. M. P. PATIL.

-							Rs.
Recurring— •							
Office expenses and Misce	llaneous	•••	•••	•••	•••	***	1,00
Feeding Charges of bulls	•••	• • •		•••	•••		8,64
Running expenditure of n	notor van	• • •	•••	•••	•••		4,00
Labour daily and monthly	У	•••	•••	•••	•••		2,79
Dearness allowance to lab				•••	•••	• • •	3,78
Water supply charges, ma	nures, seed	is and other	r consuma	able stores	•••	•••	40
Reference books and perio	odicals	•••	* <b>*</b> , <b>*</b>	•••	•••	•••	50
				·			21,11
<b>.</b> .						,	·
Ion-recurring-					`		÷ i
Additions and alterations	to the shee	is at the Bo	oat Club		•••	•••	<b>6,</b> 00
Cost of pedigree bulls	•••		•••	•••	•••	• • •	8,40
Cost of bull yard equipme	nt	•••	•••	***	•••	•••	4,00
Cost of motor van	•••	•••	•••	* • •		•••	12,00
Cost of 4 cycles	•••	•••	•••	•••	• • •	•••	88
Cost of laboratory and ins			•••	•••	•••	•••	14,000
Furniture for office, labora	tory and s	ub-centres	•••	•••	•••	•••	4,00
							49,280
				•	Grand Total	•••	88,958
				· .	Grand Total	I	
	<b>C</b> 1			Recu	urrent		46,678
	Const The	tal—41, Ve	toringry	J Non	-recurrent		49,28(
	бгада 10	val	uorinar y	j Non	TOOUTION		· ±0,200

.

95,958

•

;

:

#### 42, CO-OPERATION.

## MINISTEB IN CHARGE—HONOURABLE MB. M. M. NAIK NIMBALKAR.

ITEM 74. Assistance to meet expenditure on cost of secretaries of Rural Credit Societies.

Recurrent	•••	Rs.	4,17,000	Non-recurring	Rs.	Nil.
Total	•••	••• »,	4,17,000	Ultimate annual recurrent	••• 11	Nil.

Remarks.—In paragraph 5 of Chapter VII of its report, the Agricultural Credit Oragnisation Committee has recommended that Government should contribute towards the cost of the salaries of the secretaries if the Societies are unable to do so on condition that Societies registered on unlimited basis distribute no dividend in respect of the years for which grants are given and contribute all they can towards their secretarial expenditure without increasing their lending rate beyond 6.25 per cent. The Committee has further recommended that this assistance should be available for a period upto the first ten years of their existence. After careful consideration of the proposal submitted by the Registrar of Co-operative Societies and Director of Agricultural Marketing and Rural Finance in this connection, Government has approved the following proposals for two years in the first instance and directed that the position of rural credit societies after the end of the Co-operative year 1950-51 should be reviewed with a view to seeing whether any modifications are necessary in the light of the experience gained :—

A grant to the extent of one per cent. of the total working capital of the primaries should be placed at the dispos of the Registrar at the beginning of the Co-operative Year commencing from 1st July 1950 and the Registrar empowered to give subsidy as indicated below upto a maximum of 2.5 per cent. of their working capital :---

(a) Societies which are of not more than 10 years' standing at the commencement of the Co-operative Year, in respect of which assistance is claimed, will be eligible for a subsidy towards their secretarial cost with effect from 1st July 1949, subject to the condition that the contribution to the Reserve Fund by such societies shall not exceed one per cent. of the working capital for the years in respect of which the subsidy is granted;

(b) Societies which are of more than 10 years' standing will be eligible for a similar subsidy for a period of five years, beginning with 1st July 1949, subject to the condition that the assistance so made available shall be limited to the actual deficit i.e. deficit arrived at without contributing anything towards the Reserve Fund for the years in respect of which the assistance is claimed.

(c) In case of societies with limited liability, subsidy on the above scale shall be granted subject to the condition that the provision for payment of dividend of their share capital shall not exceed the Bank rate or 3 per cent. per annum, whichever is less for the years in respect of which subsidy is granted.

2. The total expenditure on the above account estimated on the basis of one per cent. of the total working capital of the rural primaries is Rs. 4,17,000 per annum and grants will be payable to the Societies after 30th June 1950.

ITEM 75. Establishment of an industrial school in Nasik District under the Backward Class Scheme.

#### (To be financed from the Special Development Fund.)

Recurrent		Rs.	31,868	Non-recurrent	Rs.	<b>9,</b> 50 <b>0</b>
Total		••• 33	41,368	Ultimate annual recurrent	, ••• <b>9</b> 9	Nil.
	_			1		

Remarks .- At present five peripatetic demonstration parties namely :--

- (i) Cane and bamboo demonstration,
- (ii) fibre demonstration,
- (iii) wool weaving school,
- (iv) leather working school,
- (v) lacquer work,

are working in Nasik District under the Backward Class School. The wool weaving and lacquer work demonstration parties are not considered suitable to Backward Classes and are proposed to be abolished. It is proposed to replace them by a stationary industrial school where training in the following subjects is to be imported :---

- (a) Tailoring.
- (b) Carpentry and Smithy.
- (c) Bee-keeping.

The school will be established for a period of one year in the first instance.

The following expenditure will be required for the scheme during 1950-51 :	
Recurring-	Rs.
<ul> <li>(a) Pay of staff—</li> <li>(i) Tailoring Class Instructor on Rs. 72 per month in the scale of Rs. 72—4—100</li> </ul>	864
(ii) Carpentry and Smithy Class—	1.000
One Headmaster on Rs. 100 per month in the scale of Rs. 100-5-150 One Assistant Demonstrator (Blacksmith and Carpenter) on Rs. 72 per	1,200
month in the scale of Rs. 72-4-150	86 <b>4</b>
(iii) Bee-keeping One Fieldman on Rs. 55 per month in the scale of Rs. 55385	660
(iv) Office Establishment—	660
One Clerk for the Institute on Rs. 55 in the scale of Rs. $46-3-85$ One Peon on Rs. 30 in the scale of Rs. $30-\frac{1}{2}-35$	360

# MINISTEE IN CHARGE-HONOURABLE ME. M. M. NAIK NIMBALKAR.

							Rs.	
	(b) Allowances and Honoraria—							
	Dearness Allowance	•••	•••	•••	•••	•••	3,120	
	Travelling Allowance	•••	•••	•••	· _•••	_ ••• , •	<b>4</b> 00	
	Special pay for supervisor to	be appoint	ed from am	ongst the ir	structor at	Rs. 20	<b>.</b>	
· ·	per month	•••	•••	•••	•••	•••	240	
·.							3 760	-
							3,760	
;	(c) Contingencies—			•				-
	Rent, sweeping and other m	iscellaneous	charges	•••	•••	•••	1,000	
	Raw materials and petty suj		•••	•••	•••	•••	4,000	1
	Stationery and other petty e		•••	•••	•••	•••	300	•
	Unforeseen miscellaneous(	harges	•••	•••	***	•••	200	•
•,							5,500 `	• • •
	(d) Scholarships to be awarded du	ring the year	·					<b>1</b>
	60 scholarships at the rate of			month if th	ne school is	esta-		
i	blished in rural or urban a			•••	•••	•••	18,000	
ι.		-	•					
,				$\mathbf{Tot}$	al, Recurrin	ug	31,868	
Na	m-recurring—							
	(i) Tailoring Class-Sewing Mach	ines Scissors	s, Furniture	, etc. ·	<b>* • •</b>	***	3,500	
	(ii) Carpentry and Smithy Class-	-Handtools,	, fitments, b	athes tools	etc. first ai	l box	4,000	
	(iii) Bee-keeping Class-Appliance	es, tools, hi	ves, etc.	•••	• • •	•••	1,500	
	(iv) Furniture for office staff	•••	•••	•••	•••	•••	500	
· ;					$\mathbf{Tot}$	al	9,500	
• • *	• •							

TEM 76. Opening of a Flaying Centre in Jamner Taluka of East Khandesh District, and four more such centres in other districts.

Recurring .	•••	Rs.	17,100	Non-recurring	Rs.	41,300
' Total '	• • •	••• >>	58,400	Ultimate annual recurring		Nil.

Remarks.—With a view to ensuring scientific disposal of dead cattle and using it to the best advantage, Governsent has already accorded sanction for the opening of five flaying centres at the places mentioned below :---

(1) Near Poona City.

ŧ

- (2) Vaduj, District Satara.
- (3) Kalyan, District Thana.
- (4) Godhra, District Panchmahals.
- (5) Bhestan, District Surat.

. It is proposed to open a similar Centre at Jamner in East Khandesh District and four more centres in other uitable districts for a period of 2 years in the first instance. The centres are expected to be paying from the first ear to the extent of Rs. 800 each after meeting the cost on establishment and depreciation etc. The following provision is required for each of the centre for the purpose for the year 1950-51.

Non-rec	urring—							Rs.
1.	Land 1 acre (Governme	nt land if	possible)	•••	•••	***	•••	800
2.	Special platform with sl	ned (dimer	nsion of the p				•••	500
3.	Store-room for storing	hides, salt	, fuel and oth	er materi	als (15 $'  imes$ )	l0') with ca	st iron	
	sheets in both the ca	ses		•••		•••	•••	2,000
4.	Shed for bullocks etc.		• • •	•••	•••	•••	***	500
5.	Well	•••	•••	***	•••		• • •	2,000
6.	Bullock cart	•••	***	•••	•••	•••	•••	500
7.	Bullock pair for the car	t to be use	ed for transpo	rt of dead	l cattle, etc.	•••	• • •	600
8.	Tools and equipment-fit	ying kniv	es, beams, sha	arpeners,	Brass boilin	g pans for 1	ender-	
•	ing tallow and tin co	ontainers a	and furniture			•••		200
9.	Working capital for rav				under P. L.	A.)	•••	1,160
	· .			Total	non-recurri	ng expendit	ure	8,260 ×5

41,300

#### MINISTER IN CHARGE-HONOURABLE MR. M. M. NAIK NIMBALKAR, I Recurring-Pay of staff-Rs. 1 Head flayer at Rs. 60 per mensem in the grade of Rs. 60-3-75 720 • • • 1 Assistant Flayer at Rs. 50 per mensem in the grade of Rs. 50-2-60600 ... ... 1,320 II Allowances and Honoraria-(a) Dearness allowance to the staff 720 ... ••• (b) Travelling allowance (ordinary) ... ... • • • 100 • • • • • • 820 III Contingencies— (a) Fodder to the bullocks ... 1,080 ••• (b) Postage stamps and Stationery, etc. ... 100 • • • ... (c) Petty expenses, repairs, etc. 100 ••• ... ... 1,280 ... Total recurring expenditure ... 3,420 ×5 Total recurring and non-recurring estimated expenditure for one year. 17,100 Non-recurring for 1st year 41,300 ... Recurring for 1st year 17,100 ... ... ... ... ••• **Grand Total** 58,400 •••

ITEM 77. (	Continuance o	of the Dyeing and Printin	g Demonstration Parties on u	lanen	t basis.	
Recurren	nt	Rs. Nil.	Non-recurring	•••	Rs.	Nil.
Total	•••	••• ,, ,,	Ultimate Annual rec	ourring	••• ,,	11,704

Remarks.—Two Dyeing and Printing Demonstrations—One in the Northern and one in the Central Division were organised in the year 1937 to give practical demonstrations and training in the modern methods of dyeing and printing to dyers and printers in the villages. These parties did and have been doing very useful work at all the Centres they have visited. There are yet many other Centres where it is necessary to give training to dyers, printers and weavers. The dyeing and printing industry is gradually developing due to changing tastes of the public and conditions of the market. These parties will have to continue their attempts to stabilise the industry on a cottage and village scale through the medium of the artisans who are always in need of getting themselves acquainted with the proper and scientific training. As these parties are being continued from time to time since 1937, it is necessary to sanction them on a permanent basis. It is therefore proposed to make the parties permanent and to sanction the staff attached thereto on a permanent and pensionable basis.

				Rs,
(a) Pay of Staff- Two Dyeing Masters-scale Rs. 90-5-130				2,760
t wo Dyeing Masters-Scale Rs. 50-5-130	***	***	• • •	2,100
Two Manual Assistants-scale Rs. 50-2-60	• • •	•••	•••	1,344
			Total	4,104
(b) Contingencies—				
Raw materials, rents, sweeping charges, etc.	•••	•••		3,000
(c) Scholarships and prizes to artisans	•••	•••	•••	4,600
		Tot	al	11,704

### **215**

.

#### MINISTER IN CHARGE-HONOURABLE MR. M. M. NAIK NIMBALKAR.

- 1

ITEM 78. Scheme for organisation of 2 Wool Industries Works Centres.

Recurrent		Rs.	14,640	Non-recurrent	Rs.	69,000
Total	•••	37	83,640	Ultimate annual recurrent	••• );	Nil.

Remarks.—Government had appointed a Committee under the Chairmanship of Mr. Manu Subedar, M.L.A. (Central) to consider and report to Government on measures necessary for promotion of rural handicrafts and industries. The Committee under Chapter 4 of its report recommended that village industries centres should be established in selected villages. The scheme in question is on the lines recommended by the Committee. The two wool works centres to be opened at Jumnal and Javla in the districts of Bijapur and Sholapur respectively will be training *cum*-production centres. To begin with it is proposed to train 80 persons in each of the two centres on payment of daily wages—to be considered as stipends during the period of training for three months. These centres are expected to become self-supporting within a period of three years.

The Scheme is proposed to be sanctioned for two years in the first instance in order to enable Government to review the position and then to continue it further. The details of expenditure are as below :---

tc. 	••••	•••	•••		20,000 40,000
•••					-
	***	•••	•••		40.000
					±0,000
	•••	•••	•••	•••	9,000
			Total	•••	69,000
		· · · · ·		Total	Total

(I) Pay of the staff-

per mensem 1,320		<ol> <li>(1) Two Managers at Rs. 95 per mensem each in the grade of R</li> <li>(2) Two Instructors in the grade of Rs. 70—3—85 at Rs. 70 per</li> <li>(3) Two Carpet-masters in the grade of Rs. 75—3—100 at Rs. 75</li> <li>(4) Two clerks in the grade of Rs. 46—3—85—4—120—5—130</li> </ol>	mensem per mense	••• em.	2,280 1,680 1,800
	С.	per mensem		•••	1,320 720
Total 7,800		na se en en en en en en en en en en en en en	Total	••••	7,800

(II) Allowances and Honoraria—

(1) Dearness Allowance (2) Travelling Allowance	•••	•••	•••	•••	•••	<b>3,960</b> 480
				Total	•••	4,440

(III) Contingencies—

	Rent, sweepin	ng charges, r	epairs, pos	tage etc. at	; Rs. 100 j	oer mensem fo	r each	
	centre		•••	···		•••	•••	2,400
• :						Total Recurri	ng	14,640
• • •			• • •	•••	- · · · · ·	Grand Tot	tal	83,640

ITEM 79. Organisation of three peripatetic training Units for development of unglazed pottery industry.

Recurring	•••	••	. Rs.	16,068	Non-recurring		Rs.	6,000
Total	***	••	• >>	22,068	Ultimate annual recurring	•••	,,	Nil.

Remarks.—It is proposed to start three training Units for the development of village pottery in this State for a period of three years in the first instance. The potters follow old methods and there are at present a very few organisations of village potters. By opening training Centres it is expected that the potters will be able to utilise improved methods and it will ultimately help in improving the economic conditions of village potters. Some of these units will be attached to the existing glazed pottery training Centres.

## 42, CO-OPERATION-contd.

## MINISTER IN CHARGE-HONOURABLE MR. M. M. NAIK NIMBALKAR.

Non-recu	rring-								Rs.
Equ	ipment		•••	•••	•••		•••	•••	4,500
Rac	ks & wooden set	tters	•••	•••	•••	•••	•••	•••	1,500
		·				Total,	Non-recurrit	ng	<b>6,</b> 000
Recu <b>r</b> rin	g							R	<b>8.</b> .
(A) Pa	y of the staff—	-							
	(1) Assistant C	erami	c Chêmist	Rs. 140 fixe	l	•••	•••	1,68	80
	(2) Three mast			-			•••	2,4	48
	(3) Three helpe		-	-			•••	1,0	
	(4) One peon to	o the .	Assistant (	Ceramic Chêi	nist in the	grad <sup>e</sup> of R	s. $30 - \frac{1}{2} - 31$	j i	360
						•	· · · · ·	·	- 5,568
									-,
(B) A)	llowance & Hon	oraria							
()	Ordinary Trave			e to staff	•••	•••			200
	Dearness Allow	-			•••	•••		3,	
								,	· _
								·	59100
								-	<b>`</b> .
(C) Co	ontingencies	-							
	Miscellaneous I	Sxpend	liture rent	, fuel, etc.		•••	•••	•••	900
(D) St	tipends to the tr	rainees	at Rs. 25	per month	in Urban a	nd at Rs.	20 per moi	nth in	<b>—</b> — 900
	rural Areas	•	•••	•••	•••	•••	•••	•••	4,500
						The t	.1.7)	•	
							al, Recurring	5 •••	16,068
Non-recu	urring		•••		•••	•••	•••	•••	<b>6,</b> 000
Recurrin	g		**	•••	•••	•••	•••	•••	16,028
	0						tra e		<del>-</del> ,
							Tota		22,068

ITEM 80. Scheme for publicity for Co-operative Movement.

$\mathbf{Recurrent}$	•••	Rs.	19,000	Non-recurrent	•••	Rs.	Nil.
Total	•••	••• >>	19,000	Ultimate annual recurrent	•••	,,	Nil.

Remarks.—One of the best means of raising the standard of living particularly in the rural areas is through the means of Co-operative Organisation. The question of bringing home to the masses the benefits of Co-operative Organisation through some adequate means of publicity has been engaging the attention of Government. The Provincial Co-operative Council to which the matter was referred to, resolved that wide publicity to the Co-operative movement is needed so as to make the public co-operative minded, particularly through the medium of advertisements in the press, radio, posters, leaflets and films and requested Government to give adequate assistance financial aid or otherwise to the Bombay Provincial Co-operative Institute for the purpose. The Institute was, therefore, consulted as Co-operative Education and propaganda are two of its most important functions. The Institute considers, that the work of publicity could be done with additional staff taken up for the purpose. The Institute's office in Bombay is to act as a full fledged co-operative information service diffusing the infomation gathered by it to the regional co-operative schools by means of suitable press notes and bulletins. It is proposed to employ an additional officer who is a graduate with some experience of co-operative matters in the Institute's Bombay Office. Similarly

Mo-111 Bk H 2003-28

### MINISTER IN CHARGE-HONOURABLE MR. M. M. NAIK NIMBALKAR.

attached to each of the three regional co-operative schools at Poona, Dharwar and Surat there will be three officers to be known as Publicity Assistants working under the Superintendent of the School. It is also proposed to employ one additional clerk at each school. The total cost on account of pay and allowances of the above staff, printing and other charges is estimated at Rs. 22,000 per annum. A grant in-aid of Rs. 19,000 per annum representing the recurring expenditure is to be given to the Institute for one year in the first instance.

ITEM 81. Scheme for supervision over Industrial Co-operatives and other bodies.

Recurrent	• • •	Rs.	50,000	Non-recurring	Rs.	$N \iota l$ .
Total	•••	••• ,,	50,000	Ultimate annual recurring	•••	Nil

*Remarks.*—Owing to the rapid growth in the number of industrial Co-operative Societies in this State (including merged areas) it is considered necessary to appoint the following additional staff with a view to carrying out their periodical supervision with detailed checking of accounts. It is proposed to appoint the staff for the purpose for a period of one year in the first instance :—

Grade.		No. of Supervisors.	Scale.
<b>I</b>	a . •••	. 3	Rs. 100-8-140.
II	***	. 9	Rs. 85—4—125.
III	•••	11	Rs. 46-3-85.
Writer-Peons	***	11	Rs. $30-\frac{1}{2}-35$ (with Rs. 10 as writer allowance).

The details of the expenditure for 1950-51 are as below :---

Provision for eleven months-

Ł

		ą. ę				Rs.
(A) Pay of Staff	•••	atc ••• 64*	••••			22,121
(B) Allowances and Honoraria						
(i) Dearness Allowance	•••	•••	***	• • •	•••	15,400
(ii) Travelling Allowance	***	•••	•••	•••		12,479
•		÷		Total	•••	50,000

ITEM 82. Making permanent and pensionable the staff attached to the six tanning demonstration parties.

Recurrent		Rs.	Nil.	Non-recurrent	Rs.	$Ni^{j}$ .
Total	•••	••• ,,	Nil.	Ultimate annual recurrent	••• ))	14,008

Remarks.-The six tanning Demonstration parties under the control of the Industrial Co-operatives and Village Industries section of the Co-operative Department are being continued from year to year for the last ten years. These demonstration parties are doing very good work in the matter of development of tanning industry in this State. These parties are visiting important centres and training the artisans in improved methods of curing, tanning, dyeing and finishing of hides and the use of improved appliances. On completion of training the trained artisans are organised on Co-operative basis in many centres and necessary assistance in the form of technical advice and financial help, assistance in securing plots of land, raw materials etc. are being made available to tanners and their Societies. Tanning and leather working as cottage industries in this State are next in importance to the hand-loom weaving industry both from the point of view of turnover and the number of persons employed. Although considerable spade work has been done towards the revival of village tanning industry the work done so far has only touched the fringe of the problem. Moreover methods of production also change and as such Government does not visualise a point of time when it can be said that the villagers have been taught all that could be taught and no further training is necessary. It is therefore considered necessary that instead of continuing these parties on temporary basis from time to time as is being done from 1938, they should be converted into permanent features the technical staff attached to them being made permanent and pensionable with effect from 1st April 1950. The following posts sanctioned for the parties are to be made permanent and pensionable. The total average cost on account of the proposal is as follows :--

	6 Instructors (Rs. 804120)	•••	•••	••••		•••	Average cost. Rs. 7,960
• .	6 Assistant Tanning Demonstrators	(Rs. 703-	—95)	•••	•••	•••	6,048
					То	tal	14,008

### MINISTER IN CHARGE-HONOURABLE MR. M. M. NAIK NIMBALKAR,

/ ITEM 83. Scheme for extension of Central Store Section of the Village Industries Experimental Workshop, Poona.

Recurrent	•••	Rs.	2,148	Non-recurrent	Rs.	1,01,000
Total	•••	••• ,,	1,03,148	Ultimate annual recurrent	••• >>	Nil.

*Remarks.*—With a view to meeting promptly the requirements of artisans and cottage industries workers, it is proposed to store sets of equipments, tools and standard parts thereof at the Central Stores Section to be attached to the Village Industries as Experimental Workshop at Poona as an experimental measure for a period of three years in the first instance. The following expenditure will be required to be incurred during 1950-51 :—

### Estimates of expenditure for 1950-51.

( <i>a</i> ) Uos	t of extension of	SUOTE SECU	10ff Z,000 K	oq.reet at 1	vs. 10 per 80	1.16er	***	25
<b>`</b>	st of initial equ Section	ipments : 	and tools	etc. to be	stored at t 	he Cer	ntral Stores	70
(1)	Tanning		***	•••			Rs. 6,000	
(2)	) Leather workin	g	•••	•••	•••	•••	6,000	
(3)	Ceramic					•••	4,000	
(4)	) Lacquer work	•••			•••	•••	4,000	
(5)	) Glass Bangle	•••	•••	•••	•••	•••	7,500	
(6)	) Sericulture	•••	•••		•••	•••	500	
(7)	) Lohar and Suta	r	•••			•••	12,000	
(8)	) Coir	•••	•••	•••		•••	13,500	
(9)	) Fibre	•••	• •••	•••	•••	•••	12,000	,
(10	) Dyeing and Pri	nting	•••	•••		•••	4,500	
(11	) Cane and Bamb	000 Work	•••	•••	•••	•••	2,000	
(12)	) Wool Weaving	•••	•••	•••	***	•••	4,000	
					Total	 •••	76,000	

### Recurring\_

I.	Pay of Establishment— One Storekeeper at Rs. 125 per p	mensem i	in the scale o	f Rs. 125		•••	1,500
II.	Allowances and Honoraria— Dearness allowance	•••	• • •	•••		•••	540
	House rent allowance	•••	• •••	•••	•••	•••	108
•	Summary of estimated expendence	diture fo	or the first	year.	Total recurring	···· 	2,148

	Non-recurring	•••	•••	1,01,000
	Recurring	***	•••	2,148
		Total	  ~	1,03,148

• \*

### MINISTER IN CHARGE—HONOURABLE MR. M. M. NAIK NIMBALKAR.

ITEM 84. Continuance of the scheme for the manufacture of glass and glass bangles at the Village Industries Experimental Workshop.

Recurrent	•••	Rs.	14,600	Non-recurrent	Rs.	Nil.
Total	•••	••• ,,	14,600	Ultimate annual recurrent	••• ,,	Nil.

Remarks.—With a view to developing glass and glass bangle manufacturing industry by the introduction of improved appliances and modern methods amongst glass workers, Government sanctioned a scheme for the manufacture of glass and glass bangles in the year 1937. The scheme is being continued from time to time since then. If the manufacture of glass and glass bangle industry is developed on improved lines in the State, it is considered that not only can the inflow of imports of goods worth lakhs of rupees be checked but it would also provide wholetime employment to a substantial number of people and also a very suitable subsidiary occupation to some of those who intend to pursue certain processes connected with the industry. In view of the scope of the development of the industry, it is proposed to continue the scheme for a further period ending 29th February 1952.

The following expenditure is required to be incurred on the scheme during 1950-51 :---

					Rs.
•••	•••	•••	•••	•••	5,530
)	•••	•••	•••	• • •	1,134 2,880
••••	` •••	••••	•••	• • •	456
					4,470
					<del>:</del>
luding fuel	•••	•••		•••	· <b>1,6</b> 00
	•••	•••	•••	•••	600
clay and ot	her furna	ice materials	•••	•••	600
•••	•••	•••	•••	•••	100
•••	<b>***</b>	•••	•••	•••	400
					3,300
					1 200
•••			•••	•••	1,300
• · · ·		Grai	nd Total		14,600
Workshop	at Poon	a and its sta	ff.	-	
Nil.	Nor	n-recurrent	•••	]	Rs. Ni
	luding fuel  clay and ot 	luding fuel clay and other furns 	luding fuel           clay and other furnace materials                                                                                                                              .	)  luding fuel  clay and other furnace materials 	) luding fuel clay and other furnace materials  Grand Total

Remarks.—In 1940 Government sanctioned a scheme for establishment of a V. I. E. Workshop at Poona for carrying out experimental work in connection with the improved appliances and process for the existing village industries and any possible new industries for a period of three years in the first instance. The Scheme is continued from time to time on a temporary basis the last continuance being for the period ending 31st March 1950. This is the only Research Institute maintained by the Government of Bombay for experimentation in mechanical appliances required for Cottage and Village industries. As this work will have to be carried on continuously and more and more vigorously in the future in view of the Government's policy of developing Cottage industries throughout the Province, it is proposed to continue the workshop and its staff on a permanent basis. The ultimate annual recurring cost on the staff proposed to be made permanent works out at Rs. 20,660 as detailed below :—

Designation of appointment and scale of pay.				Average cost.
Pay of Staff—		<u>.</u>		Rs.
One Superintendent in the grade of Rs. 300-15-390	•••	•••	•••	4,392
One Clerk in the grade of Rs. 46-3-85-E.B4-125-5-	–130 .	•••	•••	· 840
One master mechanic in the grade of Rs. 100-8-140	•••	***	•••	1,560
One Turner in the grade of Rs. $75-5/2-90$	•••	•••	•••	1,032
One Carpenter in the grade of Rs. 72-4-100	•••	* • •	•••	1,104
One Smith in the grade of Rs. 70-3-85	•••	•••	•••	972
Two Semi Skilled men in the grade of Rs. 40-1-50	•••	•••	•••	1,104 、
One peon in the grade of Rs. $30-1/2-35$	•••	•••	•••	396
One Watchman (Night) on Rs. 30	•••	•••	•••	<b>3</b> 60
		Total		11,760

Re

#### · 220

### MINISTER IN CHARGE-HONOURABLE MR. M. M. NAIK NIMBALKAR.

					•	Average cost, Rs,
•••	•••	•••	•••	•••	•••	2,000
•••	***	•••	•••	•••	•••	500
neous exp	enditure	•••	•••	•••	•••	1,400
•••	•••	•••	•••	•••	•••	2,300
				Total	- 	6,200
ers brougł	nt for training	g	•••	•••	•••	2,700
				Grand Total	_	•
	neous exp	neous expenditure	neous expenditure	neous expenditure	neous expenditure  	neous expenditure 

ITEM 86. Additional establishment in the offices of the Assistant Registrars of Co-operative Societies.

Recurrent	•••	Rs.	18,114	Non-recurrent	Rs.	Nil
Total	••••	••• ••	18,114	Ultimate annual recurrent	,,	Nil

Remarks.—The work in the offices of the Assistant Registrars of Co-operative Societies has considerably increased and further increase is visualised on account of the steps taken to implement the recommendations of the Agricultural Credit Organisation Committee and the Post-War Reconstruction Schemes. Steps have been taken to explore the possibilities of implementing the Co-operative Movement in the merged states areas which provide wide scope for the development of the movement owing to increased participation of co-operative institutions in varied spheres like distributive trade (foodgrain and cloth distribution), Grow more food schemes, schemes of Co-operative Farming and Lift Irrigation, etc., the work in the Assistant Registrars' Offices has considerably increased and it is necessary to reinforce the clerical staff in their offices. It is, therefore, proposed to create 14 posts of clerks for one year in the first instance and allot them to the Assistant Registrars as follows :—

Name of the Assistant Regis	strar's office.						No. of clerks to be allotted.
Bombay	•••	•••	•••	• • •	•••		3
Jalgaon	•••	•••	•••	•••	•••	•••	1
Dhulia	•••	•••	•••	•••			2
Poona	•••	•••	•••	•••	•••	•••	2,
Satara	•••	•••		•••	•••	•••	<b>2</b>
Pen	•••	•••	•••	•••	•••	•••	1
Dharwar	•••	•••	•••	•••	•••	•••	<b>2</b>
$\mathbf{Belgaum}$	•••	•••	•••	•••	•••		1
-							<del></del>
					. <b>T</b> e	otal	. 14
	1						

Rs. 14 posts of clerks in the grade of Rs. 46-3-85-E.B.-4-125-5-130 at Rs. 58 per mensem each · · · . . . . . . • 9,744 ••• ••• ••• ... . Total ... 9,744 Allowances and Honoraria— Dearness allowance 7,560 ... ... ... ••• • • • House rent ••• 540----... • • • ... C. L. A. 270••• ... ... ... ... ... Total ... 8,370 Total ... 18,114

ITEM 87. Additional staff for the office of the Joint Registrar for Industrial Co-operatives and Village Industries to cope with the increased work on account of merger and the work in general.

Recurrent	•••	Rs.	10,196	Non-recurrent	Rs.	Nil
Total	•••	••• ››	10,196	Ultimate annual recurrent	··· ,,	Nil

٢

Remarks.--In order to cope with the increase in the work in the office of the Joint Registrar for Industrial Co-operatives and Village Industries consequent on the liberal policy adopted by Government towards the

### MINISTER IN CHARGE-HONOURABLE MR. M. M. NAIK NIMBALKAR.

development of Cottage industries, and the merger of States, the additional staff as indicated below is proposed to besanctioned for a period of one year in the first instance. The following provision is required in that connection :---

Ι.	Pay of Establishment-			<b>.</b>			Rs.
	(1) One Office Superintendent	in the sca	ale of Rs. 20	01030	0	•••	2,400
	(2) One Senior Clerk in the gr	ade of Rs.	. 100-8-1	40		•••	1,200
	(3) Three Junior Clerks in the	grade of	Rs. 46-3-	85—E.B.–	-412551	30	1,980
	(4) One peon in the grade of I			•••	•••	•••	360
					Tota	J	5,940
11.							2 940
	Dearness Allowance	•••	• • •	•••	•••	•••	3,240
	House Rent Allowance	•••	•••	•••	•••	••••	516
					Tota	l	3,756
III	. Contingencies	•••	•••	•••	•••	•••	500
					Grand Tota	1	10,196

ITEM 88. Sanction of additional staff of one post of Assistant Superintendent and of Assistant Foreman and of revised scales for the Superintendent, Foreman and Mechanic under the scheme for development of Coir Industry.

Recurrent		Rs.	5,196	Non-recurrent	Rs.	Nil
Total	• -	• • 99	5,196	Ultimate annual recurrent	•• ,,	Nil

Remarks.—Government has recently sanctioned a scheme for development of Coir Industry in North Kanama district. Under the scheme 3 Coir Extraction and Spinning Institutions and 1 Coir Factory-cum-training institution are to be established. The staff already sanctioned is inadequate and it is therefore proposed to sanction the following additional posts for one year in the first instance :----

(i) Assistant Superintendent in the scale of Rs. 120-8-140-6-170.

(ii) Assistant Foreman in the scale of Rs. 92-4-120.

Government had already sanctioned the post of Superintendent, Foreman and Mechanic for the Coir Factory-cumtraining institute in the scales of Rs. 180-10-280, Rs. 70-3-85 and Rs. 50-2-60 respectively. Suitable candidates with requisite qualifications are not available on the sanctioned scales and it is therefore proposed to revise the scales in Rs. 250-25-375, Rs. 100-8-140 and Rs. 61-3-85 respectively. The additional cost involved is Rs. 5,196.

ITEM 89. Opening of training class for Instructors in Fibre Work Industry.

Recurrent	•••	Rs.	14,040	Non-recurrent	Rs.	3,000
Total	•••	••• ,,	17,040	Ultimate annual recurrent	··· »	Nil

Remarks.—There is no institution at present which imparts advanced training in Fibre technique in the State. Government has sanctioned from time to time various peripatetic parties in Fibre Work and also Fibre Production Centres. Dearth of technical personnel is being felt to man these institutions and it is therefore proposed to start a special class departmentally to train instructors to be absorbed in various institutions maintained by the Department. At present it is proposed to train 40 persons in two years. The training period is fixed at one year. The institution for imparting special training is proposed to be sanctioned for a period of two years in the first instance. The following provision is required for the year 1950-51 :---

Estimates	of	Expenditure—

Nom	-recurrinz—					-		Rs.
	Equipment	•••	•••	•••	•••	•••	•••	2,500
2.	Furniture	•••	•••	•••	•••	•••	•••	300
3.	Miscellaneous	•••	•••	•••	•••	•••		200
	• •			-			···	
						Tote	al	3,000

- -

42,	<i>CO-01</i>	PERATI	ON-	-contd.
-~,	00.01	TITTI	011-	-conta.

1. Head Ma 2. Technica	ister in the g il Assistant I	grade o Instruc	f Rs. 150—14 tor in the gra	0—200-at ide of Rs	t Rs. 150 100—8—1	 40 at Rs, 100		1,800
mont	1	•••	•••			•••	 Por	1,200
Allowances and H	Imoraria—							3,000
Dearness all	owance		•••	•••	•••	•••		1,14(
Travelling a	llowance		•••	•••	•••	•••	•••	100
Contingencies—								1,240
Raw materia	ls		•••			•••		5,000
Petty suppli	es, etc.	• • •	•••	•••	•••			600
Rent, etc.		•••	•••	•••	•••		•••	600
							_	6,200
Stipends to t	rainces at R	ts. 30 p	er mensem	•••	•••	•••	•••	3,600
					To	tal recurring	•••	14,040
	Summ	ary of 1	Stimated Ex	penditure	for two yea	rs		
		,	-			lst year.		2nd yer
						Rs.		Rs.
Non-recurring		•••	•••	•••	•••	<b>3,0</b> 00		
Recurring		••	•••	•••		14,040		14,170
	* * *					17,040	· · · •	14,170
M 90. Making perma	nent the pos	ts of A	ssistant Marl	teting Off	icers and st	aff."	•••	
Recurrent	•••	Rs.	Nil	Non-Re	current		•••	Rs. N
Total	•••	"	Nil	I THE IMPACT	te annual r		•••	,, 52

Remarks.—The scheme for development of marketing and establishment of regulated markets and formation of co-operative sale societies was administratively sanctioned in the year 1944. The staff for the scheme in question was first sanctioned in the year 1945 and was continued from time to time. Government had already indicated its plan of comprehensive development of Marketing in the State as a whole and accordingly has fixed the target to regulate approximately 110 major markets during the period of 5 years ending 31st March 1952. So far, 65 markets have been established. In view of the merger of various States in the Doccan and the north of this State, it is very likely that more number of markets may have to be regulated over and above the target fixed. With the increase in the number of regulated markets and merger of various States in this Province, considerable increase of work in marketing is visualised. The staff is being continued on temporary footing from time to time and the sanctioned period expires on 28th February 1950. It is also unlikely that the reason for which the staff was created will cease to exist in future. The grades of the staff together with the average cost are as follows :—

	Po	sts.				G.ade.			А	vorago cost. Ra.
(1)	3 Assistant I	Iarketing (	Officers in	n the scale	of Rs.	220 - 15 - 400 - 300	20-500-5	E.B.—25—6	50	15,156
(2)	3 Senior Cler	ks in the so	ale of	•••	•••	100 - 8 - 140	•••	•••	•••	4,680
(3)	3 clerks	•••	• • •	•••	•••	46 - 3 - 85 - E.E	84125	5130		2,952
(4)	6 peons			•••	•••	30-1/2-35	•••	•••	•••	2,520
(5)	3 Marketing	Inspectors		•••	•••	124 - 8 - 140 - 1	0—180	•••	•••	5,796
	3 peons	•••	•••	•••	•••	30 - 1/2 - 35	•••	•••	•••	1,260
(7)	3 Marketing	Inspectors	•••	•••	•••	180 - 10 - 300	•••	•••		9,216
(8)	1 Marketing	Inspector		•••	•••	124 - 8 - 140 - 10	0-180			1,932
(9)	4 peons	•	•••	•••	•••	30 - 1/2 - 35	•••	•••		1,680
(10)	7 clerks	•••	•••	•••	•••	46385E.E	8,—4—125	5130		6,888
					••					52,080

In view of the Government's policy of developing markets in this State, the need for the above staff is greater than ever before and it is accordingly now proposed to place the above staff on permanent basis from 1st March 1950. This is the minimum staff required in order to enable the marketing section of the Co-operative Department to cope up with the work.

ITEM 91. Continuance one post of Assistant Co-operative Officer, three posts of Supervisors and a peon and creating an additional post of Supervisor to assist the Special Supervision Officer, Dohad.

Recurrent	• • •	 Rs.	8,544	Non-recurrent	 Rs.	Nil
Total	* • •	 ,,	8,544	Ultimate annual recurrent	 ,,	Nil
<b>n</b> 1		 00			 	

Remarks.—The Special Supervision Officer, Dohad, is working in the backward tract of Dohad and Jhalod talukas with a view to popularise the Co-operative Movement. He has also to inspect and supervise the work of Co-operative Institutions and keep a watchful eye over all the activities of the Co-operative Societies including control and sanction of advances to members and recovery thereof. The Managing

### MINISTER IN CHARGE-HONOURABLE MR. M. M. NAIK NIMBALKAR.

Committee members of the Societies, being mostly illiterate, are not capable of running and managing the Societies themselves and they stand in constant need of guidance and supervision at every stage, being ignorant of the bye-laws of the Societies. As the work involved was very heavy, Government sanctioned last year one post of Assistant Co-operative Officer, three posts of Supervisors and one post of peon for the period ending 28th February 1950. As the work has been on the increase it is proposed to continue the above posts for a period of one year more and also to create one post of Supervisor with effect from 1st March 1950 in the first instance.

The cost on account of the proposal comes to Rs. 8,544 as shown below :----

Designation.	Cost.	Head of Classification.		
<ol> <li>Assistant Co-operative Officer in scale of Rs. 46-3-85 and I peon in the scale of Rs. 30-1/2-35.</li> </ol>	Rs. Pay of Establishment 948 Allowances and Dearness Allowance 840 Honoraria Travelling Allowance 960 Contingencies 420	" 42-D-Other Charges. (b) Other temporary Staff."		
<ol> <li>Four Supervisors in the scale of Rs. 46-3-85-E.B</li> <li>4-105.</li> </ol>	Pay of Establishment2,352Allowances, Honoraria—1,680Dearness Allowance1,344Permanent Travelling Allowance1,344Grand Total8,544	" 42-D-Other Charges. (c) Staff for supervision work."		

ITEM 92. Additional staff and equipment for the Village Industries Research Laboratory, Poona.

Recurrent	***	Rs.	5,472	Non-recurrent	Rs.	7,000
Total	•••	••• >>	12,472	Ultimate annual recurrent	••• ,,	Nil.

*Remarks.*—Government has established a village industries Research Laboratory to undertake research on the problems relating the extension of scope and improvement of the existing village industries. In view of the merger of states and growing problems of research, the following additional staff and equipment is considered necessary to conduct the Laboratory efficiently :—

Recurring-							Rs.
(1) Two As	sistant Chemists in the g	rade of Rs. 1	.00814	0-E.B	10—200	•••	2,400
(2) One Ser	nior Clerk for H. O. in the	e grade of R	s. 100—8—	-14010	-150		1,200
	-					-	3,600
Allowances	and Honoraria—						
	ss Allowance		•••	•••			1,620
House	Rent	•••	•••	•••	•••	•••	252
						-	1,872
				Tota	l-Recurring	••••	5,472
Non-recurring	• ·					-	
-	equipment and apparatus	s, etc.	•••	•••	***	••••	7,000
	Recurring	•••	•••		Rs. 5,472		
	<u> </u>			•••	0,412		
	Non-recurring	•••	•••	•••	7,000		
ere <u>e</u> n de							
			To	tal	12,472		

ſ

· •,

The above staff is proposed to be sanctioned for a period of one year in the first instance.

. .

# . MINISTER IN CHARGE HONOURABLE MR. M. M. NAIK NINBALKAR.

1 ITEM 93. Organisa	tion of	District Súpervi	sion Com	mittees, and the second received	• • •		
Recurrent	•••	Rs.	13,500	Non-recurrent	•••	Rs.	Nil.
Total	•••	•••• 	13,500	Ultimate annual recurrent	•••	33	13,500

Remarks.—The Nanawati Committee appointed by Government to consider the question of Agricultural Finance had recommended that there should be closer control over supervisors and for this purpose there should be a committee for each district. This was ratified by the Provincial Co-operative Conference held at Bombay from 11th to 13th April 1948. Accordingly the Registrar was directed to take steps for the organisation of District Supervision Committee. These Committees are to work under the direct control of the Provincial Board of Supervision and are invested with the work of superintendence, direction and guidance of supervision staff. The Committees are also authorised to recommend in appropriate cases transfer or disciplinary action against the supervisors to the Deputy Registrar or the Assistant Registrar. Each Committee consists of the following members :—

1. Assistant Registrar of the division concerned.

2. Chairman of the District Central Co-operative Bank or of the Provincial Bank or his nominee.

الأستحير والأرث الروال

3. Chairman of the District Co-operative Board.

4. One representative of supervising unions in the district.

5. One representative of the non-credit Agricultural Institutions. The Chairman of the District Supervision Committee should be elected by the members and the District Co-operative Officers should be the Secretary.

In accordance with rule 13 of the Rules Governing the constitution of the Committee, the non-official members are to be paid travelling allowance, daily allowance, etc. It is, therefore, necessary to place at the disposal of each District Supervision Committee Rs. 500 per year to meet its expenditure regarding travelling allowance, dearness allowance, contingencies etc. An aggregate provision of Rs. 13,500 should be made in the next year's budget.

ITEM 94. Additional establishment for the Co-operative Department on account of new Bijapur Division.

· · · ·		•••	•		
$\mathbf{Recurrent}$	•••	Rs.	16,944	Non-recurrent	Rs. Nil.
Total	• • •	··· »,	16,944	Ultimate annual recurrent	

Remarks.—Due to the merger of Deccan States a considerable area was added to the charge of the Assistant Registrar of Co-operative Societies, Sholapur Division, and consequently the Sholapur Division was split up into two Divisions, viz. Sholapur and Bijapur. For the administration of the new Bijapur Division one post of Assistant Registrar of Co-operative Societies in the grade of Rs. 220—15—400—E.B.—20—500—E.B.—25—650 and the following staff required for him was sanctioned from 26th August 1949 to 28th February 1950 :—

.. ...

...

1 Head-Clerk in the grade of Rs. 100-8-140-10-150.

1 Sub-Auditor in the grade of Rs. 100-8-140.

2 Clerks in the grade of Rs. 46-3-85-E.B.-4-125-5-130.

3 Peons in the grade of Rs.  $30 - \frac{1}{2} - 35$ .

2. It is proposed to continue this establishment for another year in the first instance. The services of a Daftarband are also necessary and it is proposed to create a post of **D** ftarband in the grade of Rs. 35—1—50 for one year in the first instance.

# 3. The expenditure on account of the above proposals amounts to Rs. 16,950 as shown below :---

. '	· .					•	• • •	Rs.
	Pay of officers		•••	•••		•••	•••	3,180
	Pay of Establis	hment	•••	•••		*****	* ***	5,604
	Allowances and			•••	•••	··· ···	•••	6,660
· · ·	Contingencies	• • •				· ••• •		1,500
5		an an an an an an an an an an an an an a	•			ن به نژی به روه ۱۹۰۰ و ز		16,944

мо-пі Вк Н 2003—29

## MINISTER IN CHARGE HONOURABLE MR. M. M. NAIK NIMBALKAR.

ITEM 95. Creation of 60 posts of Supervisors and 30 posts of Assistant Supervisors for supervising the work of Co-operative Societies affiliated to the Supervising Unions.

				·		
Recurrent	444	Rs.	1,30,860	Non-recurrent	Rs.	Nil.
Total		*** ;;	1,30,860	Ultimate annual recurrent	· ••• ,,	"

Remarks.—With a view to have effective supervision on the Co-operative Societies affiliated to the Supervising Unions, the Supervisors working under the Unions were treated as temporarily transferred to Government service in the corresponding cadre in the Co-operative Department for a period of five years with effect from 1st April 1946. The number of Supervisors as on 1st April 1946 when they were given status of temporary Government servants was 160 and subsequently 23 posts were sanctioned as the number of societies increased. The number of societies have all the while been increasing and on 30th June 1949 there were 6,833 societies affiliated to the Supervising Unions. On an average a supervisor can supervise 25 societies and hence 273 posts of supervisors are required to carry out the work effectively. It is therefore proposed to create 90 posts of Supervisors comprising of 60 posts of Supervisors and 30 posts of Assistant Supervisors for one year in the first instance with effect from 1st April 1950.

The cost on account of the proposal during 1950-51 comes to Rs. 1,30,860 as follows :---

Budget Head.—" 42, Co-operation—D—Other Charges—Staff for Supervision work."

	Posts.	· Pay of Establishment.	Annual cost.		
t.	60	Supervisors on pay of Rs. 55 per mensem in the grade of Rs. 46-3-85- E.B4-125.	· · .	Rs. 39,600	
	30	Assistant Supervisors on pay of Rs. 46 in the grade of Rs. 46-3-85	•••	16,560	
,		Allowances and Honoraria—			
		Dearness Allowance— At Rs. 45 for 60 Supervisors	•••	32,400	
		At Rs. 35 for 30 Assistant Supervisors	•••	12,600	
<b>,</b>	•••	Permanent Travelling AllowanceAt Rs. 30 for 60 SupervisorsAt Rs. 22-8-0 for 30 Assistant Supervisors	•••• •••	21,600 8,100	
				1,30,860	
ITE	M 96. G	rant to Supervising Unions.			
	Recurrent Total	Rs. 50,000 Non-recurrent ,, 50,000 Ultimate annual recurrent	Rs.	Nil.	

Remarks.—Since April 1946 Government has ordered that for a period of five years, of the Supervision staff of Co-operative Societies, the senior supervisors, supervisors and assistant supervisors, are to be treated as temporary Government servants. The scheme of Supervision aims at effective supervision over its affiliated societies by giving proper guidance in the matter of its business and other transactions and seeing that accounts, etc., are properly maintained and the working of the societies is conducted in conformity with the principles of co-operation. The staff for supervision will require to be augmented as a result of the merger of States in the Province and it is therefore necessary to make enhanced provision in order to meet it. A provision of Rs. 1,40,000 has already been made in the budget estimates for 1950-51 on the existing basis. It is necessary however to provide an additional amount of Rs. 50,000 for the reason stated above. The scheme of supervision is very important from the point of view of successful and efficient working of the affiliated co-operative societies.

ITEM 97. Subsidy to Bombay Provincial Co-operative Institute.

Recurrent	 Rs.	1,42,615	Non-recurrent	Rs. Nil.
Total	 	1,42,615	Ultimate annual recurrent	
_	 	·,,·	crimate annual recurrent	•••

Remarks.—The main functions of the Bombay Provincial Co-operative Institute is to impart education in Co-operative matters to members of co-operative societies and workers in the Co-operative field and to publish literature relating to Co-operative matters as means of propaganda for spread of the movement. The two main sources of revenue are donations from sympathisers and subsidy from Government. This means that Government has to pay grants to the Institute to cover the deficit in its budget after all other sources of revenue are taken into account. The budget of the Institute is, therefore, subject to Government approval.

#### 227.

## 42, CO-OPERATION-concld.

# MINISTER IN OHARGE-HONOURABLE MR. M. M. NAIK NIMBALKAR.

2. The functions of co-operative education and propaganda in the districts are at present being carried on by the District Co-operative Boards which are financed by the Institute. Under the new scheme District Co-operative Boards are to be set up in each district. The Institute has proposed that the Boards be given enhanced grants in order to increase their activities in the field particularly of propaganda. Government has approved the setting up of these Boards.

- 3. The three main items for which the Institute requires Government grants are :---
  - General Work,
  - Education Work,
  - District Co-operative Boards.

As regards education work the Institute is separately subsidised for its Co-operative College and regional schools set up in accordance with the recommendations of the Co-operative Education and Training Committee in 1946 as approved by Government. The present grant is required for general work and District Co-operative Boards in addition to the usual amount of Rs. 50,000 provided in the budget estimates for 1950-51 under "42-Co-operation-C-Grants-in-aid Grants to Supervising Unions." Under the heading of general work comes the holding of conferences functions and celebrations publication of journals and other cognate literature, maintenance of reading room and library, the staff and premises of the Institute and general expenditure. So far as the District Co-operative Board are concerned, subsidy is required for salaries of Training Inspectors, staff, secretary of Training Classes, printing and stationery, postage, travelling allowance of members, library, furniture, etc.

### ITEM 98. Grants to Village Multi-purpose Societies.

	Recurrent	•••	Rs.	49,600	Non-recurrent	***	Rs.	Nil.
• ·	Total	• • =	••• ,,	49,600	Ultimate annual recurrent	•••	,,	,,

Remarks.—In order to give an impetus to the Co-operative Movement to develop in the merged areas of states which are backward in this respect, Government has recently sanctioned a scheme for grant of subsidies on the following scale to multi-purpose societies and taluka purchase and sale unions in the areas of Bansda, Deogadh-Baria, Dharampur, Chandod, Cambay and Santrampur, on condition that the staff appointed for management of the multi-purpose societies has the approval of the Deputy Registrar of Co-operative Societies and the Societies receiving grants do not declare dividend at a rate exceeding 3 per cent. per annum :---

Multi-p	urpose S	ocieties.		lst year.	2nd year.	3rd year.	Subsidy for first year.	Subsidy for second year.	Subsidy for third year.
······································		<u> </u>	··· •· ····		t	·····			
Bansda	•••	•••	***	3	6	6	1,800	3,600	3,600
Deogadh-Baria		•••		6	. 14	14	3,600	8,400	8,400
Dharampur	•••		•••	6	15	15	3,600	9,000	9,000
Chandod	***	***		3	8	8	1,800	<b>4,</b> 800	4,800
Cambay	··· -			3	5	5	1,800	3,000	8,000
Santrampur	***			4	11	11	2,400	6,600	6,600

#### Taluka Purchase and Sale Unions.

Bansdaone each	in 1st and 2nd years	•••	***		Subsidy of Rs. 1,000 each in
Dharampur	do.		•••	***	first and second years.

It is estimated that an amount of Rs. 35,400 would be required during 1950-51 on the above account.

For similar subsidies in other States areas which are also backward it is estimated that an amount of Rs. 9,000 would be required. So far as the rest of the province is concerned it is estimated that an amount of Rs. 35,000 would be required for giving subsidies to village societies, in order to encourage and foster their growth. The total amount required, therefore, comes to Rs. 79,400 of which an amount of Rs. 29,800 has already been provided in the normal course in the budget for next year. Co-operation is playing a very vital part in the development of the rural areas and it is necessary that in the early stages at least Government aid is made available. It is, therefore, necessary to provide the remaining amount of Rs. 49,600 for the above purpose in the next year's budget.

				Recurrent	***	Rs. 10,47,505
	· · ·	• •	Grand Total-42, Co-operation	<pre>     Non-recurrent </pre>		2,36,800
·			··· ···	Total	•••	12,84,305

. . .

### 228 :

## Manuel 43, ANDUSTRIES. 24

# MINISTER IN CHARGE HONOURABLE MR. G.-D. TAPASEI MELLE

LTEM 99. Continuance of the Department of Fisheries on a permanent basis.	
Recurrent	
v. Total ;	,524

Remarks.—The Fisheries Section attached to the Department of Industries was reorganised into an Independent Department for a period of five years from April 1945. The period of five years of the reorganised department thus expires in April 1950.

The Department has from its inception made rapid progress. It has successfully achieved—to a great extent the main object of development of the Provincial fisheries and the cultural and economical development of the backward fishing community. It controls at present 36 fish curing yards, 9 schools and a well-equipped technological [aboratory producing popular fish products, viz. Bombay-Brand Shark Liver Oil, Elasmin liquid and pearls, fish meal, gelatine, etc. Their manufacture is undertaken on a commercial scale.

The Department has also begun work on several Post-War Reconstruction Schemes the most outstanding of which is the establishment of the Taraporévala Aquarium at Bombay, which will soon be thrown open to the public. It will not only be a centre of popular instruction and enlightenment to the lay-public but also an institution for research by serious scientific workers.

The Department has been able to fulfil one of the main objects underlying its establishment. Increase in the City's supply of fish has been one of its foremost responsibilities, and this the Department has been able to attain it to a large degree. The present quantity of fish landed is thrice as much as that in 1933, when the Department was begun on a small scale. The fish curing industry has also received a great fillip ever since the Department assumed control of the fish curing yards from the Salt Department.

The Department has, however, touched merely a fringe of the great field yet lying unexplored and much useful work remains to be accomplished.

The great volume of fruitful work achieved for the benefit of the fishermen and the public shows that it has steadily gained in influence and prestige. There is little doubt that the Department's record to date encourages the hope that its continuance on a permanent basis will place on an enduring basis the means of its ever-growing the beneficial work. It is, therefore, proposed to make permanent the temporary posts indicated in the enclosed Statement "A".

	······································	·····	STATE	MENT "A".	•			
S. No.	Post.		s	cale of Pay.	alma juna) A	• • •	•	Average annual cost.
1	2		-,	3	······································		• • • •	4
Bon A. No. A	•	69 T. R	Gaze	tted Officers.	J	•••	•••	Rs
1. Direc	tor of Fisheries,	Bombay			0—1,600 (Möf	ussil)	•••	18,552
		sheries (Inland)			-400-E.B		B. <u></u>	5,016
3. AusSuper	rintendent of Fi	sheries (Marine)			-400-E.B	-20500-E.	B.—	5,016
4. Supe	rintendent of Fi	sheries (Technol		•	-400-E.B	-20—500—E.	B.—	5,016
	rintendent, of	Fisheries (Co	ast), R		400E.B	-20500E.I	B <u>.</u>	5,016
• • • • • <b>• • • •</b>		· · · ·	•	2 <b>0</b>	<b>0103511</b> ).	• -*		··· ·. · ·
. i	agaaa walaa.	Sten Sond in an		di series	e te e e e e	start en so		38,616
<b>6</b> 00 9.501 1.50	tine a teles de l	and the second second			al constant a constant			
1) () () () () () () () () () () () () ()		No.	n-Gazelte	l Officers—(1	Technical).	بر المراجع المراجع مراجع المراجع (مراجع المراجع	•••• ••• <b>1</b> , ••	Rs.
Assis	stant Superint land).	endent of Fisl	heries'' R	s. 120—8—	160—,10—230	(Mofussil)	بەر ي <del>ەر</del> م	2,340
$\mathbf{V}$ 2. Assis	stant Superint arine).	endent of Fish	eries R	s. 1208	160—10—230	(Mofussil)		2,340
3. Assis		endent of Fish	eries R	s. 120—8—	160—10—230	(Mofussil)	•••	2,340
	earch Assistant	(Inland)	. B	s. 100-8-	180 (Mofussil)	1		1,896
			· ••• T		TOO (THOTHSHI)	***	*	1.020
5. Rese	earch Assistant	(Technology)	· B	ls. 1008	180 (Mofussil)		***	•
5. Rese 6. Rese	earch Assistant earch Assistant	(Technology) (Bombay North)	F	ls. 100—8— ls. <u>1</u> 00 <del>8</del>	180 (Mofussil) 180 Mofussil)		•••	1,896 1,896 1,896
5. Rese 6. Rese	earch Assistant earch Assistant oratory Assistan	(Technology) (Bombay North)	F	ls. 100—8— ls. <u>1</u> 00 <del>8</del>	180 (Mofussil)		•••• ••• •••	1,896

182 - 2002 н 13.692a

# 43; INDUSTRIES-contd.

# . MINISTER IN CHARGE-HONOURABLE MR. G. D. TAPASE.

#### STATEMENT "A "--- contd.

### Non-Gazetted Officers-(Ministerial). Second Second

•		: 1				IN OU	i-Gazi	etted O	fficers-	-(Min	visteria	D.	••	• • •	••	
S. No.	Post	• • •	•	• .	•••	• •	•	•	ale of P		•		•	•••	Ave	Inge :
1	2			-					3			•••	•	•••	annua	l uost
	• .		• •						3					•	. (	6
1. 2. 3. 4. 5. 6.	Office Su Head of Senior Cl Senior Cl Cashier Typist	Branc] erk		t	•••• ••• ••• •••	•••••••••••••••••••••••••••••••••••••••	•••• •••• •••• •••	Rs. Rs. Rs. Rs. 7	1701 1501( 1501( 755	0—25 0—23 0—23 -140—	0 (City 0 (City 0 (City 0 (City -E.B -E.B	7) . •)	  (City) (City)	···· ···· ···	R 3,2 2,7 2,4 2,4 1,5 1,5	04 12 72 72 72
	•													-	14,0	04
• •	. !	•••			· •• •• •	• • •	Class	3 I V G	overnm	ent Se	ervants.	•••				
1.	Naik	, <b></b>		·	•••		.i.,	Rs.	40—1–	-50. ((	City)					Rs,
2.	Peon	1 ~	•••		•••			Rs. 3	35—1/2	240	(City)		***	***		64 50
<b>3.</b>	Peon to t (Inland)	).						Rs. 3	35—1/2	240	(City)	•••	•••	***	•	56 5 <b>6</b>
4.	Peon to (Marine	the <sup>.</sup> Si ).	ıperir	tende	ent of	Fish	eries	Rs.	35—1/2	240	(City)	•	•••	•••	4	56
5.	Peon to (Techno	the S	iperin	tende	nt of	Fish	eries	Rs.	35—1/2	240	(City)		•••	•••	4	56
6.	Hamal	•••		•••	•••	• • •		Rs: :	35—1/2	240	(City)	' (· - 1	-		· · ·	~ ^
7.	Hamal	•••	•••	•••	•••	•••		Rs.	35—1/9	240	(City)	• • •	•••	***	•	56
8.	Hamal –		•••		•••		•••	Rs. 3	5-1/2	-40	(City)		***	**.		56
9.	Hamal		•••		•••		•••	Rs. 3	35-1/2	2-40	(City)		•••	•••		56 56
	•					•					•					_
		• • •		•••		•••		••••		•••		•••		•	4,2	12
	· .:	•••		• - •		• • •				•••				· · · · · ·		
		· •	7/	TNTCT		a		Tom		- 34	<b>D A</b>			•		

MINISTER IN CHARGE-HONOURABLE MR. B. G. KHER.

ITEM 100. King Edward VII Technical School, Dhulia, School of Industries, Satara, Sholapur and Ratnagiri.

Purchase of equipments for-

-	· <b>I</b>					
Recurring		Rs.	Nil.	• • •	Non-recurrent	Rs. 45,000
Total	• ••	• • • • • > > > > > > > > > > > > > > >	.45,000	•••	Ultimate annual recurrent	
·			4 - 2		•••	

Remarks.-The expenditure as detailed below for purchase of equipment under "43, Industries-A-6-Technical Education will have to be provided for the year 1950-51 :---

						Rs.
(i) King Edward VII	Technical	School, Dhulia		•••	•••	20,800
( <i>ii</i> ) School of Industry,		•••	•••	•••	•••	5,000
(iii) School of Industry,		•••		•••		18,000
(iv) School of Industry,	Ratnagiri	•••	· •••			1,200
•••	•	• .		,	<del></del> _	
• • • •	۱.			$\mathbf{T}$ ot	al	45,000
. •			•			,

(i) King Edward VII Technical School, Dhulia.-The students of this school have been using the machinery of the Government of India Technical Training Centre since its start. With the closure of this Centre and consequent shifting of its machinery, the students are facing difficulties in their practical work. The provision of Rs. 26,000 made during the current year is totally inadequate looking to the number of students and courses. A supplementary provision of Rs. 20,800 is, therefore, necessary.

(ii) School of Industry, Sholapur.-At present the school is housed in Municipal Buildings and it is proposed to shift the school to the North-Cote Technical High School compound with effect from March 1950. It was presumed that the Sholapur Municipality would make a free gift of the equipment of the school to the Government. However the Municipal Authorities have decided to do so. Hence a provision of Rs. 5,000 only for the minimum essential equipment is necessary.

(iii) School of Industry, Satara.-The present equipment for the foundry, smithy and handloom Weaving Sections is totally inadequate in view of the number of students and hence a provision of Rs. 18,000 is necessary.

(iv) School of Industry, Ratnagiri.-The present equipment for the foundry, smithy and handloom Weaving Sections is totally inadequate in view of the number of students and hence a provision of Rs. 1,200 is necessary.

### **2**290\_

### 43, INDUSTRIES—concld.

### MINISTER IN CHARGE-HONOURABLE MR. B. G. KHER.

ITEM 101. Introduction of New Diploma Courses in Automobile Engineering at the Victoria Jubilee Technical Institute, Matunga, Bombay.

Recurrent	•••	Rs.	18,092	Non-recurrent	Rs. 2,05,000	٠
Total	•••	••• ;;	<b>2,23,092</b>	Ultimate annual recurrent	••• " "' 51,041	. <b>V</b>

Remarks.—It is proposed to start a diploma course in Automobile Engineering at the Victoria Jubilee Technical Institute, Bombay. Government have already declared their policy of nationalisation of the Road transport and Governmen<sup>•</sup> will feel greater and greater need for persons trained in Automobile Engineering. Dr. S. S. Ghandhy of Surat has offered a donation of Rs. 2,00,000 for starting the scheme and a part of the non-recurring expenditure will be met from the grant. The recurring expenditure to the Institute on account of this scheme will be Rs. 18,092 in the year 1950-51. The receipts on account of the fees will be Rs. 3,000. The details of recurring and non-recurring expenditure will be as follows :—

		Recurring cost.				Cost for 1950-51.			
<b>(A</b> )									Rs.
()	1.	One Lecturer	•••		R	s. 170—10	-250	•••	1,530
	2.	One Garrage Superinte	ndent	***	R	ls. 130—10–	-20010250	:) (	for 9 months). 1,430
	3.	One Erector			B	ts. 60-41	20-5-120	(1	for 11 months). 660
								 (1	for 11 months).
	4.	Two Machine Drg. Att	endants	•••	R	<b>ls.</b> 40—1—5	0	•••	880
							Total	•••	4,500
	Pro	vident Fund at he rate	e of 1/16	•••	•••	•••	***	•••	282
	Dea	arness Allowance	•••	•••		***	. <b>•••</b>	***	2,310
									7,092
		res and Replacement	•••	•••	•••	•••	•••	•••	7,000
		rary	•••	•••	•••	•••	•••		1,000
	Gen	ne al charges	•••	•••	•••	•••	•••	•••	3,000
		ζ.						-	11,000
						-		-	18,092
<b>(B</b> )	Non	r-recurring—							
		Building, Furniture fitt	ing	•••	***	•••		•••	1,05,000
		Automobile Workshop		***			•••	•••	75,000
	3.	Auto Engineering Labo	oratory	***	•••	•••		•••	25,000
					Tot	al, B (non-re	ecurrent)		2,05,000
			Total	l, A & B (I	Recurrent a	nd non-recu	rrent)	***	2,23,092
						ſRe	current	•••	18,092
			Gra	nd Total—	-43, Indust	ries $\begin{cases} \\ \\ \\ \\ \\ \\ \\ \\ \\ \\ \\ \\ \\ \\ \\ \\ \\ \\ $	n-recurrent	•••	2,50,000
				•		l	Total	•••	2,68,092

• •

# 47, MISCELLANEOUS DEPARTMENTS.

(To be finance from the Special Development Fund.)

# MINISTER IN CHARGE-HONOURABLE MR. G. D. VARTAK.

ITEM 102. Housing	of Harijan Em	ployees of Local Bodies.
-------------------	---------------	--------------------------

$\mathbf{Recurrent}$	· •••	Rs.	Nil.	Non-recurrent	р.	
Total		-	5,00,000		Rs.	<b>5,</b> 00,000
Louar		••• ,,	<b>0,00,000</b> ,	Ultimate annual recurrent	*** 33	Nil.

Remarks.—The question of the housing of Harijan employees of local bodies has been engaging the attention of Government for some time in the past. In 1940 Government advised the municipalities to take vigorous steps to provide sanitary dwellings for their Harijan employees. For this purpose Government had type plans and estimates advised the municipalities to raise loans, if necessary, to finance such projects. An enquiry made as to how many municipalities had provided such quarters revealed that very few of them had been able to do anything substantial assumed urgent importance on account of (i) the appelling conditions under which the Harijans live at present and the serious consequences involved and (ii) the growing discontent among conservancy staff of municipalities resulting in strikes and inefficient and indifferent work. With a view therefore to tackling the question of housing of Harijans of local bodies immediately and effectively Government has announced the following concessions to local bodies etc. except the Bombay Municipal Corporation.

(i) Free grant of Government sites wherever such sites are available if no suitable land in the ownership of the local body concerned is available.

(ii) Subsidies at the following rates :--

(a)  $33\frac{1}{3}$  per cent. of the total cost of the project inclusive of the cost of site in the case of borough municipalities;

(b) 50 per cent. of the total cost of the project inclusive of the cost of site in the case of District Municipalities, Village Panchayats, District Local Boards and Notified Area Committees, individuals or bodies interested in the welfare of Harijans such as Social Service Associations, Co-operative Housing Societies, etc.

(c) Free advice of Expert Government Officers such as Executive Engineers, the Consulting Surveyor and the Director of Public Health in the preparation of plans and estimates.

(d) All possible help to local bodies, associations, etc. for obtaining the necessary building materials.

An amount of Rs. 5,00,000 has been included in the current year's budget, on account of the scheme. It is proposed to repeat the same provision for the year 1950-51.

#### MINISTER IN CHARGE—HONOURABLE MR. G. D. TAPASE.

(To be financed from the Special Development Fund.)

ITEM 103. Grants to aided Backward Class Hostels in respect of pay and allowances of Superintendents.

Recurrent	•••••	Rs.	83,200	Non-recurrent	Rs.	Nil.
Total		,,	83,200	Ultimate annual recurrent	••• ,,	"

Remarks.—In the 49th meeting of the Backward Class Board held on the 11th December 1948, it was resolved that in addition to the maintenance grants on the capitation basis now paid to Backward Class Hostels for boys, grants in respect of a reasonable proportion of the salary paid to Superintendents of such Hostels should be paid to those Hostels which employ Superintendents with suitable qualifications approved by Government. This will encourage Backward Class Hostels to employ qualified persons as Superintendents, and thereby improve the quality of the ho tels. There are at present 149 aided Backward Hostels which have been recognised by the Backward Class Department for the purpose of paying grants-in-aid under the Hostel Rules. These Hostels can be classified into the following sategories :—

Total No. of Hostels.

				Ks.
1.	Backward Class Hostels catering for the lower and higher primary a	school inn	nates.	66
2.	Backward Class Hostels catering for the secondary school inmates	•••	•••	70
3.	Backward Class Hostels catering for Collegiate students	•••		15

On the basis that Superintendents will be Trained Primary School Certificate holders in the scale of Rs. 40-  $1-50-E.B.-1\frac{1}{2}$  65 in case of Hostels of category I, Matriculates in the scale of Rs. 61-3-85-E.B. 4-125-5-140 in the case of Hostels of catagory II, and trained graduates in the scale of Rs. 70-5-130-E.B-6-160-8-200 in the case of Hostels of catagory III, the total cost on account of pay and dearness allowance of these three types of Superintendents works out at Rs. 1,66,380 approximately. It is proposed to admit this expenditure on account of the pay and dearness allowance of Superintendents of Backward Class Hostels for the purpose of Grant-in-aid at the rate of 50 per cent. An amount of Rs. 83,200 will be required for the purpose in the budget for the year 1950-51.

## 47, MISCELLANEOUS DEPARTMENTS-contd.

. . . .

MINISTER IN CHARGE-HONOURABLE MR. M. R. DESAI.

ITEM 104. Introduction of a training scheme for Probation Officers, Superintendents of Certified Schools, etc., under the Juvenile and Beggars Department.

Recurrent		Rs.	5,417	Non-recurrent	Rs.	1,000
2000412-0-1	• • • •		0 17 B	TTHE standard manual		1 77.7
Total		444 33	6,417	Ultimate annual recurrent	•••••••••	Nil.

Remarks.—There was a training Scheme of a kind in vogue in the Juvenile Branch, but as it was found wanting in many respects a comprehensive training programme in line with the changed outlook in this field of social work has been drawn up and is to be introduced for one year in the first instance from 1950-51 onwards. There are no organizations which impart social training to suit the requirements of the Juvenile and Beggars Department. Hence a departmental training scheme is to be introduced. Specialised lecturers will be called to lecture the trainees. The details of the expenditure are shown below :—

n jejeve na se	wances and Honoraria— Dearness allowance at Rs. 45 respectively House-rent allowance at Rs. 7 respectively Honorarium' to lecturers	 7 per mensem 	and Rs. 5	per mensem	or clerk and	l peon,	1,430 825 132
n jejeve na se	Dearness allowance at Rs. 45 respectively House-rent allowance at Rs. 7 respectively Honorarium' to lecturers	 7 per mensem 	and Rs. 5	per mensem	for clerk and	l peon,	•• .
n jejeve na se	Dearness allowance at Rs. 45 respectively House-rent allowance at Rs. 7 respectively Honorarium' to lecturers	 7 per mensem 	and Rs. 5	per mensem	for clerk and	l peon,	•• .
	respectively House-rent allowance at Rs. 7 respectively Honorarium' to lecturers	 7 per mensem 	and Rs. 5	per mensem	for clerk and	l peon,	•• .
	House-rent allowance at Rs. 7 respectively Honorarium to lecturers	•••		•••	•••		132
		at Rs.	100 per	course of	12 lecture	es for	
							7 000
	16 courses $(16 \times 100)$ Travelling allowance to lectu	rers and staf	•••• E . •••	•••	• • •	•••	1,600 400
· · · ·		• •			Tota	al ,	2,987
Non-co	ntract						•
•	ingencies—		• • •		•	• •	· ·
	Library book, journals, mag Furniture, almirahs, chairs,		per year 	•••	•••	•••• .	1,000 1,000
			• • •	· · · · · · · · · · · · · · · · · · ·	To	tal	2,000
					Grand Tot	al	6,417

ITEM 105. Establishment of a settlement at Ahmedabad for Habitual Offenders under the Bombay Habitual Offenders Restriction Act, 1947, and the appointment of the staff for the settlement.

	• • •				· · · ·	· · · · ·	<i></i>	· ·	
Recurrent	•••	Rs.	78,611		Non-recurrent	•••	Rs.	10,500	
Total	•••		89,111	•	Ultimate annual re	ecurrent		Nil.	

Remarks.-The Bombay Habitual Offenders Restriction Act was passed in 1947. This legislation was undertaken by Government for restricting the movements of Habitual Offenders in the State of Bombay, for requiring them to report themselves and for placing them in settlements. Section 15 of the Act confers on Government the power to establish industrial, agricultural or reformatory settlements. Government proposes to start settlements in different areas in the State. For this purpose, it is proposed to utilise the Criminal Tribes Settlements, which have been closed down and are being transferred to the Juvenile and Beggars Department. As a beginning, Government sanctioned opening of a settlement at Bijapur for Habitual offenders with effect from the 1st April 1949. Similarly, it is now proposed to start a settlement at Ahmedabad. The Naroda Settlement at Ahmedabad under the Criminal Tribes Act has been closed down as a result of the repeal of the Criminal Tribes Act and part of the settlement is being taken over for the establishment of a settlement under the Bombay Habitual Offenders Restriction Act. The necessary additions and alterations will be carried out before the settlement is rendered suitable for accommodating Habitual offenders. It is proposed to utilise the settlement for familied settlers. The settlement will be started from the 1st April 1950. But for making the preliminary arrangements, a skeleton staff consisting of one Superintendent, one Junior Clerk, one Havildar, two Guards and one peon was sanctioned from September 1949 up to the end of March 1950. It is now proposed to sanction the entire staff required for the settlement, including the skeleton referred to above, for a period of one year in the first instance, with effect from the 1st April 1950.

The provision required for the year 1950-51 on account of the staff in this connection is as follows :\_\_\_\_\_

. •

Pay of Officers-					Co	st per annura Rg.	•
1 Superintendent in the scale of Rs. 2	220—15—	340	•••	•••	***	2,640	
1 Visiting Medical Officer	•••	•••	•••		· •••	330	
			•	Tota	1	2.970	

1.232

# · 47, MISCELLANEOUS DEPARTMENTS-contd.

# MINISTER IN CHARGE-HONOURABLE MR. M. R. DESAI.

•

-

Ba       Pay of Establishment—        1.000         1 Senior Clerk in the scale of Rs. 100—8.—140       1.100         1 Micron in the scale of Rs. 100—8.—140       1.100         1 Micron in the scale of Rs. 100—8.—140       Sepicial pay to Matron et al. 8.100—8.140       660         2 Case Workers in the scale of Rs. 100—8.—140—100—100 (Waving Tailoring and Carpentry)       1.815       660         2 Case Workers in the scale of Rs. 30—12—35       1.320       1.815         2 Conservices in the scale of Rs. 40—3.—25       1.320       1.320         1 Compounder in the scale of Rs. 40—3.—56       660       1.320         1 Compounder in the scale of Rs. 40—3.—50       1.600       1.320         1 Compounder in the scale of Rs. 40—3.—50       1.320       1.320         1 Compounder in the scale of Rs. 40—3.—50       1.300       660         1 Bavildars in the scale of Rs. 30—1.25       1.320       1.330         2 Gauch Rs. 50 per mensem       661       1.301         2 Gauch Rs. 50 per mensem       662       1.301         2 Marcon at Rs. 5 per mensem       663       1.3102         2 Marcon at Rs. 5 per mensem       663       1.3102         2 Case Workers at Rs. 5 per mensem each				·	• • •	• • •	Cost per a	nnum, 👘
1 Senior Clerk in the scale of Rs. 40-0-8-85 - E.R4-125 - 130       1.100         1 Matrico Clerk in the scale of Rs. 40-0-2-86 (Subject to revision). Special pay to Matrico at Rs. 100 - 200       1.213         2 Gase Workers in the scale of Rs. 100-8-140-10-200       1.213         2 Carpentry)       1.810       1.810         2 Carpentry)       1.810       1.810         2 Carpentry)       1.810       1.810         2 Carpentry)       1.810       1.810         2 Carpentry)       1.810       1.820         2 Carpentry)       1.810       1.820         2 Carpentry)       1.810       1.820         2 Carpentry)       1.820       1.820         1 Samaler in the scale of Rs. 30-1/2-35       660         1 Samaler in the scale of Rs. 30-1/2-36       1.320         1 Compounder in the scale of Rs. 30-1/2-40       1.770         7.700       Total       1.82015         Allowinces, Honoraris, etc       1.8201       1.82015         Allowinces, Honoraris, etc       1.920       1.920         1 Samaler at Rs. 5 per measem		• •	· •		4	• • •	Rs.	
1 Senior Clerk in the scale of Rs. 40-0-8-85 - E.R4-125 - 130       1.100         1 Matrico Clerk in the scale of Rs. 40-0-2-86 (Subject to revision). Special pay to Matrico at Rs. 100 - 200       1.213         2 Gase Workers in the scale of Rs. 100-8-140-10-200       1.213         2 Carpentry)       1.810       1.810         2 Carpentry)       1.810       1.810         2 Carpentry)       1.810       1.810         2 Carpentry)       1.810       1.810         2 Carpentry)       1.810       1.820         2 Carpentry)       1.810       1.820         2 Carpentry)       1.810       1.820         2 Carpentry)       1.820       1.820         1 Samaler in the scale of Rs. 30-1/2-35       660         1 Samaler in the scale of Rs. 30-1/2-36       1.320         1 Compounder in the scale of Rs. 30-1/2-40       1.770         7.700       Total       1.82015         Allowinces, Honoraris, etc       1.8201       1.82015         Allowinces, Honoraris, etc       1.920       1.920         1 Samaler at Rs. 5 per measem	Pay of Establishment—		-		• .		•	
1 Junior Clerk in the scale of Rs. 46-3-83-83			40					
1 Matron in the scale of As. 50 - 5/2-80 (Subject to revision). Special pay to Matron at Rs. 10 per measuments       660         3 Instructors in the scale of Rs. 50-3-26-4-105 (Weaving, Tailoring and Carpentry)       1.815         2 Case Workers in the scale of Rs. 30-1/2-35	1 Junior Clerk in the scale of Rs. 46-	-385	i-E.B4-	 —125—_5		•••	660	
a S Instructors in the scale of Rs. 55-3-35-4-105 (Weaving, Tailoring and Carpentry)	1 Matron in the scale of Rs. $50-5/2$	80 (S	ubject to r	evision). S	Special pay	to Matron	000	•
Lippentry?	at Rs. 10 per mensem					•••		•
2 Case Workers in the scale of Ks. 30/2-36       690         3 Number of Ks. 30/2-35       690         4 Sweepers in the scale of Ks. 30/2-35       1,320         1 Compounder in the scale of Ks. 46065       600         2 Havildars in the scale of Ks. 30/2-35       1,033         20 Guards in the scale of Ks. 46065       600         2 Havildars in the scale of Ks. 4046       10,035         20 Guards in the scale of Ks. 50/20       1,035         20 Guards in the scale of Ks. 50/20       1,035         20 Guards in the scale of Ks. 50/20       7,770         Total	Carpentry)					ung ano	1,815	
4 Sweprers in the scale of R. 30-1/2-35       1.320         1 Compounder in the scale of R. 46-12-5-130       605         1 Jamadar in the scale of R. 46-1-50       605         2 Havildars in the scale of R. 30-1/2-40       1.005         20 Guards in the scale of R. 30-1/2-40       7.770         Total         1 Allowances, Honoraria, etc.—         Local Allowance—         1 Sonior Clerk at Rs. 5 per mensem       55         1 Junior Clerk at Rs. 5 per mensem       55         3 Instructors at Rs. 5 per mensem each       110         2 Peons at Rs. 3 per mensem each       110         2 Peons at Rs. 3 per mensem each       110         2 Peons at Rs. 3 per mensem each       55         1 Jamadar at Rs. 5 per mensem       55         1 Jamadar at Rs. 5 per mensem       55         2 Havildars at Rs. 60 per mensem       69         20 Guarda at Rs. 3 per mensem       69         20 Guarda at Rs. 40 per mensem       69         20 Guarda at Rs. 40 per mensem       69         20 Guarda at Rs. 40 per mensem       665         1 Jamadar at Rs. 40 per mensem       666         1 Jamadar at Rs. 40 per mensem       666         1 Junior Clerk at Rs. 40 per mensem       666         2	2 Case Workers in the scale of Rs. 10 2 Peops in the scale of Rs. 30, 1/2	08 25	140-10-2	00	•••	•••	2,200	
1 Compounder in the scale of Rs. 55-3-85-4-125-3.0       605         2 Havildars in the scale of Rs. 45-1-50       1.035         20 Guards in the scale of Rs. 45-1-50       1.035         20 Guards in the scale of Rs. 30-1/2-40       7,770         Total         18.000 and the scale of Rs. 50-1/2-40         Total         18.010 Clerk at Rs. 5 per mensen         1 Senior Clerk at Rs. 5 per mensen         1 Senior Clerk at Rs. 5 per mensen         1 Senior Clerk at Rs. 5 per mensen         10 Matron at Rs. 5 per mensen         10 Senior Clerk at Rs. 5 per mensen each         10 Senior Clerk at Rs. 5 per mensen each         10 Senior Clerk at Rs. 5 per mensen each         10 Senior Clerk at Rs. 5 per mensen each         10 Senior Clerk at Rs. 5 per mensen each         10 Senior Clerk at Rs. 5 per mensen         10 Senior Clerk at Rs. 5 per mensen         10 Senior Clerk at Rs. 5 per mensen         10 Senior Clerk at Rs. 45 per mensen         10 Senior Clerk at Rs. 5 per mensen         10 Senior Clerk at Rs. 46 per mensen         10 Senior Clerk at Rs. 46 per mensen         10 Senior Clerk at	4 Sweepers in the scale of Rs. 30-1/2-	-55 235	•••		•••	• •••		1
2 Havildars in the scale of Rs. 45—1—50	1 Compounder in the scale of Rs. 55-	-385	-4-125-		•••		-	
20 Guarda in the scale of Rs. 30-1/2-40			•••	•••	•••	***		
Image: Stress of the start of the start of the start of the start of the start of the start of the start of the start of the start of the start of the start of the start of the start of the start of the start of the start of the start of the start of the start of the start of the start of the start of the start of the start of the start of the start of the start of the start of the start of the start of the start of the start of the start of the start of the start of the start of the start of the start of the start of the start of the start of the start of the start of the start of the start of the start of the start of the start of the start of the start of the start of the start of the start of the start of the start of the start of the start of the start of the start of the start of the start of the start of the start of the start of the start of the start of the start of the start of the start of the start of the start of the start of the start of the start of the start of the start of the start of the start of the start of the start of the start of the start of the start of the start of the start of the start of the start of the start of the start of the start of the start of the start of the start of the start of the start of the start of the start of the start of the start of the start of the start of the start of the start of the start of the start of the start of the start of the start of the start of the start of the start of the start of the start of the start of the start of the start of the start of the start of the start of the start of the start of the start of the start of the start of the start of the start of the start of the start of the start of the start of the start of the start of the start of the start of the start of the start of the start of the start of the start of the start of the start of the start of the start of the start of the start of the start of the start of the start of the start of the start of the start of the start of the start of the start			•••	•••	•••			
Allowances, Honoraria, etc.—         Local Allowances         1         Senior Clerk at Rs. 5 per mensem					-	_		
Local Allowances       1       Senior Cleik at Rs. 5 per mensem       55         1       Junior Clerk at Rs. 5 per mensem				•		l'otal	18,515	
Local Allowances       1       Senior Cleik at Rs. 5 per mensem       55         1       Junior Clerk at Rs. 5 per mensem	<b>411</b> (1) (1) (1) (1) (1) (1) (1) (1) (1) (1)							
1 Senior Clerk at Rs. 5 per mensem	Auowances, Honoraria, etc.—							
I Junior Clerk at Rs. 5 per mensem          60         I Matron at Rs. 5 per mensem	Local Allowances-					•	• •	5 a <b>4</b> a
I Junior Clerk at Rs. 5 per mensem          60         I Matron at Rs. 5 per mensem	1 Senior Clerk at Rs. 5 per mensem	***		•••	• • • •		. 55	
1 Matron at Rs. 5 per mensem		•••			•••	•••	60	
2 Case Workers at Rs. 5 per mensem each	1	•••		•••		•••	55	
2 Case Workers at Rs. 5 per mensem each	3 Instructors at Rs. 5 per mensem eac	h	• • •	•••	•••	•••	165	
4 Sweepers at Rs. 3 per mensem each	the second second second second second second second second second second second second second second second s			***	•••	•••	110	
4 Sweepers at Rs. 3 per mensem each	2 Peons at Rs. 3 per mensem each	•••		•••	•••	•••	, 69	
1 Compounder at Rs. 5 per mensem            55         1 Jamadar at Rs. 5 per mensem              55         2 Havildars at Rs. 3 per mensem each             69         20 Guards at Rs. 3 per mensem each             666         1.500              666         1.500               666         1.500                 666         1.500		•••	<b>、</b>	••••	•••	•••	<b>132</b>	· .
2 Havildars at Rs. 3 per mensem each           69         20 Guards at Rs, 3 per mensem each           666         1,500            666         1,500            666         1,500             666         1,500               666         1,500                                                         <	1 Compounder at Rs. 5 per mensem	<b></b> .	•••	• •••		•••	-	
20 Guards at Rs. 3 per mensem each            666         1,500            666         1,500             666         1,500                20 Guards at Rs, 3 per mensem               20 Guards at Rs, 45 per mensem               2 Pears at Rs, 45 per mensem each               3 Instructors at Rs, 45 per mensem each               2 Case Workers at Rs, 35 per mensem each                4 Sweepers at Rs, 35 per mensem	1 Jamadar at Rs. 5 per mensem	•••	•••	•••	•••	•••	55	
It is the rest of rest in the interval of rest in the interval of rest in the interval of rest interval of rest interval of rest interval of rest interval of rest interval of rest interval of rest interval of rest interval of rest interval of rest interval of rest interval of rest interval of rest interval of rest interval of rest interval of rest interval of rest interval of rest interval of rest interval of rest interval of rest interval of rest interval of rest interval of rest interval of rest interval of rest interval of rest interval of rest interval of rest interval of rest interval of rest interval of rest interval of rest interval of rest interval of rest interval of rest interval of rest interval of rest interval of rest interval of rest interval of rest interval of rest interval of rest interval of rest interval of rest interval of rest interval of rest interval of rest interval of rest interval of rest interval of rest interval of rest interval of rest interval of rest interval of rest interval of rest interval of rest interval of rest interval of rest interval of rest interval of rest interval of rest interval of rest interval of rest interval of rest interval of rest interval of rest interval of rest interval of rest interval of rest interval of rest interval of rest interval of rest interval of rest interval of rest interval of rest interval of rest interval of rest interval of rest interval of rest interval of rest interval of rest interval of rest interval of rest interval of rest interval of rest interval of rest interval of rest interval of rest interval of rest interval of rest interval of rest interval of rest interval of rest interval of rest interval of rest interval of rest interval of rest interval of rest interval of rest interval of rest interval of rest interval of rest interval of rest interval of rest interval of rest interval of rest interval of rest interval of rest interval of rest interval of rest interval of rest interval of rest interval of rest	2 Havildars at Rs. 3 per mensem each		••••	•••	•••	•••	69	
Travelling Allowance          1,500         Dearness Allowance           1,500         1 Superintendent at Rs. 60 per mensem          720         1 Senior Clerk at Rs. 45 per mensem          720         1 Junior Clerk at Rs. 45 per mensem          740         1 Junior Clerk at Rs. 45 per mensem          740         2 Instructors at Rs. 45 per mensem each              2 Case Workers at Rs, 35 per mensem each              2 Peons at Rs. 35 per mensem               4 Sweepers at Rs. 35 per mensem               1 Jamadar at Rs. 35 per mensem each               2 Guards at Rs. 35 per mensem each               2 Guards at Rs. 35 per mensem each	20 Guards at Rs. 3 per mensem each		· ••••	•••			666	•
Travelling Allowance          1,500         Dearness Allowance           1,500         1 Superintendent at Rs. 60 per mensem          720         1 Senior Clerk at Rs. 45 per mensem          495         1 Junior Clerk at Rs. 45 per mensem          540         1 Junior Clerk at Rs. 45 per mensem          540         2 Case Workers at Rs. 45 per mensem each             2 Case Workers at Rs. 35 per mensem each             2 Peons at Rs. 35 per mensem              4 Sweepers at Rs. 35 per mensem              4 Sweepers at Rs. 35 per mensem              2 Guards at Rs. 35 per mensem each              2 Guards at Rs. 35 per mensem each              2 Guards at Rs. 35 per mensem each </td <td>1 1 1</td> <td></td> <td></td> <td>••</td> <td></td> <td></td> <td>1.500</td> <td>•</td>	1 1 1			••			1.500	•
Dearness Allowance       1       Superintendent at Rs. 60 per mensem       720         1       Senior Clerk at Rs. 45 per mensem       995         1       Junior Clerk at Rs. 45 per mensem       945         1       Junior Clerk at Rs. 45 per mensem       946         2       Matron at Rs. 45 per mensem       990         2       Case Workers at Rs. 45 per mensem each       990         2       Case Workers at Rs. 35 per mensem each       990         2       Peons at Rs. 35 per mensem       990         4       Sweepers at Rs. 35 per mensem       990         5       1 Jamadar at Rs. 45 per mensem       995         6       2       Guards at Rs. 35 per mensem each       995         7       1       1       1         6       2       Guards at Rs. 35 per mensem       905         7       1       1       95         7       1       1       965         805       2       Havildars at Rs. 35 per mensem each       90         7       1       1       1         9       1       1       1       1         9       1       1       1       1         9       1       <		. ·						<b>-</b> .
Dearness Allowance       1       Superintendent at Rs. 60 per mensem       720         1       Senior Clerk at Rs. 45 per mensem       995         1       Junior Clerk at Rs. 45 per mensem       945         1       Junior Clerk at Rs. 45 per mensem       945         2       Matron at Rs. 45 per mensem       990         2       Case Workers at Rs. 45 per mensem each       990         2       Case Workers at Rs. 35 per mensem each       990         2       Peons at Rs. 35 per mensem       990         4       Sweepers at Rs. 35 per mensem       990         5       I Jamadar at Rs. 45 per mensem       990         6       Compounder at Rs. 55 per mensem       990         7       Jamadar at Rs. 35 per mensem       995         8       1       Jamadar at Rs. 35 per mensem       995         9       1       Jamadar at Rs. 35 per mensem each       995         9       1       Jamadar at Rs. 35 per mensem each       905         9       Superimensem each       905       905         9       1       Jamadar at Rs. 35 per mensem each       905         9       1       1       905       905         9       1       905       9	Transilling Allower					•	1,500	· · · ,
1       Superintendent at Rs. 60 per mensem	., 2 ravening Anowance	•••	***	•••		•••	.,	
1       Senior Clerk at Rs. 45 per mensem	Dearness Allowance—						• •	· ,
1 Junior Clerk at Rs. 45 per mensem           540         1 Junior Clerk at Rs. 45 per mensem           495         3 Instructors at Rs. 45 per mensem           495         2 Case Workers at Rs. 45 per mensem each              2 Peons at Rs. 35 per mensem each               4 Sweepers at Rs. 35 per mensem               4 Sweepers at Rs. 45 per mensem               4 Sweepers at Rs. 45 per mensem               5 1 Jamadar at Rs. 45 per mensem            805         6 2 0 Guards at Rs. 35 per mensem each               6                7,770		n	•••	•••	•••	• '		•
1       Juntor Clerk at its, 45 per mensem        495         3       Instructors at Rs. 45 per mensem each         1,485         2       Case Workers at Rs, 45 per mensem each         990         2       Case Workers at Rs, 45 per mensem each          990         2       Case Workers at Rs, 35 per mensem each           990         2       Peons at Rs. 35 per mensem each		•••	• • •	•••	•••	•••		•
3 Instructors at Rs. 45 per mensem each          1,485         2 Case Workers at Rs, 35 per mensem each           990         2 Peons at Rs. 35 per mensem each           805         4 Sweepers at Rs. 35 per mensem           1,540         4.1 Compounder at Rs. 45 per mensem           495         6.1 Compounder at Rs. 45 per mensem          495         6.2 Havildars at Rs. 35 per mensem each          805         7.70            7,770         6.2 O Guards at Rs. 35 per mensem each            7,770         6.2 O               7,770         6.2 O </th <th></th> <th></th> <th>•••</th> <th>•••</th> <th></th> <th></th> <th></th> <th>, ' '</th>			•••	•••				, ' '
2 Case Workers at Rs, 45 per mensem each               805         2 Peons at Rs. 35 per mensem each            805         4 Sweepers at Rs. 35 per mensem           1,540         6. 1 Compounder at Rs. 45 per mensem           495         7. 1 Jamadar at Rs. 45 per mensem           495         0. 2 Guards at Rs. 35 per mensem each           805         0. 20 Guards at Rs. 35 per mensem each           7,770         0. 20            7,770         0. 20            7,770         0. 20            7,770         0. 20            805         0. 20 <th>3 Instructors at Rs. 45 per mensem ea</th> <th>ch</th> <th></th> <th></th> <th>•••</th> <th></th> <th>•</th> <th></th>	3 Instructors at Rs. 45 per mensem ea	ch			•••		•	
2 Feons at Rs. 35 per mensem        1.540         4 Sweepers at Rs. 35 per mensem         495         6.1 Compounder at Rs. 45 per mensem         495         7.1 Jamadar at Rs. 45 per mensem         495         80.2 Havildars at Rs. 35 per mensem each         7,770         9.2 Guards at Rs. 35 per mensem each         7,770         9.3 Guards at Rs. 35 per mensem each         7,770         9.4 Grand Total        19,626         9.1 Grand Total        89,111	2 Case Workers at Rs, 45 per mensem	each	•••		. <b></b>			
4.1       Compounder at Rs. 45 per mensem       495         1.1       Jamadar at Rs. 45 per mensem       495         0.2       Havildars at Rs. 35 per mensem each       805         0.2       Guards at Rs. 35 per mensem each       7,770         0.2       Guards at Rs. 35 per mensem each       7,770         0.2       Guards at Rs. 35 per mensem each       7,770         0.2       Grand Total       19,626         Contingencies       48,000         Grand Total       89,111	2 Peons at Rs. 35 per mensem each	•••	•••	***		•••		•
1 Jamadar at Rs. 45 per mensem         805         0.2 1 Havildars at Rs. 35 per mensem each         7,770         0.1 2 1 Havildars at Rs. 35 per mensem each         7,770         0.1 2 1 Havildars at Rs. 35 per mensem each         7,770         0.1 2 1 Havildars at Rs. 35 per mensem each         7,770         0.1 2 1 Havildars at Rs. 35 per mensem each         7,770         0.1 2 1 Havildars at Rs. 35 per mensem each         7,770         0.1 2 1 Havildars at Rs. 35 per mensem each          7,770         0.1 1 Havildars at Rs. 35 per mensem each           7,770         0.1 1 Havildars at Rs. 35 per mensem each               0.1 1 Havildars at Rs. 35 per mensem each                0.1 1 Havildars                  0.1 2 1 Havildars	1 Compounder at Rs. 45 per mensem				· · · · · · · · · · · ·	• •••	495	
0.2 2 Havildars at Rs. 35 per mensem each         7,770         0.20 Guards at Rs. 35 per mensem each         7,770         Given        Total       19,626         Contingencies        48,000         Grand Total        89,111	; 1 Jamadar at Rs. 45 per mensem	•••		•••				
G. 20 Guards at Rs. 55 per lieutem each and the second and the second and the second and the second and the second and the second and the second and the second and the second and the second and the second and the second and the second and the second and the second and the second and the second and the second and the second and the second and the second and the second and the second and the second and the second and the second and the second and the second and the second and the second and the second and the second and the second and the second and the second and the second and the second and the second and the second and the second and the second and the second and the second and the second and the second and the second and the second and the second and the second and the second and the second and the second and the second and the second and the second and the second and the second and the second and the second and the second and the second and the second and the second and the second and the second and the second and the second and the second and the second and the second and the second and the second and the second and the second and the second and the second and the second and the second and the second and the second and the second and the second and the second and the second and the second and the second and the second and the second and the second and the second and the second and the second and the second and the second and the second and the second and the second and the second and the second and the second and the second and the second and the second and the second and the second and the second and the second and the second and the second and the second and the second and the second and the second and the second and the second and the second and the second and the second and the second and the second and the second and the second and the second and the second and the second and the second and the second and the second and the second and the second and the second and the se	11. 2 Havildars at Rs. 35 per mensem each	1;	•			·		
Grand Total     1041     110,020       Grand Total     48,000       Grand Total     89,111		•••	••••,	• • •	•••	····		· ·
Griefe I. (1984) Grand Total I. 89,111 Old frame Res 2 (1982)	Gi							
				(	Contingenc	les	40,000	
	0.21			1	Grand <b>P</b> ota	d	89,111	
	• • • • • • • • • • • • • • • • • • •							

.

MO-111 Bk H 2003-30

## 47, MISCELLANEOUS DEPARTMENTS-contd.

### MINISTER IN CHARGE-HONOURABLE MR. GULZARILAL NANDA.

ITEM 106. Opening of the sub-offices of the Factory Department at Dhulia, Hubli and Sholapur and creation o additional clerical and Class IV posts for these offices.

Recurrent	 Rs.	9,655	Non-recurrent	Rs. 1,500
Total	 ,,	11,155	Ultimate annual recurrent	Rs. 1,500 ,, Nil.
			•	

Remarks.-For the proper and effective enforcement of the Factories Act, 1948, it has become necessary to open sub-offices of the Factory Department at Dhulia, Hubli and Sholapur respectively with an Inspector of the Factory Department in charge. Government sanctioned in 1948 seven additional posts of Junior Inspectors of Factories and three additional posts of In pectors of Notified Factories for eff. ctive enforcement of the Factories Act as the existing Inspectorial staff of the Factory Department was found inadequate to cope with the increase in work. It is not therefore proposed to (anction any additional Inspectorial staff in connection with the opening of the sub-office) at Dhulia, Hubli and Sholapur. But it is proposed to sanction one post of Junior clerk and two posts of peons for each of the sub-offices for a period of one year in the first instance. The expenditure on account of the staff for the next year is estimated as shown below :-----. .

		•		•		Scale of pay.	•	Average cost per year.
1.	Pay of Establi	shment—				1 N N		Rs.
	3 Junior clerl 6 Peons	ks	•••	•••	Rs. 46—3— Rs. 30—1/2	85—E.B. <del>41</del> 25— —35	5—130 	2,967 2,380
							Total	5,347
Allo	wances and Ha	morari <b>a</b> -	<b>.</b>					
	Dearness allow House rent al		•••	•••	•••	*** 70.10510€ ***	••• •••	4,140, 168
	- 1.) 					1	otal	4,308
Cont	tingencies	•	•••	•••	•••		-	1,500
				•				
<b>M</b> 10	07. Creation	of certa	in gazetted	clerical an	d Class IV p	osts in the Factory I	)epartment.	
Rem	urrent	••	Rs.	8,690	Non-	recurrent	•••	Nil.
Tota	al 🐃 👘		•• ",	8,690	Ultin	nate annual recurren		Nil.

Remarks .-- The Payment of Wages Act, 1936, provides for its extension to industrial establishments. At the instance of the Government of India, Government has examined the proposal to extend the Payment of Wages Act to Port and Dock Labour in consultation with the Port and other authorities concerned and it is now proposed to extend the benefits of the Act to this class of labour. The existing staff in the Factory Department sanctioned by Government to administer the Payment of Wages Act in factories is inadequate to cope with the increase in work resulting from the application of the Act to Port and Dock labour. It is therefore proposed that the following additional staff should be sanctioned in the Factory Department for a period of one year in the first instance with effect from the 1st April 1950 :--

	Pay of Officers— One Inspector u	nder the	Payment o	of Wages I	Act	°F	ts. 2801	ale of Pay.	· · · ·	Extra cost fo one year in the first instance Rs. 3,080
ά.	Pay of Establish	ment_	-	•		-	20-500			
	2 Junior clerks						T. =			1 a. 1
		•••		• •	••	••		—140—E.B.—		1,650
	1 Peon	••					6-200.		•	· · ·
	I LEUM	14 e	·• •	••	•••	••	Rs. 35—1	/2—40	* <b>.</b> .	385
	Allowances and Travelling allow House rent allow Dearness Allow To clerks To peon	vance (fix wance to	ed) inclusiv Gazetted (	)fficer	increase	•••	•• •• •• •• ••	••	•••	1,144 330 66 660 990 385
								Total		3,575
								Grand Total	 	8,690

# 47, MISCELEANEOUS DEPARTMENTS-contd.

# MINISTER IN CHARGE-HONOURABLE MR. M. R. DESAI.

ITEM 108.	Sanction Barod	of s a.	staff e	etc. for	the Amreli	Orphanage, Baroda	, and the	Baroda	Juvenile	Reformatory,
Recurre	ot	•••		Rs.	43,996	Non-recurrent	;	•	Rs.	6,000

Kecurrent		···	10,000		TIOH-recuirente	1/8.	0,000
Total	•••		49,996	•	Ultimate annual recurrent	••• ••	Nil.

Remarks.—As a result of the merger of the Baroda State with the Province of Bombay, the Amreli Orphanage, Baroda, and the Baroda Juvenile Reformatory were taken over by the Government of Bombay. The staff on these two institutions has been sanctioned on a temporary basis for a period up to the 28th February 1950. It is proposed to continue the staff for a fur her period of one year in the first instance, with effect from the 1st March 1950.

Non-recurring—	nd hooles ato	•				Rs. 2,000
• Purchase of utensils a	na pooks etc.	•••	•••	•••	•••	2,000
Repairs to buildings a Orphanage	nd erection of a 	water pump in	the compou	ind of the An	nreli	4,000
$d^{1}$		Ŧ		Total		6,000
t = (t, s)	<u>,</u>		:			
Recurring			- 9 <sup>°</sup>			• •
Pay of Establishment— 2 Deputy Superinte	endentsRs. 75-	<b>51208</b> ;		••• - y• * * 1	•••	<b>2,100</b>
2 Clerks—Rs. 46—3	3—85—E.B.—4	—125—5—130	•••	•••	••	1,500
1 Language teacher	-Rs. 40 to 75 c	or 52 to 125	•••	•••	•••	624
l'Carpentry teache	r—Rs. 55—3—8	5			•	660
3 Cooks-Rs. 40-	1—50	•••	•••	•••	•••	1,440
10 Peons-Rs. 30-	5	•••	•••	•••	•••	3,600
2 Sweepers-Rs. 2	5 (fixed pay)	19 - 19 <b>4.</b> - 4		•••	• ••• •	та <b>боо</b> - 1
1 Matron-Rs. 46-	-385	•••	•••	•••	•••	<b>552</b>
· · 1 Tailor Instructor	-Rs. 50-90	•••	、 <b>•••</b>		•••	<b>6</b> 00 .
			•	Total	, <b>***</b>	11,676
Allowances and Honor	aria—	a fa sa an	· · · ·		• •	
Degrness Allowance	<b>;</b>			:	. , t	4,320
(1) 8 members at			••••	•••		9,000
(2) 15 members a	t Кв. 40 рег ше		•••	Total		13,320
	•	; • . • • •	•		, <del>- , .</del>	
Contingencies— (1) Rations	•••		•••	***		12,000
(2) Clothing and	bedding	•••	•••	•••	؛ ••••	4,000
(3) Service Posta			•••	•••	• • •	300
(4) Medicines	- 	· • • •	· · · ·	•••		500
(5) Lighting char	ges and office eq	uipment	•••	•••	· · ·	700
(6) Miscellaneous			•••	•••	•••	1,500
				Total		19,000
				•		

## 47, MISCELLANEOUS DEPARTMENTS-contd.

MINISTER IN CHARGE—HONOUBABLE MR. D. N. DESAI

ITEM 109.	Continuance of staff employed on account of merger of States	<b>3.</b>	
•		<b>`</b> n *	37

Recurrent	***	Rs.	23,010	Non-recurrent	Rs.	N il.
Total		••• 99	23,010	Ultimate annual recurrent	*11. ))	Nil.

Remarks.—As a result of the merger of states with the Bombay Province, the number of Districts has increased from 20 to 28. This has created additional work in the Office of the Director of Civil Supplies (Accounts). The following staff was, therefore, sanctioned in October 1949 :—

ι.

Nature of post.		Scale.		Provision required in 1950–51.
		Rs.	-1	Rs.
1 Accountant				3,375
1 Junior Accountant	••••	200—15—245		2,475
3 Deputy Accountants	• • •	140-10-200		5,190
5 Clerks	•••	75-5-140-E.B6-200		4,625
l Typist	•••	75—5—140—E.B.—6—200		925
				16,590
Provision for Dearness All	lowance	•••		6,420
	•		Total	23,010
•		•		

The above staff is required to be continued during the next year and the necessary provision is proposed accordingly.

### MINISTER IN CHARGE-HONOURABLE MR. GULZARILAL NANDA.

ITEM 110. Opening of an Automobile Engineering Section in the Government Industrial Training Workshop at Ahmedabad.

•		÷	•	•	i	•• •	
$\mathbf{Recurrent}$	• • •	Rs.	4,695	Non-recurrent		Rs.	16,200
Total		••• •,	20,895	· Ultimate annual recurrent		••• ,,	5,512

Remarks.—In Ahmedabad, a fully equipped and well staffed engineering workshop has been established for imparting training in turning, fitting, smithy, and mouldering, tailoring, carpentry and painting to young apprentices and adult men either in or out of employment as alternative occupations. A qualified Superintendent is in charge of this workshop and there are special instructors for each trade. It is proposed to add on more section an Automobile Engineering section to enhance the utility and popularity of the workshop. The details of recurring and non-recurring expenditure for the proposed Automobile Mechanical section were discussed by the Technical Advisory Board at Ahmedabad. By equipping the Automobile section with staff and tools as recommended by the Board it will be possible to turn out really qualified motor mechanics for whom there is an increasing demand. In view of the prevailing unemployment among the textile workers of Ahmedabad as a result of the recent closure of mills, the Automobile section, if started, would enable the textile workers to secure Government jobs without any delay. The object of the section is to impart instruction in repairs and maintenance of internal combustion engines, motor cars, motor cycles, gas plant, etc.

The details of the staff and the expenditure during the next year on account of opening an Automobil-Engineering Section are shown below :---

I—Pay of Establishment	••••	•••	•••		Rs.	Rs. 1,430
One Automobile Inspector One Cleaner on Rs. 30—1			)10170 	•••• 5. •••	1,100 330	•
11-Allowances and Honoraria	, etc.		•••	•••	· •	1,265
Dearness allowance House rent allowance		•••		•••	990 187	
Compensatory allowance	••••	•••	•••	•••	187	

# 47, MISCELLANEOUS DEPARTMENTS-concld.

•

# . MINISTER IN CHARGE- HONOURABLE MR. GULZARILAL NANDA.

II—Contingencie	8	•••	***	•••			* Rs.	Rs, ' 18,200
Non-recurrent- One oil engin		amp start	t)			•••	3,500	
. One oil engin	.e (12 H. P. C	old start)		••••		•••	3,500	
One motor cy	zcle	•••		• • •			1,500	
One Gas plan	ıt	•••	•••	•••	•••	• • •	1,200	
Old automob	ile machinery	<del>,</del>	•••		•••	• • •	3,000	
Tools and oth electric dri	ter accessories ll pull block e				hammers, c	hain,	3,000	
Furniture		•••	•••				<b>8</b> 00	
			·		Total	•••	16,200	
<i>Recurrent</i> — Crude oil, pet	trol Kerosene	, grease C	otton etc.	•••	•		2,000	
-	trol Kerosene	, grease C	lotton etc.	 Tot	 al, recurrent	••• 	2,000 4,695	
-	trol Kerosene	, grease C	lotton etc.		• al, recurrent n-recurrent	····  ···		
-	trol Kerosene	, grease C	otton etc.		-		4,695	
-	trol Kerosene	, grease C	otton etc.		-		4,695	
-	trol Kerosene	, grease C	otton etc.		n-recurrent Total	•••• • -	4,695 16,200 20,895	Яв
-	trol Kerosene	, grease C	otton etc.		n-recurrent Total	•••• • -	4,695 16,200 20,895	. Rв. 2,57,274
-	• • • •				n-recurrent Total	•••• • -	4,695 16,200	. Rв. 2,57,274 5,35,200
Crude oil, pet	• • • •	· · · · · ·		Total, No	n-recurrent Total	•••• • -	4,695 16,200 20,895  ent	2,57,274 5,35,200
Crude oil, pet	· · · · · · · · · · · · · · · · · · ·	· · · · · ·		Total, No	n-recurrent Total	•••• • -	4,695 16,200 20,895	2,57,274 5,35,200

## 237:

### 50, CIVIL WORKS.

## MINISTER IN CHARGE-HONOURABLE DR. JIVRAJ N. MEHTA.

ITEM 111. Add	litionål temp	o <b>rary establi</b>	shment for th	e Gangapu	r Storage Divis	ion in the	Deccan Irriga	tion Circle.
Recurrent		Rs.	56,800	Non-1	recurrent		Rs.	Nil.
Total	•••	,,	56,800	Ultin	ate annual recu	rrent .		Nil.
Remarks.—I	t is proposed	to sanction	the marginal	y noted a	dditional establ	ishment,	which is req	uired by the
Establishment	•	Scale of pay.			Superintendin	g Engin	leer, Deccan	Irrigation
4 Deputy Engineers	. Rs. 220—15	400-E.B2	0500-E.B5	25 <b>850.</b>	Circle, for the	Gangapu	ır Storage Di	vision. The
12 Overseers			C.B.—100—220-	- <u>E.B</u>	work of consti	ucting th	e Dam on th	e Godavari
4 Clerks	. Rs. 92—8—				river will proc	eed on a	three shift ba	sis from the
8 Clerks	. Rs. 46-3-	-854105.			next fair seasc	n, when t	he adequate a	rrangements
12 Peons .	. Rs. 30—1/2	2—35.			for lights for a	night wor	king are to be	e made. At

that stage, it will be necessary that a responsible organisation should look after the flood lighting of the entire working area and other equipment, such as electrical pumps, colony lighting and various electrical machines for efficient and economic working. Moreover, the Dam is being constructed by means of costly machines, and hence the organisation, which is required to keep pace with the intensive outturn, has to be adequate in strength so that the outturn would not be impaired.

2. The Dam is to be completed by June 1952. It is necessary to complete by that date the construction of the Canals at least in its upper reaches so that the storage of lake can be utilised with the canals. It is also proposed to start the construction work on the Niphad Adgaon Road from the next year and to complete it within a year and half, as the Nasik Harsul Road will be submerged in the lake. The traffic on the latter road will, therefore, be diverted to the former one. The Sub-Divisional Officer on the Dam Construction will be fully busy with the work of the Dam itself, it will not be possible for any of the Dam Sub-Divisions to undertake this work.

3. In the circumstances stated above, it is necessary to open the following four Sub-Divisions under the Gangapur Storage Division :----

1 Electrical Sub-Division.

2 Canal Construction Sub-Division.

The establishment is proposed to be sanctioned on a temporary basis for the period from the 1st April 1950 to the 28th February 1951 in the first instance. The cost involved during the year 1950-51 is Rs. 56,800 as detailed below (for 11 months) :--

Item.							Amount.
							Rs.
(a) Pay of Officers	•••	•••	•••	* • •	•••	•••	<b>9,</b> 700
(b) Pay of Establishment	•••	•••	•••	•••	•••	•••	<b>2</b> 2,600
(c) Allowances (Dearness a	llowance)	•••	•••	•••	•••	•••	16,500
(d) Contingencies	••••	•••	***	•••	•••	•••	8,000
							<u></u>
					Total	•••	56,800

ITEM 112. Training class for Overseers and Sub-overseers under the Executive Engineer, Poona Irrigation and Research Division, in the Duccan Irrigation Circle.

Recurrent	 Rs.	7,000	Non-recurrent	Rs.	Nil.
Total	 •••• >,	7,000	Ultimate annual recurrent	,,	Nil.

Remarks.—Government proposes to undertake the construction of Land D single Projects on all major and other important canals of D scean and this will involve heavy programme of drainage works during the next ten years. A properly trained technical staff to handle the programme is nacessary. In order to meet the shortage of sectional staff, it is considered necessary to open under the Executive Engineer, Poona Irrigation and Research Division,

<sup>1</sup> Road Sub-Division.

## 50, CIVIL WORKS-contd.

239

### MINISTER IN CHARGE—HONOURABLE DR. JIVRAJ N. MEHTA.

a training Class for Overseers and Sub-overseers for the specialised works of survey and construction of Land Drainage Projects. The overseers will be given training for the period of four weeks, thereafter they will be put in charge of sections of the proposed canal Drainage Sub-Division. The period of training for the Sub-overseers will be for simmonths. It is proposed to train 36 candidates annually (11 Departmental and 25 outsiders). The Departmental candidates will receive their pays during the period of training, but they will have to pay the boarding and lodging expenses to Government to the extent of Rs. 35 per mensem. As regards non-departmental candidates, it is proposed to give a stipend of Rs. 5 per mensem to each in addition to free boarding and lodging which will cost to Government Rs. 35 per mensem per candidate. It is also proposed to engage some teaching staff. The annual expenditure on account of stipend to the outside trainage at Rs. 40 each per mensem will be Rs. 6,000 and that on account of the teaching staff about Rs. 1,000. The classes will be con lucted for a period of about ten years, as the general project of the drainage schemes extends over that period. The annual recurring expenditure during the year 1950-51 will be Rs. 7,000.

	ſ	Recurrent		Rs. 63,809	•
Gravd Total-50, Civil Works	}	Non-recurrent			
	ł	Total	•••	63,800	
			· ·	· · · · · · · · · · · · · · · · · · ·	

## 51, BOMBAY DEVELOPMENT SCHEME.

### MINISTER IN CHARGE-HONOURABLE DR. JIVRAJ N. MEHTA.

· · · · ·	• • • •	4.	(To be fin	anced f	rom th	ie Spec	rial D	evelopm	ent Fu	nd.)				
ITEM 113.		layout and erwadi Sche	construc				· .	• • • •	·		,	t i Satt	••	
Recurren			Rs.	Nil.		- No	on-rec	urrent	•	••••		Rs.	41,000	:

Ultimate annual recurrent

••• ,,

Nil.

Remarks.—In order to better the lot of the backward class people, Government is making every possible effort, which would help them to better their conditions. Accordingly, the Kherwadi Scheme has been taken up. In the Kherwadi village about 150 backward class families reside on Government lands taken by them on lease. They carry on their business, viz. tannery, which is their main source of livelihood. There is no proper sanitation in the village. With a view to improve the conditions of these people from all points of view, viz. sanitation, education, etc., a layout prepared by the Kherwadi Committee has been sanctioned by Government. The following expenditure is required for implementing the scheme :—

41,000

· · · · ,,

• • •

Total

	$v \in M(r, 0)$	· · · · ·			Amounts required. Rs.
(1) For Survey and layout of Roads	•••	•••	•••	•••	1,000
(2) For filling in low-lying plots and for	extension of sm	all roads	•••	•••	30,000
(3) For construction of roads	•••	•••	•••	•••	10,000
					41,000
		_			Rs.
		Rec	urrent		*****
Grand Total-51, Bombay Develo	opment Scheme	{ Nor	1-recurrent		41,000
		Ì	Total		41,000
		~			

## 55, SUPERANNUATION ALLOWANCES AND PENSIONS.

## MINISTER IN CHARGE-HONOURABLE MR. V. L. MEHTA.

ITEM 114. Increase in the annual grant from the Compassionate Fund (for dependants of prematurely deceased Government servants left in indigent circumstances).

Recurrent		Rs.	8,000	Non-recurrent	Rs.	Nil
Total	•••	,,	8,000	Ultimate annual recurrent	···· ,,	8,000

*Remarks.*—The present provision of Rs. 24,000 is inadequate. As a consequence of the merging of the States in the Province of Bombay, the number of applications has greatly increased. It is proposed to raise the provision by Rs. 8,000 per annum.

			Rs.
	Recurrent	•••	8,000
Grand Total-55, Superannuation, etc	 { Non-recurrent		•••••
	Total	•••	8,000
	•		

### 56, STATIONERY AND PRINTING.

## MINISTER IN CHARGE-HONOURABLE MR. G. D. TAPASE.

ITEM 115. Continuance of the Second Shift at the Government Central Press, Bombay.

Recurrent	t 	Rs.	3,46,956	Non-recurrent	Rs.	Nil
Total		••• >>	3,46,956	Ultimate annual recurrent	.*.* >>	<b>5</b>

Remarks.—The printing work at the Government Printing Presses has increased considerably and is continuously increasing since the last few years. The main burden has fallen on the Government Central Press, Bombay, where all timed publications and emergent requirements of Government are printed. In spite of all efforts made by the management the arrears are mounting up and they show no sign of reduction with the result that there is a very heavy congestion of arrears accumulating at that Press. One of the measures adopted by Government to improve the situation is to introduce a second shift at that Press. The second shift has been working since 7th February 1949 and has since been expanded by appointment of additional staff from time to time. It is now proposed to continue the staff mentioned in the accompanying statement for a further period of one year in the first instance. The proposal involves a recurring expenditure of Rs. 3,46,956 as shown in the statement.

Statement showing the staff required for the continuance of the second shift at the Government Central Press,

### Bombay.

Serial No.	Name of the posts and their scales.		nated expenditure for 950–51.
1	2	Pay. 3	Dearness allowance. 4
		Rs.	Rs.
1	5 posts of Linotype operators in the grade of Rs. 125-6-155-E.B 8-195	7,860	3,000
2	8 posts of Mono key-board operators in the grade of Rs. 100-5-125- E.B6-185	10,080	4,800
3	10 posts of Monotype Caster-attendants in the grade of Rs. 70—3—100—         E.B.—5—125	8,760	5,400
4	50 posts of Senior Compositors in the grade of Rs. 70-3-100-E.B. 5-150	43,800	27,000
5	8 posts of Galley-pressmen in the grade of Rs. 50-1-65	4,896	4,320
6	10 posts of Readers in the grade of Rs. 75-5-140-E.B6-200	9,600	5,400
7	10 posts of Copy-holders in the grade of Rs. 65-5-125	8,400	5,400
8	10 posts of Machinemen in the grade of Rs. 75-4-95-E.B5-120	<b>9,4</b> 80	5,400
9	10 posts of Flymen in the grade of Rs. 45-3-75	5,760	4,200
10	10 posts of Assistant Binders in the grade of Rs. 45-3-75	5,760	4,200
11	25 posts of Binder's Boys in the grade of Rs. 40–2–50	12,600	<b>8,4</b> 00
12	1 post of Guillotineman in the grade of Rs. 55—2—75	684	540
13	2 posts of Counters in the grade of Rs. 45-1-60	1,104	840
14	5 posts of Clerks in the grade of Rs. 75-5-140-E.B6-200	<b>4,8</b> 00	2,700
15	2 posts of Peons in the grade of Rs. 35-1/2-40	. 840	840
16	2 posts of Watch and Ward men in the grade of Rs. $35-1/2-40$	. 840	84
17	1 post of Assistant Manager in the grade of Rs. 300-15-450	. 3,780	•••••
18	1 post of Overseer in the grade of Rs. 200-1-270	. 2 <b>,5</b> 20	72
19	1 post of Assistant Head Printer in the grade of Rs. 100-5-145-7- 180	1 600	69

# 56, STATIONERY AND PRINTING-contd.

# MINISTER IN CHARGE-HONOURABLE MR. G. D. TAPASE.

Serial	• Name of the posts and their scales.	Recurrent Estim	ated expenditure for 950-51.
No. 1	2	Pay. 3	Dearness allowance. 4
•		Rs.	Rs;
20	3 posts of Composing Foremen in the grade of Rs. 125-8-205	4,788	1,800
21	1 post of Assistant Head Book-binder in the grade of Rs. 100-5-145 -7-180		
22	1 post of Mono Mechanic in the grade of Rs. 155-8-235	1,260	600
23		1,956	660
25 24	5 posts of Machine Men in the grade of Rs. 75-4-95-E.B5-125	4,740	2,700
	5 posts of Fly-boys in the grade of Rs. 45-3-75	2,880	2,100
25 26	2 posts of Reservists in the grade of Rs. 40-2-50	1,008	840
26	2 posts of Section-holders in the grade of Rs. 80-5-110	1,920	1,080
27	15 posts of Binders in the grade of Rs. 55-5-85	9,900	8,100
28	10 posts of Assistant Binders in the grade of Rs. 45-3-75	5,400	4,200
29	2 posts of Machinemen in the grade of Rs. 75-4-95-E.B5-120	1,080	1,080
<b>3</b> 0	2 posts of Flymen in the grade of Rs. 45-3-75	1,080	. 840
31	2 posts of Metal Furnace Attendants in the grade of Rs. $50-1-65$	1,200	840
32	One post of Progress Checker in the grade of Rs. 100-5-145-7-180	1,200	<b>3</b> 840
33	2 posts of Mono-keyboard Operators in the grade of Rs. 100-5-125- E.B6-185	2,400	1,080
3 <b>4</b>	20 posts of Compositors in the grade of Rs. 70-3-100-E.B5-150	16,800	10,800
35	8 posts of Distributors in the grade of Rs. 50-2-70	4,800	3,360
86	2 posts of Machine Mukadam in the grade of Rs. 95-5-130	2,280	1,080
87	1 post of Assistant Type Store-keeper in the grade of Rs. 75-5-100	900-	540
3 <b>8</b> - ·	4 posts of Rollermen (Gally) in the grade of Rs. 45-1-55	2,160	1,680
39	1 post of Roller maker in the grade of Rs. 50-1-65	600	420
10	1 post of Carpenter (Junior) in the grade of Rs. 50-1-70	600	420
1	1 post of Warehouse Mukadam in the grade of Rs. 653-80	· 780	<b>54</b> 0
2	I post of Cooly in the grade of Rs. $35-1/2-40$	420	420
3	1 post of Sweeper in the grade of Rs. $35-1/2-40$	<b>4</b> 20	420
4	1 post of Halalkhore in the grade of Rs. 35-1/2-40	<b>4</b> 20	420
- 3	Grand total	2,32,284	1,44,060
		2,14,956	1,32,000

Mo-III Bk H 2003-31a

## 56, STATIONERY AND PRINTING-contd.

# MINISTER IN CHARGE-HONOURABLE MR. G. D. TAPASE.

ITEM 116. Continuence of the additional staff at the Yeravda Prison Press, Poona, sanctioned on account of increase in work.

Recurrent	1 • • •	Rs.	43,320	Non-recurrent	Rs.	Nil	
Total			43,320	Ultimate annual recurrent	••• ,,	Nil	• • • • •

*Remarks.*—In order to cope with the heavy pressure of work at the Yeravda Prison Press, Poona, Government has sanctioned from time to time the following additional staff at the Press :—

rial N	<b>0.</b> .	Designs	ation of post.		No. of posts.	Scale of pay.
1			2		3	4
				·		Rs.
1.	Compositors.				15	50-3-80-E.B4-120.
2	Compositors				5	35—1—40 (Reservists).
3.	Assistant Composing		•••	<b>* • •</b>	1	855140.
<b>4</b> .	Stereo Typer	•••	•••		1	45-1-50-2-60.
	Reader		•••	•••	. 1	46-3-85-E.B4-125-5-130.
6.	Copy-holders		•••	•••	3	45275.
<i>7</i> .	Assistant Overseer	•••			1	1005140.
	Machineman		•••	•••	1	50-3-71-E.B4-95.
9	Machineman		•••		1	50-3-71-E.B4-95.
10.	Binders	•••	•••	•••	<b>2</b>	45-2-75.
11.	Clerks		•••	•••	2	100-8-140.
12.	Clerks	•••	•••	•••	4	46-55-3-85-E.B4-125-5-1

The above staff is also eligible for the dearness and the house rent allowances as admissible under the rules. The period of sanction last accorded for the continuance of the staff expires on 28th February 1950. As the pressure of work at the Press still continues, it is accordingly proposed to continue staff for the period of one year in the first instance from 1st March 1950. The proposal involves a recurring expenditure of Rs. 43,320 (Rs. 24,024 pay plus Rs. 19,296 allowances).

ITEM 117. Continuance of the additional staff at the Government Central Press sanctioned on account of the installation of one Linotype machine and three Kelly No. 2 machines.

Recurrent		Rs.	- 25,884	Non-recurrent	Rs.	Nil
Total	•••	••• ,,	25,884	Ultimate annual recurrent	••• ,,	Nil

Remarks.—Government has sanctioned the creation of the following posts at the Government Central Press on account of the installation of one Linotype machine and three Kelly No. 2 machines :---

erial		Recurrent Estimated expenditure for 1950-51.			
No.	Name of the posts and their scales.	Pay.	Dearness allowance.		
1	2	3	4		
1	One post of Linotype Operator in the grade of Rs. 125-6-155-E.B.	Rs.	Rs.		
1.	8-195 $3$ $3$ $3$ $3$ $3$ $3$ $3$ $3$ $3$ $3$ $3$ $3$ $3$ $3$ $3$ $3$ $3$ $3$ $3$ $3$ $3$ $3$ $3$ $3$ $3$ $3$ $3$ $3$ $3$ $3$ $3$ $3$ $3$ $3$ $3$ $3$ $3$ $3$ $3$ $3$ $3$ $3$ $3$ $3$ $3$ $3$ $3$ $3$ $3$ $3$ $3$ $3$ $3$ $3$ $3$ $3$ $3$ $3$ $3$ $3$ $3$ $3$ $3$ $3$ $3$ $3$ $3$ $3$ $3$ $3$ $3$ $3$ $3$ $3$ $3$ $3$ $3$ $3$ $3$ $3$ $3$ $3$ $3$ $3$ $3$ $3$ $3$ $3$ $3$ $3$ $3$ $3$ $3$ $3$ $3$ $3$ $3$ $3$ $3$ $3$ $3$ $3$ $3$ $3$ $3$ $3$ $3$ $3$ $3$ $3$ $3$ $3$ $3$ $3$ $3$ $3$ $3$ $3$ $3$ $3$ $3$ $3$ $3$ $3$ $3$ $3$ $3$ $3$ $3$ $3$ $3$ $3$ $3$ $3$ $3$ $3$ $3$ $3$ $3$ $3$ $3$ $3$ $3$ $3$ $3$ $3$ $3$ $3$ $3$ $3$ $3$ $3$ $3$ $3$ $3$ $3$ $3$ $3$ $3$ $3$ $3$ $3$ $3$ $3$ $3$ $3$ $3$ $3$ $3$ $3$ $3$ $3$ $3$ $3$ $3$ $3$ $3$ $3$ $3$ $3$ $3$ $3$ $3$ $3$ $3$ $3$ $3$ $3$ $3$ $3$ $3$ $3$ $3$ $3$ $3$ $3$ $3$ $3$ $3$ $3$ $3$ $3$ $3$ $3$ $3$ $3$ $3$ $3$ $3$ $3$ $3$ $3$ $3$ $3$ $3$ $3$ $3$ $3$ $3$ $3$ $3$ $3$ $3$ $3$ $3$ $3$ $3$ $3$ $3$ $3$ $3$ $3$ $3$ $3$ $3$ $3$ $3$ $3$ $3$ $3$ $3$ $3$ $3$ $3$ $3$ $3$ $3$ $3$ $3$ $3$ $3$ $3$ $3$ $3$	1 570	600		
2.	Two posts of Readers in the grade of Rs. 75-5-140-E.B. 6-200	7 000	1,080		
3.	Two posts of Copy-holders in the grade of Rs. 65-5-125	1,600	1,080		
4.	One post of Binder in the grade of Rs. 55-5-85	790	540		
5.	Ten posts of Binder's Boys in the grade of Rs. 40-2-50	5,040	4,200		
6.	Three posts of Machinemen in the grade of Rs. 75-4-95-E.B. 5-120	2,844	1,620		
7.	Three posts of Fly-boys in the grade of Rs. 45-3-75	1,728	1,260		
	Grand total	15,504	10,380		

In view of the heavy pressure of work at the Press, it is necessary that the staff should be continued further. It is, therefore, proposed to continue the staff for a further period of one year with effect from 1st March 1950. The proposal involves a recurring expenditure of Rs. 25,884.

...-

. . .

## 56, STATIONERY AND PRINTING-conold.

## MINISTER IN CHARGE-HONOURABLE MB. G. D. TAPASE.

ITEM 118. Temporary additional staff for the Government Photozinco Press, Poona, for clearing arrears.

Recurrent		Rs.	24,695	Non-recurrent	•••	Rs.	Nil
Total	•••	,,	24,695	Ultimate recurrent	•••	*** 33	Nil

*Remarks.*—The printing work of maps at Government Photozinco Press, Poona, has increased considerably and is, continuously increasing, with the result that in spite of strenuous efforts made by the management, the arrears are mounting up. They do not show any sign of coming down with the result that at present there are over 4,000 maps in arrears. In order to cope with the growing demand on printing of maps in future on account of the various Post-War Reconstruction Schemes and merger of the States into the Bombay Province, the clearing of the arrears seems to be a necessity. It is therefore proposed to appoint the following additional temporary staff for the Government Photozinco Press, Poona, for a period of one year in the first instance. The proposal involves a recurring expenditure of Rs. 24,695 including dearness allowance as shown below :—

Name of posts and their scales of pay.		Expenditure during 50-51 for 11 months.
16 posts of Tracers in the grade of Rs. 45-2-75-3-90	• • •	Rs. 7,920
One post of Vandyke Operator in the grade of Rs. 45-2-75-3-90		495
One post of Auxiliary to the Operator in the grade of Rs. 40-1-50-2-60		440
One post of Photographer in the grade of Rs. 45-2-75-3-90	•••	495
One post of Intensifier in the grade of Rs. 45-2-75-3-90	•••	495
One post of Auxiliary to the Photographer in the grade of Rs. 40-1-50-2-60	•••	440
One post of Transfer Printer in the grade of Rs. 45—2—75—3—90	•••	495
One post of Transfer Washer in the grade of Rs. 45-2-75-3-90		495
One post of Transferer in the grade of Rs. 45-2-75-3-90,	•••• .'	495
One post of Laboratory Assistant in the grade of Rs. 50-3-80-5-125	•••	<b>55</b> 0
		12,320
Dearness allowance	•••	12,375
Total	•••	24,695
Recurrent	•••	Rs. 4,40,855
Grand Total—56, Stationery and Printing { Non-recurrent	•••	• • • • • • •
[ Total	•••	4,40,855
∫Recurrent		44,02,574
Grand Total charged to Revenues excluding new Major Works. ( Non-recurrent		49,65,432
Total		93,68,006

<u> 248</u>

# 70, CAPITAL OUTLAY ON IMPROVEMENT OF PUBLIC HEALTH.

## MINISTEE IN CHARGE-HONOURABLE DR. JIVRAJ N. MEHTA.

ITEM 119. Miraj Water Supply Scheme-Provision of meters on Distribution System:

Recurrent		Rs.	Nil.	Non-récurrent	Rs.	87,800
Total	·	. T ·	87,800	Ultimate annual recurrent	••• ,,	Nil.

Remarks.—The scheme as designed by the Miraj State authorities envisaged sale of water by house connections and general water cess. The Miraj Municipality has declined to take up the maintenance of the distribution system and the selling of water to consumers. Government will, therefore, have to sell water to consumers direct and collect revenue. Consequently water will have to be sold by meter and hence arises the necessity of purchasing meters. The necessary meter rent will be recovered from the consumers.

The estimated cost of the meters is Rs. 87,800 (net) and with centage charges at 27 per cent, it works out to Rs. 1,11,506 (gross).

ITEM 120. Constructing staff quarters and two seated acqua privy at Bund Bridge Pumping Station, Poona, and acquisition of land therefor.

Recurrent	•••	Rs.	Nil.	Non-recurrent	Rs.	26,700
Total		••• • • • • • • •	26,700	Ultimate annual recurrent	· , ,	Nil.

Remarks.—The Pumping Station is situated away from the city and is being run continuously all day and night to cater to the needs of Yeravda area, Central Jail, Mental Hospital and Aerodrome, etc. The Station was constructed in 1943-44 as a temporary expedient for supply of water required for all the Military camps located in Yeravda area and beyond up to the Dighi camp including Lohogaon and Tata Air Factory. It was thought that this expedient was intended as a temporary measure during the war. After the war, conditions did not come to normal and the Military camps and the consequent demand for water have come to stay as a permanent feature. The demand is constantly increasing. Quarters for the staff are therefore of an urgent necessity. Utility concerns should have staff quarters. The plans and estimates for the work have been approved administratively. The total estimated cost of the work together with 27 per cent. centage charges amounts Rs. 33,900. A provision of Rs. 26,700 for the work is proposed accordingly.

			· · ·		Rs.
	2		Recurrent		
	112	Grand Total-70, Capital Outlay on Improvement	Non-recurrent		1,14,500
•	c	of Public Health.	. Total	· 「	1,14,500

### 72, CAPITAL OUTLAY ON INDUSTRIAL DEVELOPMENT.

### MINISTER IN CHARGE-DR. M. D. D. GILDER.

ITEM 121. Establishment of a State Company for the manufacture of Penicillin, Sulpha Drugs and Anti-malarial drugs.

Recurrent	•••	Rs. Ni	il. Non-recurrent	•••	Rs.	38,50,000
Total	• • •	,, 38,	,50,000 Ultimate annual	recurrent	••• ,,	Nil.

*Remarks.*—The Government of Bombay has agreed to participate in the scheme for the manufacture of penicillin, sulpha drugs and anti-malarial drugs, along with the Government of India. Under this scheme the Union Government is to contribute 51 per cent. of the capital required. The balance of 49 per cent. is to be contributed by the Government of Bombay. According to the estimates of the capital requirements of the proposed factory submitted by the Committee constituted by the two Governments as a preliminary to the establishment of a state concern for the manufacture of penicillin, etc., the total amount required is Rs. 4 crores of which the broad particulars are as follows :—

								Total in Rupees.
								Rs.
A-General	•••		•••	•••	•••	F a 1	***	95,00,000
B—Services	•••	• • •	•••	•••	•••	• • •	•••	51,35,900
C—Penicillin	•••	•••	•••	•••	•••	• • •	•••	1,00,67,600
D—Sulpha and	Anti-mala	rial Drugs	•••	•••	•••	•••	•••	64,13,500
E—Working Ca	pital for P	enicillin, Su	lpha and A	.nti-malaria	l Drugs		***	88,83,000
	٠					Total	•••	400,00,000

It is proposed to make a provision of Rs. 38.5 lakhs during 1950-51 as this Government's contribution to the capital outlay on the scheme on the basis mentioned above.

				Rs.
		Recurrent	•••	******
Total—72, Capital Outlay on Industrial Develop	ment	$\begin{cases} Non-recurrent \end{cases}$	•••	38,50,000
		<b>Total</b>	•••	38,50,000

LIST OF NEW MAJOR WORKS PROVIDED IN THE BUDGET FOR 1950-51 (EXCLUDING THOSE PERTAINING TO THE POST-WAR RECONSTRUCTION AND DEVELOPMENT PROGRAMME).

• .

··· · · ·

мо-ш Вк Н 2003—32

.

مهمه بالريبية بالمحرور الراري

•

-

••• •• ••

••• ••• ••• ••• •••

• • •

•••

Miscellaneous Depar	tments		•••	•••	•••	•••	26,000
Civil Works	•••	•••	•••	•••	•••	•••	1,44,000
				Total, Ci	vil Buildin	gs	6,15,417
(ii) Communications	•••	•••	•••	••• •••	•••	•••	2,35,163
	• .	T	otal, Buildin	gs and Con	imunicatio	ns	8,50,580

## ABSTRACT OF NEW MAJOR WORKS UNDER "81, CAPITAL ACCOUNT OF CIVIL WORKS OUTSIDE THE REVENUE ACCOUNT."

						E	xpenditure during 1950-51.
Civil Buildings-							Rs.
Education	•••	•••	• • •	***	***	•••	6,46,000
Medical	•••	***	•••	•••			1,50,000

•

¢.

Total, Civil Buildings ... 7,96,000

---

€

Expenditure during 1950-51.

Rs.

1,88,120

2,14,997

42,300

.

...

• • •

•••

•••

# ABSTRACT OF NEW MAJOR WORKS UNDER "50, CIVIL WORKS."

• • •

...

...

...

•••

...

(i) Civil Buildings-

Police

Medical

<u>د</u> .

Agriculture

Item No. 1	Executive Division. 2	Locality. <sub>.</sub> 3	Name of work.	Amount of Estimate. 5	Proposed provision 6	_
í 1	Presidency Division.		CUILDINGS Police (Home). Construction of additional police Lock-ups for 60 undertria Prisoners in the compound of the office of the Superin- tendent of Police, 'C' Divi- sion, at Jacob Circle, Bombay.		<b>Rs.</b> 1,19,612	The lock-up accommodation totally inadequate at each pole Station in Greater Bomba Consequently all the lock-up are overcrowded. Last ye some prisoners escaped from t lock-up at the Nagpada Poli
						absolutely necessary to constru- additional lock-ups to relia congestion in the existing on- Government has already sar tioned construction of lock-up for 60 prisoners each at Gra House, Palton Road and Worli. It is now proposed construct additional lock-ups f 60 prisoners in the compour of the office of the Superintendo of Police, 'C' Division, Jace Circle, Bombay. The propos- work is urgent and requires to be taken in hand as early a possible. It has already be administratively approved by
2	North Thana		al Government Department).	<b>68,508</b>	68,508	Government. The N. C. C. units located at the Ismail Yusuf College, Andher have been established and func- tioning regularly for the last on year. In the interest of the smooth and successful running of the N. C. C. Scheme it is absoluted ly essential that necessar accommodation for office an armoury for storing arms an ammunition for the Colleg Platoon is provided at an early date. Government has accepted the necessity of providing neces sary accommodation for these units. The plans and estimates for the work are being adminis- tratively approved.
	Presidency Division.		Constructing two blocks of W.Cs. (each containing 12) for servants' quarters in the compound of St. George's Hospital, Bombay.	24,434	24,434	The existing W. Cs. <sup>3</sup> in the servants quarters are most unbygionic and inadequate. It is, therefore proposed to demolish them and construct two blocks of W. Cs. The work is urgent and essential from the hygicnic point of view. The plans and estimates have
. 1	Presidency Division.	Bombay	Construction of an administra- trative block and new operation theatre at Cama and Albless Hospitals, Bombay.	<b>1,60,</b> 000	1,60,000	been approved. The necessity of this work has already been accepted by Govern- ment. Government has accor- dingly accepted a donation of Rs. 1 lakh from Mr. M. G. Desai for this work. The detailed plans and estimates will be approved shortly.
£	Surat Division.	Surat	Construction of a building for the establishment of dispensary at Kharwasa in Surat District.	20,563	20,563	Government has accepted the dona- tion of Rs. 46,400 offored by the Executors to the Estate of late Sardar Rao Bahadur Bhimbhai R. Naik for the establishment of an indoor dispensary at Kharwasa in Surat District on certain conditions. The population of Kharwasa is about 700. There are 20 villages within a radius of five miles from Kharwasa. The dispensary will serve an approxi- mate population of 10,000. The actual construction of the dis- pensary is proposed to be taken up early next year (1950-51). The approximate cost of the building will be Rs. 20,563. Government will have to incur an ultimate recurrent expendi- ture of Rs. 6,716 per annum on the staff for which a separate new item is put up by the Health and Local Government Depart- ment. The plans and estimates

Mo-IIF Bk H 2003-32a

•

em	Executive	Locality.	Name of work.	- Amount- of Estimate.	- Proposed provision.	Remarks.
o. 1	Division. 2	3	4	5	6	7
				Rs.	Rs.	· · · · · · · · · · · · · · · · · · ·
			Dengrimoni)-contd			
3	Medical (Heath a City and Deve- lopment Division, Baroda.	Compound of Bun g a l o w No. 15, Baroda.	nt Department)—contd. Additions and alterations to the Bungalow No. 15 for providing temporary hostel accommodation for students of the Baroda Medical College.	<b>44,775</b>	<b>10,000</b>	Pending construction of permane buildings for the new hostels of students at the Baroda Media College, temporary hostel acco modation for about 15 stude has been provided in a P. W. building. This accommodati
	·.					will be quite inadequate wh next year's admission of studen to the Medical College are ma in June 1950. The Univers Inspection Committee after inspection of the Baroda Medi College had remarked as follows: "A hostel has been made ave able in a hired building, but t sanitary arrangements there
• .	•		•			very poor and must be augment as early as possible''. In circumstances the works propos are very urgent and cannot postponed. It is therefor proposed to provide an amor
•						of Rs. 10,000 for this work in t 1950–51 budget. The plans a
•	•		· · · · · · ·			estimates will be approv shortly.
_	•		Forest Department). (i) Construction of cattle			At present there are no quart
•	Nira Canals Division.	Akluj	tural Research Sub stations at Akluj.			for servants and sheds for car at any of the agricultu Research sub-stations at Ak Deolali and Lakhmapur.
		Theologi	(ii) Construction of cattle	14,100 <b>}</b>	42.300	cattle are housed in tempor sheds prepared from bambo
	Ahmed n a g a r Division.		aheds and servants quarters at the Agricul tural Research Sub stations at Deolali.		+2,000	cotton stalks and pankanis a the servants of the sub-stati are staying in temporary h constructed by them at the s
	Nira Canals Division.	Lakhmapur	(iii) Construction of catth sheds and servants	, 14,100 J	1	stations at their own exper The sheds and huts get ea damaged every year during
			quarters at the Agricul tural Research Sub	• • • •		monsoon, thus causing dislo tion of work, apart from
	C .		stations at Lakhmapur	•	• •	expenditure that is incurred their repairs. In the inter
		•			•	therefore, of the Agricultu Department in general and of
				• -• -	· . ·	sub-stations in particular, it quite essential to construct sh
•						for cattle and quarters for serva at these sub-stations. The to
			· · · · · · · · · · · · · · · · · · ·	<b>.</b>		cost involved in the proposal Rs. 42,300. The plans a
	Miscell	aneous Department	(Labour Department).	<b>.</b> .		estimates are not yet ready.
<b>Ş</b>	Presidency Division.	Worli, Bom-	Conversion of 'A' type labour welfare centres at the Development Department	i.e. s	-	The existing auditoria of the ' type labour welfare Centres
	• • ··	bay.	Chawls, Naigaum and Worli into working class	for conver	<b>F-</b>	Naigaum and Worli in Boml are not adequate for arrang entertainment programmes
•			theatres.	centre in workin	to	the workers. It is theref proposed to provide for conv
				class theatre.	-	sion of the 'A' type cent into working class theatres
	 -			'n		making certain structural ac tions and alterations.
•		•				Recreation Committee appoint by Government has
	• • •	•				recommended the conversion the two Welfare Centres i
	· · ·					working class theatres. The pl and estimates, the la amounting to Rs. 26,336
						Centre have been prepared, will be approved shortly.
9	C Banas Kantha Division.	<b>D</b> 1	Works Department). Constructing office of t Executive Engineer, Ban	8.8	\$0,000	The Banas Kantha Division is of the newly opened Divisi
			Kantha Division and a sto at Palanpur.	r•		consequent on the merger of States with this Province.
10	Do.	. Do	. Constructing a bunglow for t Executive Engineer, Ban	h <b>e 30,000</b> as	30,000	is shortage of buildings at place. It is, therefore, conside
··• 	این این میکند. ۱۹۹۰ میلی به در این میکند. ۱۹۹۰ میلی میکند. ۱۹۹۰ میلی افغانی محمد			as Lt		necessary to construct build for residential and office purp of the Executive Engineer, Ba Kantha Division. The plans
		• • • •				estimates are being submitted Government for approval by Superintending Engineer, No Gujarat Circle.

,

Item No.	Executive Division.	Locality.	Name of work.	Amount of estimate.	Proposed provision.	Remarks.
1	2	3	4	5	6	7
	Civil Works (F	ublic Works Depa	ariment)—contd.	Rs.	Rs.	
11	Banas Kantha Division.	Tharad .	Constructing office of the Sui Divisional Officer an astore at Tharad.	- 38,100	יישי. 19,000 ק	There is a shortage of accomm tion at this place. No buil is available and hence it is
· 12	Ро	Do	. Construction of new wing o Sub-Divisional Office at Tharad.		10,000	residential and office purpose the Sub-Divisional Office Tharad. The plans and estin
• • •				·····		are being submitted by Superintending Engineer, M Gujarat Circle. They w approved on receipt from Superintending Engineer.
					2	- former and migner.
13	Ealgaum	Belgaum .	. Construction of a new block for the additional staff in the Collector's office at Belgaum.	35,000	35,000	Owing to the increase in the stree of the establishment in Collector's office much inco- nience and hardship is caused want of adequate accommode
		•	• • • • • • • • •	•		for the staff. The work is the fore considered of an urgent r
		•			-	The plan and estimate of the have been approved by Go ment administrativoly.
	Communic	ations.				·
14	Kaira Division	Kaira District	Asphalting Nadiad-Kaira Road laying 1½" promix asphalt carpet.	40,000 ;	20,000	The whole length of Nadiad-K Road is black topped except two places in miles 364, 365 367. Due to heavy traffic
		÷				miles resurfaced get deterior early. Hence it is proposed provide 14" premix asphalt on directly over the existing sur Due to high rate of metal,
•						is considered to be econom in the long run. The plans estimates are to be approved.
15	Gangapur	Magile Distaint	Asphalting Nasik-Harsul	21,633	10,000	• This road is required to be ta
20	Storage Divi- sion.	INASIK DISCHOL	Asphalting Nasik-Harsul Road—Mile 0/7 to 1/3, passing through Nasik City.	21,000	10,000	up very urgently for transp of machinery and material connection with the import project of the Gangapur D
	· ·	- -				taken up by Government. The proposal of the Superintend Engineer, Deccan Irrigat Circle, to recondition and asphalt with 11 carpet 1
	•		lan alat ya	<b>.</b> -	··· ··· .	a mile of length from 0/7 1/3 of Nasik-Gangapur Road minimise the dust nuisance
						approved by Government.
16	Banas Kantha Division.	Tharad	Constructing an Inspection Bungalow at Tharad.	29,200	29,200	There are no arrangements camp for District Officers
	-	'n	· · · · · · · · · · ·	••••••••••••••••••••••••••••••••••••••		of inconvenience for want suitable halting places. It therefore, proposed to constru- an Inspection Bungalow
			•			Thared, The plans as estimates are being submitt to Government for approval 1 the Superintending Enginees.
						tue puper internance
17	Banas Kantha Division.	Banas Kantha	Constructing P. W. D. stores at (1) Sani, (2) Wav, (3) Radhanpur, (4) Deesa, (5) Deodhar, (6) Bhabhar	89,432	<b>:10,000</b>	There are at present no stor and halting places at the places. A lot of inconvenien is being felt by P. W. D. st
•			and (7) Santalpur.	,		ordinates and other offic for halting at these places a also in storing materials a
• . 	· · · · · ·					Tools and Plants. It is, the fore, proposed to constru- P. W. D. stores at these sev- taluka towns. The plans as
		• •				estimates are to be approved.

25À

Item No.	Executive Division.	Locality.	Name of work.	Amount of estimate.	Proposed provision.	Remarks.
1	2	3	. 4	5	6	7
	Communicat	s <i>ions</i> —contd.		Rs.	Rs.	
18	Banas Kantha Division.	Palanpur	Constructing Rest House at Palanpur.	<b>29,186</b>	29,100	There is only one D Bungalow at this place can accommodate one to officer. This place being headquarter of the di additional accommodatio considered essential. It i cordingly proposed to con a Rest House at Pala The plans and estimates are submitted to Government the Superintending Eng
19	Sabar Kantha Division.	Idar	Constructing the Rest House with out-houses at Idar.	24,600	24,600	North Gujarat Circle. This place is undeveloped lot of inconvenience is felt by touring officers
	ï					camp at this place. It therefore, proposed to com- the Rest House with houses. The plans and estin are being submitted to Go ment for approval by Superintending Engineer, I Gujarat Circle.
20	Kaira Division	Kaira Distriot	Attarsum bha-Kapadvan j Road.	<b>44,44</b> 6	15,000	This road has been included the Post-War Planning of Kaira District but it has been included in the first year Post-War Road Dev ment Programme. This is urgently required for suc ful completion of other In
						tion and Water Su Projects. It is also required connection with the Bon Milk Supply Scheme. It decided to finance it to "Provincial Road Fund" was accordingly proposed a New Item for the next y budget under "P. R. The Finance Department,
	٤					ever, requested this Depart to propose this work as New under "50-C. W." as the n portion of this road lies w former state territories Baroda and consequently m portion of expenditure is t incurred in former State to tories. The plans and estim
			•			have been administrat approved. Technical same thereto will be accorded by Superintending Engineer, N Gujarat Circle.
	Ahmednagar A	Ahmednagar	Providing 1 <sup>1</sup> / <sub>2</sub> " for carpet in miles 73 and 74 of Poona- Nagar Road.	83,904	22,500	The traffic on the road is the heavy and as such it is prop- to provide 1½" tar carpet on existing surface. The has been administratively a roved.
22	Navsari and Dangs Division-		Constructing road from Bardoli Station joining Bardoli– Kadod Road.	51,167	15,000	This road work has been order to be provided by the Ex-Bar Government in 1950-51. village people are willing contribute Rs. 13,000. S materials have been collect The plans and estimates are yet ready.
23	Kolaba Divi-	Pali .,	Improvements to Pali-Khopoli Road miles 13 to 21.	00,794	7,õ0U	The road surface is in a unsatisfactory condition. to heavy traffic the becomes soft and slushy in monsoon. The press and public have been bitt criticising the condition of road and improvement to brooks no delay. The p and estimates for the w received from the Superint ing Engineer, Bombay Ci have been returned to him w certain technical remarks vlarification, modification of estimate and their re-submiss

.

Item No.	Executive Division.	Locality.		Name of work.	Amount of Estimate.	Proposed provision.	Remarka.
1	2	3	•	4	6	6	o 7
	Communicat	ions-concld.			Rs.	Rs.	
24	North Thana Division.	Andheri		Widening the Bandra-Ghod- bunder Road from Andheri Naka to Jogeshwari.	23,445	11,700	The width available for traffic on the Bandra-Ghodbunder Road from Bandra to Santaorus is 40 feet and from Santaorus to Andheri is 30 feet. The asphalt width is reduced from 30 feet to 20 feet from Andheri to Boriv II and is found inadequate for the increased traffic. On account of the narrowness beyond the asphalted width of 20 feet com- plaints have been received regard- ing the inconvenience and danger to pedestrians caused by fas wheeled traffic to and fro a quite a number of places the sid widths are less than 5 feet or either side. It is, therefore, con sidered necessary to widen the road everywhere to a width o 30 feet in order to prevent accidents. The plans and estimates for the work have been approved.

	List of net	ur Major Works for 1	the Revenue	Account."	<i>inter of creat in crite</i>	
			· · · · · · · · · · · · · · · · · · ·	A		
<b>m</b> 0.	Executive Division.	Locality.	Name of work.		vision for 1950–51.	Remarks.
	2	3	4	б	6	7

1950-51 under "81. Capital Account of Civil Works outside ...... £. .

Item No.	Executive Division.	Locality.	Name of work.	Estimate.	1950-51.	Nomerks.
1	2	3	4	5	6	7
			BÚILĎ	INGS.	••••••••••	
1			Education (Educat	on Departmen	ut).	
		(* ) (*		Rs.	$\mathbf{R}_{\mathbf{S}}$ .	
			onstruction of a building (including hostel) for the technical Institute, Surat.		6 <b>,46,000</b>	The work of construction of the building for the Technical Insti- tute, Surat, has been adminis tratively approved. The estimate amounts to Rs. 6,46,019 Dr. S. S. Ghandhy has donated Rs. 5,20,000 for the purpose and is eager for the early construction of the building (including hostels) It is therefore desirable that the work should be completed during 1950-51, as it is feared that Government may lose the dona- tion. The provision proposed is therefore necessary for 1950-51.

Medical (Health and Local Government Department).

			•	-	•	
				Rs.	Rs.	
2	Presidency Division.	Bombay	 Construction of a New Out- patient Department at the St. George's Hospital, Bombay.	6,55,000 (Ground floor and second floor enly).	1,50,000	The existing out-patient Department is very cramped and grossly inadequate. As a result of the decision of Government to treat the St. George's Hospital as a general hospital open to all without distinction of caste or creed attendance at this hospital has increased and it has become essential to provide a proper Outpatient Department for this hospital without further delay. A proper Out-patient Department Department is also necessary if, as contemplated, the hospital is to undertake clinical instruction to medical students in the near future. A provision of Rs. 1,50,000 has been proposed for the work.

.

.

BOMBAY: PRENTED AT THE GOVERNMENT CENTRAL PRESS.

· · ·

. •

τ