## CONTENTS

					PARA- GRAPH.	Pa
Charge				• -	1	•
Total reported crime-Cognizable	e and No	n.comizah	la		$\overline{2}$	
					3 & 4	28
Police cognizable cases—Reporte				1-43		20
Incidence of cognizable and serio		per thouse	and or popu	nation	5	
Police cognizable cases for dispos	al	••	••	••	6	
Excluded cases	••	•••	••	••	7	
Maliciously false cases	••			••	8	
Pending cases					9	
True Police cognizable cases disp		••			10	
Undetected Police cognizable cas				•••	11	
Police cases decided by trial					12	
	••	••	••	••	13	
Sessions cases	· · ·	••	••	••		
Offences under Special and Local	liaws		••	••	14	
Cognizable crime—Direct cases	•• ,	••	••		15	
Persons in Police cases	••	••	••	••	16	
Non-cognizable crime-cases	••	••	• • •		17	
Non-cognizable crime-persons	••	••	••		18	
Property stolen and recovered		·	••		19	
Preventive action	••				20	
Habitual offenders			. • •		21	
Gang cases		••	••	••	22	
Important cases dealt with in Di	 intelata en	d on Dail		••	60	
Criminal Investigation Departm				Juding	•	
Sind)		••		/////16	24	
Criminal Tribes Act	•••				24	
	**	••	••	••	25	
Counterfeit coins and currency n		~ ` `.	••	••		
Finger Print Bureau (Presidency		g Sina)	••	••	26	
Miscellaneous duties performed	••	••	•• .	• •	27	
Public Motor Traffic	••	••	••	••	28	
Personal visitation of serious crir	ne		••		29	
Strength of Police	••	• •	••		30	
Cost of Police	••		•••		31	
Proportion of Police to Area,	. Popula	tion and	Cognizable	crime	-	
investigated			•••	••	32	
Inspection of Police Stations and	1 Out Pos	ta			33	
Inspector General's Tour					33	
Armament	••	••	••	••	34	
Punishments	••	• •	••	••		
	••	••	••	••	35	
Rewards	••	• •	• •	••	36	
Education	••	••	• •	••	37	
Resignations	••	••	••		38	
Vacancies and recruiting	••			••	39	
					40	
Health		· • •			11	
	••	· • •	••		41	
Escapes and recaptures	••	••	••	••	41 42	
Escapes and recaptures Supply	••	•••	•••		42	
Escapes and recaptures Supply Inspection of arms and ammunit	 tion shops	· · · · · · · · · · · · · · · · · · ·	•••		42 43	
Escapes and recaptures Supply Inspection of arms and ammunit Prosecuting staff and its work	tion shops	· · · · · · · · · · · · · · · · · · ·	••• •• ••	•••	42 <sup>·</sup> 43 44	
Escapes and recaptures Supply Inspection of arms and ammunit Prosecuting staff and its work Drill	 tion shops	· · · · · · · · · · · · · · · · · · ·	· · · · · · ·		42 43 44 45	
Escapes and recaptures Supply Inspection of arms and ammunit Prosecuting staff and its work Drill Musketry	tion shops	· · · · · · · · · · · · · · · · · · ·	••• •• ••	•••	42 <sup>·</sup> 43 44 45 46	
Escapes and recaptures Supply Inspection of arms and ammunit Prosecuting staff and its work Drill Musketry Buildings	tion shops	· · · · · · · · · · · · · · · · · · ·	· · · · · · ·	• • • • • •	42 43 44 45 46 47	
Escapes and recaptures Supply Inspection of arms and ammunit Prosecuting staff and its work Drill Musketry Buildings Village Police	tion shops	· · · · · · · · · · · · · · · · · · ·	· · · · · · ·	• • • • • • • •	42 43 44 45 46 47 48	
Escapes and recaptures Supply Inspection of arms and ammunit Prosecuting staff and its work Drill Musketry Buildings Village Police The Police Training School	 tion shops   	· · · · · · · · · · · · · · · · · · ·	· · · · · · · · ·	• • • • • • • •	42 43 44 45 46 47	
Escapes and recaptures Supply Inspection of arms and ammunit Prosecuting staff and its work Drill Musketry Buildings Village Police The Police Training School	 tion shops   	2. 3 3   	··· ··· ··· ···	   	42 43 44 45 46 47 48	
Escapes and recaptures Supply Inspection of arms and ammunit Prosecuting staff and its work Drill Musketry Buildings Village Police	tion shops	2. 3 3   	··· ··· ··· ··· ···	· · · · · · · · · · ·	42 43 44 45 46 47 48 49 50	
Escapes and recaptures Supply Inspection of arms and ammunit Prosecuting staff and its work Drill Musketry Buildings Village Police The Police Training School Administrative and other change Miscellaneous	ion shops	··· ··· ··· ··· ··· ··· ···	··· ··· ··· ··· ···		42 43 44 45 46 47 48 49 50 51	
Escapes and recaptures Supply Inspection of arms and ammunit Prosecuting staff and its work Drill Musketry Buildings Village Police The Police Training School Administrative and other change Miscellaneous Needs of the Department	tion shops	··· ··· ··· ··· ··· ··· ··· ···	··· ··· ··· ··· ··· ···	        	42 43 44 45 46 47 48 49 50 51 52	
Escapes and recaptures Supply Inspection of arms and ammunit Prosecuting staff and its work Drill Musketry Buildings Village Police The Police Training School Administrative and other change Miscellaneous	ion shops	··· ··· ··· ··· ··· ··· ···	··· ··· ··· ··· ···		42 43 44 45 46 47 48 49 50 51 52 53	

.

## CONTENTS

Page

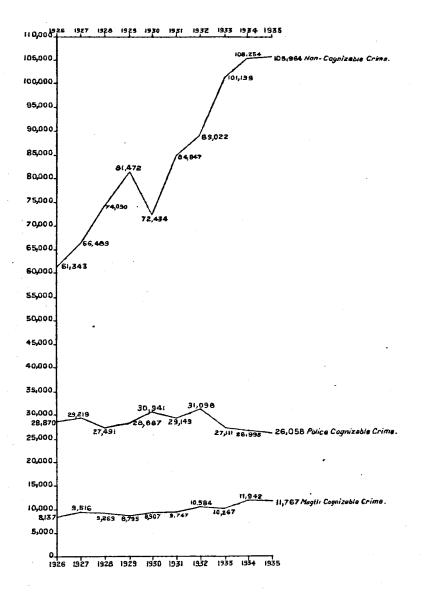
## APPENDICES.

A-Statement showing inciden cognizable crime etc. du B-Graph indicating reported, s	ring 1935		••	• • • • •	•	38
Code (classes I to V) from						39
C-Details regarding persons			hapter VIII,	Criminal	Pro-	
cedure Code, and Regula			••	••	••	41
D-Statement showing statistic	<b>s r</b> egardi	ng Motor V	ehicles for th	is year 19:	35	42
Statement I-Statistics referrin	ig to regi	istered men	ibers of Crin	ainal Trib	es for	
1935—by Tribes	· · ·	••	••	••	••	44
Statement I-A-Statistics refer	rring to :	registered a	nembers of	Criminal 1	Fribes	
for 1935—by Districts	••			••	••	48
Statement II-Convictions of	members	s of the Cr	iminal Tribo	s for 193	5—by	
Tribes	••	••	••	••	-	52
Statement II-A-Convictions	of memb	ers of the	Criminal Tr	ibes fo <del>r</del> l'	935	
by Districts	••	••	••		••	51
-		1				
	St4	TETENTS.				
Statement A. Part I (Return o	f cogniza	ble cases)	••			ii
Statement A, Part II (Return			ble cases)	••		viii
Statement B, Part I (Return o						xvi
Statement B, Part II (Return				cases)	••	xxii
Statement C, Return of proper						xxvi
Statement D, Return of sancti-					••	xxviii
Statement E. Return of equipu				hal manag	ement	
of the Force						xxxvi
		,				
		ć .				

ii



## REPORTED CRIME. 1926 TO 1935.



6.P.Z.O.Poona, 19:6.

## ANNUAL POLICE ADMINISTRATION REPORT OF THE BOMBAY PRESIDENCY, INCLUDING THE RAILWAYS, FOR THE YEAR 1935.

Mr. E. E. Turner, C.S.I., was in charge of the office of the Inspector General of Police from the beginning of the year till the forenoon of the 24th October 1935 from which date he proceeded on leave and I assumed charge as Officiating Inspector General of Police and continued in that capacity till the end of the year.

The Deputy Inspectors General of Police were :---

## In the Northern Range.

Mr. P. M. Stewart, Bar-at-Law, officiated as Deputy Inspector General of Police from the beginning of the year till the 18th January 1935 afternoon when he handed over to Mr. A. S. Holland who continued to be in charge till the end of the year.

## In the Southern Range.

Mr. A. C. J. Bailey, C.I.E., was in charge throughout the year.

#### In the Criminal Investigation Department.

Mr. F. E. Sharp officiated as Deputy Inspector General of Police from the beginning of the year till the 14th February 1935, after which I returned from leave and resumed charge on the 15th February 1935 in which post I continued till the afternoon of the 23rd October 1935, Mr. N. P. A. Smith, officiating from the 24th October to the 5th November 1935 and Mr. F. E. Sharp again officiating as Deputy Inspector General of Police from the 6th November 1935 till the end of the year.

2. The total number of cognizable and non-cognizable offences Total reported Crime. reported during the year was 143,789 as against -Cognizable and Nontognizable. 144,189 in 1934—a net decrease of 400 cases under all classes.

The total number of cognizable cases dealt with by the Police *suo* motu during the year was 26,058 while those dealt with by Magistrates direct amounted to 11,767, giving a total of 37,825 as against a total of 38,935 in 1934—a decrease of 1,110 cases.

The total of non-cognizable crime stood at 105,964 as against 105,254 in 1934—an increase of 710 cases.

The attached graph shows the variations in reported crime under these three categories during the last ten years.

мо-т Вк К 9—1

Cognizable crime reported to the Police has declined from 26,993 in 1934 to 26,058 in the year under report—a decrease of 935 cases.

Direct cognizable complaints to Magistrates have also declined slightly from 11,942 in 1934 to 11,767 in 1935-a decrease of 175 cases.

Non-cognizable complaints have, however, risen by 710 as shown above.

I discuss these variations below.

1934	•			-	18,607
1994	••	••	••	••	19,004
1935					18,602
1990	••	• •	• •	••	19,004

The totals of all reported cognizable crime for the Presidency proper, including Railways (classes I to VI), during the year under review and for the preceding four years were--

1931	••	••			29,149
1932	••	••	••	• •	31,098
1933					27,111
1934				• •	26,993
1935					26,058

These figures indicate a decrease, viz., 935 cases (under all classes) as compared with the figures for 1934. Analysing the figures under classes I to V and those under class VI separately, the crime reported showed decreases of 5 under the Indian Penal Code (classes I to V) and 930 under Class VI. The decrease under the Indian Penal Code is very small and thus needs no comment, but that under Class VI is large as explained at the end of this paragraph. The decrease under the Indian Penal Code was shared by eleven districts and one railway and the decrease under class VI was shared by an equal number of districts and railways, counterbalanced by increases in the remaining districts.

The Districts and Railways showing a marked decrease in reported crime under the Indian Penal Code are Sholapur (178), Dharwar (100), Kaira (88), G. I. P. and M. S. M. Railways (87), and Poona and Belgaum (each 71). These, with the exception of Kaira, are all from the Southern Range and the decreases in the Southern Range, on the whole, indicate a satisfactory state of affairs and can safely be ascribed to the absence of political unrest, the slight improvement in the economic situation which was not hampered by serious famine or other catastrophe of a like nature and to the greater efficiency and activity of the Police, who had better opportunities of devoting themselves to the prevention of crime. On the other hand, marked increases under the Indian Penal Code were also noticeable in Nasik (189), Ahmednagar (142), and Ahmedabad and West Khandesh (124 each), all from the Northern Range, while in the preceding year, the districts which contributed to such a marked increase were from the Southern Range with the exception of Nasik which alone has continued its rising tendency during the year under report. This increase in Nasik District is mainly noticeable under dacoities (24), thefts (41) and house-breaking and thefts (90) and has been attributed to (a) more complainants coming forward, (b) alteration in the system of registration whereby individual offences have been registered as such which was not always so done previously, (c) greater strictness on account of which petty offences previously ignored have come on the registers, and (d) incursions by dacoits from Thana district like that of Ladya Thakur, whose temporary immunity from capture and success in crime undoubtedly has inspired imitators within Nasik district itself.

In Ahmednagar, the increase is mainly contributed by house-breaking and thefts (73), due to the depredations of a Bhil Gang in the Northern Division of the district, the members of which were since apprehended.

In Ahmedabad, the increase was mainly under simple thefts\* (91), the majority (72) occurring in Ahmedabad City for which the Charas have been held responsible. These tribesmen have been notified under the Criminal Tribes Act and are being placed in a Settlement when possible.

In West Khandesh the increase was mainly attributable to housebreakings with theft (43), simple thefts (40) and dacoities and robberies combined (16). Local bad characters were responsible for housebreakings; the thefts were of a petty nature, the majority being thefts of field produce, the marked increase being particularly noticeable in the months of October and November; the increase in dacoities and robberies is attributed to the depredations of two notorious dacoits who have since been arrested.

In respect of cases under Class VI, the decrease was contributed by eleven districts and one Railway, the decrease being prominent in Ahmedabad (340), Ahmednagar (302), Sholapur (249), Thana (247) and Poona (217). On the other hand, marked increases were returned by Surat (224), Broach (131) and Dharwar (103). The resultant decrease of 930 cases was very large as compared with the corresponding decrease of only 76 during the preceding year. This decrease was mainly due to the small number of cases under the Public Conveyance Act, except in Ahmedabad where the drop is noticeable under Special and Local Laws. No specific reason for the decrease under the Public Conveyance Act is given ; it may be partly due to the vigilance of the Police which had the effect of making drivers more careful in obeying the rules, whilst the large decrease in cases under Special and Local Laws in Ahmedabad was due to the fact that breaches of Motor Vehicles Rules by owners, drivers and conductors were dealt with departmentally under rule 46 of the Public Motor Rules instead of by prosecutions.

4. The number of cases reported under the more important heads Reported serious of crime during 1934 and in the year under report crime. were :---

					1934.	1935.
Murders	••				359	371
Attempts at murder and cul	pable h	omicides	••		142	145
Dacoities	• • •	••			146	150
Robberies			••	••	463	504
House-breakings with intent	to com	mit an offen	ce, etc.		4,941	4,867
Thefts (including cattle theft	ls)		••	• •	6,868	6,916
Receiving stolen property	••	••	••	••	379	311
					·	<u> </u>
			Total	••	13,298	13,264

These figures show a decrease of 34 cases in the total when compared with the figures for 1934, and as such are hardly worthy of comment in view of the total volume of crime involved : under no heading is the variation so serious as to call for any comment.

(a) The incidence per thousand of population of cognizable crime reported in 1933 and 1934 under classes I to V was :---

						1933.	<b>1</b> 93 <b>4</b> .
1.	Burma		••	••	••	3.09	3.08
2.	North-West Frontier Pro	vince	••	••		3.11	2.93
3.	Central Provinces .	•	••			2+43	2.44
4.	Punjab .	•	••		••	1.67	1.75
5.	Assam .		• •		••	1.21	1.64
6.	United Provinces .		••	••		1.33	1.33
7.			• •			1 · 12	1.18
8.	Bombay .	•	••	••	••	1.10	1.10
9.	Dihan and Oniona		••	••		· 98	· 98
10.	Madras .		••	••	••	-89	• 91

Bombay retains still its position as 8th on the list since 1931.

(b) The incidence of total serious crime per thousand of population reported in 1933 and 1934 was :---

						1933.	1934.
. 1.	Central Provinces	••	••			1.97	1.97
. 2.	Burma		••			1.85	1.83
3.	North-West Frontier	Province	<b>.</b> .	••		1.86	1.77
4.	Assam	••	•	••	••	1.14	1.26
5.	Punjab					1.17	1.23
6.	United Provinces		••		• •	1.07	1.09
7.	Bengal				••	·93	• 99
8.	Bihar and Orissa		••	••		•79	·80
9.	Bombay		••	••	••	•78	•79
10.	Madras	••	••	••	••	•64	•66

As regards the strength of the force employed to deal with crime, exclusive of the Armed and Mounted Police (except in the Punjab and North-West Frontier Province where the force consists of Armed Police only), the number of cognizable offences (Indian Penal Code) investigated in 1934 per policeman was :---

					1934.
Assam				••	4.76
Burma			••		3 · 13
Bihar and Orissa		••	••		2.96
Bengal			••		254
Central Provinces		••	••		$2 \cdot 30$
United Provinces			••	••	2 27
Madras			••		1.79
Bombay		••	••		1.59
	Burma Bihar and Orissa Bengal Central Provinces United Provinces Madras	Burma Bihar and Orissa Bengal Central Provinces United Provinces Madras	BurmaBihar and OrissaBengalCentral ProvincesUnited ProvincesMadras	BurmaBihar and OrissaBengalCentral ProvincesUnited ProvincesMadras	BurmaBihar and OrissaBengalCentral ProvincesUnited ProvincesMadras

A statement showing the incidence per thousand of population of reported crime (classes I to V) and serious crime in the Presidency proper, district by district, during the year 1935 is attached to this Report as appendix "A".

The incidence of total crime under the Indian Penal Code for this Presidency, including Railways, has remained stationary at 1.10 in 1935 as in the two previous years, while that of serious crime has dropped very slightly from .79 in 1934 to .78 in 1935, as it was in 1933.

The Bombay Suburban and Ratnagiri districts maintain their position of remaining respectively at the top and at the bottom in the order of criminality with their respective incidences of crime, viz., 3.81 and .30 per 1,000 of population.

6. Inclusive of the cases pending from the previous year, the cases Police cognizable for disposal during the year under report and for the preceding year were :--

					1934.	1935.
Indian Penal Code Class VI	••	••	••	••	22,150 9,191	22,201 8,248
			Total	••	31,341	30,449

The number of cases in which the Police refused investigation under Section 157 (1) (b), Criminal Procedure Code, was 1,070 as against 1,035 in 1934, leaving 29,379 cases for investigation against 30,306 cases in the year before. The percentage of cases dealt with under Section 157 (1) (b), Criminal Procedure Code, rose slightly from 3.30 in 1934 to 3.51 in the year under review.

7. The number of cases excluded as false or due to mistakes of law

Excluded cases. or fact was 4,141 as against 4,186 in the year before. The percentage of cases excluded to cases for disposal stood at 13:59 against 13:35 in 1934.

Of the 4,141 cases excluded during 1935, 817 were compounded as against 985 in 1934, giving a percentage of 19.72 against 23.53. Of the cases compounded, 512 were of hurt or grievous hurt. There is a satisfactory decline as compared with the year before in the number

5

of compounded cases, numerically as well as proportionately, which may be taken to indicate that the orders issued by Government in paragraph 5 of their Resolution, Home Department, No. P. 132-1, dated the 30th September 1932, on the Annual Administration Report for 1931, are receiving attention from the Magistracy. It is hoped that adherence to these orders will be continued to a greater extent in future so effect further improvement and avoid waste of time and energy of the Police.

8. Of the 4,141 excluded cases referred to in the preceding paragraph,

Maliciously false as against Seases. 600 cases were classed as maliciously false as against 583 in 1934—an increase of 17 cases. The percentage of such cases to the total number of cases for disposal rose from 1.86 in 1934 to 1.97 in 1935.

Prosecutions were ordered in 165 cases during the year against 163 in the year before. 71 cases ended in conviction, while 74 were pending at the close of the year. The percentage of prosecutions undertaken to the total number of maliciously false cases was 27.50 against 27.95 in 1934.

The percentages of convictions to cases tried on account of their being maliciously false during the quinquennium were :---

Year.			i	Percentage.
1931	••	••	 	77.34
1932	••	••	 	76.80
1933	••	• •	 	80.67
1934		••	 	70.00
1935	••	••	 	78.02

The results obtained during the year under report show a marked improvement over the results for the year before as also for the preceding quinquennium in which the percentages varied from 59.63 to 69.48, though the improvement over the results for 1931 and 1932 is not so marked as these were not normal years due to Civil Disobedience Movement. A slight deterioration is noticeable when compared with the results for 1933 which was a singularly successful year during the last 10 years in this respect.

9. The number of pending cases at the close of the year was 3,884 as against 4,091 in 1934: of these 3,884 cases, Pending cases. 3,072 were with Magistrates and 812 with the

Police, while the figures for 1934 were 3,223 and 868 respectively. This decrease of 207 cases is possibly due in a measure to the decrease of 935 reported cognizable crime during the year. In the Southern Range there was a decrease of 367 such cases, while in the Northern Range there was an increase of 160 over the figures for 1934.

The percentage of pending cases to cases for disposal during the last three years has been as under :---

Year.				$P\epsilon$	creentage.
1933		••	••	••	12.65
1934	••	••	••	• •	13.02
1935	••	••	••	<b>* *</b>	12.75

The situation in the following districts was disappointing, since in spite of a decrease in reported cognizable crime, the number of cases pending with the Magistrates in these districts increased in 1935 as compared with the figures of 1934 :---

	District.			orted able ne.	Number of cases pending with the Magistracy.		
			1934.	1935.	1934.	1935.	
Ahmedabad	•		2,760	2,544	<b>33</b> 0	333	
Kaira	• •		1,356	1,237	193	225	
Panch Mahals	••		694	657	85	118	
Belgaum			1,161	999	156	22(	

The District Magistrate, Ahmedabad, observes :---

"The situation in this respect will only show some improvement when additional stipendiary Magistrates are provided. The appointment of a full time Resident Magistrate for Viramgam is an urgent necessity; similarly, for Ahmedabad City, one more full time Magistrate is required. If, as is expected, the City Deputy Collector is appointed during the ensuing financial year, he will take over a considerable portion of the Huzur Mamlatdar's Revenue work, and the latter will then be able to take up a fair number of criminal cases."

The District Magistrate, Kaira, has intimated that he is bringing the delays to the notice of the subordinate Magistrates.

The Additional District Magistrate, Panch Mahals, among other reasons, remarks that in view of the Collector's orders that the Taluka Magistrates should tour for 20 days in a month, the latter cannot be held responsible, as it is impossible for them to try cases on tour if the convenience of the parties is to be considered. There seems, however, no alternative but to try the cases on tour as is done in other districts generally.

The District Magistrate, Belgaum, suggests an increase in the number of Police Prosecutors as one of the measures to reduce the number of pending cases with Magistrates, but as correctly observed by the Deputy Inspector General of Police, Southern Range, it seems doubtful whether a case can be made out to increase the already existing number of three Police Prosecutors in Belgaum district. The Commissioner, Southern Division, has suggested that the District Magistrate and the District Superintendent of Police should settle the best means for reducing the large number of pending cases.

The District Magistrate, Satara, has also suggested the desirability of increasing the Police Prosecuting staff and the question is being examined by the Deputy Inspector General of Police, Southern Range, and on receipt of his report, it will be duly considered.

h

10. Eliminating cases excluded and those pending at the close of True Police cognizable cases disposed of. A detailed comparison of the figures for the last three years is as under :--

Year.		I. P. C.	Class VI.	Total.
1933	••	14,804	8,198	23,002
1934	••	14,771	8,238	23,009
1935	••	14,933	7,420	22,353

A graph showing the variations in (1) reported crime for disposal, (2) true crime disposed of and (3) detected crime under the Indian Penal Code (classes I to V) during the last 15 years will be found as Appendix "B".

11. The total number of undetected cases during the year under Undetected Police cognizable cases. 11. The total number of undetected cases during the year under report was 6,175 as against 6,051 in 1934—an increase of 124 cases.

The percentage of undetected cases to true cases disposed of (all classes) works out at 27.62 in 1935 against 26.29 in 1934—admittedly a slight deterioration.

12. Out of 15,108 cases sent for trial, 14,308 ended in conviction as against 15,148 out of 15,923 cases tried in 1934: thus the percentage of cases convicted to those tried was 94.70 as against 95.13 in 1934 under all classes and 91.14 against 91.54 under the Indian Penal Code.

Details of percentages of convictions under the more important crimes are :---

					1934.	1935.
Murder and Homicide		• •	· • •	••	74 • 46	73-28
Dacoities	••	••	••	••	70.90	69.56
Robberies	••	••	••	••	87.69	$86 \cdot 84$
House-breakings with int No. 29 in Statement ' A	ent to co '—Part I	mmit an off )	ence, etc.	(Serial	89.16	90+24
Thefts including cattle th	efts	••	••		$95 \cdot 27$	94.60
Receiving stolen property		••	••	••	97.06	$95 \cdot 72$

13. Cases committed to the Sessions Courts, including those pending from the previous year, numbered 747 as against 743 in 1934. Out of the 572 cases actually tried, 430 ended in conviction as compared with 594

and 445 respectively in 1934. The percentage of cases ending in conviction to cases tried was 75.17 as against 74.91 in 1934. Of the remaining cases, 142 ended in acquittal or discharge, in two cases the accused died, and 173 cases were pending at the close of the year. 14. Including pending cases, offences under Special and Local Laws dealt with by the Police numbered 7,971 in 1935

Offences under Speeial and Local Laws. Analysing the figures by districts, Ahmedabad returned the largest decrease (368), followed by Ahmednagar (304), Sholapur (256), Thana (242), Poona (213) and Belgaum (103).

Of the 7,971 cases dealt with, 7,013 were brought to trial and 6,900 ended in conviction, as against 8,980, 7,861 and 7,765 respectively in 1934. The percentage of cases ending in conviction to cases tried was 98.38 as against 98.90 in 1934.

15. The number of direct complaints dealt with by Magistrates in Cognizable Crime: 1935 was 11,767 against 11,942 in 1934. Direct cases.

Of these 7,301 ended in conviction as against 7,017 in 1934, giving a percentage of convictions to cases tried of 62.04 against 58.75 in 1934.

16. The total number of persons arrested by the Police suo motu was

Statement "A", Part II-Persons in police cases. 25,925 as against 27,972 in 1934. Inclusive of the persons concerned in cases pending from the previous year, the total number of persons for disposal was 31,617 as against 34,080 in 1934.

Persons released without being brought to trial numbered 641 as against 773 in 1934, giving a percentage of 2.47 of the total arrested as against 2.76 in 1934.

Of the 31,617 persons for disposal, 25,269 were tried during the year; 19,130 were convicted, giving a percentage of 75.71 of convictions against 75.18 in 1934.

As regards persons tried and convicted under the Indian Penal Code alone, 16,514 were tried and 10,731 were convicted, giving a percentage of 64.98 against 63.81 in 1934.

The number of persons awaiting trial or investigation at the end of the year was 5,311 as against 5,637 in 1934 giving a percentage of 16.80 of the total number of persons for disposal as compared with 16.54 in 1934.

17. Reported non-cognizable crime rose from 105,254 to 105,964 Statement "B", during the year—an increase of 710 cases and the Part I—Non-cogniz- highest reported during the last decade. able crime.

A reference to the graph will show the marked rises which have occurred in reported non-cognizable crime since 1926, with the exception of a solitary decline in 1930. The figures for the year 1935 exceed those of 1926 by over 44,000 cases.

So far as one can see this rise will continue unless there be a set-back as in 1930 to the initiative and activity of the Police in dealing with this sort of crime under Special and Minor Acts. Life generally is becoming much more active, which in turn leads to individuals offending Laws not wittingly perhaps, but nevertheless, each offence swells the total number of such crime. I cannot see any cause for alarm—apart perhaps NO-II Bk K 9—2 from the increased cost of criminal administration—as it seems to be but the corollary of progress or social advance in a country. It is perhaps to be likened to the increasing death-roll from street and road accidents in Great Britain. We have not yet reached a static position and must realise this fact.

The total number of cases for disposal (including those pending from the previous year) was 111,417 as against 110,867 in 1934. Of the 111,417 cases, 88,556 were tried and 77,470 ended in conviction against 88,009 and 75,109 respectively in 1934; this gives a percentage of 87.48cases convicted to cases tried as against 85.34 in 1934. The percentage of convictions to the cases for disposal also rose from 67.74 in 1934 to 69.53 in 1935.

18. The number of persons concerned in non-cognizable cases who statement "B", appeared before the Courts in 1935 was 150,446 Part II—Persons in as against 151,596 in 1934. 9,151 persons were discharged after appearance without trial; 116,553 were tried of whom 84,497 were convicted, and 32,056 discharged or acquitted against 6,399, 119,526, 81,144 and 38,382 respectively in 1934. The percentage of persons convicted to those tried rose from 67.88 in 1934 to 72.49 during 1935. The percentage of persons convicted to those tried rose from 53.52 in 1934 to 56.16 in 1935.

19. The value of property stolen during 1935 in cognizable cases **Statement "C"**—**Pro was** Rs. 7,22,059 against Rs. 10,21,300 in 1934; **perty stolen and** the value of such property recovered in 1935 was **Rs.** 2,27,035 as against Rs. 3,74,689 in the year before. The percentage of property recovered to property stolen (based on the percentage of property recovered in individual cases) was 52.19 in 1935 against 43.53 in 1934.

With the decrease in the amount of property stolen, the increased percentage of recoveries is the more satisfactory. The highest percentage of recovery was returned by Poona (52.58), followed by Surat (51.34), and Belgaum (51.31).

persons, while in the Southern Range there was an increase of 302. The marked decreases were—Ahmedabad (116), B. B. & C. I. Railway (66) and Ahmednagar (51). The increases were—Satara (201), Sholapur (88) and Kolaba (86).

The percentage of persons ordered to furnish security was 74.59 in 1935 as against 78.35 in 1934. One has to keep a constant eye on these cases to prevent undue delay in disposal. It is the old story of Magistrates regarding these cases as penal instead of merely preventive: a Magistrate may pass an order under Section 1145, Criminal Procedure Code, quite readily, but he will tarry considerably over a case under Section 107, Criminal Procedure Code: in the meanwhile Police officers are preoccupied with the case with danger of further trouble breaking out. In Kolaba District the position became so serious that I had to draw the attention of the Commissioner to the fact that several cases under Section 107, Criminal Procedure Code, had been pending trial for several months. The result of the Commissioner's intervention was that all pending cases were rapidly disposed of.

21. During the year under report, 2,667 out of 19,130 persons convicted Habitual offenders. were identified as having been previously convicted, and 711 were classed as "Habitual offenders" against 2,967, 20,567, and 773 respectively in 1934.

22. During 1935, no gang case was taken up afresh as against three Gang Cases: Goverment Resolution, Judicial Department, No. 557, dated 25th January 1916. No. whom were tried, with the result that 22 were convicted and 11 were discharged.

23. Some important and interesting offences investigated by the Police during the year are narrated below in brief :---

## (1) Preparation to commit dacoity-(Ahmedabad City).

A dacoity in Naranpura Village was arranged for the night of 23rd December 1935 by an armed gang of Pathans equipped with pistols and other weapons. On receipt of information, the Ahmedabad City Police rushed in the dark and cold night to the intended scene of offence. The dacoits fired on the Police, who returned the fire and later came to grips with the dacoits. One dacoit was shot dead, two were arrested while others escaped. The arms attached by the Police on the spot consisted of one automatic pistol and some cartridges, also axes and dharias. At the close of the year, the case was still under Police investigation : but it has since ended in the conviction of the two arrested men in the Sessions Court.

## (2) Murder of a Constable of the B. B. & C. I. Railway Police at Ellis Bridge Railway Station.

On the evening of the 5th January 1935, when the Station Master of Ellis Bridge Railway Station was on the point of handing over that day's Railway earnings (Rs. 953-1-0) to the guard of a waiting train, a Pathan suddenly rushed up and snatched the cash bag away from the Station Master and made off. A Railway Police Constable, on duty at the Station at that time, immediately took up the pursuit and came to grips with the Pathan, but was stabbed with a dagger and rendered incapable of further pursuit. Subsequently a crowd took up the pursuit when the Pathan was captured by a Gurkha watchman. The accused was convicted and sentenced to transportation for life, but the wounded Constable died. For his act of gallantry and devotion to duty, he was posthumously awarded the King's Police Medal and his family was granted a pension by Government.

## (3) Thefts of silver bars and a box of cartridges from Mail Trains on the B. B. &. C. I. Railway.

A silver bar and a box of cartridges were stolen from the Kathiawar Mail between Bombay and Surat towards the end of 1933, while two silver bars were similarly stolen from the Kathiawar Mail between Surat and Anand at the commencement of 1934. Both offences remained undetected and were then handed over to the Detective Staff of the B. B. & C. I. Railway Police. The Inspector in-charge on referring to his Modus Operandi records suspected an ex-convict who had committed similar offences on the G. I. P. Railway and the N. W. Railway, so the information was circulated in order to locate the suspect. He was eventually traced in Delhi in the middle of 1934. On being questioned, he admitted both offences and stated he had buried the loot in the bed of the Nerbudda river. On search, however, only some of the stolen cartridges were found; they were identified as being the same that were stolen in 1933. Thanks to the patience and ingenuity of the Inspector, this culprit was brought to book : he was convicted and sentenced to two years' rigorous imprisonment in February 1935.

### (4) Double murder in Poona City.

A Sikh living in a chawl in Poona City shot dead a Muhammadan youth and woman one night in January 1935. On repairing to the scene the Police found the Sikh standing with a loaded 12 bore gun threatening to shoot any who came near him. The situation was critical as the Police could not fire on him without endangering others in the locality, especially as the accused was also keeping himself under cover. At this stage the District Superintendent of Police (Mr. F. W. O'Gorman) arrived on the scene : he induced a Sikh priest to approach the accused upstairs and persuade him to surrender. Word came back that he would surrender only to the District Superintendent of Police, provided he were unarmed. Mr. O'Gorman ascended the stairs with the priest and after satisfying the accused that he was unarmed, brought him downstairs in custody complete with the loaded 12 bore gun. The Sikh was convicted for murder and hanged in July 1935. Mr. O'Gorman was awarded a second bar to his King's Police Medal.

# (5) Escape and recapture of a dangerous and armed Pathan criminal (Poona City).

In August 1935, a Pathan desperado shot and stabbed several persons in Poona City during the commission of a housebreaking. He was very pluckily seized by some men on the spot despite his being armed. While in custody at the City Police Station, he managed to escape by scaling a high wall when permitted to go to the lavatory. An intensive search

was instituted in the neighbourhood of the City and a reward of Rs. 250 was offered for his arrest. No trace of him could be found anywhere. On the night of 22nd August a Constable of the Headquarters asked permission to leave the Lines that night without disclosing his intentions. Armed only with a lathi this Constable went off in the direction of Khadakwasla as he had some suspicion the absconder was in that neighbourhood. He went along questioning odd wayfarers if they had by any chance seen a stray young Pathan. It was not till 3 a.m. that his labours were rewarded : he then heard casually from four villagers that an individual answering to the Pathan's description was some distance ahead. Taking two of these he went ahead and found his quarry ahead. On the pretence of enquiring about some lost goats, the three approached the Pathan who, before he could realise anything, was felled to the ground by the Constable. He was then securely trussed and brought to the bungalow of the District Superintendent of Police at once. Apart from receiving a share of the Rs. 250 reward, the Constable was awarded the Indian Police Medal for his gallantry.

24. The strength of the Criminal Investigation Department was increased by 1 Inspector and 6 Head Constables during the year as a temporary staff of 1 Inspector tigation Department, Bombay Presidency. and 6 Head Constables existing in the previous year was made permanent, so the sanctioned strength at the end of the year stood as under :--

Deputy Superintendents	5	••	••		3
Inspectors	••	••	••	••	11
Sub-Inspectors	••	••	••	••	23
Head Constables	••	••	••	••	16

A special temporary staff of one Superintendent of Police, three Sergeants, two Lady typists and 1 Peon was sanctioned during the year under report for the purpose of sorting, re-arranging and indexing the Records of the Intelligence Branch.

#### The Investigation Branch.

During the year the Investigation Branch enquired into 14 criminal cases as compared with 21 in 1934. Of these 3 were pending from the previous year. Most of the cases were of a difficult and protracted nature and even after the close of the year, three of them were at a virtual standstill owing to legal delays beyond the control of the Police. In all 12 persons (including 2 from the previous year against whom the charges were ultimately withdrawn) were dealt with, of whom 3 were convicted and 7 were pending with the Magistrates.

In addition to the above, 5 enquiries of a miscellaneous nature were carried out and assistance was rendered in the scrutiny of the local Crime Records of the Bombay Suburban District and advice was given as to their further retention or disposal.

Requests for the assistance of the Investigation Branch officers were refused in four cases during the year. In three cases, the refusal was made on the ground that the cases involved were comparatively unimportant; while in the fourth case the matter was one for local executive arrangement rather than for special investigation.

## The Intelligence Branch.

This Branch undertook enquiries in 151 cases of a political, quasipolitical and confidential nature during the year under report as against 122 in 1934.

The number of public meetings and conferences attended by the members of the Shorthand staff was 748 in 1935 as compared with 806 in 1934, 489 in 1933 and 357 in 1932. It should be noted, however, that many meetings attended were really of no importance, but officers have to attend such meetings mainly to ascertain what is happening: incidentally they obtain experience and practice in shorthand work.

The records of the Intelligence Branch were thoroughly overhauled by Mr. N. P. A. Smith and the special staff appointed for this purpose. It was discovered that all the records were in a chaotic condition and it was very difficult to trace previous references. Now the position has been greatly changed and records are maintained on a regular Card Index System.

There were no political upheavals or serious labour troubles during the year. Communist activities mainly engaged the attention of the Intelligence Branch, and in that connection some very useful work was carried out.

#### The Crime Branch.

During the year under report 38 Crime Records of Inter-district and Inter-Provincial criminals were prepared and published in the *Bombay Police Gazette* as compared with 56 in 1934. The grand total of such records up to the end of the year comes to 430, which have all been classified according to different categories—Inter-Provincial and Inter-district.

The Crime Records already published were kept up to date during the year by the publication of 20 addenda containing details of further convictions.

The compilation of these Crime Records was begun in 1926 in the hope that they would prove of benefit in assisting investigation of Crime, but experience has shown that results achieved were incommensurate with the labour involved. During the year, therefore, it was decided to compile new crime records only of professional prisoners and cheats but to continue the maintenance of those records which have previously been compiled.

A new scheme for the entertainment of Head Constables in the Criminal Investigation Department has been sanctioned by Government during the year, according to which these officers will in future be brought in from districts as required on terms beneficial to them instead of enlisting, directly into the Criminal Investigation Department, men not trained in Police work as under the old system.

## Criminal Tribes Act.

The following account of the working of the Criminal Tribes Act is included in this Report in accordance with Government Letter, Home Department, No. 2478/3-E, dated the 3rd May 1935 :---

## A. (i) Registration.

The total number of registered members at the end of 1935 belonging to all Tribes and mixed gangs was 8,318 as compared with 8,446 at the end of 1934. The decrease was due to the fact that the Phase Pardhis' camp at Haregaon in Ahmednagar District has now been declared a Free Colony and its registered population (141) has, therefore, been excluded in the statements accompanying this report.

Statements I, I-A, II and II-A give a complete synopsis of the working of this Act throughout the year in all its phases.

(ii) 3,674 registered members are subject to the provisions of Section 10 of the Act, and 4,644 are restricted under Section 11. 403 were absconding and 370 were in jail at the end of the year.

## Changes during the year owing to additions to, and removals from, the register.

(*iii*) During the year, 1,609 members of different tribes and gangs were registered. 36 registered members were received under Section 10 (3), 97 died and 1,295 were struck off the register owing to improvement in character or other reasons.

## B. Convictions and Prosecutions.

(i) The details of convictions of both registered and unregistered tribesmen are separately shown in Statements II and II-A according to Tribes and Districts.

(ii) Instances of the wrong application of sub-sections of section 22 are still common.

(*iii*) Of 32 persons liable to the provisions of section 23, 17 actually received enhanced punishments.

(iv) Eight registered members were convicted under section 24 as against 6 in 1934 and 7 in 1933.

#### C. New applications or modifications of the Act.

(i) During the year no new tribe, gang or mixed gang was brought under the operation of the Act.

(ii) The orders contained in Government Resolution, Home Department, No. 2396/3 (2) and (5), dated 2nd March 1935, regarding the registration of Bhars and Pasis were found to require some modification. This was given effect to in Government Resolution, Home Department, No. 2396/3, dated the 10th January 1936. (iii) The proposal to extend the application of section 11 to the registered members of the Berads, Waddars and Lamanis of this Presidency irrespective of their original domicile was thoroughly examined; statistics available, however, did not warrant such application, so an alternative proposal has been made to apply section 10(1) (a) and (b) to all registered Berads and Waddars as has already been done in the case of the Lamanis.

(iv) A proposal to notify a big mixed gang of Ahmedabad District under section 3 was mentioned in last year's report: it has now been submitted to Government.

(v) A similar proposal in respect of a mixed gang of 23 persons has been received from Poona District and is being examined.

(vi) The vexed question of the influx of gangs of Kanjar Bhats and others from the Madras Presidency is still under the consideration of the Bombay and Madras Governments. It is hoped that the Madras Government will accept the principle that the Local Government of any Province should accept responsibility for and undertake the control of such tribes as are considered to have their domicile in that Province.

## D. Internments and Transfers.

159 registered members of different tribes were interned in Settlements under section 16. There was no case of any member being restricted in his movements under section 13 to another Province, or being deported under section 28 to any Indian State.

### E. Absconders.

403 registered members were absconding at the end of the year, while 217 were apprehended during the year. 486 were prosecuted under section 22, usually after being first arrested in respect of some major offence.

## F. Wandering Gangs.

(i) During the year 304 wandering gangs came to notice in the Presidency as against 253 last year. The increase was due mainly to the exodus of gangs from the Madras Presidency.

(ii) Of these 204 belonged to notified Criminal Tribes, 29 belonged to classes considered as non-criminal, and the remaining 71 were Iranis.
330 gangs of Iranis travelled through the jurisdiction of the G. I. P. and M. & S. M. Railways as against 191 in the year before.

(iii) In Ahmedabad District a notorious criminal who was closely connected with an Irani gang with 7 previous convictions to his credit under Section 379, Indian Penal Code, was arrested and convicted for theft.

In Ahmednagar District also a gang of Iranis was concerned in a theft case and its members were arrested and sent up for trial. In Bijapur District 5 members of an Irani gang were found to have been responsible for thefts: 2 were convicted and 3 were discharged for want of satisfactory identification.

The remarks made in last year's report regarding these gangs of Iranis still hold good : they continue to be a menace and anxiety to the lawabiding public.

## G. Conclusion.

In conclusion it can be justly claimed that the Act is being worked efficiently in districts and is a cogent factor in the prevention of crime. But the present Act is beset with various legal difficulties; a draft Act which is both simpler in law and more practicable in working has been submitted to Government.

The Criminal Tribes Manual which was submitted to Government in 1933 has not yet been published. It will supply a long felt want to all concerned and hence it is hoped that its publication may be undertaken in the near future.

25. During the year, 11,296 (8,957 silver and 2,339 nickel) counter-Counterfeit coins feit coins were received at various Railway Stations and currency notes. in the Presidency as shown below :---

			Silver.		Nickel.	
			1934.	1935.	1934.	1935.
G. I. P. Railway B. B. & C. I. Railway-	••		1,327	1,893	110	255
Broad gauge	••	•••	2,014	3,243	156	379
Metre gauge M. & S. M. Railway	••	•••	956 3,093	720 3,101	175 1,397	188 1,517
•	Total	•••	7,390	8,957	1,838	2,339

The figures for 1935 show that there is a considerable increase in the circulation of counterfeit coins as compared with 1934. As in the past, Railways are still used as convenient means for the disposal of such coins, the B. B. & C. I. Railway being this year responsible for the biggest increase over the figures for 1934.

Reports received from districts show that prosecutions were undertaken in 11 cases during the year for offences of counterfeiting and possession of counterfeiting implements. Out of the 15 persons arrested in 1935, 7 were convicted, 4 were discharged for want of evidence and 4 were awaiting trial at the end of the year.

No sweated sovereigns came to notice during the year.

Rs. 100 Notes.—One process-made forged Note of Rs. 100 of 8/84 series was impounded during the year as against two in the year before. MO-11 Bk K 9-3 Rs. 50 Notes .- None of this denomination came to notice.

Rs. 10 Notes.—Seven process-made forged Notes of Rs. 10 came to notice in 1935 against 12 in 1934.

Rs. 5 Notes.—Only one process-made forged Note of this kind was impounded during the year as against 15 in the preceding year.

Finger Print Bureau: 26. During the year the sanctioned strengths Presidency Proper. of the Poona and Bombay Bureaux were :--

Poona Bureau.

1 Superintendent. 1 Senior Expert. 2 First Experts. 5 Second Experts. 5 Senior Searchers. 9 Junior Searchers. 22

Total .. 23

Bombay Bureau.

1 Manager. 2 First Experts. 2 Second Experts. 2 Sonior Searchers. 4 Junior Searchers. Total .. 11 Grand Total .. 34

## Poona Burcau.

At the commencement of the year, there were on record 118,712 Finger Impression slips. During the year 10,519 fresh slips were recorded and 4,890 slips eliminated, thus leaving 124,341 slips on record at the end of the year.

The number of slips received for search for previous convictions was 31,436 as against 35,057 in 1934. Of these 3,979 were traced in 1935 against 4,089 in the year before.

Previous convictions were proved in Courts in 1,658 cases as against 1,649 in 1934. Of these enhanced punishments were awarded in 827 cases as against 817 in 1934.

The slips of 383 absconding Criminal Tribes members were received for record as against 238 in the preceding year and the number of slips traced out of those recorded during the year was 351.

In 100 cases (75 civil and 25 criminal) written opinions on finger prints were furnished as against 77 (48 civil and 29 criminal) in 1934. The fees collected on account of Civil Suits in 1935 amounted to Rs. 795 as against Rs. 510 in 1934. On 46 occasions experts were deputed to give evidence in Courts of Law as against 47 in 1934, the fees collected for Expert evidence in civil cases in 1935 being the same as in the year before, viz. Rs. 45. Nine Policemen were trained as Chief Operators in 1935 as against seven in the previous year.

## Practical Work.

In spite of local conditions affording little scope for carrying out practical work satisfactorily in our districts, Experts were sent out on 30 occasions to scenes of crime, but on only three occasions was any success achieved :---

(1) Poona Cantonment.—The examination of a chance print on a bottle led to the arrest of the culprit with stolen property, for which he was subsequently convicted and sentenced.

(2) Ahmedabad City.—A pane of glass with a chance print, not properly developed, was received; after proper development in the Bureau and on comparison with the finger prints of some suspects in the case, the print was ascertained to be that of one suspect, who was subsequently convicted on the strength of the Expert's evidence.

(3) Kirkee.—An Expert on visiting the scene of offence detected foot prints on the counter of the Canteen and had them photographed. On comparing these with the foot prints of 11 suspects in the case, the right and left foot prints of one suspect were found to tally: this resulted in stolen property being recovered from the suspect, and subsequently his conviction.

## Bombay Bureau.

The number of slips on record at the beginning of the year was 32,571. During the year 4,073 fresh slips were recorded, while 1,657 slips were eliminated, thus leaving 34,987 slips on record at the end of the year.

The slips searched for previous convictions numbered 22,090 as against 21,556 in 1934. Of these, 4,675 were traced as against 4,120 in the year before.

Opinions were furnished in 46 cases as against 44 in 1934 and the amount of fees recovered was Rs. 470 as against Rs. 430 in the previous year. In 83 cases against 56 in 1934 Experts attended Courts for giving evidence.

During the year, 24 Policemen were trained as Operators for the Bombay City Police as against 14 in the year before.

## Practical Work.

Great strides have been made in this branch of work in Bombay City. Visits to scenes of crimes rose from 132 in 1934 to 211 in 1935. In 37 cases articles were also sent in for an examination for chance prints. In all 248 cases received the attention of the Experts as against 182 in the preceding year. The chief and most satisfactory feature is, however, the detection of 31 crimes by this method as against 9 in 1934 and 6 in 1933. These figures speak for themselves and it is abundantly clear that this Single Digit System has been of great value in the investigation of crime against property in Bombay City. The work of this System which was commenced in the Bombay Bureau towards the end of 1933 has proceeded apace and 800 burglars and thieves are now classified under this System as well as under the Henry System. But in compiling our Single Digit records we soon realised that it might be many years before many burglars in Bombay came into the hands of the Police to enable us to get their impressions anew for the Single Digit System: in the meanwhile there was the very sporting chance of their committing offences without being detected as we had not their impressions on our Single Digit collection. Whilst in charge of the Criminal Investigation Department, I gave order for a "skeleton" record to be prepared of all house-breakers known to the Police: this was to be done by reference to our or linary records, so at the close of the year we had collected about 100 "skeleton" slips in our Single Digit System, and more are being prepared, so we are minimising the chances of any burglar escaping if he leaves a print at the scene of crime.

A very important and satisfactory ruling on the question of Finger Print evidence was given by the High Court of Bombay. An appeal was preferred in a case to the High Court on the ground that the lower Court should not have convicted on the uncorroborated evidence of a Finger Print Expert. The High Court judgment was a complete vindication of the Police case as it laid down that the uncorroborated evidence of a Finger Print Expert was sufficient, provided the Magistrate took reasonable care to satisfy himself that the Expert was thoroughly qualified in his work and was fit to demonstrate his ability as an Expert. This judgment was of great importance as on a previous occasion a Presidency Magistrate had refused to convict solely on the evidence of the Finger Print Experts.

## Handwriting Bureau.

During the year under report 903 documents involved in 70 cases were examined as against 677 documents in 50 cases in 1934. The fees received in 1935 amounted to Rs. 605 against Rs. 190 in the year before and the photographic charges recovered by the Government Photozinco Office from parties concerned totalled Rs. 1,102 against Rs. 247 in 1934.

Evidence in Courts was given by the Handwriting Expert in 30 Police cases, 24 of which ended in conviction, 5 in acquittal and 1 remained pending trial at the end of the year as against 17 convictions and 4 acquittals in 21 cases in 1934. These figures show that the work of the Handwriting Expert has developed during 1935. His work is valuable to the Police and is being appreciated in Legal Circles as is evidenced by the growing demands for his services by the Police, Civil Courts, Solicitors and private individuals. There are two main reasons for this demand : firstly, because of his now established reputation for a high standard of work and the good results obtained ; and secondly, because probably his fees are low as compared with those of the other so-called Experts. The question of asking Government to give him official recognition is now being considered. When and if properly established, he will probably be a self-paying proposition. 27. The usual duties in connection with the licenses and supervision of Public Conveyances as well as the escort of Miscellaneous Duties prisoners and treasure were performed by the Police. In addition to these, the Police served 224,286 summonses and warrants, extinguished 1,103 fires, destroyed 75,814 stray dogs, investigated 1,097 cases referred to them by the Magistracy, as well as 40,014 petty offences under the Cantonment, Public Conveyances, Motor Vehicles and other minor Acts, enquired into 1,194 suicides, 4,960 accidents in districts in addition to 716 on the Railways and 472 suspicious or sudden deaths; 7 Military deserters were also apprehended by the Police.

There has been an increase of 3,077 in the number of summonses and warrants served by the Police, viz., 221,209 in 1934 and 224,286 in the year under report. A further scrutiny of the number of summonses and warrants served by the Police indicates that the increase is mainly due in respect of summonses and warrants in non-cognizable cases.

28. The statistical information regarding motor vehicles as required by Government letter No. 0/9-E, dated the 21st January 1930, will be found in Appendix 'D' of this report.

It will be observed that the large amount of motor traffic involves an enormous strain on the Police as already mentioned in previous reports. The question of the employment of a special staff in connection with the supervision over the ever increasing work of motor traffic has already been raised : in the districts we have in effect no staff sanctioned for the control and regulation of motor traffic. The question will, however, receive further consideration during 1936 in connection with yet more problems which may arise out of the working of the new Motor Vehicles Tax Act.

As has already been represented to Government elsewhere, in the Districts we have never had a staff sanctioned to deal with this work: the men who actually do the work have been taken away from their regular duties in a somewhat arbitrary manner. It is hoped soon to regularise the position.

From the reports of motor accidents due to rash driving, mechanical defects, etc., received from the districts, it is noticed that 141 persons were killed or died of injuries, while 1,399 persons received injuries as against 112 and 1,388 respectively in 1934. The number of accidents has also increased from 1,223 in 1934 to 1,450 during the year under report. These increasing figures are inevitable with the expansion of our motor traffic in all districts. To control to some extent the rash driving of public motor vehicles "speed governors" were introduced in Poona District as an experimental measure : the results of these experiments will be reported separately. If they prove satisfactory, then we must extend the use of these "governors" to other areas. These mechanical devices have their limited uses. What is required is some fixed policy—whether it be monopolies or restrictions of numbers—in regard to our

public motor vehicles. There are several issues involved-public convenience and safety, protection of our roads and bridges, and competition with Government Railways. There should be a Traffic Ministry or Board to deal with all the problems arising from our motor traffic. It is an All-Presidency problem : it cannot be dealt with district by district, nor division by division. At present Superintendents are faced with problems with which they are powerless to cope affecting as they often do also adjacent districts.

Sooner or later we shall have to have Motor Inspecting Staffs, apart from that maintained in Bombay City, for our districts. It is only by such staffs, working under the Traffic Board, that we can hope to regulate and control our Motor traffic.

29. (a) Out of 762 cases reported as serious, the scenes of 686 were visited by Gazetted Police Officers. The percentage (a) Personal Visitaof scenes visited decreased slightly from 90.98 tion of serious crime. in 1934 to 90.02 in 1935. The need of this duty (b) Personal investigation of important is unquestionable and it is satisfactory to record crime by Assistant that it was on the whole satisfactorily performed and Deputy Superintendents of Police (not in independent during the year. In the 76 cases not visited, the failure was generally due to circumstances beyond charge of a district). an officer's control.

(b) The duty of personal investigation of at least 6 important offences a year by Assistant and Deputy Superintendents of Police (direct recruits in the Service) was also, on the whole adequately performed in accordance with Police Manual Rule 1075 (4).

In those cases in which the provisions of the rule were not fully carried out, the reasons for non-compliance were called for: where not satisfactory, the officer has been so informed as this work, affording very good practical experience, cannot be ignored.

The number of Imperial and Provincial Police officers, of and 30. above the rank of Deputy Superintendent, actually Statement "D"serving on the 31st December 1935 in the Presidency, Strength of Police. including Railways, stood at 61, while the sanctioned strength of (a) officers below the rank of Deputy Superintendent of Police was 717 and (b) the constabulary was 17,576 as against (a) 714 and (b) 17,584 in the year before. The increase of 3 officers below the rank of Deputy Superintendent of Police was due to the creation of one new post of Inspector in the Criminal Investigation Department and two posts of Inspectors for the Head Constables' Training Class in the Police School, Nasik.

The decrease of 8 in the strength of the Constabulary was due to :--

(a) 3 Constables reduced on account of the abolition of the Bank Guard at Dhulia ;

<sup>2</sup> Head Constables and 6 Constables retrenched on account of the abolition of • the Stamp and Opium Guard at Nasik;

3 Head Constables retrenched on the B. B. & C. I. Railway in consequence of the transfer of the control of Police arrangements on the Railway line passing through Palanpur State from the Bombay Government to the Rajputana States Agency.

Total reduction-5 Head Constables and 9 Constables.

(b) +6 posts of Head Constables sanctioned for the Intelligence Branch of the Criminal Investigation Department.

Net result +1 Head Constable and -9 Constables = -8 posts.

Temporary Police consisting of 16 officers and men were entertained during the year as against 79 in 1934. The decrease of 63 was due to the final disbandment of men recruited in connection with the Civil Disobedience Movement.

The cost of the Police, including the Railway Police and the 31. clerical establishment, for the financial year 1935-36 Cost of the Police in the Presidency proper was Rs. 99,09,849 as of the Presidency Rs. 97,56,152 against  $\mathbf{in}$ 1934-35-a net Proper. increase of Rs. 1,53,697. The average cost per policeman (exclusive of the clerical establishment) in the Presidency proper increased from Rs. 502-15-3 in 1934-35 to Rs. 515-13-11 in the year 1935-36.

The main factors which contributed to the increase are :---

- (1) Filling up of vacancies in the Force on a much larger scale than in the previous year.
- (2) Discontinuance of the 5 per cent. cut on salaries of Gazetted Officers.
- (3) Increase in the cost of Literacy Allowance due to the enlistment of educated recruits on a larger scale.
- (4) Entertainment of a special temporary staff for sorting and indexing the records of the Intelligence Branch in the Presidency Criminal Investigation Department.

The average cost per policeman in other Presidencies and Provinces compared with that of the Bombay Presidency in 1934-35 is given below :--

					Rs.	a.	p.
(1) Burma	• • .	••	••		875	3	3
(2) Bengal	••	••	••	••	710	9	8
(3) Assam	••	••	••	••	632	12	8
(4) Bihar and Orissa				••	569	14	10
(5) Madras	••	••	••	••	562	11	11
(6) North-West Frontier	Province		••	••	516	12	0
(7) Punjab	••	••	••	••	514	10	11
(8) Central Provinces	••	••	••	• •	511	0	5
(9) Bombay	••		••	••	502	15	3
(10) United Provinces	••	••	••	••	436	13	4

Bombay had changed its position among the ten Provinces from the 8th in 1933-34 to 9th in 1934-35, due to an increase in the cost for th North-West Frontier Province which was less than that for Bombay in 1933-34.

32. During 1935 the proportion of Police to area, population and Proportion of police to area, population and cognizable crime investigated. 916 persons and 1.42 cognizable crime investigated in the previous year. The above statistics are based on the permanent sanctioned strength of the Police Force. In England and Wales the proportion for 1934 was one Policeman to 1.53 square miles and 845 persons.

33. Out of 349 Police Stations and 369 Outposts in the Districts and on the Railways, all Police Stations and 368 Outposts were visited and inspected by Superintendents, Assistant Superintendents or Deputy Superintendents of Police. The reason for not

inspecting the one remaining Outpost was reasonable and calls for no comment.

In addition to the inspection work done by District officers the Range Deputy Inspectors General inspected the following offices during the year :--

Offices inspected,			Northern Range.	Southern Range.	Total.
Offices of Superintendents of Polic (a) Correspondence Branch (b) Accounts Branch Offices of Sub-Divisional Officers Offices of Sub-Inspectors including Police Outposts	 	  rters	11 11 7 19 2	$     \begin{array}{c}       10 \\       9 \\       11 \\       12 \\       \cdot \cdot     \end{array} $	21 20 18 31 2
	Total	••	50	42	92

During the year under report, Mr. E. E. Turner, C.S.I., visited Karachi, Hyderabad (Sind), Larkana, Sukkur, Bombay, Ahmedabad, Broach, Thana and Ahmednagar.

Statement "E"\_\_\_\_\_ 34. There was no change in the armament Armament. of the Police Force during the year under report.

35. The total number of officers and men punished departmentally and judicially was 347 against 408 in 1934.
Punishments. The percentage of punishments to the actual strength of the Force was 1.93 during the year as against 2.28 in 1934. Of the total punishments inflicted, 330 were departmental and 17 judicial, as against 395 and 13 respectively in the year before. The districts recording the highest and the lowest percentages of punishments were the Bombay Suburban District (4.06)

and Panch Mahals (18)—the one a concentrated urban area, the other a small rural district. Extra drill was awarded in 1,079 cases for minor breaches of discipline as against 996 in 1934. These punishments are not included in Statement 'E'.

36. The following honours were conferred on officers and Rewards. men:--

## O.B.E.

Mr. M. T. O'Gorman, District Superintendent of Police.

## M.B.E.

Mr. C. W. Condon, Deputy Superintendent of Police.

The Indian Police Medal.

The late Mr. C. F. Lokur, Retired Deputy Superintendent of Police.

Mr. J. Baldwin, Deputy Superintendent of Police.

Inspector R. N. Kothavala.

Inspector G. M. Mangoli.

Sub-Inspector Shaikh Yakub Shaikh Adam.

Head Constable Halsing Dudhsing.

Constable Dost Muhammad Nur Muhammad.

Constable Ratiram Chunilal (For gallantry).

Constable Shaikh Chand Shaikh Amir (For gallantry).

Constable Abdul Kasim Khanbaj Khan (For gallantry).

## Khan Bahadur.

Khan Saheb Shaikh Amir Shaikh Amin, Superintendent, Office of the Inspector General of Police.

## Rao Bahadur.

Mr. G. J. Rege, Deputy Superintendent of Police.

## Khan Saheb.

Mr. D. A. Laher, Deputy Superintendent of Police.

Inspector Saiyad Usman Dagdu.

The number of rewards—Good Service Tickets, special promotion and money rewards—was 9,074 during the year against 9,026 in 1934.

The total amount spent in rewards during 1935-36 was Rs. 34,959 as against Rs. 31,584 in 1934-35.

мо-ш Вк К 9-4

37. Out of an actual strength of 653 officers and 17,340 men (excluding officers of and above the rank of Deputy Superintendent of Police) the number of literate officers and men was 653 and 12,932 respectively against 643 and 12,730 in 1934. The percentage of literate officers and men to actual strength rose from 74.68 in 1934 to 75.50 in 1935.

The primary schools established at certain Headquarters and run ( departmentally, viz., Kaira, Godhra, Thana, Poona and Ratnagiri, continued to work satisfactorily during the year.

38. During the year there was a decrease in the number of resignations Resignations. to 117 from 136 in 1934. The figures of resignations during the quinquennium were :---

1931	••		••	••	••	172
1932	••	••	••	••	••	143
1933	••	••	••	••	••	131
1934	••	••	••	••	••	136
1935	••	••	••	••	••	117

I think one is justified in attributing the general decline of resignations to the prevailing economic depression. As a Government concern, the Police Department is perhaps the biggest employer of labour in the Presidency: pay may not be great, but tenure is reasonably secure with regular pay each month—all of which are important considerations nowadays.

39. The number of vacancies declined from 393 in 1934 to 300 in Vacancies Recruiting. and the year under report. The largest number of vacancies was in the East Khandesh District (33) followed by Surat (26), Satara (25), Poona (24) and Kaira (23).

There were 971 enlistments during the year under report as against 1,160 in 1934. The number of casualties in the Force inclusive of deaths dropped from 1,018 in 1934 to 887 in the year under report. Of these, 547 or a percentage of 61.66 of the total casualties retired on pension or gratuity against 562 or a percentage of 55.20 in 1934.

In accordance with the orders contained in Government Resolution, Home Department, No. L.C. 919, dated the 11th April 1931, 38 men of the depressed classes were enlisted during the year under report.

With the general advance in education we are now able to get welleducated recruits: an illiterate Constable in our Unarmed Branch could not now be found. While we are keeping the fourth standard vernacular as the minimum standard for the Unarmed Branch, I have asked Superintendents to consider rather the sixth standard as the minimum: conditions vary in districts in this respect, but it is the sixth standard to which we wish to work where and when possible. At the same time I have had to prohibit (except with special sanction) the recruitment of Matriculates as Constables. Experience has taught us that their "mental outfit" is not what is required for Constabulary work. A Matriculate is too superior to go through the rough and tumble of Constabulary work: he wants rather a comfortable office job. We can, generally speaking, obtain now well-educated and physically good recruits.

As regards our Armed Branch, I have had to prohibit the enlistment of upcountry men—Pardeshi Bhayas, Punjabis, Sikhs, Gurkhas, etc. as financially they are expensive and in other respects they are not always satisfactory. We can here also get sufficient local recruits without enlisting such "foreigners".

40. The Health statistics for the year under report when compared Health. in thirteen districts and deterioration in the remaining nine districts. The increase of sickness was most marked in Sholapur, Kaira and Kanara districts, where the proportion of sick Policemen (admissions and re-admissions to hospital) to strength was 196.59, 89.71 and 305.16 respectively against 163.06, 58.85 and 292.73 respectively in the year before.

Of the three districts commented on for marked increase in 1933 and 1934, Kanara district was again worse than in 1934 and in the case of the remaining two, viz., Dharwar and Belgaum, in spite of a steady improvement during the last three years, the figures still remained at a high level. The figures for the last three years for these three districts are :—

				Percent	tage of sicknes	s in
	Distric	<b>.</b>		1933	1934	1935
Kanara				352.66	292.73	305.16
Dharwar Belgaum	••	••	••	182·10 87·46	101·13 75·98	99·64 70·46

The highest percentage of sickness was in Kanara (305–16) followed by Sholapur (196–59), Thana (154–33), Kolaba (135–29), Dharwar (99–64), Ratnagiri (88–23), G. I. P. and M. & S. M. Railways (77–25) and Belgaum (70–46).

The six districts of Kanara, Sholapur, Thana, Ratnagiri, Kolaba and Dharwar commented on for the highest percentages in 1933 and 1934 are again seen in the same category in 1935 in addition to others mentioned above.

The increase in sickness is mostly attributable to the prevalence of malaria. In addition to this, another contributory cause, in many instances, may be found in inadequate and unhealthy housing accommodation provided for the Constabulary. In respect of malaria, the District Superintendent of Police, Dharwar, says :---

"There is a great deal of anæmia among the men and their families, which is due to malaria and consequent dosing with quinine. This is a question which ought to be taken up seriously, as the anæmic condition of a large number of men undoubtedly affects the efficiency of the Force."

In respect of unhealthy accommodation for the Constabulary, the following remarks of the District Superintendent of Police, Ratnagiri, are worth consideration :---

"At Vengurla, the Medical Officer certified that the two deaths that occurred from Tuberculosis were due to the unhealthy condition of the quarters. Unless some attempt is made to take up one or two major works each year, this unsatisfactory condition is bound to continue. Attempts made to improve the existing lines afford but a temporary relief to the evil which must one day be faced and eradicated."

41. During the year under report, 49 persons escaped from custody— Escapes and 3 from jails or lock-ups, 38 from the Police and Recaptures. 8 from the Village Police—as against 53 in the year before. Of the 49 persons who escaped 46 were recaptured and the remaining 3 were at large at the end of the year.

42. A sum of Rs. 2,12,167 was spent during the financial year 1935-36 supply. on the purchase of arms, accoutrements, clothing, and other supplies for the Police as against Rs. 2,27,260 in the previous year—a decrease of Rs. 15,093 only.

43. During the year under report, out of a total of 238 shops licensed Inspection of shops dealing in-(1) Arms and ammunition and (2) Explosives. (2) Explosives. (3) During the year under report, 987 were inspected by Gazetted Police Officers.

44. The total number of cases conducted by Police Prosecutors was 3,559 against 3,898 in 1934. Convictions were obtained in 2,782 cases as against 3,278 in the year before, yielding a percentage of 78.16 against 84.09 in 1934. The percentages of convictions obtained during the quinquennium were :---

1931	••	<b>.</b> .	••	••	••	$79 \cdot 87$
1932	••	••	••	••	••	85 87
1933	••	••	••	••	••	83·13
1934	••	••		••	••	84.09
1935	••	••	••	••		78.16

.

The highest percentage was secured by the Ahmednagar district (91.13), followed by Bombay Suburban District (90.12), Surat (89.92), B. B. & C. I. Railway (89.69), G. I. P. and M. & S. M. Railways (88.88) and Broach (88.23). Head Constables conducted 7,419 cases against

7,662 in 1934 and secured convictions in 6,636 cases or 89.44 per cent. against 6,780 or 88.48 in the previous year.

I lay no great stress on the percentages obtained in such work : they may be of interest but I do not regard them as an index of efficiency or inefficiency of the Prosecutors. There are too many factors involved over which the Prosecutor has really no control. For any credit in such percentages the Executive Officers must get their share : if the case be not investigated properly, a Prosecutor would be handicapped in his work.

The paucity of Police Prosecutors has been raised in some districts. It is definitely a problem of having sufficient Prosecutors within our limited financial means.

## 45. The Deputy Inspectors General of both Ranges have reported that the standard of drill—in all its forms—in all District Headquarters was well maintained.

With these opinions I am in agreement, especially after hearing, as one does sometimes, very complimentary remarks from Army Officers and others on the general smartness of the Police on special occasions such as New Year's Parade or the King Emperor's Birthday Parade. Such a standard of smartness and efficiency cannot be obtained without hard work on the parade ground.

46. Three hundred and twenty-four men of the Rifle Squads concentrated at nine District Headquarters and Musketry. the 47 Mounted Policemen of Ahmedabad, Surat and Poona were put through the musketry course. Of the total number of 371 men, 360 completed all seven classification practices prescribed for competition shooting; of these 194 qualified as marksmen, as compared with 371, 365 and 310 respectively in 1934. The percentage of marksmen to total armed strength put through the course was 52.29 as against 83.55 in 1934. These results show an apparent falling off, but this is really not so: there was a change made in the course which made it more severe : it is this fact which has produced the poorer results : we shall be able to judge the position better next year.

A Constable of Satara district was the best shot in the Presidency, having scored 147 points out of a maximum of 155 and won the prize of Rs. 15 and a gold badge.

Of the 6,989 men of the Ordinary Armed Police of all districts who were put through the musketry course, 6,624 completed the full course and 4,016 qualified as marksmen, as against 6,502, 6,178 and 3,458 respectively in 1934. These results compare favourably with those of the previous year.

A Head Constable of Belgaum district was the best shot among the Ordinary Armed Police, having scored 119 points out of a maximum of 120 and won the prize of Rs. 10 and a gold badge. In the Presidency there were 653 officers armed with revolvers, of whom 593 completed the full course of practices, by the "sense of direction" theory, 144 qualifying as marksmen. The corresponding figures for the year 1934 were 650, 577 and 164 respectively. The percentage of marksmen to Armed strength works out at 22.05 as against 25.23 in 1934.

In the year under review an Inspector of Panch Mahals district scored the maximum number of points obtainable, viz., 120, and was awarded the prize of Rs. 20.

Many of us would like to see our officers armed with a smaller weapon : a revolver or automatic pistol of about .320 bore would be more convenient in every way. Many officers have private weapons of this calibre which they carry in preference to the heavy and cumbersome Government weapon.

47. (a) During the financial year 1935-36, an allotment of Rs. 1,64,000 was sanctioned under "Major Works" for the completion of the additional quarters for the Headquarters Police at Sholapur; this work was commenced in the year 1934-35, and the probable expenditure during the current year is estimated at Rs. 94,000.

The discretionary grant for "Minor Works" was Rs. 44,500 as against Rs. 43,000 in the year 1934-35; as Rs. 40 were surrendered to Government out of the former, the net grant amounted to Rs. 44,460 in 1935-36.

The discretionary grant for "Petty construction and Repairs" was Rs. 25,000 which was the same in the year 1934-35.

(b) The question of more liberal funds for Police buildings has been repeatedly brought to the notice of Government. If evidence for such a demand is necessary, one has to refer only to paragraph 40—Health of this report. Is it satisfactory to have incidences of sickness varying from 70 per cent. to 305 per cent. of the Force of a district? Can one reasonably expect progress or efficiency under such conditions? One may blame the climate of a district : one can argue too that the incidence of sickness among the Police is no worse than among the local inhabitants : these pleas merely beg the main issue, which is simply that our men in a great many places are not given a chance to keep fit and are too often almost compelled to become sick by occupying insanitary quarters. Would the Army authorities tolerate such a state of things? Could any industrial concern be run with such heavy absenteeism through sickness amongst its employees ?

(c) I have recently seen the Headquarters Lines in a Konkan district where Constabulary quarters are provided with a roof of single country tiles: one can see day light through the roof in the hot weather, while the rainfall of about 150 inches in the year produced a sickness incidence of 135 per cent. last year. I have taken action about this case, but with the present paucity of funds the trouble at these Lines may be gradually put right within the next few years.

(d) I have already represented to Government that we do not ask for elaborate quarters, but we do want Constabulary quarters which will be "bone-dry", as far as we can make them so. Nor is it a question of building necessarily new quarters : it is more often a question of overhauling and repairing old quarters so as to make them more sanitary and comfortable.

(e) Under "Major Works", the work of the construction of the additional Headquarters Police Lines, Sholapur, is still in progress. The next most urgent work of new Headquarters Lines at Thana was administratively approved and technically sanctioned at a total estimated cost of Rs. 1,33,564 during the year under report. The accommodation to be provided therein is as under :--

- (1) Quarters for 3 Head Constables, I and II Grade;
- (2) Quarters for 11 Head Constables, III and IV Grade;
- (3) Quarters for 134 Constables;
- (4) 1 godown for storing Kit of 11 Policemen;
- (5) An armourer's shop;
- (6) An office for the chief operator; and
- (7) Additional accommodation for the Primary School.

The work was started during the year.

(f) In Bombay Suburban District we have been spending very heavily over Police accommodation: one could not call it a sound financial proposition and the landlords are certainly gaining very handsomely every year. We have now a site selected but at present I see no hope of any further progress.

(g) It is somewhat useless to dilate further on this question when there are no funds available. A building programme was sent in about two years ago: nothing further has been heard in connection therewith.

48. Special assistance was rendered by the Village Police in 353 Village Police. cases during the year under report, as against 415 cases in the previous year. 315 Village Policemen were rewarded as against 334 in 1934, of these, 207 were rewarded by the grant of swords, Good Service Tickets or commendatory certificates, and the rest by money rewards amounting to Rs. 1,588. On the other hand 447 individuals were reported for neglect of duty, of whom 422 were punished departmentally as against 543 and 524 respectively in 1934. 62 Village Police were prosecuted in cognizable cases and 40 were convicted.

The question of these Village Police has been discussed frequently in previous years: one cannot really hope for much, if any, improvement on the present system of administration. 49. The School, as usual, re-opened after the December vacation Working of the Central Police Training School, Nasik. on the 4th January 1935. Mr. H. G. Lang, O.B.E., was the Principal of the School throughout the year under report.

During the year the following Probationary Assistant Superintendents joined the School on the dates shown against them :---

(1) Mr. G. C. Kirkpatrick	••	••	5-2-35 afternoon.
(2) Mr. V. D. C. Evans	••	••	11-11-35 afternoon.
(3) Mr. A. M. MacDonald	••		11-11-35 afternoon.

Mr. G. C. Kirkpatrick was, however, discharged with effect from the 26th March 1936.

Mr. Mahbub Hussain Sayed joined as a directly appointed Deputy Superintendent for Sind on 1st December 1935.

Thirty-one students were admitted to the School for the Sub-Inspector's Course in January 1935 and 22 for the subsequent course in July 1935.

In the final examination held in May, out of 25 students who appeared, 24 passed successfully (eleven with honours).

Out of the 25 students who appeared at the final examination in November, 24 passed successfully (fifteen with honours).

The general health of the School was good throughout the year, except for some persistent malaria cases during the second term.

The discipline and general conduct of the students throughout the year were satisfactory.

His Excellency the Governor of Bombay visited the School on the 26th August 1935 and expressed his satisfaction at the work he saw during his visit.

I inspected the School from 4th to 7th December and distributed prizes to the successful students on the 4th December 1935.

50. The administrative and other changes effected during the year Administrative were: changes.

- (1) Opening of an Outpost at Vithlapur in the Ahmedabad District;
- (2) Abolition of the Outpost at Palanpur on the B. B. & C. I. Railway ;
- (3) Transfer of the B. B. & C. I. Railway Police jurisdiction of 57 miles in the Palanpur State from the Government of Bombay to the Rajputana States Agency;
- (4) Handing over of the B. B. & C. I. Railway Police jurisdiction of 33 miles within the Rajpipla State limits to that State Police.

51. During the year under report, pecuniary assistance amounting to Rs. 4,058 was afforded to 53 families of deceased

Miscellaneous. members of the Constabulary from the "Widows Fund for the Constabulary" as against Rs. 3,872 to 51 families in the previous year. 1,490 officers and men and two clerks joined the General Provident Fund, and 289 officers and men took out Post Office Life Insurance Policies. 563 Policemen were sued for indebtedness in Civil Courts as against 559 in 1934.

I am strongly in favour of making contribution to the General Provident Fund compulsory for all ranks from Constables upwards. There is no reason why it should not be compulsory: in some districts the men appreciate the benefits so much that they join the Provident Fund as well as take out Insurance Policies in the Post Office. This no doubt is due to the general increase in education among the rank and file, who can and do now appreciate better the benefits of such a fund as well as of insurance. The general increase in Life Insurance business in India is affecting all strata of society. Such a move for joining the Provident Fund or for life insurance would go a very long way towards removing the hard cases of impoverished and penniless widows which have been a source of no small anxiety to many officers.

52. The urgent need for provision of funds on a large scale to meet Meeds of the Department. This is being emphasised from year to year, but the inability of Government to sanction funds for "Major" and "Minor works" on a liberal basis is the usual obstacle in the way of success.

Among other pressing needs of the Department, the following are mentioned :---

(1) Opening of a class at the Headquarters of each District for the education and training of recruits for the Police Constabulary.

(2) The division into two charges of the districts of-

- (a) Poona,
- (b) Ahmedabad.

(3) Establishment of a Detective Training School at Nasik.

(4) The reorganisation of the whole Police Force with a view to bring it into a line with modern conditions. This will include the additional staff required to cope with ever increasing motor traffic.

(5) Provision of additional clerks to replace Head Constables and Constables at present temporarily withdrawn from the Executive and employed on clerical work in the District Police offices.

Numbers (1) and (4) are at present under my consideration; but, in all these cases, the question of large amounts of funds required is the main obstacle in the matter of pressing them upon the consideration of Government.

53. The Civil Disobedience Movement was entirely non-existent Salient leatures. during the year under report. NO-111 Bk K 9-5 During the year under report there was a decrease in the total reported crime—especially marked under class VI. The total reported serious crime was also less—the decrease being mainly under "House-breakings" and "Receiving stolen property".

The discretion vested in the Police by section 157 (1) (b), Criminal Procedure Code, was used in larger number of cases than in 1934. There was some fall in the cases pending with the Police. Taking crime as a whole, though the figures show a slight deterioration in detection, the percentage of recovery of stolen property improved appreciably. The number of cognizable cases dealt with direct by the Magistrates has decreased slightly, but the amount of non-cognizable crime increased.

As regards the Police work in general, their reputation for efficiency and devotion to duty can be said to have been well maintained and they have performed their multifarious duties, always onerous and often unpleasant, with their usual loyalty and high sense of duty.

54. Reviewed as a whole, the year was normal in all respects: the Police were able to go about the even tenor of their ways without serious distractions due to industrial or political disturbances. It is difficult to note on any feature or incident of striking importance throughout the year.

As regards officers whose work merits mention I am at a definite disadvantage to make any such commendations as I took over charge at the end of October, when Mr. E. E. Turner was, unfortunately for our Service, compelled to go on leave on medical advice: one can only hope that such a keen disappointment to him has been relieved by his being awarded the C.S.I. in the last New Year's honours as a fitting reward for his long connection with our service of close on 34 years.

Mr. A. C. J. Bailey held charge of the Southern Range throughout the year and carried out his duties with his usual energy and soundness.

Among Superintendents I would mention :---

Mr. F. E. Sharp, Bombay Suburban District (later officiating as Deputy Inspector General of Police, Criminal Investigation Department, Poona).

Mr. N. P. A. Smith, Nasik.

' Mr. W. L. K. Herapath, Assistant to the Inspector General of Police. Mr. F. W. O'Gorman, Poona.

Mr. J. C. Wilson, Belgaum.

Mr. J. R. Harris, Assistant in the Criminal Investigation Department, Poona.

. . . •

Among Assistant Superintendents-

Mr. M. M. Chudasama, Dharwar.

Mr. B. H. Taylor, Poona.

.

Among Deputy Superintendents-

Mr. J. Baldwin, G. I. P. Railway, Poona.

Rao Saheb B. V. Kelkar, Criminal Investigation Department, Poona.

Rao Bahadur V. B. Chinmulgund, Dharwar.

Khan Bahadur D. D. Kothawala, Criminal Investigation Department, Poona. Mr. C. W. Condon, Poona.

35

Mr. N. G. Joshi, Criminal Investigation Department, Poona.

In his review the Commissioner, Northern Division, writes—"Police efficiency has been well maintained and the Police in general have carried out their onerous duties with zeal and loyalty. Discipline also was well maintained and crime was kept under control". With these views, as applied to the whole Presidency, I concur.

#### G. A. SHILLIDY,

Officiating Inspector General of Police.

# 21

٠

## APPENDIX "A".

INCIDENCE OF CRIME PER 1,000 OF POPULATION.

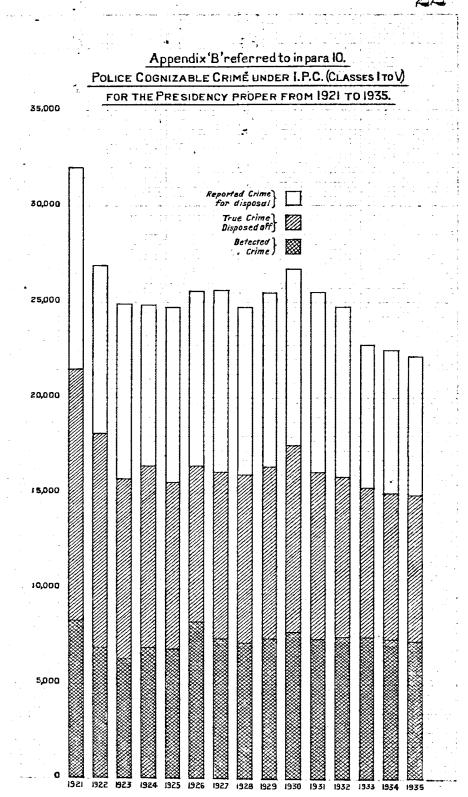
### APPENDIX "A" (Referred to in paragraph 5).

### Statement showing incidence by districts per 1,000 of population of cognizable crime during 1935.

	District 1		Cognizable crime re- ported during 1935 corted Indian Penal Code cases (classes I to V)	Murders reported during 1935	Attenijts at murder and culpable homi- cides. 1935	o. Dacoitica, 1935	🐟 Robberies, 1935	House breakings with intent to commit an offence, 1935	Thefts(including cattle œ thefts), 1935	Cases of receiving a stolen property, 1935	erious crime.	H Remarks
1.	Ahmedabad		· 1.50,	•02	-02	-009	·02	-27	•47	·03	-86	
2	Broach		1.05	·02	•01	·006	·01	·29	-26	-002	•64	
3.	Kaira		1-28	-03	·01	-01	-01	-39	-32	-01	•50	
4.	Panch Mahals		1.13	•03	·01	•02	•01	·30	-29	-02	•70	
5.	Surat		•85	•02	· <b>0</b> 07	007	·01	·18	•21	-02	•49	
6.	Thana ·		1.36	•03	•01	•01	•04	·35	-41	-01	·59	
7.	Bombay Suburba	n District	3.81	-01	•01	•005	•05	1-14	1.48	-04	2.74	
8.	Ahmednagar		-81	-02	•004	-006	·0 <b>3</b>	·29	-25	•01	•62	
9.	East Khandesh		1.11	·01	• <b>0</b> 05	·01	·04	-40	•41	·01	·90	
10.	West Khandesh		1.09	•03	-005	•01	•05	•33	•37	·01	-83	
11.	Nesik		1-69	•01	•003	•02	· <b>0</b> 5	•58	•61	-01	1.31	
Tot	al, Northern Rang B. B. & C. I. F	e, including ailway.	1·33	•0:2	·01		•03	•38	•45	•01	·93	
12.	Poona		1.40	•01	•01	-004	·01	•24	•78	-03	1.03	
13.	Satara	••• •••	•73	-02	•005	• <b>0</b> 03	-01	·18	·26	-006	•51	
14.	Sholapur		1.12	•0-3	·004	•01	•06	·23	·47	-01	-63	
15.	Belgaum		•76	•03	•01	•006	•02	·18	-24	-01	•51	
16.	Bijapur		-6:2	-03	•01	-004	•04	•16	·17	-01	•45	
17.	Dharwar	•••	-97	•02	·C06	· <b>0</b> 03	•02	•32	•82	-03	•74	
18.	Kanara		•70	·01			·004	•22	•30	-01	•56	
19.	Kolaba	••• •••	•50	·004	•004	•003	•01	-10	·19	•004	•33	
20.	Ratnagiri		•30	• <b>0</b> 06	·0007		•005	•07	•19	•003	•91	
Tot G	al, Southern Rang . I. P. and M. & S. J	e, including M. Railways.	·88	 -02	-007	•004	·03	 •20	•38	•01	•64	
Tot ir	al, for the Presidencluding Railways	ency proper,	1.10	•03	•008	-008	•02	-28	•41	•01	•78	

.

٠.



6.P.2 0 Poona,1936-

### APPENDIX "C" (Referred to in paragraph 20).

41

· · ·	• .	Number of persons proceeded against including those pending from the previous year	Number ordered to furnish security	Number who furnished security	Number released on agreement under Regulation XII of 1827	Number who went to jail in default of security	Number of persons in cases pending at the close of the year	Percentage of persons from whom security was demand- ed to persons proceeded against (excluding persons in pending cases)
<b>1</b>		2	3	4	5	6	7	8
Northern Range	{ 1934 { 1935	907 550	578 271	449 137		129 134	178 124	79-28 63-61
Southern Range	{ 1934 1935		559 889	424 728	····	135 161	307 202	77-42 78-74
Total	{ 1934 1935		1,137 1,160	873 865		264 295	485 326	78•35 74•59

Details regarding persons proceeded against under Chapter VIII, Criminal Procedure Code, and Regulation XII of 1827.

## APPENDIX "D" (Referred to in paragraph 28).

Statement showing t	the statistics regarding	the Motor	Vehicles
· ·	for the year 1935.		

	Number Vehi		Number o Licer	of Driving	" <b>A</b> " P	ermits	" B " P	ermite
District	Registered	Re-registered	Issued	Renewed	Issued	Renewed	Issued	Renowed
Ahmedabad	393	1,827	223	8,067	276	189	374	432
Broach	20	108	84	159	17	96	85	31
Kaira	87	821	45	414	63	162	72	199
Panch Mahals	18	99	34	187	93	56	29	73
Surat	93	719	149	773	179	114	98	274
Thana	424	78	51	377	70	188	53	961
Bombay Subur- ban District.	211	1,143	154	667	143	135	132	197
Ahmednagar	118	454	16 <b>6</b>	711	173	168	165	259
East Khandesh	46	474	70	611	75	904	76	351
West Khandesh	69	375	65	447	107	176	138	191
Nasik	92	549	140	866	59	345	139	351
B. B. & C. I. Rail- way.	***						•••	•••
Total, Northern Bange,	1,576	6,040	1,117	8,279	1,183	1,845	1,301	9,624
Poona	434	2,278	941	3,170	<b>3</b> 54	290	438	419
Batara	89	879	69	669	144	288	145	876
Sholapur	83	416	80	599	99	107	157	151
Belgaum	144	568	140	902	365	250	303	414
Bijapur	28	243	33	858	47	136	74	182
Dharwar	55	457	96	701	54	160	34	314
Kanara	17	181	35	378	65	85	76	143
Kolaba	<b>26</b>	233	69	328	108	131	96	183
Ratnagiri	52	212	11	419	65	164	36	281
G. I. P. and M. & S. M. Railways.	•••							•••
Total, Southern Range.	928	4,997	1,473	7,509	1,301	1,611	1,953	8,493
Grand Total	2,504	<b>J1,037</b>	8,590	15,788	2,484	8,457	9,654	5,117

i.

## STATEMENT I.

.

<b>b</b>		at the	Nu	nber ad	lded du	ring th	e year 1	935.
Name of Trib	a .			Nu	mber o	f regist	ered pe	rsons
		Number on the register beginning of the year 1935.	By registration.	Section 10 (3).	Section 12.	Section 13.	Section 16.	Total of columns 3 to 7.
1		2	3	4	5	6	7	8
Bagdi Bauria Berad Bhampta (Pardeshi) Bhampta (Takari) Bhar Bhar Chhapparband Dharala Futgudi Katkadi Katkadi Katbu Katbu Katbodi Kathodi Mang-garudi Pasi Sansia Sansia Tadvi Vanjari Waddar Waddar Waghri		$\begin{array}{c} 14\\ 6\\ 396\\ 157\\ 126\\ 1\\ 1,549\\ 4\\ 1,817\\ 149\\ 471\\ 135\\ 8\\ 422\\ 29\\ 123\\ 721\\ 456\\ 387\\ 91\\ 649\\ 173\\ 96\\ 65\\ 52\\ 164\\ 9173\\ 96\\ 65\\ 52\\ 164\\ 9173\\ 86\\ 89\\ 89\\ 89\\ \end{array}$	$\begin{array}{c} 14\\\\ 51\\ 12\\ 13\\ 16\\ 429\\ 1\\ 239\\ 2\\ 20\\ 12\\ 1\\ 1\\ 1\\ 5\\ 228\\ 60\\ 38\\ 29\\ 167\\ 100\\ 40\\ 47\\ 4\\ 4\\ 34\\ 19\\ 9\\ 9\end{array}$	···· ··· ··· ··· ··· ··· ··· ··· ··· ·	···· ··· ··· ··· ··· ··· ··· ··		······································	$\begin{array}{c} 14\\ & \cdots\\ & 51\\ & 12\\ & 14\\ & 16\\ & 430\\ & 1\\ & 233\\ & 2\\ & 20\\ & 20\\ & 20\\ & 20\\ & 20\\ & 20\\ & 1\\ & 1\\ & 1\\ & 7\\ & 229\\ & 60\\ & 40\\ & 32\\ & 195\\ & 100\\ & 46\\ & 47\\ & 4\\ & 4\\ & 34\\ & 20\\ & 9\end{array}$
00	Total	6,305	1,609	36	 6	 		1,651

Statement showing statistics referring to registered

### I (referred to in paragraph 24).

## members of criminal tribes for the year 1935.

	Number reber	emoved from ginning of th	a the registe he ycar 1935	r since the	Number of transf	registered j erred unde	person:
c Total of columns 2 and 8.	0 Owing to death.	📙 For improved character.	E for other reasons.	Total of columns 10 to 12.	<b>F</b> Section 10 (3).	G Section 12.	91 Section 13.
$\begin{array}{c} 28\\ 6\\ 447\\ 169\\ 140\\ 17\\ 1,973\\ 5\\ 2,050\\ 151\\ 491\\ 164\\ 9\\ 43\\ 36\\ 352\\ 781\\ 496\\ 419\\ 286\\ 749\\ 219\\ 143\\ 69\\ 219\\ 143\\ 69\\ 56\\ 196\\ 363\\ 98\end{array}$	 1  1  30 1 7 1 7 1   1 2 4 2 8 5 1 1 4 8 	$\begin{array}{c} \cdots \\ \hline \\ \\ \\ \\ \\ \\ \\ \\ \\ \\ \\ \\ \\ \\ \\ \\ \\$	14 29 5 9 9 9 	$\begin{array}{c} 14\\\\ 98\\ 26\\ 20\\\\ 168\\ 2\\ 280\\ 113\\ 53\\ 14\\\\ 5\\ 4\\ 32\\ 208\\ 34\\ 45\\ 2\\ 208\\ 34\\ 45\\ 2\\ 208\\ 34\\ 45\\ 2\\ 208\\ 34\\ 45\\ 2\\ 208\\ 34\\ 45\\ 2\\ 266\\ 1\\ 16\\ 59\\ 25\\ \end{array}$	$ \begin{array}{cccccccccccccccccccccccccccccccccccc$	 3 2  1  5  5	···· ···· ···· ···· ··· ··· ··· ··· ··
9,956	97	1,175	120	1,392	74	13	

# STATEMENT

		perso	ber of ro ons tran der—co	gistered sferred mtd.	-	Resulta	nt registered end of the
Name of Tr	ibe.	Section 16.	Section 28.	Total of columns 14 to 18.	Total of columns 13 and 19.	Subject to section 10.	Subject to section 11.
_ 1		17	18	19	20	21	22
Bagdi Bauria Berad Bhampta (Pardeasi Bhampta (Takari) Bhar Bhil Chhapparband Futgudi Futgudi Futgudi Kathali Kathodi Kathodi Kathodi Kathodi Mang		 18 5  14  26 4  28  1 56  1 2 28  1 1 2 28  1 1 2 28  1 1 2 28  1 1 28  1 1 28  1 1 1 28  1 1 1 1 1 1 1 1 1 1 1 1 1	···· ··· ··· ··· ··· ··· ··· ··· ··· ·	$\begin{array}{c} \cdots \\ \cdots \\ 21 \\ 7 \\ 2 \\ 35 \\ \cdots \\ \cdots \\ 27 \\ 5 \\ \cdots \\ 10 \\ \cdots \\ 10 \\ \cdots \\ 4 \\ 33 \\ 38 \\ 1 \\ 57 \\ \cdots \\ 1 \\ 1 \\ 2 \\ \end{array}$	$\begin{array}{c} 14 \\ \hline \\ 08 \\ 47 \\ 27 \\ 2 \\ 203 \\ 2 \\ 280 \\ 113 \\ 80 \\ 19 \\ \hline \\ 5 \\ 5 \\ 42 \\ 208 \\ 28 \\ 78 \\ 40 \\ 139 \\ 64 \\ 9 \\ 27 \\ 1 \\ 17 \\ 60 \\ 27 \\ \end{array}$	 349  1 15 1,769  38 4 16  20 310 536 1  246 1  141 34  178 1 14	$\begin{array}{c} 14 \\ 6 \\ \\ 122 \\ 112 \\ \\ 1 \\ 3 \\ 1,770 \\ \\ 407 \\ 120 \\ 9 \\ 38 \\ 11 \\ \\ 9 \\ 38 \\ 11 \\ \\ 609 \\ 155 \\ \\ 8 \\ 55 \\ 1 \\ 302 \\ 57 \\ \end{array}$
	Total	 159	 	246	1,638	3,674	4,644

I-continued.

population at the year 1935.	the last day of	last day of	g the year	Number i of	in jail on the the year 193	e last day 15.
Total of columns 21 and 22.	Absent on pass on the year 1935.	Absent without pass on the last day of the year 1935.	Number apprehended during the ycar 1935.	For offences under I. P. C.	For offencts under the C.T. Act.	For other offences,
23	24	25	26	27	28	29 ·
$\begin{array}{c} 14\\ 6\\ 849\\ 122\\ 113\\ 15\\ 1,770\\ 3\\ 1,770\\ 38\\ 411\\ 145\\ 9\\ 38\\ 31\\ 310\\ 573\\ 458\\ 341\\ 246\\ 610\\ 155\\ 141\\ 42\\ 65\\ 179\\ 303\\ 71\\ \end{array}$	$\begin{array}{c} \cdots & & \\ \cdots & & \\ & & & \\$	$\begin{array}{c} \cdots & & & & & \\ & & & & & \\ & & & & & \\ & & & & & \\ &$	$\begin{array}{c} \cdots & & \\ & & & & \\ & & & \\ & & & \\ & & & \\ & & & \\ & & & \\ & & & \\ & & & \\ & & & \\ & & &$	$\begin{array}{c} \cdots & & & & \\ & & & & & \\$	$\begin{array}{c} \cdots \\ & \ddots \\ & 16 \\ 1 \\ & 1 \\ & 13 \\ & \cdots \\ & 19 \\ & 1 \\ & 4 \\ & 1 \\ & \ddots \\ & 1 \\ & 2 \\ & 3 \\ & 3 \\ & 5 \\ & 1 \\ & 3 \\ & 3 \\ & 5 \\ & 1 \\ & 3 \\ & 3 \\ & 2 \\ & \cdots \\ & 3 \\ & 6 \\ & \cdots \end{array}$	
8,318	75	403	217	270	90	10

### STATEMENT

.

			r at the	Nu	mber ad	ided du	ring th	e year 19	35.
			a registel le year 195		Numbe receiv	3 to 7.			
Name of I	District.		Number on the register beginning of the year 1935.	By registration.	Section 10 (3).	Section 12.	Section 13.	Section 16.	Total of columns 3 to
1			2	3	4	5	6	7	8
Ahmedabad	•••		269	34	1				35
Broach	***								
Kaira	•••		2,097	248					248
Surat	···· •			•••					
Panch Mahals				•••					
Thana	•••		169	35	1	•••	•••		36
Bombay Suburba	n District	••••	56	199	7		•••	•••	205
Ahmednagar	•••		489	122		2			124
East Khandesh	••••*		766	177	•••				177
West Khandesh	•••	•••	675	212	6	1		•••	219
Nasik	•••	•••	541	201	3				204
Poona	•••		309	77	1	1			79
Satara	•••	•••	1,122	137			•••		137
Sholapur	•••		487	14	• •••	2	•••		16
Belgaum			156	44			•••		44
Bijapur	•••		744	26	2		•••	•••	28
Dharwar	•••		430	84	15	•••	•••		99
Kanara	•••		9				•••		^
Kolaba	***	••••	46	•••	••	•••	•••		•••
	Total		8,805	1,609	86	6			1,651

## Showing statistics referring to registered

,

### I-A (referred to in paragraph 24.)

	Number ro b	emoved from eginning of	the registe the year 193	r since the 35.	Number of trans	registered p ferr <b>ed u</b> nde	ersons r
Total of columns 2 and 8.	Owing to death.	For improved character.	For other reasons.	Total of columns 10 to 12.	Section 10 (3).	Section 12.	Section 13.
9	10	11	12	13	14	15	16
241	5		***	5		•••	
•••	•••	,	•••		·	••••	••••
2,315	38	278	22	338		•••	•••
•••			•••	••••	•••	•••	
***	•••			•••	***		
205	1	112	•••	113	3	•••	
261	1		1	2	38	•••	
613	2	65	•••	67	1	· <b></b>	
943	13	11	•••	24	•••	•••	
894	7	85		92	1	•••	
745	6	91	2	99	1		
<b>3</b> 38	6	18	40	64	29	11	
1,259	9	173	1	183		2	
503	5	100	2	107		•••	•••
200		3	9	12			
772		205		205	•••	•••	
529	4	34	43	. 81	1	•••	
9			•••	· •••	•••	• • •	
46			***	•••	·•••		
9,956	97	1,175	120	1,392	74	13	 

### members of criminal tribes for the year 1935.

#### STATEMENT

.

· • •			perso	er of ronger ons tran der—co	egistered isferred mtd.		Resultan th	nt registered e end of the
Name of Di	strict.	1 · · · · · · · · · · · · · · · · · · ·	Section 16.	Section 23.	Total of columns 14 to 18.	Total of columns 13 and 19.	Subject to section 10.	Subject to section 11.
1			17	18	19	20	21	22
		ĺ				<u> </u>		
Ahmedabad .	••		49		49	54	2	188
Broach .	••		•••		•••			•••
Kaira .	••			•••		<b>3</b> 38		2,007
Surat .	••			•••				•••
Panch Mahals .	••							•••
Thana .	••			•••	3	116	86	3
Bombay Suburban	District		1	•••	39	41	210	10
Ahmednagar .	••		25		26	93	311	209
East Khandesh			2	•••	2	26	712	205
West Khandesh .			20	•••	21	113	657	124
Nasik .	••		16		17	116	574	55
Poona .	••				40	101	38	246
Satara	••		4		6	189		1,070
Sholapur .	••		31	•••	31	138	52	313
Belgaum .	••		9		9	21	147	32
Bijapur .	••				•••	205	46 <b>7</b>	100
Dharwar .	••		2	•••	3	84	418 418	27
Kanara .	••	•••		••••				ų
Kolaba .	••						•••	46
	Total	••••	159		246	1,638	3,674	4,644

### I-A-continued.

population at year 1935.	the last day of	last day o	ig the year	Number j of	n jail on the the year 193	a last day 5.
Total of columns 21 and 22.	Absent on pass on the la the year 1935.	Absent without pass on the last day of the year 1935.	Number apprehended during the year 1935.	For offences under I. P. O.	For offences under the C. T. Act.	For other offences.
23	24	25	26	27	28	29
190		42	31	4	3	***
		•••	•••			•••
2,007	5	29	98	33	25	3
*** **	• •••				•••	•••
101			•••			
89		4	•••	5	2	••.
220	12	7	•••	4	1	•••
520	6	97	27	36	14	•••
917		12		26	9	1
781	17	56	1	43	4	
629	8	<b>2</b> 6	11	28	6	2
284	• 9	21	•••	12	2	1
1,670	3	10	6	27	6	2
365	6	43	32	17	11	•••
179	1	3	1	15	1	
567	2	37	1	5	1	
445	6	16	9	14	5	1
9	•••	•••			•••	
46			•••	1		•••
8,318	75	403	217	270	90	10

28

\$

BP Bk K 9-7

### STATEMENT

### Statement showing convictions of members

		Offer agai coin	inst	Offer agai prope	nst	cogni	ncea le <b>r</b>	Cognizable offences under other Acts.			
Name o	of Tr	ribe.		Registered.	Unregistered.	Registered.	Unregistered.	Rogistered.	Unregistered.	Registered.	Unregistered.
1	1					4	5	6	7	8	9
Bagdi Bauri Beard Bhampta (Rajp Bhampta (Taki Bhar Bhil Chhapparband Dharaia Haranshikari Hur Futgudi Kaikadi Katu Katbu Katkari Katbu Katkari Lamani Mang-garudi Marwar Baori Mixed gangs Pasi Ramoshi Sansi Tadvi Thakar Vanjari Wachri	ari)				······································	 8 19 10  00  13 48  5 36  29 29 29 29 29 29  7 21 3  3 6 1 1 1 2 1 2 1 2 1 2 1 2 1 2 1 2 1 2 1 2 1 3 1 2 1 3 1 3 1 3 1 3 1 2 1 3 1 3 1 3 1 2 1 3 1 3 1 2 1 3 1 3 1 2 1 3 1 2 1 3 3 1 2 3 3 1 2 3 3 1 2 3 3 1 2 3 3 1 2 3 3 1 2 3 3 1 2 3 3 1 2 3 3 1 2 3 3 1 3 3 1 3 3 1 3 3 1 3 3 1 3 3 1 3 3 1 3 3 1 3 3 1 3 3 1 3 3 1 3 3 1 3 1 3 1 3 1 3 1 3 1 3 1 3 1 3 1 3 1 3 1 3 1 3 1 3 1 3 1 3 1 3 1 1 1 1 1 1 1 1 1 1 1 1 1	$\begin{array}{c} 1\\ 1\\ 70\\ 4\\ 13\\\\ 168\\\\ 131\\ 36\\\\ 131\\ 36\\\\ 131\\ 36\\\\ 131\\ 36\\\\ 131\\ 30\\ 32\\\\ 15\\ 33\\ 49\\ 30\\ 32\\\\ 11\\ 333\\ 18\\ 244\\ 5\\ 5\\ 38\\ 11\\ \end{array}$	 1 4 4  26 1 7 2  6  6  1 1 1 4 8 1  5 2   1 1 2  6  1 1 1 2  6  1 1 1 2  6  1 1 1 2  6  1 1 1 2  6  1 1 1 1 2  6  1 1 1 1 1 1 1 1 1 1 1 1 1	$\begin{array}{c} \cdots \\ & \ddots \\ & 27 \\ 1 \\ & \cdots \\ & 45 \\ 1 \\ 115 \\ & 2 \\ & \cdots \\ & \cdots \\ & 3 \\ & \cdots \\ & \cdots \\ & 3 \\ & 23 \\ & 2 \\ & \cdots \\ & & 3 \\ & 2 \\ & \cdots \\ & & 1 \\ & 3 \\ & 9 \end{array}$	···· ··· ··· ··· ··· ··· ··· ··· ··· ·	 7  11 28 3         
Waghri	•••	Total	: -			<b>1</b> 316	753	78	9 257		70

## II (referred to in paragraph 24).

of the criminal tribes for the year 1935.

Offer und C. F	ler	Offe	ences un	ider the	с. т	Act.	of Columns 9	secti C. 1	eation of on 23, F. Act.	
Registered.	Unregistered.	Section 22 (1).	Section 22 (2).	Section 24.	Total of Col- umns 12 to 14.	Section 21.	General Total of Columns to 16.	Persons liable for enhanced punishment.	Persons actually punished.	Remarks.
10	11	12	13	14	15	16	17	18	19	20
1 2 7 2 2 2 2 2 2 	 12 4 7  27  6 11  3  4 8 2 4  9  10 27  4  9  11  12  12  12  12  12  11  12  12  12  12  12  12  12  11  12  12  12  11  	 6 4 20 8  17  43 31  36  2 2 46 2 46 2 46 2 2 46  2 2 36  5  5	$ \begin{array}{c}                                     $		$\begin{array}{c} \dots \\ 6 \\ 11 \\ 25 \\ 8 \\ 2 \\ 82 \\ 82 \\ 0 \\ 17 \\ 14 \\ 12 \\ 2 \\ 11 \\ 14 \\ 12 \\ 59 \\ 11 \\ 14 \\ 12 \\ 55 \\ 1 \\ 11 \\ 14 \\ 11 \\ 14 \\ 11 \\ 14 \\ 11 \\ 14 \\ 11 \\ 1$	1       	$\begin{array}{c} 1 \\ 10 \\ 138 \\ 64 \\ 44 \\ 2 \\ 382 \\ 149 \\ \\ 22 \\ 149 \\ \\ 22 \\ 149 \\ \\ 22 \\ 100 \\ 62 \\ 100 \\ 111 \\ 129 \\ \\ 2 \\ 14 \\ 83 \\ 83 \\ 84 \\ 14 \\ 10 \\ 36 \\ 2 \\ 195 \\ \end{array}$	···· ··· ··· ··· ··· ··· ··· ··	···· ··· ··· ··· ··· ··· ··· ··	
33	102	266	220	8	494	13	2,125	32	17	<u> </u>

### STATEMENT

Newsort Distance		Offences against coinage.		Offences against property.		Oth cognia offences I.F	able	Cognizable offences under other Acts.		
Name of District.		Registered.	Unregistered.	Registered.	Unregistered.	Registered.	Unregistered.	Registered.	Unregistered.	
1		2	3	4	5	G	7	8	9	
Ahmedabad		•••	2	7	15	1			1	
Broach		•••		1					•••	
Kaira	•••		1	14	140	9	123		28	
Surat		••••					2		•••	
Panch Mahals		•••							•••	
Thana		•••		5	14				• • •	
Bombay Suburban Dist	trict.	•••		•••	2				•••	
Ahmednagar		•••		20	42	3			•••	
East Khandesh				14	69	1	2	2	5	
West Khandesh				52	60	24	39		5	
Nasik		•••		12	* 81		22		15	
Poona		•••		11	83	1		1	•••	
Satara	•••	÷		41	65	14	25	1	•••	
Sholapur		•••		69	49	6	3		8	
Belgaum				18	30	1	21		4	
Bijapur		•••		26	36	14	13	1	•••	
Dharwar				23	96	4	8	1	4	
Kanara				1			•••		••••	
Kolaba		• ••							•••	
B. B. & C. I. Rly.				2	1				•••	
Tota	al	•••	3	316	753	78	257	6	70	

## Statement showing convictions of members

#### 55

## II-A (referred to in paragraph 24).

### of the criminal tribes for the year 1935.

	nces de <b>r</b> ?. C.	Offe	nces ur	der the		Act.	f Columns 2	Sect	cation of ion 23, F. Act.	
Registered.	Unregistered.	Section 22 (1).	Section 22 (2).	Section 24.	Total of Col- umns 12 to 14.	Section 21.	General Total of Columns 2 to 16.	Persons liable for enhanced punishment.	Persons actual- ly punished.	Remarks.
10	11	12	13	14	15	16	17	18	19	20
		25	•••	•••	25	3	54	•••		
•••		•••					1		ļ	
1	6	47	42	i	89	3	414	6	1	
							2			
•••	· • • •	•••	•••	•••						
•••		8	1		9		28	•••	·	
		1	15	· 1	17	•••	19		••• -	
4	4	14	13	1	28		101	4	4	
1	15	10	45	. 3	58	5	172	1	1	
1	6	14	13		27		233	3	3	
	10	1	26		27		167	2	2	
6	2	10	1		11		65	•••	•••	
17	18	4	18		22	2	205	12	5	
•••	19	84	19	3	106		260	1	1	
2	3	16	8		24		103		•••	
1	8	10	6	•••	16		115	•••		
	11	22	11	•••	<b>3</b> 3		180	3		
	•••	•••					1	•••		
		•••	2		2		2			
			•••			·	3		•••	
33	102	266	220	8	494	13	2,125	32	17	

31

## STATEMENT A-PART I.

-----

## STATEMENT A-

Serial No.	Law.		Offence.	Number pending from previous year.	Number reported in the year.	Number in which investigation was relused.	Number remaining for investi- gation. (Cols. 4+5 –6).	Number proved or declared to be false.
1	8		3	4	5	6	7	8
''	Sections of Ind Penal Code							
1	115, 117, 118, 119		Abetment of cognizable					
	120-B (1)	]	offence. Cognizable Criminal con- spiracy.	•••				
•			gainst the State, Public Safety and Justice.				1	
3	131 to 136, 129	•••	Offences relating to the Army and Navy.				***	•••
3	231 to 254		Offences relating to Coin	23	- 29		51	
4 5	255 to 263A 467 and 471		Offences relating to Stamps. Offences relating to Govern-	1	8	 	8	•••
6	489A to 489D		ment Promissory Notes. Offences relating to Currency		3		3	
7 8	212, 216, 218A 213, 215, 224,	 225,	Notes and Bank Notes. Harbouring an offender Other offences against public	1 15	4 68		5 83	··· 1
9	225B & 226. 143 to 153, 157	, 158,	justice. Rioting, or unlawful assem-	146	313	2	457	16
10	159. 140, 170, 171		bly. Personating public servant or soldier.	2	16		18	2
l		•	Total	187	441	2	626	19
C	LASS 11.—Seriou	8 Off	ences against the Person.					
11	302, 303		Merder	127	371		408	3
12 13	307 304, 308		Attempts at murder Culpable homicids	10 57	25 120		35 177	1
14	376		Rape by a person other than the husband.	25	73		- 58	8
15 16	377 317, 318	•	Unnatural offence Exposure of infants or con- cealment of birth.	1 21	19 107	··· 1	$\frac{20}{127}$	
17	305, 306, 309		Attempt at, and abetment of, suicide.	24	219		273	
18	325, 326, 329, 331 335.	. 333,	Grievous hurt	223	754		977	5
19 .	<b>3</b> 2ð	•••	Administering stupelying drugs to cause hurt.	9	43		52	4
20 21	324, 327, 330 363 to 369 & 371 373.	, 372,	Hurt	158 39	837 166	4 3	991 203	84 9
22	346 to 348	•••	Wrongful confinement and restraint in secret or for the purpose of extortion.	4	8		12	1
22A	832, 353	•••	Hurt and assault to deter a	59	165		234	5
23	354, 356, 357	•••	public servant from duty. Criminal force to public servant or woman, or an attempt to commit theft or	49	169	8	215	11,
24	304A, 338	***	wrongfully confine. Rash or negligent act caus- ing death or grievous hurt.	83	233		316	1
1								

Return of Cognizable Crime for the year 1935 for the

## PART I.

f law ogni-	of		True	Cases.		.89	end-	CABOR			Rema	rks.	
Number due to mistake of law or fact or declared non-cogni- sable.	e Number pending at end year.	Π Convicted.	🐱 Discharged or acquitted.	m Not detected or appre- m hended.	H Total true cases (Cols. 6+ 11+13+13).	t Total Magistrates' true cases.	91 Total Magistrates' cases end- 91 ing in conviction.	H Grand total of true (Cols.14+15).	S Death, Escape, Lunacy, Dormant, Struck off, etc.	G Transforred.	S Compounded.	Ş Withdrawn.	<ul> <li>Nоц-cognizable,</li> </ul>
<u> </u>			1		1		1	 	<u> </u>	1	1		
 		•••		 		*** ***		•••		•••		•••	
7	 19 4	 23 	 3 	 1 4	 32 4 1	1 2 	1	1 34 4 3				 2 	
- 1	1			1	1	•••		1				1	
2 3	2 17	1 53	 	8	1 · 61	 12		1 73	·" <sub>1</sub>			1	
173	141	103	16	7	128	146	32	274		1	10	11	91
3	3	9	1		10	4	. 4	14					1
	180	195	20	21	238	167	45	405	1	1	10	15	92
54 10 26 38	173 10 50 24	114 6 83 19	61 4 9 6	92 4 7 3	267 14 99 28	5  5 3	•••• •••	272 14 104 31	2  1 		   1	9 1 9 5	3 2 13 • 6
7 22	4 14	7 51	1 2	1 38	9 92	2 6		11 98				··· <sub>1</sub>	•••
49	28	185	3	5	193	26	22	219	3			3	•••
337	230	<b>3</b> 21	53	28	402	188	66	590	2	1	229	6	57
16	7	8	1	16	25	53	13	78		••••		1	1
432 66	19S 45	253 44	36 10	46 23	339 80	_161 52	26 5	500 132	1 	1 5	283 	4 5	85 9
2	8	•••	1		1	21	5	83				1	
49	51	98	13	8	119	36	15	155	•••		1	6	22
42	44	95	13	9	120	125	33	215		1		2	13
76	72	142	15	10	167	39	18	206			11	6	6
1,226	958	1,426	228	290	1,955	722	205	2,677	9	8	525	45	917 /

Bombay Presidency proper	(including Railways).
--------------------------	-----------------------

AP Bk K 9-8

### STATEMENT A-

	Law.	Offence.	Number pending from previoue year.	Number reported in the year.	Number in which investigation was refused.	Number remaining for investi- gation. (Cols. 4+5-6).	Number proved or declared to
Serial No.	2.2011	010100	umber pendi year.	unber repor	tmber in wh vas refused.	umber remai gation. (Col	mber prove
ທັ 1	2	8	4	<u>я</u> 5	<b>z</b> 6	ž T	
	1				0		1
	CLASS III.—Serious Property, or a	Offences against Person and against Property only.					
25	403.	Dacoity and preparation and assembly for dacoity.	67	150	8	915	
26	<b>3</b> 92, 393, 394, 397, 398.	Robbery	· 102	504	5	601	
27	270, 291, 282, 430 to 433, 435 to 440.	Berious mischief and cog- nate offences.	68	320	7	381	
98	428, 429	Mischief by killing, polson- ing, or maining any animal.	23	109	1	130	
29	449 to 452, 454, 455, 457 to 460.	house-breaking with intent to commit an offence, or having made Preparation for hurt and house-trespase with a view to commit an offence, or having made	804	4,867	13	5,658	
30	811, 400, 401	preparation for hurt. Belonging to gangs of thugs, dacoits, robbers and thieves.	8		· • • •	8	
		Total	1,065	5,950	28	6,937	
	CLASS IV Minor (	Offences against the Person.					-
31	) 841 to 344	Wrongful restraint and con-	42	180	13	209	
82	336, 337	finement. Rash act causing hurt or en- dangering life.	47	246	1	292 •	
		Total		426	14	501	
	CLASS VMinor	Offences against Property.					
•-	1	of cattle	108	569	14	663	
83	379 to 382	Theft (ordinary	846	6,347	936	6,257	
24	405 to 409	Criminal breach of trust	141	469	13	617	
35	411 to 414	Receiving stolen property	81	311	1	391	
26	419, 420	Cheating	115	390	9	496	
37	447, 448, 453 and 456.	Criminal or house-treepass and lurking house-trespass or house-breaking.	74	330	36	368	
38	461, 462	Breaking closed receptacle.	4	10	1	13	
		Total	1,869	8,446	1,010	8,805	
		Total of Classes I to $\nabla$	8,599	18,603	1,065	21,136	

### PART I-continued.

law gui-	/ear.		Tru	e Cases.		es.	ding	CBBBB		R	omark	(8.	
Number due to mistake of law o or fact or declared non-cogni- zable.	5 Number pending at end of year.	11 Convicted.	🖬 Discharged or acquittad.	m Not detected or appre- m hended.	Total true cases (Cols. 6+ 11+12+13).	5 Total Magistrates' true cases.	er Total Mugistrates' cases ending in conviction.	L Grand total of true (Cols. 14+16).	Death, Escape, Lunacy, Dormant, Struck off, etc.	S Transferred.	S. Compounded.	g. Withdrawn.	<ol> <li>Non-cognizable.</li> </ol>
						-			· · ·			<b> </b>	
17 101 73	49 125 60	32 132 34	14 20 20	88 165 177	135 322 238	23 46 33	 14 5	159 368 271	4 	 3 	 	9  3	3 37 12
44	19	28	9	26	64	29	10	93				2	7
359	644	1,184	128	3,159	4,484	303	77	4,787	2	3	80	22	53
	\$84	1	•••	1	2	1	•••	3					
594	897	1,411	191	3,616	5,246	435	106	5,681	6	6	80	36	112
103 69 	39 48 	46 163 208	9 3 12	3 6 9	71 172 	309 31 400	83 20 103	440 203 643	 		51 26 	3 3 6	12 3  15
102 684 96	99 683 104	301 2,823 256	95 153 24	114 1,709 92	454 5,621 415	266 551 373	134 277	720 6,172 788	 3 2	1 13		5 23 7	7 56 4
90 34	37	2:0	24 13	5	310	66	111 46	376		5 9		4	4 6
110	120	203	8	52	272	459	61	711		2	42	8	5
155	73	99	6	28	169	1,919	350	2,088	1		77	6	21
2	2	2	2	5	10	5		15					•••
1,183	1,118	4,005	231	2,005	7,251	3,619		10,870	6	30	120	53	99
3,364	3,240	7,245	682	5,941	14,933	5,343	1,438	20,276	22	45	812	155	535

Serial No.	Law.	Offence.	Number pending from previous year.	Number reported in the year.	Number in which investigation was refused.	Numher remaining for investi- gation. (Cols. 4 + 5 - 6).	Number proved or declared to be false.
1	2	3	4	5	6	7	8
	CLASS VL-Other Of	ences not specified above.					
39	295 to 297	Offences against religion	4	- 28	1	31	1
40	269, 277, 279, 280, 283, 285, 286, 269, 291 to 294, Sec. 34 of Act V of 1861 and nui- sances punishable under local lawa,	Public nuisances	30	215	4	241	
40	285, 286, 289, 291 to 294, Sec. 34 of Act V of 1861 and nui-	Public nuisances Offences under special and local laws declared to be cognizable.	30 600	215 6,541	4	241 7,141	
	285, 286, 289, 291 to 294, Sec. 34 of Act V of 1861 and nui- sances punishable under local laws.	Offences under special and local laws declared to be					
41	285, 286, 289, 291 to 294, Sec. 34 of Act V of 1861 and nui- sances punishable under local laws.	Offences under special and local laws declared to be cognizable. Offences under the Criminal Tribes Act, 1911 (III of	600	6,541	•••	7,141	

\* Explanation of difference between column 4 of this statement and column 10 of Statement Column 10 of Statement A. Part I, for 1934 :- 4.091 cases.

Northern Range ... +138 undetected cases of previous years retaken for investigation. Southern Range ... +162 To

vi

.

#### STATEMENT A-

f law ogni-	0 9		True	Cases.		808.	end-	Cases		R	emark	.s.	
Number due to mistake of law or fuct or declared non-cogni- zable.	c Number pending at end year.	H Convicted.	5 Discharged or acquitted.	t. Not detected or appre- bended.		true cases.	H Total Magistrates' cases o jng in conviction.	Grand total of true (Cols. 14+15).	Dormant, Struck off. etc.	S Transferred.	S Compounded.	g Withdrawn.	<ol> <li>Non-cognizable.</li> </ol>
	1		}	<u> </u>							<u> </u>		
11 31	7 33	6 157	2 3	4 17	13 181	7 270	 210	20 451	 		 3	1	1 5
107	508	6,327	108	85	6,520	5,887	5,391	12,407	1	3		54	13
28	96	573	5	128	706	260	232	966			2	19	•••
177	644	7,063	118	234	7,420	6,424	5,863	13,844	1	3	5	75	18
3,541	3,884	14,308	800	6,175	22,353	11,767	7,301	34,120	23	48	817	230	553

PART I-concluded.

A, Part I, for 1934:-

è

J. C. WILSON, for Inspector-General of Police.

### STATEMENT A-

t Serial No.	Law.	Offence. 3	<ul> <li>Persons in custody pending trial or investigation or on bail, un ler Sec- tion 170, Crininal Procedure Code, at beginning of year as concerned in cases reported to, or in cases taken up by the Police.</li> </ul>	e. Arrested by the Police during the year.	Released under Section 169, Criminal Procedure Code.	Released by Magistrates' order •• before trial.	& Number of persons tried.	6 Number convicted.
1	Sections of Indian Penal Code. 115, 117, 118, 119.	Abetment of cognizable offence		3			6	3
1	120-B (1)	Cognizable criminal conspiracy	-					***
	CLABS I.—Offence Tranquillity	s against the State. Public , Safety and Justice.						:
2	131 to 136, 138	Offences relating to the Army and Navy						•••
3	231 to 254	Offences relating to Coin.	31	39	3		56	36
4	255 to 263A	Offences relating to Stamps		4				•••
B	467 and 471	Offences relating to Gov- ernment Promissory Notes Offences relating to Cur-	1	•••			1	1
6	489A to 489D	rency Notes and Bank Notes	<sub>1</sub>	2 5			1	
7	212, 216, 216A 213, 215, 224, 225,	Other offences against	•					
8 9	225-B and 226. 143 to 153, 157,	public justice	11	105			92	86
9 10	158, 159. 140, 170, 171	assembly Personating public ser-	894	1,361	63		1,398	682
10	140, 110, 111	vant or soldier	1	91	4			10
		Total	943	1,540	69	<u> </u>	1,568	819
	CLASS IISe	rious Offences against he Person.						
11	302, 303	Murder	187	560	16	1	<b>3</b> 85	151
12	307	Attempts at murder	9	20	3		18	11
13	304, 308	Culpable homicide	93	261	8	1	239	143
14	375	Rape by a person other than the husband	20	44	8		47	19
15	377	Unnatural offence	8	14	5		10	17
16	317, 318	Exposure of infants or concealment of birth	22	67	9		80	62
7	305, 306, 309	Attempt at, and abet- ment of, suicide	26	218	6	l	208	188
18	325, 326, 329, 331, 333, 336.	Grievous hurt	839	1,294	23		1,148	516
19	328	Administering stupefy- ing drugs to cause hurt.	6	22	3		16	7

Return of Cognizable Crime for the year 1935 for the Bombay

. •

## PART II.

ged.	rrest at	brial or t and of	Person Magist	S CONCE: FRATES'	CASES.		Romarks.							
Number acquitted or discharged.	Number of persons evading arrest at close of year.	Number in custody pending trial or investigation or on bail at end of year.	Number arrested.	Number oonvleted.	Number acquitted or dis- charged.	Died. Escaped. Lunatics. Dormant, Struck off. etc.	Transforred.	Non-cognizable.	Compounded.	Withdrawn.	Approved.	Pardoned.		
10	11	12	13	14	15	(a)	(b)	(c)	(d)	(e)	Ø	( <i>g</i> )		
3	1	. 1									•••			
					.,,						·			
<sup></sup> 20	•••		<i></i> 3	··· 2	··· 1					3				
	•••	4												
			5	•••		•••								
1 2	 	1 3		 	 	 	 	 	 	1	 	***		
6		23	48	- 21	20	2				1				
716	1	694	1,038	180	717	7		93	45	87				
1	•••	3	8	6	2			4	·					
749	2	740	1,102	209	740	9		97	45	92				
234	•••	335	. 9		5	6		4		3				
7		8							•••	1				
96	1	98	11		1	8		12		7				
23 3		21 1	· 7 3	‴ 1	1	••• •••	 			<sup>8</sup>	 			
18	1	7	8	4	2					8				
90 632	··· 3	24 431	28 433	23 101	5 271	6 3			 395	3 11				
9		8	49	5	43			1		9		····		

# Presidency proper (including Railways).

### STATEMENT A-

Serial No.	Law. 2	Offence. 3	Tersons in custody pending trial or investigation or on ball, under Sec- tion 170, Criminal Procedure Ocde- se Destinaing of year as concerned in cases reported to, or in cases taken up by the Police.	c Arrested by the Police during the year.	Beleased under Section 169, Criminal Procedure Code.	- Released by Magistrates' order before trial.	😁 Number of persons tried.	🐱 Numbor convicted.
	· · · · · ·							
		ous Offences against the son—contd.						
20	324, 327, 330	Hart	238	1,113	35		918	358
31	363 to 969 and 371, 372, 373.	Kidnapping or abduction. selling, etc., for prosti- tution and dealing in						
22	346 to 348	slaves Wrongful confinement and restraint in secret or for the purpose of	86	173	37		139	69
22A	332, 853	extortion Hurt and assault to deter a public servant from	7	18	1		10	3
23	353, 354, 356, 357	duty Criminal force to public servant or woman, or an attempt to commit theft or wrongfully	106 57	297	19	•••	271 163	157 123
24	304A, 338	confine Rash or negligent act causing death or griev- ous hurt	79	237			216	125
		Total	1,273	4,493		- 2	3,873	1,959
	Person and	erious Offences against Property, or against roperty only.						
25	<b>3</b> 95, 396, 397, 398, 399, 402.	Dacoity and preparation and assembly for						
26	392. 393, 394, 397, 393.	dacoity Robbery	971 123	367 456	38 37	3 3	450 373	188 244
27	270, 281, 282, 430 to 433, 435 to 440.	Serious mischief and cognate offences	20	125	10		99	44
. 28	428, 429	Mischief by killing, poi- soning, or maining any		85		1	54	39
29	449 to 452, 454, 455, 457 to 460.	animal Lurking house-trespass or house-breaking with intent to commit an offence, or baving made preparation for hurt	11	83	4	1	24	
30	311, 400, 401	and house-trespass with a view to commit an offence, or having made preparation for hurt Belonging to gangs of thugs, dacoits, robbers	734	2,688	118	2	2,657	1,793
		and thieves	33	4	4		33	23
		Total	1,203	3,725	211	9	3,665	2,330

.

### PART II-continued.

jeđ.	rrest at	trial or end of	PERSON	CONCE	RNED IN DASES.			]	Remarks	l.		
5 Number acquitted or discharged.	L Number of persons evading arrest at close of year.	Number in custody pending trial investigation or on bail at end year.	u Number arrested.	扰 Number convicted.	t Number acquitted or dis-	Died, Escaped, Lunatics, Dormant, Struck off, etc.	(q) Transferred.	3 Non-cognizable.	d. Compounded.	S Withdrawn.	S Approved.	G Pardoned.
			<u> </u>				<u> </u>					
560	6	339	414	50	299	2		47	394	6		
70	3	91	145	12	115	1	1			9	•••	
7	444	14	49	8	35	•••		•••		4		•••
114	•••	96	10	5	4	***	•••	18	3	11	•••	***
45		37	260	69	149			5		2		•••
71		81	41	20	19			7	13	6	•••	•••
1,914	14	1,591	1,467	298	949	· 20	1	122	805	75	:	
262 128	··· 2	147 146	167 126	<sub>22</sub>	92 82	<sup></sup> 1		ïı	6		3 1	•••
55	2	43	64	5	57			3		3		***
15	1	35	64	9	39	•••		2		9		••••
864	11	608	758	· 112	546	11		26	164	41		
11			1		1							
1,335	16	979	1,180	148	817	12	9	42	170	123	6	

xi

.

-

### STATEMENT A-

Berial No.	Law.		Off	ëence.	Persons in custody pending trial or investisation or on ball under Sec- tion 1%. Criminal Procedure Coda at betinning of year as concerned in eases trouted to, or in cases laken up by the Police.	Arrested by the Police during the year.	Released under Section 169, Criminal Proceedure Code.	Released by Magistrates' order before trial.	Number of persons tried.	Number convicted.
. 1	2			8	4	5	6	7	8	9
	CLASS I		linor Offenci he Person,	es against						
31	341 to 344	•••	Wrongful confineme	restraint and ent	1. 54	265	4	••••	350	י
32	336, 337	•••	Rash act c endanger	ausing hurt o ing life	. 85	269	1		253	18
				Total	. 89	534	5		502	21
28	OLASS V	.—М	inor Offence Property. Theft	e against { Of cattle { Ordinary	. 101	613 4,696	17	1	55 <b>3</b> 4,628	4: 3,7:
34	406 to 409		Criminal h	reach of trust		879	11	-	380	5, 11 S
٤ō	411 to 414		Receiving perty	stolen pro		514	13		539	4
36	419, 420	•••	Cheating		. 127	396	9		378	2
37	447, 448, 453 456.	and	Criminal pass and trespass breaking	or house-tres lurking house or house	-	408	1		300	•
38	461, 469	•••	Breaking c cle	losed recepta	32	18			38	
				Total	. 1,303	7,023	159	9	6,906	5,3

### PART II-continued.

eđ.	rest at	rial or end of	Persons Magis	S CONCE TRATES'	RNED IN CASES,			Remarks.							
5 Number acquitted or discharged.	H Number of persons evading arrest at close of year.	Number in custody pending trial or investigation or on bail at end of year.	t Number arrested.	k Number convicted.	er Number acquitted or dis-	Died, Escaped, Lunatics, Dormant, Struck off, etc.	S Transforrød.	S Non-cognizable.	e. Compounded.	S Withdrawn.	S Approved.	S Pardoned.			
		<u> </u>		 	·						 	<u> </u>			
						·					- <b>)</b>				
157	I	65	916	125	735				. 102	7					
101	•••		510	125	103			***	102		•••	•••			
72		49	55	28	22			2	36	3					
229		114	971	153	760	· <b></b>		2	138	10					
127	5	131	435	178	226	3		9		15					
872	19	670	1,269	476	654	5	3	13	4	34		••••			
65	10	92	504	120	306	6	1	2	•••	9					
103	1	53	88	63	22	4	5	5		5					
180	7	130	733	86	565	•••		5	55	8					
224		115	4,947	755	3,756			2	150	10					
35		12	33		.31				·	-		•••			
1,556	42	1,203	8,009	1,680	5,560	18	9	36	209	81		•••			
5,783	74	4,627	19,729	2,488	8,826	59	19		1,367		6				

STATEMENT	A
-----------	---

Serial No.	Law.	Обелсе.	Persons in oustody pending trial or investigation or on ball, under Soc- tion 170. Urininal Procedure Code, at Deginning of year as concerned in cases reported to. or in cases taken up by the Police.	Arrested by the Police during the year.	Released under Section 169, Criminal Procedure Code.	Released by Magistrates' order before trial.	Number of persons tried.	Number çonvicted.
1	2.	3	4	5	6	7	8	8
	CLA89 VI spec	-Other Offences not sified above.						
39	295 to 297	Offences against religion.	1	35	1		22	13
40	269, 277, 279, 290, 283, 285, 286, 286, 289, 291 to 294, Sec. 34 of Act V of 1861 and nuisances pu- nishable under local laws.	Public nuisances	30	190	1		176	164
41		Offences under special and local laws declared to be cognizable	759	7,769	33		7,948	7,640
42		Offences under the Cri- minal Tribes Act, 1911 (III of 1911)	62	<b>6</b> 2 <b>7</b>	•••		609	588
		Total	892	8,611	85		8,755	8,399
		Grand Total	•5,692	25,925	628	13	25,269	19,130

.

• Explanation of difference between column 4 of this statement and column 13 of Statement Column 12 of Statement A, Part II, for 1934 :--5,637 persons.

		-1 Erroneously added in 1934.		
Northern Range	+ 53 persons { + +	<ol> <li>Erroneously omitted in 1934.</li> <li>Concerned in undetected cases years retaken for investigation.</li> </ol>	of	previous
Southern Range	+ 2 persons -D	ifference not explained.		

i.e., 5,692 persons,

ged.	rrest at	trial or end of	Persons Magist	CONCER BATES'				Re	marks			
Number acquitted or discharged.	Number of persons evading arrest at close of year.	Number in custody pending investigation or on bail at year.	Number arrested.	Number convicted.	Number acquitted or dis- charged.	Died, Escaped, Lunatica, Dormant, Struck off, etc.	Transferred.	Non-cognizable.	Compounded.	Witzdrawn.	Approved.	Pardoned.
10	11	12	13	14	15	(a)	(b)	(c)	(d)	(e)	(J)	(g)
9 12		12 29	27 80	 23	<b>21</b> 57	1		 3	4	1 1		•••
308	2	568	6,767	6,054	642	5	3	1		57		
27	10	75	260	238	13	5			***	21		
356	13	684	7,134	6,315	733	12	3	4	4	80		
6,139	87	5,311	19,863	8,803	9,559	71	22	303	1,371	461	6	

### PART II-concluded.

A, Part II, for 1934 :--

J. C. WILSON, for Inspector-General of Police.

## STATEMENT B-

Serial No.	Law.	Offence.	Number pending at begin- ning of year.	Cases reported in the year.	Total for disposal (Columns 4 and 5).	Number dismissed without trial.
1	2	3	4	6	6	7
	Sect	ions of I. P. Cods.				
[	115	Abetment of non-cogni- zable offence not commit- ted, etc.				
1-	117	Abetting commission of non-cognizable offence by public, etc.				•••••
l	118, 119	Concealing design to commit non-cognizable offence.			•••••	
	120-B (1) and 120-B (2).	Non-cognizable criminal conspiracy.			•••••	•••••
		Total			•••••	
	CLASS I.—O Publio I	Fences against the State, Franquillity, etc., etc.				
2	121 to 130, 505 .	Offences against the State.		1	1	
. 8	137	Harbouring deserters by Master of ship.		••••	•••••	
4	172 to 190, 201 to 204, 214, 225A, 227 to 239.	Offences against public justice.	53	845	897	7
5	161 to 169, 217 to 223.	Offences by public ser- vants.	8	19	21	•••••
6	193 to 200, 205 to 211, 421 to 424.	plaints and claims, and fraudulent deeds, and dis-	71	188	359	10
7	465 to 477	position of property. Forgery or fraudulently using forged documents not being Government Promissory Notes and	18	46	64	2
8	264 to 267	falsifying accounts. Offences relating to weights and measures.	8	33	41	
9	482 to 489	Making or using false trade marks.	1	7	8	
10	149, 159A to 156, 160,	Rioting, unlawful assem- bly, affray.	55 	796	851	
	•	Total	207	1,935	2,142	91

## Return of Non-Cognizable Crime for the year 1935 for the

## PART I.

## Bombay Presidency Proper (including Railways).

Cases in which accused died, escaped	conclus	of cases to a ion and ng in					
or became insane during trial or in which charges were abandon- ed, com- pounded or with- drawn (Sections 247, 248, 259, 333, 345 and 494, C. P. C.).	Discharge or acquittal.	Con- viction.	Number pending at close of year.	Number declared by the Court never to . have occurred or to be mistakes of law or fact.	Number in which the Court held that a cogniz- able offence was com- mitted.	Cases reversed on appeal or on revision.	Remarks,
8	9	10	11	12	13	14	15
						•••••	
*****			•••••				
	••••••				•		
<u> </u>					·		
	war	1				•••••	
•••••			·····	•••••			
298	168	285	139		¥)		
	6	13	2		4 <b></b>		۰
21	58	112	58				
51							
16	17	. 18	11	•••••		•••••	
	10	30	1		••••••		
******	3	2	. 3				
11	82	715	41		••••••	••••••	
346	344	1,176	255			*****	

xviii

•

#### STATEMENT B-

			Number			
	Law.	Offence.	pending at begin- ping of year.	Cases reported in the year.	Total for disposal (Columns 4 and 5).	Number dismisse without trial.
Serial No.				4 4 4 4 4 4 4 4 4 4 4 4 4 4 4 4 4 4 4		
1	9	3	4	. 5	6	7
	CLABS II	-Serious Offences against the Person.	·		,	:
11	312 to 316	Causing miscarriage		2	8	1
13	370	Buying or disposing of slaves.	•••••			
12 <b>a</b>	876					•••••
		Total		2	2	1
	CLASS III.	-Serious Offences against Property.				:
13	384 to 389	Extortion	9	54	63	17
		Total	9	54	63	17
	CLASS IV.	-Minor Offences against the Person.				
14	345	Wrongful confinement	••••	6	6	
15	352, 355, 358	Criminal force	164	1,761	1,945	264
16	334	Hurt on grave or sudden provocation.	******	<i>.</i>	•••••	
17	323	Voluntarily causing burt	1,033	10,958	11,991	1,141
18	374	Compulsory labour		1	1	
		* Total	1,197	12,746	13,943	1,405
	CLASS V.	-Minor Offences against Property.				
19	417, 418	Cheating	33	197	239	45
20	403 to 405	Criminal misappropria- tion of property.	47	283	335	58
21	426, 427, 434	Mischief (simple)		2,019	2,340	283
	A	Total	800	<u> </u>	2,804	386
	CLASS VI	Other Offences not specified above.				
22	295-A, 298	Offences against religion		8	8	
93	490 to 492	Criminal breach of con- tract of service.		3	9	
24	493 to 498	Offences relating to mar- riage.	145	1,029	1,173	165
25	500 to 502	Defamation	57	252	309	37

•

;

٠

## PART I-continued.

Cases in which accused died, escaped	Number tried conclus endir	to a ion and					
or became insane during trial or in which charges were abandon- ed, com- pounded or with- drawn (Sections 247, 248, 259, 333, 345 and 494, C. P. C.).	Discharge or acquittal.		Number pending at close of year.	Number declared by the Court never to have occurred or to be mistakes of law or fact.	Number in which the Court held that a cogniz- able offence was com- mitted.	Cases reversed on appeal or on revision.	Remarks.
8	9	10	11	12	13	14	15
•••••		*****	1				
						•••••• • •	
			·····				
			1				· ·
	34	1	11				
<u></u>	34 '	1	11				
			·				
1	3	1	1				
672	695	172	142	2	1	*****	
******				<i></i>			
4,895	3,659	1,185	1,110	13	34		
, 1			•••••				
5,570	4,357	1,358	1,253	15	35		
				·			
47	87	13	37				
84	133	28	32		•••••		
						<b>.</b>	
944	679 899	<u> </u>	157 		1		
			220		1	1	
1	5		2			·····	
1		······ ·	. 3				
391	363	72	182				
57	106	34	75		*****		
D	k K 9-10	]	Į	·	l		<u> </u>

#### STATEMENT B-

			i			
	Law.	ΟίΓεαςε.	Number pending at begin- ning of year.	Cases reported in the year.	Total for disposal (Columns 4 and 5).	Number dismissed without trial.
H Serial No.	S	3	4	5	6	7
		Other Offences not specified above—contd.				1
26		Intímidation, insult and annoyance.	336	3,570	4,206	657
27	271 to 276, 278. 284, 287, 288. 290.	Public and local nuisan-	28	660	658	
28	294A	Keeping a lottery office	1	7	8	
29	Cases under Chapter VIII (a), C. P. C.		53	675	728	209
30	Cases under Chapter X. C. P. C.	Public nuisances	11	28	39	3
31	1	Disputes as to immove- able property.	30	115	154	13
32	1	Maintenance of wives and children.	60	469	528	36
1	P. C.	Total	729	7,115	7,814	1,120
	Offences und Laws not cog	er other Special or Local nizable by the Police.	3,011	81,608	84,619	221
		Total	3,011	61,608	84,619	2:21
	1	Grand Total	*5,453	105,964	111,417	3,171

• Explanation of difference between column 11 of Statement B, Part I, for

do.

,

Column 11 of Statement B, Part I, for 1934 ... 5,913 cases. ... -449 cases-difference not explained. Northern Range Southern Range ... -18 Do. Total ... -460 cases, i.e. 5,453 cases.

,

xх

,

## PART I-concluded.

							•
Cases in which accused died, escaped	Number tried conclus endir	to a ion and					
or became insane during trial or in which charges were abandon- ed. com- pounded or with- drawn (Sections 247, 248, 259, 333, 345 and 494, C. P. C.).	Discharge or acquittal.	Cou- viction.	Number pending at close of year.	Number declared by the Court never to have occurred or to be mistakes of law or fact.	Number in which the Court held that a cogniz- able offence was com- mitted.	Cases reversed on appeal or on revision.	Remarks.
8	9	10	11	12	13	14	15
1,514	1,831	346	358	2	9	7	
22	52	605	9	•••••	······ *	•••••	
	1	6	1			•••••	
88	74	281	76				
4	1	9	22	•••••			
22	41	51	27				
123	174	104	91			•••••	
2,223	2,148	1,508	845	2	9	7	
5,037	3,304	73,209	2,848	. 1	5		
5,037	3,304	73,209	2,848	1	5		
14,251	11,086	77,470	5,439	18	50	8	

1934, and column 4 of this statement :-

J. C. WILSON, for Inspector-General of Police.

## STATEMENT B-

	neuum	of Non-Cognizable Crime for		1 1930	<i>j</i> 0r
			in cases pend- of the year, or against lissued.	PERS AGAIN WHO PROCH ISSUI	18T M 188
Serial No.	Law.	Offence.	Persons concerned in cases pend- ing at beginning of the year viz., under trial or against whom process had issued.	On complaint.	On Markistrate's own motion or informa- tion from the Police.
1	2	3	4	5	6
	S	ections of I. P. Code.			
ſ	115	Abetment of non-cognizable offence not committed, etc.			
1-	117	Abetting commission of non-cog- nizable offence by public, etc.	•••••	•••	•••
	118, 119	Concealing design to commit non- cognizable offence.		•••	
	120-B (1) and 120-B (2).	Non-cognizable criminal conspiracy			
		Total	•••••	•••	
		ences against the State, Public ranguillity, etc., etc.			
2 3	121 to 130, 505 137	Offences against the State Harbouring deserters by Master of ship.		3	1 
4	172 to 190, 201 to 204, 214, 225A, 227 to 229.		57	967	49
δ	161 to 169, 217 to 223	Offences by public servants	3	24	5
6	193 to 200, 205 to 211, 421 to 424.	False evidence, false complaints and claims and fraudulent deeds and disposition of property.	98	191	19
7	465 to 477∆	Forgery or fraudulently using forged documents not being Government Promissory Notes and falsifying	41	44	
8	264 to 267	accounts. Offences relating to weights and measures.		37	8
9	482 to 489	Making or using false trade-marks	8 196	47 2,151	10 383
10	149, 153A to 156, 160	Rioting, unlawful assembly, affray	<u> </u>		
		Total	406	3,464	467
	CLASS IISer	ious Offences against the Person.			
11 12	370	Causing miscarriage Buying or disposing of slaves	****** *****	1 	••••   •••
12 <b>A</b>	876	Rape by the husband Total		1	
10		rious Offences against Property.	21	158	
13	002 00 000 mm	•	21	158	
		Total			
	l				

## Return of Non-Cognizable Crime for the year 1935 for

బ	20			E	22			1			8							4	Persons not arrested because absconded, or evaded or f to comply with sum during the year, and Per against whom processes outstanding at end of the y	ailed nons	he	PART .
177	177			4,326	2,728	8	53	84	301	32	1,064	:	 :	:	:		:		outstanding at end of the y Persons who appeared befor Courts.		ıbay	H.
32	32	:	1111	154	123	:	:		11	:	115	::	 :	:	;	:	:		Persons discharged after ap ance without trial.	pear-	Presidency Proper	
106	106	:	111	743	372	5	<u>ہ</u>	35	94	14	210	::	   :	:	:	:	:	10	Acquitted or discharged.	PER TR	ency	
*	1 <b>4</b> ~	:	1:::	2,802	2,156	41	43	12	121	15	411	:	:	i	:	;	i	Ħ	Convicted.	PERSONS TRIED	Pro	
2.53	2-53	:		71-27	85-08	71-92	95-55	27-27	59-60	51.72	40-49	75-00	:	:	ł	:	:	12	Percentage of number conv to number against v process issued (Columns 6).	whom		
ĸ	앯	-	[:: 	435	174	ы	<u> </u>	29	8	ω	148	:	:	:	:	:	:	13	Persons under trial at clo the year.	88 O	nclud	
:	:	:		192	144	:	:	N3	6	:	180	::	 	•	:	:	:	14 (a)	Number concerned in cases abandoned, compounded or withdrawn, and number who died, escaped or be- came insane during trial.		(including Railways).	
:	:	:		:	:	i	:	:	:	:	:	::	;	:	:	:	:	14(5)	Number of those in Column 11 convicted of cognizable offences.	)	lways	
!	:	:	:::	82	:	:	:	:	10	:	;	::	 :	:	:	:	:	14(c)	Persons who died, escaped or were transferred before appearance.	REMARKS		
		•																15	Transferred.			
																		• .		'		

## XXIII

#### STATEMENT B-

			n cases pend- of the year, or against	PERS AGAI WH PROC ISSU	NST OM TESS ED
Serial No.	Law.	Oifeuce.	Persons concerned in ing at beginning c viz., under trial whom process had i	Oa complaint.	On Magistrate's own motion or informa
1	9	3	4	5	6
	CLASS IVA	linor Offences against the Person.			
14 15	345 352, 355, 358	Wrongful confinement	404	18 3,5:3	
16	334	Hurt on grave or sudden provocation.	• •••••		
17 18	323 374	Voluntarily causing hurt Compulsory labour	2,700	25,8 <del>:</del> 0 4	20
		Total	3,104	29,725	2
	CLASS VA	linor Offences against Property.			
19 20 21	403 to 405	Cheating Criminal misappropriation of property Mischief (simple)	41 >0 644	$298 \\ 405 \\ 5,119$	
	l	Total	765	5,822	1
	CLASS VIO	ther Offences not specified above.			
22 23 24 25	295-A, 298            490 to 493            493 to 493            500 to 502	Offences against religion Criminal breach of contract of service. Offences relating to marriage Defamation	 352 143	73 8 2,159 659	  1
26 27	504, 506 to 510 271 to 276, 278, 284, 287, 288, 290.	Intimidation, insult and annoyance Public and local nuisances	818 33	7,676 5∪9	21
28 29	294	Keeping a lottery office Security for keeping the peace on conviction.	1 241	7 1,758	5
30	Cases under Chapter X, C. P. C.	Public nuisances	11	44	•••
91	Cases under Chapter XII, C. P. C.	Disputes as to innoveable property	164	406	
32	Cases under Chapter XXXVI, C. P. C.	Maintenance of wives and children	63	456	-
		Total	1,825	13,779	30
	Offences under on nizable by the	ther Special or Local Laws not cog- Police.	8,335	85,417	2,99
		Total	8,335	85,417	3,00
		GRAND TOTAL	*9,456	138,366	4,00

.

.

.

Explanation of difference between columns 7 and 13 of Statement B 11,125 Total of figures in columns 7 and 13 Northorn Range - 1,636 persons-Difference not explained. Southern Range - 33 Do. do.

•

Total ... - 1,669 persons. i.e. 9,456 persons.

## 43

#### XXV

### PART II-concluded.

they wiled nons sous were fear.	e the	pear-	PERS	ONS	whom whom a 5 and	Be of		RE	MARKS.		
Persons not arrested because they absconded or evaded or failed to county with summons during the year, and persous genitst whom processes were outstanding at end of the year.	Percons who sppeared before the Courts.	Persons discharged after appear- ance without trial.	Acquitted or discharged.		Percentage of number col to number against process issued (Column 6).	Persons under trial at close the year.	Number concerned in cases abandoned, compounded or withdrawn, and num ber who diad, escented of be- came insane during trial.	Number of those in Column 11 convicted of cognizable offences.	Persons who died, escaped or were transferred before appearance.	Transferrd	ş.
7	8	9	10	11	12	13	14 (a)	14(b)	14 (c)	15	
	18 4,230	5 549	9 1,986	1 269	5·55 6·98	3 391-	1,035	••• •••			
•••••						****		***			
104	28,679 4	3,876	13,201 4	2,219	8•50 	8,004	6,379	•••	18		
127	32,931	4,430	15,200	2,489	8.30	3,393	7,414	•····	18		
3 3 5	336 483 5,772	56 53 423	135 264 3,7ö3	15 37 364	5·03 9·11 7·09	78 64 518	52 65 704	 1	1 5 5		
11	6,591	532	4,162	416	7.12	660	821	1	11		
  3 13	72 3 2,523 819	<sub>1</sub> 386 138	68 1,070 247	 105 111	 4.82 16.08	1 2 419 179	<b>3</b> 543 144		  1 4		
49	8,453 758	1,197	3,844 103	600 641	7-80 88-41	910 9	1,902 5				
	9 2,052	 756	2 261	6 760	75-00 41-91	1 - 258	. <sup></sup> 17	••• •••	  1		
1	54	4	1	11	25.00	36	2				
	570	25	142	207	50-98	138	58				
••••	52 <u>4</u>	52	192	107	23-21	91	· 82			i	
68	15,837	2,559	5,930	2,548	10.99	2,044	2,756		6		
1,163	90,583	1,444	5,915	76,238	86-23	3,155	· 3,831		82		
1,163	90,583	1,444	5,915	76,238	86-23	3,155	3,831	•••	82		
1,382	150,446	9,151	32,056	84,497	59·34	9,728	15,014	1	119		

-Part II, for the year 1934 and column 4 of this Statement :- of Statement B-Part II for 1934.

•

.

J. C. WILSON, for Inspector-General of Police.

#### xxvi

#### STATEMENT C.

	Offence.	Number of cases in which property was stolen.	Number of cases in which property was recovered.	Percentage of cases in which pro- perty was recovered to cases in which property was stolen.	e. Amount of property stolen.	o. Amount of property recovered.	Percentage of value of property recovered to value of property stolen.
	•			•			
1.	A.—Cognizable. Theft—				Rs.	Rs.	
1.	(a) In conjunction with lurking house-trespess or house- breaking.	8,163	1,641	<b>51 8</b> 8	4,02,965	82,506	24-10
	<ul> <li>(b) In conjunction with receiving of stolen property.</li> <li>(c) Other thefts</li> </ul>	 4,964	248 3,016	 60·75	 2,15,805	17,407 92,943	 51.80
8,	Robbery-						
	(a) Decoity	256	151	58·98	29,636	7,257	27.34
	(b) Other Robbery	225	117	52·00	32,695	7,023	<b>5</b> 2·16
3.	Criminal breach of trust	266	178	66 91	20,779	9,314	54-68
4.	Criminal breach of trust by public servant or by a banker, mer- chant or agent.	52	24	46·15	20,179	10,585	<b>23</b> · <b>4</b> 0
-	Total	8,926	5,375	60.21	7,22,059	9,27,035	52-19
	B.—Non-Cognizable.						
5.	Extortion	4	2	50·00	1,355	410	30-25
6.	Criminal misappropriation	22	19	64·54	3,093	518	16.74
	Total	26	14	53·84	4,448	938	20.86

#### Property stolen and recovered for the Bombay Presidency proper, including Railways, for the year 1935.

(1) Figures supplied by the District Magistrates for direct Magistrates' cognizable cases :-Column 5. Column 6. Column 7. Percentage.

Rs. 46,075 Rs. 1,25,003 86.85 (2) Rs. 3,135 worth of property was recovered during the year out of the property stolen in

Rs. 3.135 worth of property was recovered during the year out of the property stolen in previous years.
 Rs. 29,295 worth of property was recovered by the District and Railway Police during the year out of the property stolen outside the jurisdiction of the respective Districts and Railways.
 Value of property reported as stolen in 1935 in 535 cases out of the number pending at the beginning of the year 1935 is Rs. 55.73.
 Value of property reported as stolen in 1935 in 1,377 cases out of the total number pending at the of property recovered in 1935 in 637 cases out of the total number pending at the close of the year is Rs. 55.31 (5) Value of property recovered in 1635 in 637 cases out of the total number pending at the close of the year is Rs. 76,914.

J. C. WILSON, for Inspector-General of Police. STATEMENT D.

r

## STATEMENT

	District.			Rumber of Inspector- 6 Ueneral and Deputy Inspectors Certersl.	s Number of Superinter- dents.	Number of Assistant Superintundents.	a Number of Deputy superintendents.	of Police	E. Number of Police
-	a that the second se	•	-	 	1				
	f 1. Abmedshad		j						
	2. Broach	••	•••	<b></b>	1	1	1	4	3
	d. Kaira		•••		1' 1	•••		8	2
	4. Panch Mabala		***			•••	2	4	1 5
ė	6. burat				1	***	•••	2	2
Nerthern Bange.	6. Thene	•••	••		1	•-	1	3	3
E	-		•		1	•••	•••	3	8
อนุา	7. Poinbay Suburban Distr	1CL	-		1	•••		9	2
NCr	8. Abmednagar	**	-		1	•••	1	2	. 3
	9. Fast Khandesh	••	-	•••	1	1	1	3	3
	10. West Khandosh .	••			1	••		2	9
	11. Nasik	••		•••	1	1	1	3	3
	12. B. B. & C. I. Railway	**			1	•••	•••	3	5
	Total	N. R.			13	3	7	30	34
			1			- <b>-</b>			'
	113. Pona .	- <b></b> -			1	3	1	3	5
	14. Satare .				i	1	1	Ł	3
ò	15. Sholapur .	*			1	•••	3	9	4
Southern Rango.	16. Bolgaum .	••	•••		3	1	1	3	8
a a	17. Bijapur .	~			1	•••		2	3
ner	18. Dharwer .	~		[	1	1		3	3
out	19. Kanara .	••			1		•••	2	3
50	20. Kolaba				1			8	3
	21. Ratnagiri	••			1		•••	1	3
	(22. Q. I. F. and M. & S. M. Re	ailways		·	1		1	4	6
	Total	S. R.		•••	10	Б	7	24	26

Showing Sanctioned Strength and Cost of Police of the Dombay

### xxviii

. .

## D.

aspec-			of Head Co	·•	Numt	er of Const	tables.	
Number of Sub-laspec- tors.	& Number of Eergeanta.	6 Foot.	01 Water.	H Mounted.	400 12	st Water.	41 Mounted.	H Total.
		[						
i 38	4	340	•••	5	1,215		25	. 1,639
11	!	101			390			507
27	••• 1	210	<b></b> ,		752	•		909
11		109	•••		451	•••		576
15		135	•••	2	590		.8	757
20		184		•••	509			718
13	1	114			312	, <b></b>		445
25	1	164	<b></b> '	•	616			812
32		215		•••	702			958
21		163			549	-	·	737
31	1	225	+ + 4		835			1,104
18	2	146		***	- 906	484		570
265	9	2,103		7	7,316		33	9,822
			,					
40	18	381		1	1,149		6	1,608
30		201		•••	667			925
24	2	188		•••	751	•••		974
26	1	155			573	•••	·	764
22		166			537	•••		731
35		197	•		769	•••	_ <b></b>	1,009
15		144		•••	407	•••	I I	572
13		101		•••	347	•••		467
14		132	***		437	***		588
24	11	177		·	566	***		. 810
243	32	1,842		1	6,243		6	6,449
				•				

## Presidency proper (including Railways) for the year 1935.

#### STATEMENT

	District. I			Total cost payable from Imperial and Provin- oial Revenues.	Total cost payable from other sources than Importal and Provin- cial Rovenues.	t Grand Total Cost columns Ivand 17).	d Area of District in square miles.
				Rs.	Rs.	Rs.	1
	1. Abmedalad		•••	•••	-	•••	3,879
	2. Broach					•••	1,592
	9. Kaira	***		-	-	•••	1,617
é	4. Panch Mahals	•••	•••				1,616
8u0	5. Surat	***	}	•**		•••	1,695
Northern Range.	6. Thana	***	•••	•••	-	••	3,515
her	7. Bombay Suburban	District		•**		•••	164
Nor	8. Abmednagar	•••		•••			5,646
-	9. East Khandesh			•••		•••	4,598
	10. West Khandesh	•••		•••			5,320
	11. Nasik			•••			5,923
	(12. B. B. & C. I. Ballw	8y		•••		•••	1,147-27
		Total N. B.	<b>.</b>				36,554 sq. miles 1,147-27 Ry. miles
	(13. Poona	**	••••	•••			5,347
	14. Satara	<i>4</i>					4,891
é g	15. Sholapur	•••		•••		***	4,572
Вал	16. Belgaum	644	•••	***		•••	4,497
Southern Range.	17. Bijapur			•••		•••	5,670
uttu	18. Dharwar	***		•••			4,583
8	19. Kanara	244		***		•••	3,965
	20. Kolaba	***		•••		•••	9,313
	21. Ratnagiri	***	•••		•••	***	4,069
	(23. G. I. P. and M. & S	. M. Rałlwa <b>ys</b>	••••				1,870
	•	Total S. R.	ļ			***	39,805

## D-continued.

rict.	n of	Police	Number of Outposts.	Proportion	of Police.	State-	izable ted to	
Population of District.	Urban Population District.			То агеа.	To population.	Total amount of cogniz- able crime investigated, <i>i.e.</i> column 7 <i>numus</i> column 29 of Stati- ment A, Part I.	Proportion of cognizable crime investigated to the Police Force.	
20	21	22	23	24	<b>25</b>	26	27	
		- 1	- 0	0.00				
999,768	395,734	20	13	2.36	609 (50)	2,560	1.5	
334,170	68,806	9	11	3.12	659	557	1.0	
741,650	149,135	17	13	1·61 2·80	742 789	1,207	1.2	
454,526	54,758	8	18	2.23	916	597	1.0	
693,613	98,936 119,001	10 16	9 26	2·23 4·69	916 1,105	1,164 1,659	1.5	
836,625	70,377	6	20 7	· 0·36	403	764	2.3	
179,524 963,206	98,660	17	15	8.18	1,217	1,005	· 1·7) 1·2	
1,206,035	168,854	25	20	4.79	1,258	1,602	1.6	
771,794	76,836	14	22	7.21	1,047	974	1.3	
1,000,018	156,408	29		5·36	905	1,978	1.5	
		11	11	2.01		680	1.19	
8,235,959	1,457,525	183	185	3·95 Sq. miles,	835	14,747	1.50	
				2·01 Railway miles.				
1,169,738	256,003		, 33	3.33		, 2,219	1.3	
1,179,712	112,306	20	17	5-28	1,279	951	. 1.0	
877,520	135,632	16	15	4-69	900	1,368	1.9	
1,076,701	104,589	18	14	<b>5</b> ·83	1,409	935	1.2	
869,220	101,194	16	22	7.75	1,189	824	1-1:	
1,102,677	217,165	25	17	4.24	1,092	1,593	1.5	
417,835	36,377	12	16	6-92	730	317	0.2	
628,721	<b>4</b> 5,35 <b>3</b>	10	14	4.73	1,346	632	1.1	
1,302,527	77,247	12	14	6-92	2,215	424	0.75	
		13	22	2-31		1,095	1 35	
£,624,711	1,085,866	167	184	5-21 8q. miles.	1,020	10,748	1.2	
)				2.31 Ry. miles.				

#### STATEMENT

,

	District.		Number of Inspector General and Deputy Inspectors-General.	s Number of Superinten- dents.	Number of Assistant Superintendents.	Number of Døputy. Superintendents.	w Number of Police Prose- cutors.	a Number of Police
					· · ·			
	23. Inspector-General of Police		1	1				
flicers.	24. Deputy Inspector-Goneral Police, Northern Range.	of	1 -					
rative O	25. Deputy Inspector-General Police, Southern Range.	ot	1		•••	•••		
Administrative Officers.	26. Deputy Inspector-General Police, Criminal Investigati Department.	of	1	ź		Э		11
Ac	27. Principal, Police Training Sche Nasik.	cl.		1	4	2	2	;
	Total		4	4	4	5		
	Grand Total		•4	+26	•12	•19		<i>6</i> 7
				;				
	Surat							
2 2	Bombay Suburban District	i			•••			
v and Police	Bomoay Suburnan District			i				
rary and nal Police	Ahmednegar		1					
mporary and itional Police				••••				
Temporary and additional Police.	Ahmednegar	1				 	•••	

Notes.-(1) Additional Police employed temporarily should not be shown as part of the are employed being explained in the text of the Report.

(2) The total cost shown in column 18 should include contingoncies.

• The total of columns 2 to 5 comes to 61 officers serving in the Presidency proper; bosides Gujerat States Agency, 1 in Aden. 16 on leave, deputation. etc., and 6 permanent vacancies strength of Gazetted Officers of and above the rank of Deputy Superintendent of Profice. vir. increased from 113 in 1934 to 115 in 1935, due to the creation of two new appointments of District

There has been a not decrease of 5 units in the sanctioned strength of Pelico Officers of the text of the Report (Paragraph 30, Statement D, Strength of Police).

#### D-continued.

18pec-	ts.	Number	of Head Co	nstables.	Numl	er of Const	ables.	
Number of Sub-Inspec-	20 Number of Sergeants.	6 Foot.	01 Water.	11 Mounted.	51 Foot.	. Water.	pəşanoM 14	12 Total.
						•••	• •	2
			•••		·		***	1
		•••					•••	1
23		16				•••		56
2		6	••••		·	••• ·	••••	23
25								
533	41	3,970		8	13,559	 		+18, <b>3</b> 54
		 : : :						
1						•••		
1		1			3		•-•	
•••		•••	•••		2		•••	
		1			4	•••		
	2		••• .		•••			•••
2	2	2			9			

sanctioned force but should be added at the end of the statement, the purpose for which they

these, there are 19 officers serving in Sind, 5 in Bombay City, 7 in Western India States and among Assistant and Deputy Superintendents of Police, which make up the total sanctioned 115, for the Bomray Presidency as a whole. The sanctioned strength of the I. P. Cadre has been Superintendent of Police.

and below the rank of Inspectors and men over that of last year. This decrease is explained in

.

X X X 1 V

.

### STATEMENT

	District.	ar waa da anaa como a ar a tarra anno correrente a anaan an san	Total cost payable from Imperial and Provin- cial Revenues.	Total cost payable from total cost payable from other sources than inperial and Provin- cial Revenues.	. Grand Total Cost (columns 16 and 17).	. Area of District in square miles.
	· · · ·	)		17	19	19
			Rs.	Rs.	Rs.	
-	23. Inspector-General of Police			•••		
Officers	24. Deputy Inspector-General Police, Northern Range.	of		•••	•=	•••
A 1 ministrative Officers	25. Deputy Inspector-General Police. Southern Range.	<b>o</b> 1				~~
A-lminf.	26. Deputy Inspector-General Police, Criminal Investigatio Department.	of DD	•••			
	27. Principal, Police Training School Nasik.	ol,		<b>8</b> -14		
	Total			•••		
	Grand Total	•••	94.64,723	8,056	• 94,68,377	76,359 8g. miles 3,023-27 Ry. miles
_ 2	<i>(</i> Surat				540	
und ollo	Bombay Suburban District				•••	
rary J	Abmednagar	•••	··.	•••		
inoi:	Dharwar			•••		
Tentporary and aduitional Police.	Criminal Investigation Department		•••	•••	•••	•••
	Total				 	

\*This figure represents the cost for the financial year 1935-36 and is exclusive of Rs. 4,41,572

## D-concluded.

riet.	ц ц	Police	ġ	Proportion	n of Police.	ogniz- ogniz- månus State-	izable ed to
g Population of District.	Urban Population District.	Number of Stations.	Number of Outposts.	То атеа.	To population.	Total amount of cogniz- able orime investigated, i.e., column 7 minus column 10 of State- ment A, Part I.	Proportion of cognizable crime investigated to the Police Force.
20	21	22	23	24	25	. 26	27
•••	•••		**.		••••	***	
	•••						
•••	115	•••	***	•••		 e	749
			•••			***	•••
	•••		•**		•••		<b></b>
16,630,670	8,543,391	349	369	4·49 Sq: miles. 2·19 Rly, miles	917	25,495	1.38
					•••		•••
			•••				
		***	•••				***
•••	•••		•••				•••
							•••

on account of the scriptory Staff.

J. C. WILSON, for Inspector-General of Police.

#### STATEMENT

				Total st	trength.		Arm:	ment of Force.	tbe
	District.	Sancti	oned.	Act	ual.	f rifien.	Number of smooth-bores.	Numher of revolvers.	
r Range.	9	•	a Othoers.	• Mon.	o Officers.	o Men.	- Number of rifles	& Number o	o Number of
·	<u> </u>			1				-	
ſ	1, Ahmedabad	•••	51	1,585	46	1,572	73	\$77	47
1	2. Broach	•••	15	491	15	489		209	13
1	3. Kaira	•••	84	962	31	942	40	513	30
اہ	4. Panch Mahals		15	560	12	543	<b>\$</b> 0	275	13
Northern Range.	5. Surat	•••	20	735	18	711	11	276	19
엽	6. Thana	•••	24	693	22	689		396	22
ther	7. Bombay Suburban District	•••	18	426	18	425	- 84	108	17
Nor	8. Ahmednager	•••	30	780	29	773		440	28
	9. East Khandesh	•••	<b>\$</b> 8	917	33	859		435	35
1	10. West Khandesh	•••	25	711	93	696	40	338	23
	11. Nasik	•••	41	1,060	89	1,052	40	<b>\$68</b>	38
ι	12, B. B. & C. I. Railway	•••	87	542	21	530		170	25
	Total, N. R.	•••	338	9,462	<b>3</b> 05	9,311	844	4,105	810
٢	13. Poona		66	1,537	58	1,521	8	57 <b>6</b>	63
	14. Satara		85	885	82	866	40	355	33
_	15. Sholapur	•••	89	939	30	937	40	419	<b>3</b> 0
Southern Range.	16. Belgaum		33	728	30	730		419	30
B	17. Bijapur		27	703	27	699		\$56	25
her	18. Dharwar		41	966	38	962	40	361	35
out	19. Kanara	•••	20	551	19	543		302	18
ω.	20. Kolaba		18	448	14	449		253	16
	21. Ratnagiri	••••	18	569	17	561	40	277	17 •
l	22. G. I. P. & M. & S. M. Railwa	ys.	45	763	44	760		150	41
	Total, S. R.		335	8,093	309	8,010	168	3,468	<b>8</b> 10

## Return showing Equipment, Discipline and General Internal (including Railways)

					Punish	ments.					
		Punis departm otherwis	entally than		Pu	nished J	udicially Session	y by a M s Court	lagistrat	e or	1
Dismissed. And puni in whi proceedi		(exclusi Extra and punis in which proceeding	by dismissal (exclusive of Extra Drill in which no proceedings were held).		der e Act.	sectio 331, 348	der ns 330. , Indian Code.	Chap of Ir	der ter IX idian Code.		her nces.
Officers.	Men.	Officers.	Men.	Officers.	Men.	Officers.	Men.	Officers.	Men.	Officers.	Men.
10	11	12	13	14	15	13	17	18	19	20	21
	2		18	•••	1					·	
•••			11					***		•••	
•••			16								
•••			•••				1	···· .			· ****
•••			1		1						9
•••		1	8			•••		•••		•••	
***		1	16	•••	1			•••			***
***	1		31					•••	•••	•••	•••
•••			10					•••			•••
•••	1	1	12					•••		••• •	5
•••	1	- 8	20	•••				•••			•••
•••		2	10					•••			•••
	5	7	153		3		1				
<u> </u>						[					
•••	11		36	•••				•••			
•••	2	•••	16	•••					1		••••
•••			27						; <b></b>		
•••	1		15	•••	•••			•••			
**			2	•••	•••						244
•••	4	•**	4							•••	4
•••	•••	1	13	•••							•••
•••	2		4	•••				••			•••
•••	1	1	1	•••				•••		•••	5
	3		21	•••				•••			
	24	2	139						1		6

# Management of the Force for the Bombay Presidency proper for the year 1935.

,

.

.

#### STATEMENT

		Re	wards.	Educe	tion.		Nun	iber of
		dur	warded ing the year.	Number who ca and y	n read	ing the	3 years	) уеага.
Bange	District. 2	g By promotion.	By khillata, presents, good conduct atripes, or money rewards,	5 Officers.	G Nen.	Number sulisted during year.	No of 1 year and under 5 service.	E Of 8 years and under 10 years
	1. Ahmedabad		983	46	976	112	355	292
	2. Broach		135	40 15	970 324	113 75	555 54	232 57
	3. Kaira		135 <b>9</b> 33	15 81	324 435	33	<b>54</b> 72	90 90
	4. Panch Mahala		396	12	435 213	33 82	60	50 113
.eg	5. Surat		431	18	514	56	109	249
Northern Range.	6. Thana		269	23	510	62	78	173
ern	7. Bombay Suburban District		913	18	353	21	32	148
orth	8. Ahmednagar	•••	269	29	651	23	72.	136
Ž	9. East Khandesh		412	33	672	44	106	221
	10. West Khandesh		370	22	565	39	47	213
	11. Nasik		319	<b>3</b> 8	923	52	76	<b>2</b> 6 <b>7</b>
l	12. B. B. & C. I. Railway	•••	443	21	509	30	65	211
	Total, N. B	1	4,473	305	6,650	570	1,126	2,170
٢	13. Poons		839	68	1,131	71	164	531
	14. Satara	•••	411	32	701	43	110	261
	15. Sholapur	•••	532	30	664	43	86	411
Bug	16. Belgaum	•••	224	30	571	41	38	158
81	17. Bijapur	•••	<b>5</b> 65	27	570	20	61	178
uthern Range.	18. Dharwar		681	38	749	44	64	275
Bou	19. Kanara	•••	197	19	397	31	50	144
	20. Kolaba	•••	155	14	259	27	26	144
	21. Ratnagiri		247	17	475	36	53	123-
l	22. G. I. P. & M. & S. M. Railways.		650	44	746	47	120	314
	Total, S. R		4,581	309	6,263	401	779	2,539

## E-continued.

/

onstab	les.		Number d	who he uring th	sve left t 1e year.	he Ford	<b>.e</b>	Perce actu	entage on al strengt	Total h of	
🞖 Of 10 years and under 17 years.	g Of 17 years and over.	23 On pension or gratuity.	By resignation, without pen- sion or gratuity.	g By dismissel.	By discharge otherwise than under preceding columns.	g By desertion.	95 By death.	s Admissions into bospital.	Daily average number of men & absent from duty on account of sickness.	g Deaths.	A Number of vacancies.
<u> </u>			1				1				
206	353	22	19	2	23		12	34-22	•09	•74	1
59	24	26	13	•••	3		1	64-82	•17	-20	
38	84	24	6	***	2	. 1	3	89.71	~-24	•31	2
58	182	18	6		3	•••	4	35-65	•66	•70	2
120	46	33	8		5		6	33-05	2.91	•84	2
136	56	27	5	•••	2		7	154-23	•14	-97	
168	60	13	4	•••	2	1	1	13-75	1.71	•23	
91	310	17			3		6	33-84	<b>3</b> .63	•77	
160	413	46	1				2	19-30	•40	·21	8
120	133	22	3	1			6	17-67	2.91	•71	1
321	111	43	11	1	8		3	91.06	•25	-28	1
56	27	20	7		10		. 3	61.99	•92	•54	1
1,533	1,788	811	83	4	54	2	. 53		***	· ·	18
				i							
277	104	43	6	11	13		15	14.34	-26	-98	2
183	121	33	1	1	3	1	3	15.35	·37	-33	2
116	97	17	9		5		4	196-59	•51	•41	
135	188	35	2	1	2		3	70-46	•19	-04	1
106	169	10			3		7	11-29	•53	-96	
202	184	20		4	1	_ 1	9	99·64	-27	•94	
60	113	30	1		1		3	305-16	·84	·55	1
94	50	21	4	2	1		·4	135-29	•37	•87	1
56	147	12	2	1			5	88·23	1.17	•86	9
103	49	17	9	3	2		1	77.57	1-20	·13	
1,832	1,222	236	34	23	31	2	54				10

STATEMENT

·

•	-		Total a		Armament of the Force,			
	District.	Sanci	tioned.	Act	ual.	l rifles	Number of smooth-bores.	Number of revolvers.
Range.		Officers.	Men.	Officers.	Men.	Number of rifles	Number of	Number of
1	8	8	4	5	6	7	8	9
	28. Inspector-General of Police	•••		•••				
94	24. Deputy Inspector General of Police, Northern Range				<b>54</b> .			:
Administrative Officers.	25. Deputy Inspector-General of Police, Southern Kange	•••						•••
10 10	26. Deputy Inspector-General of Police, Criminal Investiga- tion Department	34	16	29	13			34
Į	27. Principal, Police Training School, Nasik.	10	. 6	10	6	8	105	18
	Total, Administrative Officers	44	23	39	19	8	105	59
,	Grand Total	717	17,576	653	17,340	414	7,678	679

**x**l

.

.

E-continued.

.

					Punishı	nents.					
Punished Punished Judicially by a Magistrate or departmentally Sessions Court.											
Dismissed.		by disn (exclusi Extra and punis in whic proceed were h	nissal ve of Drill bments ch no lings	Un Polic	Under Under Police Act. Under Sections 330, 331, 348, Indian Fenal Code. Under Under Chapter IX of Indian Penal Code.		Under sections 330. Chapter D		Ot Offei	her aces.	
ОШсетв.	Men.	Officers.	Меп.	Офоега.	Men.	Officers.	Men.	Officers,	Men.	Officers.	Men.
10	11	12	13	14	15	16	17	18	19	20	81
•••											
***								, ***	***	***	
								•••	<b></b> .		
••									**1		
		•••							•••		
		***									
	29	9	293		3		1		1		12

xli

xlii

#### STATEMENT

		Re	wards.	Educe	ation.		Num	ber of	
		Rewarded during the year.		Number of Police who can read and write.		during the	3 years'	10 years.	
Rango.	District.	By promotion.	By khillats, presents, good conduct stripes, or money rewards.	Officers.	Men.	Number enlisted dur year.	Of 1 year and under service,	Of 3 years and under 10 years.	
1	2	23	23	24	25	26	27	28	
ev (	<ol> <li>23. Inspector-General of Police</li> <li>24. Deputy Inspector-General of Police, Northern Range</li> </ol>			•••		•••			
Administrative Others.	<ol> <li>25. Deputy Inspector-General of Police, Southern Range</li> <li>26. Deputy Inspector-General of</li> </ol>			•••	***		•••		
▼	Police, Criminal Investiga- tion Department.		69	29	13				
l	27. Principal, Police Training School, Nasik.			10	6				
	Total, Administrative Officers		69	39	19				
	Grand Total	1	9,073	653	12,932	971	1,808	4,709	

Note .- This statement does not include Assistant or Deputy Superintendents

.

#### E-concluded.

	Percentage on Total actual strength of				ie Force	ve left ti he year.	who ha luring t	Number	1	oles.	Constal
Number of vacancies.	Deuths.	Daily average number of men absent from duty on account of slokness.	Admissions into hospital.	By death.	By desertion.	By discharge otherwise than under preceding columns.	By dismissal.	By resignation, without pen-	On pension or gratuity.	Of 15 years and over.	Of 10 years and under 17 years.
40	39	38	37	36	35	34	33	32	31	30	29
										•••	
			•••				•••				
•••	***			•••		•••	• • • •		•••		
8			• * •						, ,,,,,,,,,,,,,,,,,,,,,,,,,,,,,,,,,,,,		•••
			•••			•••		."	•••		
8			•••								
300			• 4 •	107	4	85	27	117	547	3,010	2,865

or officers of higher rank. Head Constables and constables should be shown as men,

J. C. WILSON, for Inspector-General of Police.

т Bk R 9-13

CONTENTS

	001.2.			- 14	
			• •	Dini	DAGE
				PARA.	PAGE.
Charge	••	• •		. 1	1
Total reported crime-Cognizable	e and Non-c	ognizable		. 2	. 1
Police cognizable cases-Reporte			s)	3 & 4	2 & 4
Incidence of cognizable and serie				5	4
Police cognizable cases for dispos		••	•• ••	. 6	· 6
Excluded cases					6
Maliciously false cases		••			7
Pending cases	••				8
True Police cognizable cases disp				10	9
Undetected Police cognizable cases		••	•• •	11	ğ
	363	••	•• •	10	10
Police cases decided by trial	••	••	•• •	. 10	10
Sessions cases	11	••	•• •		
Offences under Special and Loca		••	•• . •		10
Cognizable crime : Direct cases	••	•• .	•• •		11
Persons in Police cases	••	• •	•• •		11
Non-cognizable crime—cases	·•• ·	••	•• •		11
Non-cognizable crime-persons	••	••	•• •		12
Property stolen and recovered	••	••	· · · · · · ·	. 19	12
Preventive action	••	••		. 20	12
Habitual offenders	••	••			13
Gang cases	••	••	•• •	. 22	13
Important cases dealt with in Di	istricts and o	on Railways		0.2	13
Criminal Investigation Departme				- 04	15
Criminal Tribes Act		•••		04	19
Counterfeit coins and currency n	otes	••		97	21
Finger Print Bureaux (Bombay	Presidency)			00	22
Miscellaneous duties performed		2		07	26
Public Motor Traffic			•• •		26
Personal visitation of serious cri			•• •	00	28
Strength of Police		• •	/	90	28
Cost of Police	••	••	•• •	0.1	29
Proportion of Police to area, po	nulation and				20
gated	pulation and	t cognizanie	crime myesu		. 90
		••	•• ?	. 32	30
Inspection of Police Stations and	1 Outposts	••	•• •		30
Inspector General's Tour	••	••	•• •	. 33	31
Armament	••	••	•• •		31
Punishments	••	••	•• •		31
Rewards	••	••	•• •		32
Education	••	••	•• •	. 37	32
Resignations	••		•• •	. 38	33
Vacancies and Recruiting	••	·		. 39	33
Health	••	••	•• •	. 40	34
Escapes and recaptures	••	• •		41	35
Supply	••		•• • •	40	35
Inspection of arms and ammunit			•• •	49	35
Prosecuting staff and its work	••	• •			35
Drill		••			36
Musketry		••		10	36
Buildings		••	•• . •	4 🖛	37
Village Police	••	••	•• •		-
The Police Training School	••	• •	•• •		38
Incidents of note	••	••	•• •	*0	. 39
Administrative and other change	••	••	•• •	<b>F</b> 1	40.
Miscellaneous	00	••	•• •		42
	••	••	•• •		43
Needs of the Department Salient features	~. ·	••	•• . •		44
Concluding romarks	•.•	••	•• •		45
Concluding remarks	••	••	•• •	. 55	45

•

•

#### · CONTENTS

•

#### Appendices

.

				PAGE.	٠
A-Statement showing incidence by districts per cognizable crime, etc., during 1936	thousand	of populat	ion of	48	
B-Graph indicating Reported, True, and Detected		the Indian	Penal	40	
Code (classes I to V) from 1922 to 1936	••	••	••	49	
C-Details regarding persons dealt with under Chap	ter VIII, Ci	riminal Pro	cedure		
Code and Regulation XII of 1827	••	••	••	51	
D-Statement showing statistics regarding Motor	Vehicles fo	or the year	1936.	52	
Statement I-Statistics referring to registered me	mbers of C	riminal Tri	bes for		
1936—by Tribes	••	••	••	54	
Statement I-A-Statistics referring to registered	members o	f Criminal	Tribes		
for 1936—by Districts	••	••		58	
Statement II-Convictions of members of Criminal	l Tribes for	1936-by	Tribes.	62	
Statement II-A-Convictions of members of Cr.	iminal Tril	es for 19	36-bv		
Districts		••		64	

#### STATEMENTS

Statements A and AA, Part I (Return of cognizable cases)	••	ü
Statements A and AA, Part II (Roturn of persons in cognizable cases)	••	viii
Statement B, Part I (Return of Non-cognizable bases)	••	xvi
Statement B, Part II (Return of persons in Non-cognizable) cases)		xxii
Statement C-Return of property stolen and recovered	••	xxvi
Statement D-Return of sanctioned strength and cost of Police		xxviii
Statement E-Return of equipment, discipline and general internal manage	ement	
of the force	••	xxxvi

÷	÷	
J	ł	

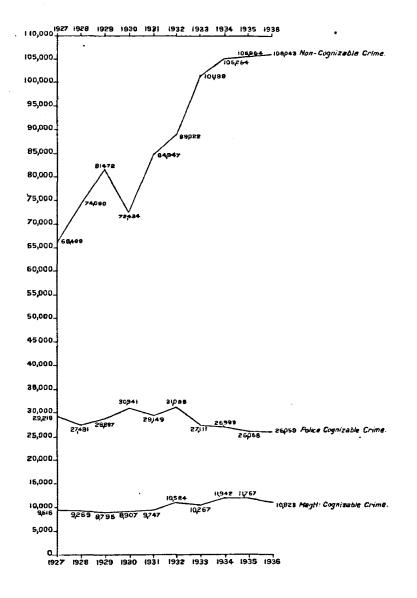
.

.





#### REPORTED CRIME 1927 TO 1936.



G.P.Z.O. POONA, 1937.