

Report on the Excise Administration of the Central Provinces and Berar for the Calendar Year 1928

NAGPUR:
PRINTED AT THE GOVERNMENT PRESS
1929

'Agents for the sale of publications issued by the Central Provinces Government.

[Note.—Appointments of all official Agents in the United Kingdom and on the Continent for the sale of Government Publications have been terminated with effect from the 1st April . 1925.

All publications in future are obtainable either direct from the High Commissioner for India, 42, Grosvenor Gardens, London, S. W. 1, or through any bookseller.

INDIA.

AKOLA:

The Proprietor, Shri Ramdas Stores, Tajnapeth.

ALLAHABAD:
Mr. Ram Narain Lal, Publisher,
etc., 1, Bank Road The Superintendent, Nazair Kanun

- Hind - Press.

AMRAOTI:

Thakur & Co., Booksellers.

BILASPUR:

Mr. M. A. Subhan, Bookseller and Publisher.

BOMBAY:

D. B. Taraporevala, Sons & Co., 190, Hornby Road, Fort. Radhabai Atmaram Sagoor. Sunder Pandurang, 25, Kalbadevi Road. Thacker & Co., Ltd.

CALCUTTA:

The Book Company, 4/4-A, College Street. Butterworth & Co. (India), Ltd., 8-2, Hastings Street. The Indian School Supply Depôt. M. C. Sircar & Sons., 75, Harrison Road. Newman & Co. R. Cambray & Co. S. K. Lahiri & Co. Thacker, Spink & Co.

COOCH BEHAR:
Babu S. C. Taluqdar, Proprietor,
Students & Co.

DELHI:

The Oxford Book and Stationery Co,

JUBBULPORE:

The Manager, General Book Depôt.

KARACHI:

The Standard Bookstall.

LAHORE:

Rai Sahib M. Gulab Singh & Sons.

LUCKNOW:

The Proprietor, Newal Kishore

The Upper India Publishing House, Ltd., 41, Aminabad Park.

MADRAS:

Higginbotham & Co. S. Murthy & Co., Post Box No. 152.

NAGPUR:
Aidan Binzani, Proprietors, Karmavir Book Depôt, Manal
Mr. G. G. Khot, Walker Road.
Mr. G. A. Shastri, Bookseller and Publisher, Hislop College Road. he Manager, General Book The Manager, Depôt.

The Manager, "The Hitavada".

PATNA:

The Patna Law Press Co.

POONA.

The Proprietors, New Kitabkhana.

RANGOON:

The Superintendent, American Baptist Mission Press.

SIMLA:

Thacker, Spink & Co.

No. 199-241-XI.

GOVERNMENT OF THE CENTRAL PROVINCES. SEPARATE REVENUE DEPARTMENT.

Nagpur, the 24th July 1929.

READ-

Report on the Excise Administration of the Central Provinces and Berar for the calendar year 1928.

READ ALSO—

The District Reports.

RESOLUTION.

A return to more normal economic conditions after the depression of 1927 in the important revenue-producing cotton districts more than counterbalanced the failure of the rabi crops in the northern districts of the province. An increase from 451,849 proof gallons of country spirit consumed in 1927 to 470,970 reflects the conditions on the year. It is significant, however, that consumption was practically the same as in 1926, which was a year less favourable economically than 1928, and was more than 13 per cent below that of the preceding year, so that it is apparent that if the uncertain factors due to the vagaries of the seasons are eliminated, the pressure of the restrictive measures adopted by Government has been effectively maintained. At the same time there was an appreciable decline in the consumption of opium and ganja amounting in the case of the former to no less than 16 per cent. There is thus no reason to apprehend that the policy of Government has as yet resulted in the transference of custom from the liquor shop to the vendor of drugs. The problems connected with the latter traffic have recently received a larger share of attention; for during the year the cause of the high consumption of opium has been investigated in certain areas by Committees appointed at the instance of the Government of India to whom their reports have been forwarded; and an important bill dealing with the vice of madak-smoking and aiming at its total prohibition after three years was before the Legislative Council, and has become law since the close of the year. The result of this measure will be awaited with interest.

- 2. The Excise Commissioner has described in his report the further measures adopted by Government to restrict the consumption of excisable articles. .. The more effective the restrictions become the greater are the profits of evasion, and in spite of the increasing difficulty of detection cases of illicit distillation rose from 1,405 to 1,455, while other offences against the excise laws and regulations generally have shown a slight upward trend. In certain areas these malpractices have been facilitated by negligence or mala fides on the part of some of the officials of the department, and Government has had to take disciplinary action against those at fault. It is to be hoped that with these examples before it the staff will set itself a higher standard of conduct. There is as yet no indication that the enforcement of the restrictions imposed by Government in pursuit of its policy is becoming beyond its resources or that the situation is out of hand. but the facts quoted above and the recent experience in cerain localities bordering on this province indicate the need for ceaseless vigilance on the part of those responsible for the administration of the department of Excise. It is perhaps unnecessary to stress the fact, that the active co-operation of the public whether in preventing evasions of the law, or in spreading the cause of temperance is as effective or even more effective than Government measures in attaining the realization of the accepted policy.
 - 3. Mr. Burton, the Excise Commissioner, gave over charge of the department shortly after the close of the year. Government desires to take this opportunity to express its appreciation of the efficient manner in which he discharged his duties and to thank his successor, Mr. Ramsden, for a lucid and interesting report.

ORDER—Ordered that a copy of this resolution be submitted to the Government of India, Finance Department (Central Revenues), and that a copy be forwarded to the Excise Commissioner, Central Provinces, for information and guidance; also that it be published in the supplement to the Central Provinces Gazette.

By order of the Governor in Council,
N. J. ROUGHTON,
Secretary to Government,
Central Provinces.

No. S-206.

FROM

G. C. F. RAMSDEN, Esq., i.c.s.,

Excise Commissioner,

Central Provinces and Berar.

To

THE SECRETARY TO GOVERNMENT,

SEPARATE REVENUE DEPARTMENT,

Central Provinces.

Dated Nagpur, the 29th April 1929.

SIR.

I have the honour to submit the report on the Excise Administration of these Provinces for the year 1928, together with the prescribed statements and the district reports.

I have the honour to be,
SIR,
Your most obedient servant,

G. C. F. RAMSDEN,

Excise Commissioner,

Central Provinces and Bergr.

[Maximum limit—30 pages.] TABLE OF CONTENTS.

SECTION I.—INTRODUCTORY.

Para.			PAGE
1.	Character of the season	•••	1
2.	Consumption and revenue		1
3.	Temperance movements	• • •,	1 2
SECTIO	on II.—GENERAL EXCISE REVENUE A EXPENDITURE.	ND	
4.	Revenue (Statement I)		3
5.	Arrears (Statement VI)	•••	3
6.	Expenditure (Statement II)		3 4 4
7.	Buildings	•••	4
	SECTION III.—COUNTRY SPIRIT.		
8.	Consumption (Statement 1V)	•••	4
9.	Incidence of consumption (Statement V)		4 9 9 9
10.	Contract supply and outstill areas (Statement '	۷)	9
11.	Revenue (Statement I)	•••	9
12.	Incidence of taxation (Statement V)	•••	
13.	Bottled liquor	•••	10
14.	Advisory Committees Number of shops (Statement III) Drunkenness (Statement X) Hours of sale	• • • •	11
15.	Number of shops (Statement III)	•••	11
1 <u>6</u> .	Drunkenness (Statement X)	•••	11
17.	Hours of sale	•••	12
18.	Border arrangements	***	12
19.	Distilleries and warehouses		13
	SECTION IV.—TARI.	,	
20.	Revenue and number of shops (Statements I III)	and 	14
21	Working of the tree-tax system		14
22.	Working of the tree-tax system Retail rates Consumption	•••	14
23.	Consumption	•••	15
24.	Miscellaneous	***	15
Section	on V.—FOREIGN LIQUOR AND DENATUR SPIRIT.		٠
25. 26.	Foreign liquor (Statements I, III, IV and XI Denatured and rectified spirits	() 	15 17
,	SECTION VI.—OPIUM.		17
27.	Consumption (Statement IV)	•••	17 · 18
28.	Number of shops (Statement 12)	• • •	18
29.		•••	19
3 0.	Incidence of taxation (Statement V)	•••	19
31.	Madak		**

2	
Para.	PAGE.
SECTION VII.—HEMP DRUGS AND COCAINE.	•
32. Revenue and taxation (Statements I and V) 33. Ganja 34. Consumption (Statement IV) 35. Number of shops (Statement III) 36. Bhang 37. Cocaine	20 20 21 22 22 23
SECTION VIII.—EXCISE OFFENCES AND PROSECUTIONS.	•
38. Prosecutions and convictions (Statement VII) 39. Fines and rewards (Statement VII) 40. Disposal of departmental cases under the Excise	23
and Opium Acts	. 25
41. Offences relating to liquor-smuggling (Statement VII) 42. Illicit distillation (Statement VII) 43. Dilution and short measure 44. Offences relating to intoxicating drugs (Statement VII)	25 26 28
VII) 45. Offences under the Opium Act (Statement VII) 46. Theft of excisable articles 47. Assaults	. 28 . 30 . 32
SECTION IX.—GENERAL ADMINISTRATION.	-
48. Changes 49. Excise Bureau 50. Touring of District Excise Officers and their assist	33 34
ants 51. Excise Training School 52. Changes and punishment among the staff	. 34 . 34 . 34
53. Headquarters stand 54. Work of the staff	~ `

REPORT

ON THE

PROVINCES AND BERAR FOR THE YEAR 1928.

SECTION I.—INTRODUCTORY.

Economic conditions in the cotton districts of the Province in the calendar year 1928 were Character of the season. generally favourable, and harvests fairly The monsoon of 1928 was well distributed, satisfactory. except for untimely rains in October and November, which damaged the cotton crops slightly. The price of cotton also rose slightly. The rice districts did not fare so well, though the outturn was on the whole satisfactory. In the northern districts the "rabi" crop was expected to be a bumper one, but unfortunately the crops were damaged by rust and caterpillars. This was the second successive bad year in these districts which had been locally affected by flood in the previous year.

The total consumption of country spirit was 470,970 [451,849]* proof gallons, an Consumption and increase of 19.121 proof gallons over the previous year, but only 972 proof gallons above that of main increase 1926 (469,998). The (21,116)gallons) was in the cotton districts, and was due to a return The increase of consumption to normal crop conditions. in Berar alone amounted to 15,258 proof gallons. plateau districts show an increase of 7,874 proof gallons, while the northern districts show a decline of 5,089 proof gallons and the rice districts of 4,780 proof gallons. the plateau districts, except Balaghat, contribute to the

^{*}Note.—Throughout the report the figures in rectangular brackets are those for the previous year, 1927,

increase, which is most noticeable in Mandla and Betul. In the northern districts consumption fell noticeably in Jubbulpore, the decrease in this district being 4,413 proof gallons. In Chhattisgarh the consumption in Raipur was maintained, while it declined in Bilaspur and Drug.

It is again satisfactory to note that the consumption of drugs records a further fall. The consumption of opium decreased by 1,554 seers. The cotton districts accounted for a fall of 779 seers, the plateau districts of 236 seers, the northern districts of 196 seers and Chhattisgarh of 343 seers. The consumption of ganja declined on the whole by 635 seers. The plateau districts show a decline of 178 seers, the northern districts of 702 seers and Chhattisgarh of 264 seers. Consumption in the cotton districts, on the other hand, increased by 509 seers. Jubbulpore district alone showed a decrease of 509 seers. It is probable that this district has been affected by the smuggling of charas, of which 43 cases, involving six seers, were detected.

The gross revenue was Rs. 1,22,17,085 [Rs. 1,21,18,839], an increase of Rs. 98,246. The total revenue from country spirit increased by Rs. 55,023, from foreign liquor by Rs. 5,818, from opium by Rs. 6,587, from hemp drugs by Rs. 42,029, while there is a decline under tari by Rs. 11,959.

Of public activity in temperance movement there Temperance move- is nothing noteworthy to report. sporadic few attempts among tain sections of the lower classes towards uplift occurred, but for want of support they have quickly died out. Many of the district reports complain of the apathy of public leaders in the matter of temperance. remarked by the Deputy Commissioner. "Government can justly claim to be the chief, if not the sole, agency for furthering the cause of temperance both in liquor and drugs". The permanent closure of numbers of excise shops, the temporary closure of others on certain fairs and festivals, the enhancement of duties, the reduction of the limits of sale and possession of drugs, the raising of the age-limit of persons to whom excisable articles may be sold, the weaker strength of spirit sold in country liquor shops, the substitution of sealed bottle liquor for liquor on tap in important towns, the restrictions of hours

of sale and other steps taken by Government have had a remarkable cumulative effect in reducing consumption, particularly of opium and ganja.

Since the close of the year the Opium-smoking Bill has been passed by the Council and has become law. This will in time kill the pernicious habit of opium-smoking, a vice which is condemned by all classes.

SECTION II.—GENERAL EXCISE REVENUE AND EXPENDITURE.

4. The gross revenue, which amounted to Rs. 122.17
Revenue. [121.19] lakhs, shows a slight rise of (Statement I.)

0.8 per cent as compared with the previous year. The effect of the restrictions imposed seem likely to be lasting in districts producing the highest excise revenue where they have been pressed most. License fees declined from Rs. 50.84 to 48.60 lakhs, while issue price receipts, including tree-tax, rose to Rs. 73.00 [Rs. 69.79] lakhs. The cotton districts, which provide the bulk of the revenue, showed a slight rise from Rs. 65.51 to Rs. 66.71 lakhs. The three Chhattisgarh districts rose from Rs. 19.11 to Rs. 20.19 lakhs, the increase being most noticeable in Raipur district.

Revenue under "Fines, Forseitures and Miscellaneous" account for the balance, viz., Rs. .57 lakh [.56].

5. The arrears of license fees for years previous to the year under review amounted on the Arrears. (Statement VI.) 1st January 1928, to Rs. 77,506 under all heads, out of which Rs. 45,290 was collected in 1928 and Rs. 13,623 was remitted or written off as irrecoverable, leaving a balance of Rs. 18,593 at the close of the year. For the year 1928 itself, out of a total license fee demand of Rs. 48.20 lakhs, only Rs. 19,076 or 0.4 per cent was not collected. The total outstandings on the 31st December 1928 thus amounted to only Rs. 37,669. Damoh and Hoshangabad showed a clean slate, and Chhindwara, Drug and Buldana cleared off their arrears in full in the first month of 1929. The districts responsible for large arrears were Chanda (Rs. 6,469), Saugor (Rs. 5,267), Nagpur (Rs. 5,209) and Akola (Rs. 4,097). Except in the case of Saugor, the bulk of the arrears

related to the years previous to 1928. Collections were, on the whole, very satisfactory and reflect credit on the Deputy Commissioners and their staff.

- 6. The total expenditure, including the cost of opium and drugs, amounted to Rs. 13,52,855 (Statement II.) [Rs. 15,33,691]. Excluding the cost of opium amounting to Rs. 5,96,364 [Rs. 7,63,521] and of hemp drugs amounting to Rs. 24,542 [Rs. 38,275] purchased and supplied to districts, the total expenditure was practically the same as in the previous year, viz., Rs. 7.32 lakhs, or 6 per cent of the gross excise revenue. The decrease under "cost of opium" was due partly to the price at Ghazipur having been reduced from Rs. 26 to Rs. 23-5-0 per seer from 1st April 1928 and partly to the fact that less was purchased. The price of ganja remained the same as in 1927, but nearly 20,000 seers less were produced at Khandwa-than in the previous year.
 - 7. As in the previous year, there was no allotment for major works. A sum of Rs. 20,120 [Rs. 25,105] was allotted for minor works. This was spent on certain improvements to the distilleries and warehouses in the Province, particularly the warehouses at Nagri and Balaghat respectively, and sinking wells for the adequate supply of water at various outlying warehouses.

Divisional Commissioners allotted a sum aggregating Rs. 38,313 [Rs. 13,697] for constructing residential quarters for a District Excise Officer at Raipur, and other excise staff at different places, chiefly in the Chhattisgarh and Berar Divisions.

The question of transferring the distillery buildings at Kamptee either to the Agriculture Department for a cooperative dairy farm, or to the Education Department for use as vernacular normal school is under consideration. The disposal of the distillery building at Raipur is still pending.

SECTION III.—COUNTRY SPIRIT.

8. The total quantity of country spirit issued in 1928 was 470,970 [451,849] proof gallons. This was practically the same as in 1926.

Although, mainly on account of a return to normal crop conditions in the cotton tracts, the consumption in the Province, as a whole, shows a small recovery of 4 per cent over the figure of 1927 (which was the lowest on record) it is still less than one-third of what it was in 1919-20, the last normal year before the introduction of the "ultimate prohibition" policy. There is no appreciable increase except in the cotton-growing area and the three jungly districts of Chanda, Mandla and Betul.

In Chhattisgarh the enhancement of taxation and other restrictions have arrested the growth of consumption which has occurred in recent years, owing to a series of bumper harvests and increased demand for labour on irrigation and other construction works. The result is that the consumption in Chhattisgarh in 1928 reached the lowest recorded figure and was 4,780 proof gallons less than the previous year.

The cotton districts of Berar account for a rise consumption of 15,258 proof gallons and Nimar As explained above, this is due for 3.356 gallons. to normal crop conditions return seasons when the total consumption in the cotton districts dropped successively from 219,599 gallons in 1925 to 143,498 gallons in 1926 and to 121,137 gallons in 1927. It rose to 138,795 gallons in 1928. was less than was anticipated owing partly to the pressure of the restrictive measures and partly to the fact that consumption in Nagpur district unexpectedly fell by over 2,000 gallons—by 1,665 gallons in the town, attributed to enhancement of the price, and by 516 gallons in the mining area as a result of the slump in manganese. Other contributory causes for the higher consumption in the other cotton districts are the performance of a larger number of marriage ceremonies especially among the aboriginal tribes, the intensive campaign against illicit distillers and the deterrent sentences imposed. In Yeotmal, where the increase was most pronounced particularly in the low duty areas on the border of the district, the abolition of the outstill system in the bordering tracts of the Hyderabad State and consequent cessation of smuggling of liquor also helped to raise the consumption.

The five northern districts, taken as a whole, record a fall of 5,089 proof gallons owing mainly to

enhancement of issue price, scarcity and closure of shops. Jubbulpore district alone accounted for a fall of 4,413 proof gollons—of which over 3,000 gallons was in the town area.

The following comparative statistics will show the extent to which consumption has been reduced during the last decade:—

Area.	Consumption in proof gallons.			consum in proof per he	ence of mption of drams distillation cases detected.			cases
,	1919-20.	1925.	1928.	1919-20.	1928.	1919-20.	1925.	1928.
(1) Towns	249,788	90,439	65,864	11-4	2.8	•••	30	48
(2) More deve- loped tracts with less faci- lity for illicit distillation.		76,008	41,294	3.1	0.5	8	169	183
(3) Open and developed tracts with plenty of mahus trees and consequent facilities for illicit distillation.		167,302	140,391	4.4	1.2	124	1,045	616
(4) More back- ward tracts where illicit distillation is prevalent.		220,626	223,421	11.0	4 6	315	1,096	578
Total	1,469.877	554,375	470,970		•••	447	2,340	1,455

The figures for 1928, moreover, include the consumption of outstill areas (1,717 square miles) which have been brought under the contract supply system since 1919-20 and which were not previously included in the statistics. The decrease is, therefore, more than it appears from the figures quoted above. Even during the last three years there has been a marked fall everywhere except in the backward and jungly tracts; it is from the first three areas that the bulk of the revenue is derived and the fall in consumption has resulted in an aggregate loss of Rs. 34.87

lakhs from Rs. 94.93 (1925) to Rs. 60.06 lakhs (1928) in spite of the enhancement of the issue price. This should prove that the policy of prohibition is not subordinated to considerations of revenue. The backward areas require special treatment. The volume of country spirit consumed in the six jungly districts—Chanda, Mandla, Betul, Chhindwara, Seoni and Balaghat,—vide Statement IV appended, is nearly equal to the volume consumed in the remaining 16 districts. The consumption is particularly high in the first three districts where it amounted in 1928 to 162,457 proof gallons or 36 per cent of the provincial total. The incidence of consumption there is much higher than the average provincial incidence and is due to the almost irradicable drinking habit of the aborigines who preponderate there. In Chanda, about 80 per cent, and in Betul 66 per cent, of the total district consumption is attributed to aborigines: Mandla finds it difficult to frame an estimate. It is also reported that the rise in consumption was partly due to substitution of licit for illicit liquor.

There is a definite limit to the restrictions that can successfully be adopted, especially in the outlying areas surrounded by Indian States where cheap liquor is available and in the jungly tracts which exist in most of our districts, particularly in the four plateau districts, in Chhattisgarh and in Bhandara, Balaghat, Chanda Jubbulpore, Yeotmal and Amraoti. In these areas, owing to abundance of mahua and other facilities for illicit manufacture of liquor, crime is widespread and would assume dangerous proportions if caution were not pursued in making further enhancements in the price of spirit. The striking growth of illicit distillation in recent years from 447 (in 1919-20) to 1,455 cases (in 1928) and its outbreak in several important towns, and even in Nagpur and Jubbulpore, sufficiently justify this need for caution.

The breakdown of a similar restrictive policy pursued in the adjoining Khandesh districts of the Bombay Presidency and the resumption of the sale of liquor in the State of Bhopal after five or six years' experiment of going "dry" provide good illustrations of the dangers with which we are confronted and of the impractibility of total prohibition before the habits of the people have been

reformed. The remarks of the Commissioner, Nagpur, on the Chanda district report, merit special attention:—

"The increase in the number of offences under the Excise Act and in the number of persons prosecuted suggest the question whether it would not be more advisable to make serious attempts in the direction of educative propaganda rather than in the direction of more severe curtailment of the opportunities to procure illicit liquor. The increase in the manufacture of "criminals" will probably be found in the long run more expensive and detrimental to the State than the manufacture of the liquor which it is sought to lessen".

A brief recapitulation of the principal restrictive measures adopted with a view to reduce consumption may not be out of place. Since 1919-20, 1,408 country spirit shops, or 40 per cent, have been closed. The highest issue price rate prevailing in Nagpur and a few other towns in Berar, which was Rs. 13-13-0 per proof gallon in 1919-20, has been raised to Rs. 23-2-0 in the urban areas of seven cotton districts and to Rs. 21-14-0 in the rural areas of the three Berar districts. In every other part of the Province rates were also raised, though to a less extent, and the average taxation per proof gallon for the Province as a whole has been nearly doubled. Spirit stronger than 45° U. P. has been practically abolished, and the strength of the staple drink was reduced to 65° U. P. in seven districts. Hours of sale have been curtailed and shops are closed on important festivals and during fairs. In several towns liquor is retailed exclusively in sealed bottles for consumtion off the premises.

The effects of these measures in reducing consumption (and revenue) are shown in the diagram appended to this report.

I think it must be admitted that very substantial progress has thus been made. To accelerate this unduly would be to risk a state of affairs which has apparently resulted in Khandesh, where many shops have had to be reopened. This not only means putting back the hands of the clock and wasting the labours of the last few years, but inculcating a spirit of law-breaking which cannot but be harmful.

- 9. The incidence of consumption of country spirit Incidence of con- per 100 persons was 3.45 [3.31] proof sumption. (Statement V.) gallons. In the Central Provinces it was 3.72 [3.68] and in Berar 2.53 [2.04] proof gallons. Mandla (22.30) and Betul (14.08) have the highest and Damoh (0.12), Narsinghpur (0.47) and Saugor (0.48) have the lowest incidences. During the past decade the incidence of consumption has fallen from 10.56 (1919-20) to 3.45 proof gallons per hundred persons of the population.
- Owing to the extension of the contract supply system to an area comprising 97 square Contract supply and miles in the Mandla district, the total outstill areas. (Statement V.) area under outstills decreased to 5.980 Outstills now exist only in the |6,077| square miles. jungly portions of four districts—Chanda (1,151 square miles), Mandla (2,159 square miles), Raipur (2,385 square miles) and Drug (285 square miles). The total provincial area under the contract supply system was 93,896 [93.799] square miles. The conversion of an outstill area covering 1,052 square miles into the supply system and the opening of a warehouse at Nagri have been sanctioned with effect from 1st January 1929.
- 11. The receipts from country spirit show a slight rise from Rs. 60.06 to Rs. 60.61 lakhs. (Statement I.) Duty receipts rose from Rs. 35.72 to lakhs, Rs. **37**.89 license fees fell while Rs. 24.34 to Rs. 22.72 lakhs. The fall is most marked in the eight cotton districts, except Nimar and Akola. In the Chhattisgarh districts the license fees rose from Rs. 1.97 In Balaghat, Bhandara, Seoni and to Rs. 2.29 lakhs. The propor-Hoshangabad also license fees increased. tion of license fees to duty was 37:63 [40:60]. Receipts from outstills fell from Rs. 97,624 to Rs. 91,230. rise in duty revenue of Rs. 2.17 lakhs, Berar accounted for Rs. 1.72 lakhs (Yeotmal alone Rs. 1.20 lakhs). was the result of a combination of increased consumption (by 15,258 gallons) and enhancement of duty. In the Central Provinces, Nimar (+.45), Chanda (+.28), Betul (+.22), Raipur (+.20) and Mandla (+.17) showed the higest increases; while in Nagpur (-.37), Jubbulpore (-.58) and Balaghat (-.31) duty revenue fell as indicated.

- 12. The average incidence of taxation on country Incidence of taxa. spirit per head of population was tion (Statement V.) Re. 0-7-0 [Re. 0-6-11]. In the Central Provinces it slightly fell to Re. 0-6-0 [Re. 0-6-1] while in Berar it rose to Re. 0-10-6 [Re. 0-9-10]. It was highest in Nagpur (Re. 0-15-5), Betul (Re. 0-14-10) and Yeotmal (Re. 0-14-9), and lowest in Narsinghpur (Re. 0-1-3). The total incidence of taxation per proof gallon worked out to Rs. 12-10-10 [Rs. 13-1-2]. From license fees it declined to Rs. 4-10-1 [Rs. 5-2-8], while from duty it rose to Rs. 8-0-9 [Rs. 7-14-6]. The highest incidence of taxation was in Akola, Amraoti and Buldana (Rs. 29-4-0 to Rs. 29-9-4 per proof gallon) and the lowest as usual was in Mandla (Rs. 2-4-1). The proportion of duty to license fees rose to 63.37 [60.40].
- 13. The total number of towns in which country spirit in sealed bottles was made available was 35 [25]. In 31 towns [16] all shops were licensed for the exclusive sale of country spirit in sealed bottles. Four towns [5] had sealed bottle shops as well as shops selling loose liquor. There are now no shops [4] where both bottled and loose liquor are sold, and only three towns (Jubbulpore, Chhindwara and Burhanpur) where both kinds of shops exist.

Owing to the increased number of shops licensed for the sale of sealed bottle liquor, the issues of bottles rose from 1,161,357 to 1,346,147, and the quantity of liquor sold in sealed bottles rose to 43,440 [38,729] proof gallons. Increased consumption of bottled liquor was chiefly noticeable in the cotton districts, particularly Berar. In Akola it was 3,022 [864] proof gallons, in Amraoti 4,274 [2,167], in Yeotmal 1,709 [810], in Nimar 2,343 [1,956] and in Wardha 1,772 [1,038].

In Nagpur, Jubbulpore and Chhindwara consumption decreased. The rate for filling, corking, sealing and labelling bottles was reduced from two annas three pies to two annas in all warehouses except in the Nagpur warehouse, for which the rate was higher by three pies. In Nagpur one contractor was punished for giving facilities for drinking, and in Wardha the sealed bottle contractor was proceeded against for offering saloon facilities to consumers. On the whole, the system has been working satisfactorily, and the sealed bottled liquor finds favour with the consumers in most districts.

It is remarkable that while the 3-dram bottle is much more popular (as 8:5) in the rest of the Province, the sale of 6-dram bottles was six times the sale of 3-dram bottles in Jubbulpore, and appreciably exceeded the sale of 3-dram bottles in Chhindwara and Saugor. No reason is apparent why these three districts differ from the others. A comparison of the figures for 1927 and 1928 show that the 3-dram bottle is gaining in popularity in spite of the extra incidence of the cost of the bottles. It might be worth while to try the effect of selling liquor in 2-dram and 4-dram bottles.

- 14. The Urban and Rural Advisory Committees in Advisory Committees the districts were as usual consulted on all important changes made in the excise arrangements. These committees generally supported the proposals for changes and, in most cases, their advice and suggestions were followed.
- Number of shops for the retail sale of country Number of shops. spirit was further reduced to 2,117 (Statement III.) [2,238] or by 121. Of these, 110 were closed in the Central Provinces and 11 in Berar. Reductions were made in all the districts except Chanda and Bilaspur. As in the previous year, excise shops in municipal and notified areas and at tahsil headquarter places were closed on important festivals. In urban areas each shop served on an average 11,742 [10,952] persons, and in rural areas under the contract supply system 49.1 [46.1] square miles with 6,570 [6,215] persons.
- 16. Cases of drunkenness in municipal areas remained much the same, viz., 234 [262] or 2.2 Drunkenness. per 10,000 persons. Nagpur and Jubbulpore towns together contributed 166 sases or 65 per cent of the provincial total. The only districts which show a marked increase are Chhindwara 13 [nil], Hoshangabad 7 [3] and Amraoti 15 [7]. The rise is attributed to increased activity of the police. As usual, in very few cases could the charge of allowing drunkenness be brought home to contractors. Six cases of deaths attributed to drinking were reported from the outstill areas of the Raipur district, but in only one case sufficient proof to hold the contractor responsible could be obtained. In Buldana, a Local Board member was found lying drunk at a liquor shop and died a day or two later. My

predecessor noticed a case in which drunkenness was inferred by the court (a Naib-Tahsildar) from the abusive conduct of the accused rather than from his physical condition. The medical certificate was laconic and the magistrate appeared to have taken the dictionary meaning of the word 'drunk'. There is a danger of the Police Act being used in cases that are not of drunkenness at all, but are matters for private complaint under the Indian Penal Code for assault.

- Hours of sale. Were the same as in the previous year. Seventy-four cases of sale during prohibited hours were reported from 12 districts. This number bears only a small proportion to the number of undetected cases, as it is very difficult to enforce the rule strictly in rural areas. Commendable activity in the detection of this form of offence was shown in Nagpur (14), Wardha (13), Amraoti (9), Jubbulpore (8) and Chanda (8). In Nagpur a man was detected for selling liquor illegally at his pan-bidi shop at Diwali when all licensed shops were closed. Eight bottles of liquor were recovered from his house.
- 18. The arrangement with Indore State about the supply of country spirit from the State distillery at Barwha to the shops in the Kanapur-Beria tract of the Nimar district was renewed for a year from the 1st October 1928. Similarly, the continuation of the existing arrangement in regard to the location of country spirit shops in this tract was sanctioned for a further period of three years with effect from the same date.

The existing border arrangements between the Government of the Central Provinces and the neighbouring Indian States continued to work well. The only cases of infringement of the "shopless zone" arrangement which were noticed were the opening of two liquor shops at Misalgundam in the Sirpur taluq and at Anoor in the Rajur taluq of the Nizam's territory on the Chanda border. These two cases were satisfactorily settled on a reference to the State authorities through the Hon'ble the Resident at Hyderabad.

In spite of the total prohibition of import of foreign opium and ganja by road into the districts of Nimar and Hoshangabad, smuggling in small quantities is still being carried on across the State border. The Deputy Commissioner, Nimar, reports that detection is rendered difficult as the drugs are obtained through womenfolk.

19. The four central distilleries at Katni, Akola,
Distilleries and Seoni and Betul continued to work under
warehouses. the same contractors. The total issues
from the distilleries during the year were:—

Under bond to warehouses within the	Proof gallons.
Province To retail vendors on payment of issue	439,974
price	35,671
To Indian States on payment of duty.	72
Total	475,717

Mahua was the only base used for the manufacture of country spirit, and the average outturn per Bengal maund was 4.4 [4.2] proof gallons. The highest outturn was at the Betul distillery, viz., 4.9 [4.8] proof gallons per Bengal maund. All the warehouses were adequately stocked and the demand of retail contractors was met in every case. Transit wastages on consignments sent under bond were moderate and well within the percentages allowed. Special attention continued to be paid to the matter of warehouse wastages and an appreciable improvement continued to result. Wastages generally were moderate, though in a few cases the maximum limit of 1.5 per cent for the year was exceeded. The percentage allowed for transit wastages and the margin for deterioration in strength of liquor stocked in shops by retail licensees were lowered.

During the year under report, the warehouses at Rehli (Saugor) and Daryapur (Amraoti) were closed, making the total number of warehouses 88 [90]. The construction of a new warehouse at Nagri in the Raipur district was completed to supply an area which has been brought from 1st January 1929 under the "contract supply" system.

Indian-made "foreign liquor" continued to be manufactured at the Akola distillery. 675 [705] proof gallons were issued in the Province on payment of duty at the tariff rate, and 827 [1,664] proof gallons were exported under bond to Bombay. Bases used were cane jaggery for rum and raisins for brandy. 402 maunds of cane

jaggery yielded 1,956 proof gallons of rum or 4.8 proof gallons per maund in 1927. In 1928 only brandy was distilled out of 212 maunds of raisins and produced 967 proof gallons or 4.6 proof gallons per maund.

SECTION IV.—TARI.

The total revenue from tari declined slightly to Rs. 4.94 [Rs. 5.06] lakhs. License fees Revenue and number of shops. fell to Rs. 3.43 [Rs. 3.71] lakhs, while (Statements I and the tree-tax receipts rose to Rs. 1.51 All the districts except Amraoti shared Rs. 1.35] lakh. in the increase under the latter head. A noticeable fall in the aggregate revenue occurred in Wardha, viz., Rs. 18,445, owing to poor competition at the sales, reported to be due to losses suffered by contractors during the previous year. A marked increase was obtained in Yeotmal in which the revenue rose to Rs. 42,962 [Rs. 34,083]. Of the increase, license fees contributed Rs. 6,914 and tree-tax Rs. 1.965.

The number of shops decreased to 370 [381].

- The feasibility of extending the tree-tax system for tari was examined during the year tree-tax system. and extension was sanctioned for the Pusad taluq of the Yeotmal district. This is probably the limit of extension for some years to come. A rate of Rs. 2 per tree was levied for this area, and for the rest of the district the rate was enhanced from Rs. 3 to Rs. 4. In the Sausar tahsil of the Chhindwara district the tax was raised from Re. 1 to Rs. 2, with effect from the 1st October 1928. In other areas the tax was raised only in the preceding year. During the past quinquennium the tree-tax has been substantially enhanced and the prevailing rate is as high as Rs. 6 per tree in the important tari areas, viz., the districts of Nagpur, Wardha, Amraoti and Akola and the Warora tahsil of the Chanda district. The system worked without any hitch.
- 22. There was practically no change in the retail prices of tari except in the Yeotmal district where they rose slightly by six pies to one anna per bottle. The rates were:—

Tree-tax area.

(1) Urban—Re. 0-2-6 to Re. 0-5-0. (2) Rural—Re. 0-1-0 to Re. 0-3-0.

Non-tree-tax area.

- (1) Urban—Re. 0-2-0 to Re. 0-4-0.
- (2) Rural—Re. 0-1-0 to Re. 0-2-6.

The highest rate of Re. 0-5-0 prevailed in the Akola Town where the supply of tari trees is not adequate.

- The total consumption of tari for the prov-23. 1,012,585 ince rose to 「845,441↑ Consumption. gallons. It was practically the same that of 1926. It should be noted that statistics of those consumption tari taken are contractors' accounts. and cannot be absolutely relied There marked upon. increase was a comsumption in all the important tari districts, more particularly in Wardha (74,715 gallons), Yeotmal (27,730) gallons) and Nimar (13,375 gallons). This is attributed to the improved economic conditions of the consuming class-The only district responsible for a marked drop is Jubbulpore (-4.930 gallons) where the fall was due to an outbreak of plague. Owing to the enhanced price of country spirit, tari is gaining in popularity and it is reported from one district that in the evening the tari shops are thronged with customers, whereas the liquor shops look Tari is admittedly the least harmful of all alcoholic drinks and diversion of country spirit custom in favour of it is to be welcomed.
- 24. In the Chanda district 245 [242] free licenses to tap tari trees were issued to Maria Gonds who are entitled to the concession. Hitherto such licenses were granted for all the trees available in a village irrespective of the actual demand of the Marias. This concession was, however, abused by them and tari was drawn for illicit sale instead of personal consumption. Enquiries were made by the district authorities and the issue of licenses was restricted on the principle of one tree per Maria. This revised arrangement is working satisfactorily.

SECTION V.—FOREIGN LIQUOR AND DENA-TURED SPIRIT.

25. In 1928, all F. L. 1 licenses were auctioned in Foreign liquor. Berar. In the Central Provinces shops (Statements I. III. were assessed on the fee per bottle system. The number of F. L. 1 licenses (off) rose from 34 to 36, while that of F. L. 2 (on) licenses was reduced

from 8 to 3, by the conversion of 5 "on" licenses into "off". Two "off" licenses in Jubbulpore and one in Seoni were closed. Owing to the heavy losses sustained by licensees in the previous year, the license fees in Berar dropped from Rs. 39,701 to Rs. 31,980 or by 19 per cent. In the Central Provinces the income from license fees also fell from Rs. 95,380 to Rs. 91,308. The duty realized on Indianmade foreign liquor consumed in the Province amounted to Rs. 1,23,995 [Rs. 1,06,671]. The total foreign liquor revenue was Rs. 2,48,315 [Rs. 2,42,497], of which the Central Provinces accounted for Rs. 1,89,064 [Rs. 1,78,709] and Berar for Rs. 59,251 [Rs. 63,788].

The consumption of wines and of malt liquor shows a further fall as compared with the previous year. There was an increase under spirits, both imported and manufactured in India, mainly in Nagpur and Akola. The following table shows the consumption of foreign liquor compared with the previous year:—

•		Import	ed.	Manufactured in India.		
		1928.	1927.	1928.	1927.	
Spirit (proof gallons)		9,264	8,577	6,127	5,241	
Wines (bulk gallons)	•••	1,457	1,632		•••	
Beer do.		56,955	59,387	75,313	96,172	

These figures include consumption under "canteen" licenses where spirits 312 [86] proof gallons, wine 41 [39] and beer 83,787 [111,182] bulk gallons were consumed. The quantity of beer consumed in licensed shops was 48,481 [44,377] bulk gallons. Most of the beer is consumed in the military stations of Nagpur, Kamptee and Jubbulpore and mainly by troops. In Nagpur the fall in able, being only 27,791 [50,975] bulk gallons, and is due to no beer of this description having been sold in the canteens at Kamptee. The exclusion of cheap brands of to be enforced.

The number of licenses issued for the sale of denatured spirits was 184 [186] and the Denatured and rectified spirits. quantity of spirits sold was 22,908 [20,623] bulk gallons. Increased sales are noticeable in Nagpur 9,738 [8,605], Nimar 684 [406] and Yeotmal 616 [486]. Decreases are noticeable in Jubbulpore 2,750 [3,561] and Amraoti 1,823 [1,946]. The increase is generally ascribed to its use for industrial purposes and for lighting lamps and stoves. Three Mahars were detected in Nagpur drinking denatured spirit diluted with They were prosecuted and fined Rs. 10 each. The decrease in Jubbulpore is attributed to the reduction in D. S. 1 licenses and to stricter supervision to prevent sale for human consumption. In Amraoti the decrease is ascribed to licensees being required to record the names of purchasers and the purpose for which the spirit was required, a measure which has proved to some extent effective in preventing its use for human consumption.

The number of licenses for the sale of rectified spirits remained unaltered, viz., 13, and the consumption was 91 [53] gallons.

SECTION VI.—OPIUM.

- 27. The consumption of opium decreased further to 23,492 (25,046) seers or by 6 per cent (Statement IV.) in the khalsa and to 3,485 (3,517) or by 1 per cent in the Feudatory States. The consumption was again the lowest on record. With the solitary exception of Bhandara, every district in the Province shows a decrease, the most noticeable being in Narsinghpur (16 per cent), Buldana (14 per cent), Saugor and Seoni (13 per cent each) and Betul (12 per cent). The main causes which brought about this decrease in consumption are:—
 - (1) The rise in retail selling prices owing to the enhancement of the issue price from Rs. 80 to Rs. 85 per seer, and
 - (2) the closure of 58 shops.

The abolition of 3 border shops of Balaghat, which had attracted custom from the Bhandara district, helped to increase consumption in the latter by 128 seers, while there was a corresponding fall of 133 seers in Balaghat.

The table below will show (a) the restrictive measures taken by Government during the last eight years, and (b) their effect in reducing opium consumption:—

	1920-21.	1928.
(a) (i) Number of opium shops (ii) Issue price (rupees per seers) (iii) Limit of possession (in tolas) (b) (i) Total consumption (in seers) (ii) Consumption per 10,000 (in seers)	1,069 45 2 37,501 27.0	876 85 23,492 17·0

The reports of the special committees appointed to make enquiries in six districts and in the towns of Nagpur and Jubbulpore about the high consumption of opium are under the consideration of Government.

During the year under report the Public Health Department took measures to explain to the people the deleterious effects of doping their children with opium, by means of lectures and Baby Weeks. Assistant Medical Officers also lectured on the evil effects of opium during their tours.

The usual statement showing the consumption of opium for veterinary purposes is appended to this report. I append also a graph showing the consumption of opium in all districts of the Province, which have been arranged by contiguity in their respective divisions. The comparatively high consumption in (a) the cotton tracts, (b) Narsinghpur and the neighbouring district of Seoni, (c) Balaghat and (d) Raipur and Drug is most marked.

- 28. The number of opium shops was further curNumber of shops. tailed to 876 [934]. Fifty-eight shops—
 (Statement III.) 44 in the Central Provinces and 14 in
 Berar—were closed during the year. Substantial reductions were made in Drug (9), Chhindwara (8), Wardha
 (7) and Akola (6). On an average each shop served
 15,881 [14,895] persons in an area of 114 [106.9] square
 miles. During the last three years 119 opium shops have
 been closed.
- 29. In spite of the decline in consumption, revenue remained almost stationary, viz., (Statement I.) Rs. 38.53 [Rs. 38.47] lakhs. License fees in both years were Rs. 15.76 lakhs. The enhancement

of issue price by 6 per cent (from Rs. 80 to Rs. 85 per seer) thus counterbalances the fall in consumption, while the sale-proceeds advanced slightly to Rs. 22.77 [Rs. 22.71]. lakhs. The Feudatory States contributed Rs. 15,090 more than the previous year. In Berar the revenue decreased to Rs. 12.77 [Rs. 12.88] lakhs, while in the Central Provinces it rose slightly to Rs. 25.76 [Rs. 25.59] The increase in Amraoti (+Rs. 28,471), Bhandara (+Rs. 17,823), Raipur (+Rs. 11,529) and Jubbulpore (+Rs. 10,573) was noticeable. Keen competition at the auctions is the reason given for a marked increase in license fees in all these districts. In Bhandara there was also increased consumption. Decrease was most marked in Buldana (-Rs. 27,364), Wardha (-Rs. 15,986), Yeotmal (-Rs. 13,266) and Chhindwara (-Rs. 11,086). In Buldana both issue price and license fees were responsible, while in the remaining three districts the decrease was mostly in respect of license fees.

- Incidence of taxa[Rs. 142-14-6] per seer, consequent upon the enhancement in the issue price and decline in consumption. For the Central Provinces the incidence was Rs. 149-5-6 [Rs. 140-12-10], and for Berar Rs. 157-5-10 [Rs. 146-12-10]. The incidence of license fees per seer was Rs. 67-1-9 [Rs. 62-14-6], and that of issue price Rs. 85 [Rs. 80]. It was highest in Nagpur [Rs. 181-3-0] and lowest in Narsinghpur [Rs. 123-4-1]. The low incidence of license fees in Narsinghpur seems to indicate that vend monopolies are being established.
- 31. The number of registered madak-smokers in the Province rose to 14,317 [13,308]. In view of the imminence of legislation against the practice of opium-smoking the madak-smokers lists were carefully revised with the result that several districts returned a larger number of smokers than in the previous year. The increase was, however, more noticeable in Narsinghupr (+408), Balaghat (+393), Bilaspur (+118) and Saugor (+103). Except in Narsinghpur the increase in number is nowhere ascribed to the growth of the habit but to more careful enumeration. Madak-smoking is particularly common in Narsinghpur and Balaghat where the number of smokers is recorded as 2,379

and 1,576, respectively. The actual number is probably considerably greater, as the enquiry committees have remarked. The effect of the restrictive measures was partly negatived in Narsinghpur by the accessibility of a much cheaper supply from the adjoining Bhopal State. The Legislative Council has recently passed the Opium-smoking Act, which aims at total abolition of the practice in the course of three years.

SECTION VII.—HEMP DRUGS AND COCAINE.

The total revenue from hemp drugs rose slightly to Rs. 15.04 [Rs. 14.62] lakhs in spite Revenue and taxaof a fall in consumption by 3 per cent. tion. (Statements I and V.) License fees declined to Rs. [Rs. 5.68] lakhs, while the receipts from issue price rose to Rs. 9.60 [Rs. 8.94] lakhs, owing mainly to the enhancement of the rate for gania from Rs. 45 to Rs. 50 per seer. The only districts in which the revenue shows a marked expansion are Amraoti (+Rs. 16,993) and Balaghat (+Rs. 9,011) where both issue price and license fees were responsible. On the other hand, there was a noticeable drop of revenue in Jubbulpore (-Rs. 18,436) and Nagpur (-Rs. 8,155). In the former, the drop was most marked under issue price due to heavy fall in consumption, and in the latter under license fees.

The total average taxation per seer rose to Rs. 72-15-8 [Rs. 70-2-8]. The figure for the Central Provinces was Rs. 72-10-1 [Rs. 69-2-0] and for Berar Rs. 74-0-3 [Rs. 73-11-7]. The highest incidence of taxation was in Bilaspur (Rs. 81-10-4) and the lowest in Drug (Rs. 62-15-6).

33. Great difficulty was experienced in securing people to cultivate ganja, and the rates Ganja. payable to them had to be enhanced from Re. 0-13-6 to Re. 1-1-0 per seer of cleaned ganja for the Dhangaon group and from Re. 0-13-0 to Re. 1-0-6 for the Badgaon-Tigharia group. The cultivation of ganja was confined to four villages in the Khandwa tahsil, viz., Dhangaon, Bhutia, Badgaon and Tigharia, and of the seed to Dondwada village only. The area actually sown was 52.17 acres with local seed [98.73 acres] and 1.91 acres with Almora seed. Cultivation of seed was confined to 1.09 acres [2.63 acres]. The outturn of uncleaned ganja was 675 maunds and 1 seer [1,454 maunds and 6 seers] which includes 663 maunds and 20 seers of local ganja and 11 maunds and 21 seers of Almora ganja. 7 maunds and 20 seers of seed [16 maunds and 2 seers] was produced. The average outturn was thus 12 maunds and 20 seers per acre [14 maunds and 29 seers]. Heavy and untimely rains, hail storms and white ants caused the lower outturn. However, the quality of the ganja was fairly good. 495 maunds and 39 seers of cleaned ganja [527 maunds and 16 seers] were issued to the warehouses in the Province. The stock of cleaned ganja is sufficient for the needs of the Province.

53 maunds of bhang was imported from Hoshiarpur in the Punjab and the quantity issued to warehouses in the Province was 45 maunds and 1 seer [37 maunds and 38 seers].

34. The consumption of ganja during the year was Consumption. the lowest on record, viz., 18,597 (Statement IV.) [19.232] seers in the khalsa and 1,337 [1,535] seers in the Feudatory States. With the rise in taxation and the closure of shops, consumption has fallen steadily year by year from 40,079 (1919-20) to 18,597 seers or by 54 per cent. During this period the issue price was progressively raised from Rs. 15 to Rs. 50 in addition to a rise in license fees.

Compared with the previous year (1927), consumption fell, or remained the same, in all districts except the cotton districts (excluding Nagpur) and Chanda. The most noticeable increase was 21 per cent in Nimar, 14 in Yeotmal, 12 in Buldana and 11 per cent in Chanda. The principal factors that brought about the increase were the improved quality of the Khandwa produce—it was poor in 1926-27—and recovery from the adverse economic conditions which prevailed in the previous year. Among the other contributory causes Nimar and Buldana mention the replacement of smuggled Nagar and Indore ganja by the local varieties and the closure of one, and the removal of two more, of the Khandesh border shops. Chanda attributes the increase to the attraction of custom from the border villages of the adjoining districts.

Decrease in consumption was most marked in Jubbulpore (-509 seers or 31 per cent) and Raipur. Saugor, Damoh and Narsinghpur came next. In Raipur the decrease was principally in the east of the district bordering Sambalpur, whence Baluchar ganja, which is a stronger narcotic, was obtained. In the northern districts (especially in Jubbulpore) the remarkable decrease is due partly to the scarcity which prevailed and partly to the competition with charas smuggled from the United Provinces and Central India. In all districts the enhancement of the issue price from Rs. 45 to 50 per seer contributed towards the reduction in consumption. Balaghat has by far the heaviest incidence of consumption per head, and unfortunately the fall (5 per cent) in consumption is less marked here than elsewhere. The high consumption in the past was partly due(as it was also for opium) to the attraction of custom from the Bhandara district. preventive measure four ganja shops were abolished and A closer study of the the measure has had some effect. local conditions with a view to discovering the real reason and remedy for the abnormally high consumption of both gania and opium in Balaghat and the adjoining portion of Bhandara should be made. The consumption of ganja per head is also high in Amraoti, Wardha, Nagpur and Jubbulpore.

- 35. A further reduction in ganja shops from 833 to
 768 was effected during the year. 58 shops were closed in the Central Provinces and 7 in Berar, and all districts except Mandla shared in the decrease. The principal reductions took place in Chhindwara (7), Bilaspur (6), Wardha (6), Nagpur (5) and Chanda (5). Each shop served on an average 130.0 [119.9] square miles and 18,115 [16,701] persons. During the last three years 201 ganja shops were abolished.
- 36. Consumption of bhang rose to 1,783 [1,334] seers—almost the same figure as in 1926. The only districts responsible for a heavy increase are Nagpur (+195 seers), Amraoti (+125 seers) and Wardha (+89 seers). The increase is mainly attributed to the supply of better quality of bhang from the Punjab. In Amraoti there was an additional reason, viz., the local contractor lowered the retail price substantially and pushed up sales in his Marwari community with whom the drug is popular. Elsewhere the retail selling rates remained practically stationary, viz., As. 3 to As. 8 per tola. The number of shops fell to 52 [53], one shop being closed in Jubbulpore.

37. Eleven licenses were issued in six districts and the total quantity consumed was 3,017 [1,520] grains. No case relating to the abuse of the drug came to light. Cocaine smuggling is not suspected anywhere in the Province, but as cases in the adjoining United Provinces are frequent the staff is on the alert.

SECTION VIII.—EXCISE OFFENCES AND PROSECUTIONS.

Prosecutions and convictions.
(Statement VII.)

38. The following statistics reveal the growth of excise crime in the Province:—

	Period.		Nu	۷.		
			Prosecuted.	Convicted.	Imprisoned.	Fines imposed.
1919-20 1923 1925 1927 1928	, .	•••	1,506 2,560 3,610 3,013 3,016	1,235 2,164 3,145 2,501 2,531	71 406 539 397 373	Rs. 24,284 75,274 1,24,586 86,864 84,600

The slight increase of the number of convictions in 1928 must be ascribed to the progressive restrictions imposed and greater activity displayed by the executive staff. The largest number of prosecutions was contributed by Chhindwara (391), Raipur (222), Mandla (223), Chanda (218) and Balaghat (213)—all more or less backward districts. Nagpur and Balaghat showed the highest increase over their 1927 figures and prosecuted 155 [117] and 213 [125] persons respectively; while the fall in Hoshangabad, Buldana, Saugor and Wardha was very marked.

The percentage of convictions to prosecutions was stationary (88). It was highest in Nagpur and Narsinghpur (97) and lowest in Damoh (76), Betul, Akola and Nimar (80).

39. The total amount of fines imposed declined Fines and rewards. slightly to Rs. 84,600 [Rs. 86,864]. (Statement VII.) The six jungly districts, where illicit distillation is rampant, contributed about 50 per cent of the provincial total. As usual, Chhindwara heads the list

and accounted for Rs. 13,035 [Rs. 14,032]. The other contributed more than 5,000 Rs. which and were Mandla, Balaghat, Betul, Chanda A marked increase in the amount of fine occurred in Mandla, Balaghat, Nagpur, Bilaspur and Akola. the last four districts the increase was due to a larger number of cases detected and in Mandla to higher fines per Magistrates. trying the being imposed by case for a striking only districts responsible The 9,271], were Hoshangabad Rs. 2,713 [Rs. Wardha Rs. 1,881 [Rs. 3,705], Seoni Rs. 2,190 [Rs. 3,920] and Bhandara Rs. 3,613 [Rs. 5,388]. Although punishments imposed were generally adequate, instances were not wanting in which undue leniency was shown to the offenders. In Yeotmal in nine cases, and in Chhindwara in 14 illicit distillation cases, low fines were imposed by the trying magistrates. In these and in a few more cases the necessity of deterrent punishments was impressed upon the magistrates concerned by the District Magistrates. The average fine per head amounted to Rs. 39 [Rs. 41].

The amount distributed as rewards rose slightly to Rs. 36,725 [Rs. 35,491]. Rs. 12,113 were paid to the excise staff, Rs. 12,580 to informers and Rs. 12,032 to police and others who helped in detection. In the six jungly districts Rs. 17,283 were spent on rewards. In Betul, Bhandara and Seoni rewards were paid on a more liberal scale varying from Rs. 22-8-0 to Rs. 29 per convicted case of illicit distillation as compared with Rs. 13 to Rs. 17 in the remaining plateau districts. In a few districts, e.g., Buldana, the rewards paid were inadequate, as the Commissioner (Mr. De) has remarked. Nine police officers, five mine managers and 52 malguzars, patels and other helpers were given commendation certificates. In Chanda two village officials were awarded silver bangles in lieu of cash rewards.

Excise and police officials are paid rewards only in deserving cases and not for merely doing their duty. Excise Sub-Inspectors usually have to pay in advance for information. Often they get no return or reimbursement from Government. It is very rare for a Sub-Inspector to average more than Rs. 10 per month as rewards, and this only during his short spells of service in tracts where illicit distillation goes on and if he is particularly vigilant and energetic. Informers and other helpers are rewarded

according to the truth and importance of their reports. They have to run a considerable risk, especially when raids against illicit distillers are made or when important smuggling cases are detected. Unless reasonable rewards are offered to them a large number of criminals will go unpunished. Not only will a considerable loss of revenue result, but consumption (illicit) will increase.

- The number of departmental cases rose to 4,116 [4,026] and the amount of composition fees and penalties imposed under mental cases. the Excise and the Opium Acts to Rs. 44,254 [Rs. 42,914] 14,432 [Rs. 12,227], respectively. and to Rs. average fine per case was Rs. 14-4-0 [Rs. 14]. The most common breaches of rules were (1) delay in the payment of license fee (1,507), (2) failure to maintain, or falsification of accounts (427), (3) dillution (300), (4) unauthorized closure of shops (252) and (5) employment of unauthorized agents (237). Nearly three-fourths of the cases relating to delay in payment (which do not require any detective ability) were contributed by Amraoti (322), Yeotmal (239), Raipur (311) and Chanda (143). If cases under this head are excluded, the only districts showing a marked decrease are Nagpur and Wardha. In Nagpur the decrease is attributed to deterrent sentences imposed in the previous year, and that in Wardha to petty breaches of rules being dealt with by warnings only. Several persons were prosecuted for failure to compound offences. In Raipur alone 77 persons had to be challaned for non-payment of composition fees. In Seoni a mukaddam was awarded a composition fee of Rs. 50 for his failure to report the existence of illicit distillation in his village.
- Offences relating to those from foreign territory to 187 [175] and from outstills and low duty areas to (Statement VII.) 151 [128]. The activity displayed by the Bilaspur staff during the year was commendable as it contributed 81 [38] cases of smuggling from State territory or 43 per cent of the provincial total. The growing disparity in the retail selling prices between British territory and the bordering Indian States, owing to the substantial enhancement of the issue price in the former, has given a fillip to smuggling, with the result that the number of cases has trebled during the last decade. There are indications that the limits of safety have almost

been reached in many parts of the Province and any further enhancement in prices or curtailment in the number of shops will have to be made with caution in the areas surrounded by State territory. The districts of Chanda, Balaghat, Jubbulpore, Amraoti and Yeotmal showed a marked improvement over last year in detection of smuggling from low duty areas. On the other hand, Seoni, Narsinghpur and Nimar reported no case, although in the previous year they had contributed three, six and ten cases, respectively, under this head. This class of offence has been very much facilitated of recent years by increased motor bus traffic.

In the majority of cases quantities seized were small. In Balaghat one case, and in Jubbulpore three cases, were detected in each of which the quantity smuggled was four gallons. In Chhindwara smuggling of low duty liquor for illicit sale at the shops paying a higher rate of duty was very prevalent. Several contractors managed to secure shops in both high and low duty areas in the names of their relatives or servants and carried on illicit traffic to a considerable extent. Two contractors were caught with four gallons each, and a third with as much as 20 gallons, The Superintendent, Excise Crime, of low-duty liquor. discovered at his inspections that several contractors had formed a habit of taking liquor from a warehouse some days after they credited the price. This practice is very objectionable except in distant warehouses. Orders were issued to stop it.

42. Cases of illicit distillation rose to 1,455 [1,405]. In several districts intensive campaigns Illicit distillation. against this form of crime were carried on as in the past five years. The six plateau districts where the offence is rife were responsible for 919 [854] cases, the Chhindwara district having, as usual, topped the list with 343 [364] cases. In the eight cotton districts detection was as good as last year, viz., 435 [429] cases, of which more than half was provided by Chanda and Yeotmal. Chhattisgarh shows a drop to 53 [86] cases. Of the five northern districts which are practically free from illicit distillation, Saugor and Damoh returned no case, Narsinghpur only one, and Jubbulpore and Hoshangabad 34 and 13 cases, respectively. In Jubbulpore the bulk of the cases (29) came from the Bargi and Kundum tracts to which the offence is mainly confined.

The activity and vigilance displayed by the excise staff of the Chanda and Balaghat districts in particular were commendable and many an old offender was brought to book. These districts reached their record figures of 149 and 159 cases, respectively. On the other hand, there was a considerable drop in Bilaspur, Buldana and Yeotmal. In the first two districts the fall is attributed to change of personnel (Sub-Inspectors), while in Yeotmal there was a very great increase (46 per cent) in licit consumption which points to the fact that illicit distillation was probably very

little practised.

During the pursuance of the present restrictive policy, having as its goal ultimate prohibition, there has been a remarkable rise in illicit distillation. In the quinquennium ending 1920-21 the number averaged 471 cases annually. Since then it rose rapidly and reached the record figure of 2,340 in 1925. In the subsequent two years the offence seemed to have abated to some extent—only 1931 and 1,405 cases being recorded. But again in the year under review the number went up. It must be remembered that the cases detected form but a fraction of the cases that go undetected. It is the universal opinion of the district authorities that detection has been rendered very difficult of late owing to the crime being practised in jungles, nalas and other secluded places. The following remarks of the Deputy Commissioner, Betul, on the present restrictive policy are pertinent:—

"The policy rests partly on a cultural basis. Gonds and Kurkus have their own cultures which approve of alcohol. A visitor of the Jail asked one Gond why he committed the offence of illicit distillation. "Other people eat mahua, I drink it", he said. The present pressure towards prohibition is not justified in Betul district."

Moreover, illicit distillation is no longer confined to the backward tracts inhabited by aboriginal tribes, but has broken out in several towns and well-developed areas. During the year three such cases were detected in the heart of Nagpur, five in Jubbulpore, three at Chanda, one at Gondia and three in other towns in the Nagpur district. 17 cases came to light within a radius of 10 miles from Chanda and five within 7 miles from Malkapur in the Buldana district. Illicit distillation is no longer a monopoly of the Gond, but the practice is spreading to other communities also. A few typical cases deserve mention as they indicate the lengths to which consumers are induced

to go now that the price of liquor in towns and welldeveloped areas has been so greatly raised. Liquor was illicitly manufactured by a tenant in a part of a palatial house of a municipal member at Chanda, situated in the heart of the basti. In Balaghat a temperance preacher and an advocate of the "Gondi Dharma Prachar" was prosecuted and convicted for distilling liquor. In the same district four Gonds who used to distil liquor on a very extensive scale in caves within two miles of Baihar town were arrested with cart loads of refuse mahua and complete sets of distilling apparatus. Similarly in a case detected on the outskirts of Jubbulpore the accused was an employé of the local mills, drawing a salary of Rs. 90 a month. In the Chanda district a distilling apparatus was found hidden under water in the bed of a rivulet. a village of the Wardha district nine illicit distillation cases involving as many houses near a liquor shop were detected. These cases appear to be of real boot-legging. Police help was not asked for as a rule unless some danger was apprehended, but it was most readily accorded when required.

The number of dilution cases rose slightly to 300 [295] while cases of short measure Dilution and short or short weight declined to 147 [178]. Jubbulpore, Nimar, Bilaspur and Drug account for a good increase under dilution. The only districts responsible for a marked drop were Nagpur, Mandla and Yeotmal under 'dilution', and Jubbulpore, Akola and Nagpur for the other class of offence. A peculiar case of adulteration of tari came to light in Wardha in which a pot of tari was found containing pieces of bark of three different trees (Rohini, Hiwar and Maharukh). The juice extracted from the bark when mixed with stale and diluted tari rendered it more intoxicating. With a view to check dilution, Sub-Divisional Officers and Tahsildars of ten districts were provided with liquor-testing instruments, but so far as information is available no case of that nature was detected by them. The results of the innovation are differently appreciated, but in general it seems that inadequate use of the instruments was made.

44. Offences relating to hemp drugs totalled 746

Offences relating to [919] of which 446 [549] were infringeintoxicating drugs.
(Statement VII.) ments of license conditions by contractors. The number of cases of illicit

cultivation of hemp plants declined to 47 [81]. In one of these cases detected in the Bhandara district, 17 ganja plants were seized. Cases of smuggling and possession of ganja in excess of the legal limit declined to 83 [120]. A remarkable drop in ganja smuggling cases occurred in Saugor with 6 [27], Hoshangabad 8 [24] and Nimar 12 [27]. The issue price of ganja has been trebled during the last eight years. This has had the inevitable effect of increasing the number of cases of smuggling. 1922, the annual number of cases averaged six. In 1926 they had risen to 119. Since then, owing to special precautions, the number of cases was reduced to 102 in 1927 and to 56 in 1928. Almora ganja (a stronger narcotic) has had to be issued for sale in the border shops of the Buldana and Nimar districts. This, together with the closure of one shop and the removal of two others of the Khandesh district, has succeeded in reducing the smuggling of Nagar ganja in the west of the Province. Raipur and Jubbulpore have asked to be supplied with Almora ganja to enable them to combat the smuggling of Buluchar ganja and charas respectively, but this has not The quantity of at present been considered necessary. ganja seized was 14 seers and 70 tolas [19 seers and 58] tolas]. The total abolition of charas in this Province with effect from January 1925 has given an incentive to smuggling and the number of cases detected rose from 71 in 1925 to 145 in 1928. The quantity seized was nearly 13 Jubbulpore (43), Saugor (24), Nagpur (34) and Hoshangabad (12) account for three-quarters of the total. Indian troops are stationed in each of these districts. Charas is in great demand, especially among Punjabis and the sepoys of the Indian Army, and it is imported principally from the Bundelkhand States and jagirs. A special letter on the subject was addressed to the Excise Commissioner, United Provinces, who was good enough to issue instructions to his staff and promise co-operation. An extra Sub-Inspector has also been posted to Jubbulpore for special duty in detection of charas smuggling. Several important captures of both ganja and charas were made at Nagpur and Jubbulpore, some of which deserve special mention:

A cloth merchant, Marwari by caste, was arrested on his arrival from Delhi at the Nagpur Railway station with 2 seers 35 tolas of charas. He was sentenced to six

months' rigorous imprisonment.

'A Muhammadan of Allahabad was detected at Jubbulpore in possession of two seers of charas. He was sent to jail for four months and fined Rs. 100.

A Brahmin of Jubbulpore was arrested with one seer and seven tolas of State ganja. He was sentenced to three months' rigorous imprisonment, but in appeal the sentence was commuted to a fine of Rs. 100.

A Kori of Chitrakot State and a Muhammadan Fakir were detected at Nagpur with 1 seer and 28 tolas and 1 seer and 49 tolas of charas, respectively. They were sentenced to six months' rigorous imprisonment each.

A Bania of Pamai in the Gwalior State was detected at Saugor in possession of five seers of foreign ganja. He was fined Rs. 700.

The total number of offences reported under the Opium Act was 1,263 [1,358], of which Offences under the 828 [855] were breaches of license Opjum Act. (Statement VII.) conditions by contractors. Madak cases rose to 72 [52]. Increased activity was shown by the staff in Nagpur and Bilaspur, the former having detected 15 [7] and the latter 7 [1]. Saugor also contributed 4 [nil] cases. Narsinghpur and Balaghat, where the habit is deeply rooted and is practised on a large scale, detected only two and one case, respectively. Cases of unlicensed sale and possession in excess of the legal limit remained practically stationary, viz., 38 [39] and 248 [262], but there was a marked drop to 71 [143] under smuggling. The difference is fully accounted for by a large decrease in the number of cases in each of the four districts where opium-smuggling is rife, viz., Hoshangabad 20 [55], Nimar 24 [36], Saugor 9 [26] and Bhandara nil [9]. The first three of these districts, which are exposed to smuggling, require stricter supervision on their borders. Neither Nimar nor Saugor have explained the remarkable decrease in detection of smuggling, while Hoshangabad attributes it partly to deterrent sentences having been passed by magistrates and partly to wider knowledge of, and acquiescence in, the local regulations which were introduced in 1926 to prevent private import of opium and ganja from across the border, even within the limit of individual possession ($\frac{1}{2}$ tola). The second of these reasons is probably sound, for the number of smuggling cases was abnormally high in the Nimar and Hoshangabad

districts in 1926 and 1927 (the new regulations were introduced from January 1st, 1926), the combined excess over 1925 being 45 cases in 1926 and 68 in 1927. The figures illustrate the necessity for proclaiming widely any material changes in the law or local regulations. Moreover, in both Nimar and Hoshangabad the consumption of opium remained practically stationary in spite of the rise in the issue price. The inference therefore is that there was in fact probably not much smuggling, and so the fall in detection cannot be attributed to slackness on the part of the In Saugor, however, there was a decrease of nearly 13 per cent in consumption which is probably not fully accounted for by the scarcity which prevailed and the closing of the Katra shop. The large fall from 26 cases to 9 (the lowest number for many years) is, therefore, un-The reduction from nine cases to nil in Bhandara is the very satisfactory result of the closure of three more of the shops of the Balaghat district adjoining Bhandara, where (owing to lower license fees) opium was being retailed at cheaper rates. Owing to the issue price being higher in the Central Provinces than it is in the surrounding territory, no opium is smuggled out of the Prov-There is no reason to believe that it is smuggled into the Province, for local consumption, on a large or organ-But sometimes opium is smuggled through the Province, and some important seizures have been made.

The most important cases of the year were the following:—

Two Brahmins—one of Bulandshahar district and the other of the Alwar State—were arrested with 4 seers and 62 tolas of foreign opium and 9 seers and 6 tolas of Gwalior State opium, respectively. They were sentenced respectively to six months' rigorous imprisonment and a fine of Rs. 500 and to nine months' rigorous imprisonment and a fine of Rs. 500. The contraband was intended for Madras. One Muhammadan of Bombay was caught at Khandwa with 4 seers and 16 tolas of State opium and was sent to jail for nine months and fined Rs. 50. Two bundles, one containing 5½ and the other 17½ seers of opium, were found in a carriage of the B. B. and C. I. Railway at Khandwa railway station. Two parcels despatched by post from Pali (Marwar) to Rangoon were found, on being opened at Nagpur, to contain 10 seers and

77 tolas of State opium respectively. In none of these cases could any clue of the culprits be obtained. Recently: the Railway Police at Khandwa succeeded in rounding up a gang of five smugglers with 2 maunds and 13 seers of opium. The contraband was being taken to Calcutta.

- Twenty-three cases of thefts of excisable articles Their of excisable were reported from 12 districts, involv- $\frac{47\frac{1}{2}}{2}$ gallons of country spirit, one gallon of tari, 3 seers of opium and $2\frac{1}{2}$ seers of ganja. Important thefts of liquor from licensed shops were reported from Buldana (9 gallons), Mandla (8 gallons), Betul (8 gallons), Wardha (5 gallons and 40 drams) and Yeotmal (4 gallons). In none of these cases except the last could the culprits be traced. In Yeotmal the stolen liquor was recovered and the thieves were suitably punished. In Nagpur two persons were caught stealing 6 bottles of tari from trees, of whom one was sentenced to three months and the other to six months. One seer of opium was stolen from licensed shops in Bilaspur and Yeotmal districts, and one seer of ganja from a shop in Buldana. In spite of the efforts of the police, no clue of the offenders in any of these cases, could be found. Two cases of extraction of ganja (58 tolas in one and 24 tolas in the other) from consignments while in transit from Khandwa to warehouses were reported from Bilaspur and Drug districts. In Nagpur 44 tolas of ganja was stolen from a liquor shop in which it was illegally kept by a ganja vendor. Other thefts were of a petty nature.
 - Eight [21] cases of assault on Excise Officers were reported from 6 [10] districts, but in no case was grievous hurt caused to In Bhandara an Excise Sub-Inspector was any one. prevented from taking a search in an distillation case by a crowd of about 20 persons for which their two ring-leaders were prosecuted: and fined. In the district same another Sub-Inspector and his party while searching for illicit distillation were threatened with assault by several persons with sticks in their hands. The party had to abandon the Four persons were challaned and sentenced to four months' rigorous imprisonment each. In Balaghat two Excise Sub-Inspectors were assaulted, one by a ganja vendor and his wife in the course of shop inspection and the other while making a search for illicit distillation. All-

the six assaulting persons in the latter case were sentenced to different terms of imprisonment. In Drug, Hoshangarbad and Yeotmal there were minor cases of assault.

SECTION IX.—GENERAL ADMINISTRATION.

48. The important changes in the excise administration during the year are summarized below.

(1) COUNTRY SPIRIT.

- (1) The issue price was further enhanced in portions of twelve districts.
- (2) The issue of 45° U. P. liquor was restricted to only 6 [8] shops on the Indore border in the Khandwa tahsil. It was discontinued to the shop at Khamgaon in the Buldana district and stopped altogether in the Seoni district.
- (3) 121 shops for the retail vend of country spirit were closed.
- (4) In 31 [16] towns shops were licensed only for the exclusive sale of country spirit in sealed bottles for consumption off the premises.

The total number of towns in which country spirit in sealed bottles was made available was 35 [25].

The rate paid to distillers for the cost of bottles and for filling, sealing and labelling was reduced from Re. 0-2-6 to Re. 0-2-3 per bottle at the Nagpur warehouse, and from Re. 0-2-3 to Re. 0-2-0 at the rest of the warehouses in which bottling operations were carried on.

(2) TARI.

From the 1st October 1928 the rate of tree-tax was raised to Rs. 2 [Re. 1] per tree in the Sausar tahsil of the Chhindwara district and to Rs. 4 [Rs. 3] in the Yeotmal, Kelapur, Wun and Darwha taluqs of the Yeotmal district. The tree-tax system was extended to the Pusad taluq of the Yeotmal district with a rate of Rs. 2 per tree.

(3) FOREIGN LIQUOR.

The number of F. L. 2 ("on") licenses was reduced to 3 [8] and that of F. L. 1 ("off") was raised to 36 [34].

(4) OPIUM AND HEMP DRUGS.

The rate of issue price of opium and ganja was raised to Rs. 85 [80] and Rs. 50 [Rs. 45] per seer respectively.

The rate of cost price at which Government purchased opium from Ghazipur was reduced to Rs. 23-5-0 [Rs. 26] with effect from the 1st April 1928.

The age-limit of persons who are not permitted to enter an opium shop or to whom opium cannot be sold was raised from 18 to 20 years.

The number of shops for the retail vend of opium, ganja and bhang was reduced to 876 [934], 768 [833] and 52 [53], respectively.

- 49. The Excise Intelligence Bureau in charge of the Superintendent, Excise Crime, collected and circulated information regarding provincial excise arrangements and cases of importance under the Excise and Opium Acts. The Excise Supplement to the Criminal Intelligence Gazette was as usual issued regularly.
- officers, except Messrs. Fraser (Betul),

 Touring of District Excise Officers and Naraindas (Akola). Both these officers suffered from illness and were only able to average nine and eight days' touring respectively, per month. All Assistant District Excise Officers toured sufficiently.
- 51. A session of the Training School was held dur-Excise Training ing the year from the 20th February 1928 school. to the 1st August 1928, and eleven probationers were trained. The standard of the recruits was fair.
- 52. A District Excise Officer and an Inspector of Nagpur, who were convicted in 1927 for receiving illegal gratifications, were dismissed in 1928. A departmental enquiry against another District Excise Officer of Yeotmal, who had been prosecuted on a similar charge but acquitted, resulted in his compulsory retirement. A third District Excise Officer remained under suspension pending the

result of his appeal against conviction on a similar charge. His appeal has failed and he has been dismissed. same case an officiating Inspector and a Sub-Inspector, who were also charged with receiving illegal gratifications, absconded and their services have been dispensed with. One Sub-Inspector was suspended for misconduct and he has since been dismissed. One Sub-Inspector, who was convicted in the lower court for extortion, was acquitted on appeal by the Additional Judicial Commissioner. He was dismissed but reinstated on appeal. Another Sub-Inspector, who had been dismissed for taking bribes, was also reinstated on appeal. A third Sub-Inspector who was suspended for taking bribes, was reduced in grade; while a fourth one, who was prosecuted for breach of trust in respect of warehouse liquor in Yeotmal district, was acquitted and has been reinstated since. Three Sub-Inspectors died and one resigned. Two Sub-Inspectors retired.

- 53. Mr. G. P. Burton was in charge of the department throughout the year. He spent 108 days on tour and inspected all district excise offices. Mr. Eames, Distillery Expert, spent 102 days on tour and inspected three distilleries and 34 warehouses. He also carried out the audit of the Nagpur Excise Stores and was on leave for 20 days, from the 21st August 1928 to the 10th September 1928. Mr. Vanjari, Superintendent, Excise Crime, spent 73 days on tour and inspected 21 warehouses and one distillery.
- 54. The following District Excise Officers have been commended by their Deputy Commissioners for good work during the year:—
 Messrs. Munshi (Nagpur), Tulsidas (Chanda), Niranjansingh (Yeotmal), Scutt (Jubbulpore), Chitnavis (Nimar), Byramji Sahu (Mandla), Vishambar Sahai (Bhandara), Rangiah Naidu (Bilaspur), Alphonso (Wardha), Tipnis (Amraoti) and Rameshsar Dayal (Saugor).

My predecessor, Mr. Burton, has left on record his appreciation of another year's good work done by Mr. Eames, Distillery Expert, and Mr. Vanjari, Superintendent, Excise Crime. Mr. Eames has now proceeded on leave preparatory to retirement after 34 years' service in the country, 10 of which were spent in this Province. His ability and technical knowledge have been

invaluable to the department, and his assistance and advice have been ungrudingly given at all times. I desire to add my appreciation to that recorded by my predecessors. My thanks are due also to Mr. Vanjari, who has rendered valuable assistance in the drafting of this report

G. C. F. RAMSDEN,

Excise Commissioner, Central Provinces and Berar.

STATEMENTS.

- A.—Comparative statement showing consumption and Excise Revenue during the years 1927 and 1928.
- B.—Statement showing consumption of Opium in the Central Provinces and Berar for veterinary purposes during the year 1928.

Imperial—

- I.—Revenue for 1928.
- II.—Expenditure for 1928.
- III.—Shops and licenses for the year 1928.
- IV.—Consumption, rates of duties and prices in the year 1928.
- IV-A.—Imports and exports of excisable articles of different descriptions from and to other British Indian Provinces (a) on payment of duty and (b) in bond in 1928.
 - V.—Number of shops and incidence of consumption and taxation during the year 1928.

Provincial-

- VI.—Statement showing demand, collection, remissions and balances in respect of retail license fees during the year 1928.
- VII.—Classified statement of offences against the Excise and Opium Laws reported in the year 1928.
- VIII.—Cultivation of ganja in the Nimar district and transactions at the Khandwa ganja store-house in the year 1928.
 - IX.—Statement showing the consumption of country spirit, license fee demand, issue price rates, incidence of taxation and the rates of retail price for different areas under the supply system in each district of the Central Provinces and Berar, for the year 1928.
 - X.—Statement showing convictions for drunkenness in the municipal areas during the year 1928 and two previous years.
- XI.—Statistics of retail vend and consumption of the spirits and fermented liquors during the year 1928.

COMPARATIVE STATEMENT A.—Showing consumption and Excise Revenue during the years 1927 and 1928.

Side head.	Excise	year.	Percentage
Side nead.	1927.	1928.	of variation.
, I	2	3	4
	Rs.	Rs.	
Revenue.	`		}
Country spirit (deducting refunds).	59,99,081	60,54,431	+0.0
Tari	5,05.972	4,94,013	-2.4
Foreign liquor	2,42,497	2,48,315	+ 2.4
Opium (excluding cost price)	30,93,548	31,91,304	+3.3
Hemp drugs (excluding cost price).	14,07,337	14,50,641	+3.1
Other revenue	55,934	56,682	+1.3
Total	1,13,04,369	1,14,95,386	+1.7
CONSUMPTION.			
Country spirit (proof gallons)	4,51,849	4,70,970	+ 4'2
Tari (gallons)	8,45,441	10,12,585	+ 19.8
Foreign liquor—	·	,	
(a) Spirits (proof gallons)	13,818	15,391	+11'4
(b) Wines (gallons)	1,632	1,457	- 10.
(c. Malt liquor (gallons)	1,55,559	1,32,268	1 - 15°C
Opium (seers)	25,046	23,492	-6.3
Hemp drugs (seers)	20,566	20,380	-0.0

STATEMENT B.—Showing consumption of opium in the Central Prozinces and Berar for Veterinary purposes during the year 1928.

-	,	0	pium		Remarks.
- (1928	Lb.	oz.	grs. 360	-
Consumption {	1927	, o .	1	35	

STATEMENT I.—(IMPERIAL.)

ŚTATE

Rėvenu_e

(Figures in columns 2 to 43

	. [_		" C	Country epicit	s.	·
Name of district.	•	Duty on distillery spirits.	Fees from distil- leries.	Licence fees for sale of distillery spirits.	Total receipts from distillery spirits.	Receipts from outstill and other system.
		2		4	5	6
		Rs,	Rs.	Rs.	Rs.	Rs.
	-	_		2,05,056	6,17,528	i
Nagpur Bhandara	.***	1,62,979	***	1,36,710	2,99,689	•••
Nagour Chanda	•••	2,56,743		1,68,720	4,25,463	3,593
Division, I Wardha	•••	1,18,657	•••	64,817	1,83,474	131393
Balaghat		1,12,803	•••	71,994	1,87,797	•••
[]ubbulpore	••	3,00,858	. 100	96,726	3,97,714	***
Jubbul- Saugor pore { Damoh	••••	37,796	***	20,782	58,578 9,336	•••
Division. Seoni		. 5,711 54,957	100	38,126	93,183	***
Mandla	er se :	87,779		62,745	1,50,524	40,387
[Betul	***	2,02,981	100	1,31,829	3-37,910	·
Net- Chhindwara budda Hoshangabad	***	1,32,609	••	83,507	2,16,116	•••
budda Hoshangabad Division. Narsinghpur	1*	57,613	***	37,908	95,521	•
(Nimar	***	17,574 2,12,095	•••	7,321	24,795 3,17,874	***
						
Chhat. Raipur			1			_
Chhat: Raipur ti garh Bilaspur	ر ••	1,92,676	***	80,677	2,73,353	44,859
Division. Drug	••	1,15,092 56,718	•••	78,000	1,93,092	
L.		20.7.0	•••	23,399	80,117	2,351
Total for Central Province	19:8	25.37,143	500	14,24,621	39,62,064	91,230
•	1927	21,92,124	300	15,26,116	40,18,540	97,624
(Amraoti		7.02.84				
Berat Akola	••	2,92,841 2,91,221	100	1,07,130	489,971	***
Division. Buldana	•	2,09,557		1,77,984 1,48,081	4,69,305 3,57,638	•••
(Yeotmal		4,58,042		2,37,332	6,50,374	***
Total for Berar	§ 1928	12,51,661	100	7.55.527	20,07.288	
- VILLED DEIAF	{ 1927	10,79,651	100	8,09,6.14	18,89.395	
Grand Total	(1928	37,88,804	400	21.80.148	59,69,352	91,230
orang lucki	4 4 (1927	35,71,775	400	23.35 760	59,07,955	97,624.

MENT I .- (IMPERIAL)

for 1928.

and 47 are gross)

_	1	Country ferm	ented liquors	·	-	Malt liquor	s.
Total receipts from country spirits.	Tari tree tax receipts.	Other receipts from tari (license fees, etc.).	Receipts from country fermented liquors, all kinds, other than tari and malt liquors.	Total receipts from fermented liquors, other than malt liquors.	Duly on beer manufac- tured in India.	License fees for sale of beer manu ac- tured in India or else- where.	Totai receipts from beer.
7	<u> </u>	9	10	11	12	13	14
Rs. 6,17,528 2,99,689 4,29,056 1,83,474 1,87,797	Rs. 32.364 7,090 56,136	Rs. 55,921 10,735 15,184 85,657	Rs	Rs. 88,285 10,736 22,274 1,41,793	Rs.	Rs. 16,398 455	Rs. 16 398 455
3,97,714 58,578 9,336 93,183 1,40,911		8,340 2,859 	•••	8,3 to 2,859 	** *** *** ***	 128	128
3,37,910 2,16,116 95,521 24,795 3,17,874	 1,513 	1,540 9,872 3,618 		1,549 11,385 3,618 	*** *** *** ***	194	
3,18,252 1,93,092 82,468		5,354 713 1,015	100	5,354 713 1,015	•••		
40,53,294	97,103 86,781	2,11,999		3,09,102		17,341	17,341
4.82,971 4,69,305 3.57,638 6,90,374	28.842 18,816 5,955	56,966 34,757 2,558 37,007		85,808 53,583 2,558 42,962		**************************************	***
20,07,218	53,613	1,31,293		1,84,911	140		
18,89,395	48,378	1,24,193		1,72,571			
60,60,582	1,50,716	3,43,297	· _	4,94 013		17,341	17.341
60,05,559	1 35,159	3,70,813		5,05,972	•••	•••	***

(Figures in columns 2 to 43.

					0	
÷				spirits (foreig an beer, medi		.\$
		· †·	wines an	d commercial	spirits).	
		· }-	- 1	ï		-
		1	Duty on	License	}	
*			win's and	fees for	∦,	
			spirits	sale of	1	Total of
Na	me of district.	1	manu-	foreign	Total of	columns 7,
		Į.	factured	liquors	columns 15	11, 14 and
			in India	generally,	and 16.	17.
		- 1	and	whether	a [•
]	classed as	imported		
			foreign	or manu-	"	• • •
		1	liquors.	factured		
	•	į		in India.		
	1		15	16	17 .	18
	<u> </u>			<u> </u>	<u>_</u>	
		}	Rs.	Rs.	Rs.	Rs.
	(Nagpur	,,,	71,160	34,862	1,06,022	8,28,233
	Bhandara		1,148	1,224	2,372	3,13,252
Nagpur	Chanda		505	633	1,138	4,52,468
Division.	Wardha	,	746	1,459	2,205	3,27,472
	Balaghat	•••	359	194	553	1,88,350
	[]ubbulpore		9,698	20,016	29,714	4,35,768
Jubbul-	Saugor	• [2,463	1,150	3,613	65,050
bone .	Damoh	•••	230	162	392	9,728
Division.	Seoni .	g++1	,0		. 39-	93,183
014131017	Mandla	••	161	405	570	1,91,609
		<u></u>				
	Betul	••	***	444	444	3,30,901
Ner-	Chhindwara	***	459	833	1,292	2,28,987
budda	Hoshangabad	**	7,410	2,697	10,107	1,09,246
Division.	Narsinghpur		•	ĺ		24,795
-	Nimar Nimar	***	1,605	2,770	4,375	
	(3,33,430
ė.	Raipur	***	••• -	2,877	2,877	3,25,48
Chhat- tisgarh -	d Bilaspur	. •••	809	3,953	. 4,762	1,98,56
Division.	į]	ł	٠.	
	. (Drug			287	480	84,129
•		1928	- 96,949	73,967	1,70,916	45,50,65
Cotal for C	Central Provinces.			\ 	\ 	
	•	1927	82,689	95,380	1,78,069	46,27,634
	(Amraoti		16,920	17,100	31,020	6,09,79
Berar	Akola	••	6,455	10,100	16,555	5,39,44
Division.) Buldana		3,671	4,780	8,451	3,68, 6 4
	(Yeotmai	***		Pho.	***	7,33,33
<u> </u>		<u> </u>				
Total for I	Berar		27,046	31,980	59,026	22,51,22
		1927.	23,982	39,701	63.683	21,25,64
C=0=4 ~	'atal	1928	1,23,995	_1,05,947	2,29,942	68,01,878
Grant T	UCRI	1927	1,06,671	1,35,081	2,41,752	67,53,28

Revenue derived from excisable

MENT I.—(IMPERIAL.)
for. 1928.—(Contd.)
and 47 are gross.)

Receipts f	rom commerc spirits and	cial spirits is medicated v	ncluding den vines.	atured	Sale-proceeds	of Excise opium
Duty on spirits used in manufacture of medicines and on rectified spirits and absolute alcohol used for medicinal purposes.	Duty on spirits used for other commercial scientific or industrial purposes.	License fees for medicated wines.	License fees for commer- cial spirits.	Total of columns 19 to 22,	Cost price.	Duty.
19	20	21	23	23	. 24	25 .
Rs. 183 	Rs.	Rs. 180 30 	Rs. 30 5	Rs. 393 30	Rs 32,731 22,039 10,670 21,590	Rs. 83,22; 56,05; 26 98; 54,49; 86,81
***	***	 15	170	170 15 15	34,206 16,948 7,488 2,626 17,254 13,363	45,00 - 17,03 - 5,97 - 43,866 - 33,91
204 444 407	***	30	30	30 30 30	5,406 15,511 10,307 *466 18,209 9,254	13,723 39,230 26,133 *1,134 45,549 22,633
***	•••	35 30 15		30	.63,797 *66,912 30,213 *17,412 40,290	1,55,284 *1,52,888 76,556 *41,563 1,02,086
183		389	235	807	3,71,892 *84,790	9,14,572 *1,95,585
		390	250	640	4,33,498 91,442	, 8,70,401 1,73,813
		30 15 15 105	60	90 15 15 105	62,331 60,398 55,640 26,841	1,53,227 1,17,127 1,26,260 67,958
		165	- <u>60</u>	225	2,05,213	4,84,572
183		554	295	1,032	5,77,105	14.19.144 *1,95.585
		435	310	745	6,61,622	1,73.843

			Op	ium.	
Name of district.		Duty on opium other than Excise opium.	License fees for the sale of opium (wholesale and retail).	Fees for morphia licenses and for permits for manufacture and sale of medicinal preparations of opium (druggists permits).	Total receipts from opium.
1		26	27	28	29
Nagpur Bhandara Chanda Wardha Balaghat		Rs.	Rs. 1,31,203 80,155 29,944 67,190 80,200	Rs. 19 2	Rs. 1,31,222 80,155 29,94 (67,192 80,200
bbulpore Saugor Division, Seoni Mandla	 		35,771 13,083 6:3:0 33,213 19,545	5	35,776 13,083 6 350 33,213
Betul Chhindwara Verbudda Hoshangabad Division. Narsinghour	4. 	220 500 400	14,875 41,221 21,319 28,691		14,675 41,221 21,319 28,691
Raipur Chhattis- Bilaspur garh .		***	28,987 1,62,646 1,10,464 84,611	***	1,62,646 1,10,464 84,611
	(1928		9,89,468	26	9,89,49
otal for Central Provinces	{ 1927	***	9,89,331	11	9;82,34
Berar Amraoti Akola Division. Buldana Yeotmal			1,86,085 1,67,807 1,42,493 90,6,2	,,,	1,86 o86 1,67,801 1,42,49 90,69
Total for Berar	{ 1928 . 1927		5,87,077		5,87,08
Grand Tatal	(1928		5,86,16 ₅ 15.76,545	. [5,86,16 15,76,57
Grand Total	₹ 1927		15.75,496	12	15,75,50

MENT I:—(IMPERIAL.)

for 1928.—(Contd.)

and 47 are gross.)

₩					Hemp d	rugs.	• •			
en <u>T</u>		,	Sale pr	oceeds.			License fees	wholes	ale and ret	ail from
	Ga	nja.	Cha	ras.	Bh	ang.				Medi- cinal- prepa- rations
	Cost price.	Duty.	Cost price,	Duty.	Cost price.	Duty.	Ganja.	Cha- ras.	- Bhang.	of hemps drugs (drug-gists permits).
	30	31 -	32	33	3+	35	36	37	J8	39
	Rs. 3,533 2,120 1,045 2,592 3,478	Rs. 67,251 40,293 19,848 49,297 66,140	Rs.	Rs.	Rs. 1,130 66 364 38	Rs. 2,825 165 910	Rs. 48,451 30,880 11,893 26,145 35,916	Rs.	Rs. 2,638 550 1,180	Rs.
	2,882 810 568 1,695	54,853 15,390 10,804 32,223 25,740			356 40 20 21 38	897 100 50 60	39,950 10,509 7,151 18,260 14,225		1,240 220 250 170 155	*** *** ***
,	670 1,667 925 *50	12,749 31,683 17,617			110 80 98	275 200 245 380	6,010 16,546 10,343		340 250 215	***
-	873 1,235	16,583 23,465			100	250	13,046		630	
-	3,096 *1,980 3,608	58,824 *7,220 68,560 *5,937			*110 114 *140 64	605 *25 285 *200 160	25,516 49,264 1 2, 979		1,265 635 105	
	2,155 34,305 *3,3 \3	-6,52,279 *13,157		***	3,036	7,597	3,99,099		10,625	
-	36,780 *3,836	6,25,283 14,664			2,341 *370	5,853 325	4,14,851		13,674	
	4,645 3,143 2,050 2,348	88,210 59,715 38,950 44,726	***	***	408 90 34	1,048 225 85	51,863 31,580 20,630 29,023	000 000 000	1,000 226 318	***
_	12,186	2,31,601			532	1,358	1,33,156		1,544	··· ,
-	11,295	1,92,015			306	765	1,38,095		1,812	***
	46,492 *3,343	8,83,880		3,568 8,955		8.955	5,32,255		12,169	·
_	48,075 *3,836	8,17,298 *14,661	•••	***	2,647 *379	6,618 *325	5,52,946	•••	15,486	

(Figures in columns 2 to 43

			Hem	p drugs.		1
Nan	e of district.		Warehouse dues.	Total receipts from hemp drugs.	License fees for sale of cocaine and its allied drugs.	Fines and forfeitures.
			•			
	1		40	41	42	43
Nagpur Bh Division Ch	agpur andara anda ardha	•••	Rs.	R s. 1,25,828 74,074 32,786 80,488	Rs. 25 5	Rs. 720 168 404 285
	laghat bbulpore	.,.	•••	1,05,792	20	791 324
. pore € ₹ D: Division. Se	ugor amoh eoni andla	6) 600 601	*** *** ***	27,069 18,843 52,432 41,607	5 	469 53 91 500
	etul hhindwara oshangabad			20,154 50,526 29,443 *50	10.	35 180 475
N	arsinghpu r imar	 		30,560 38,726		105
Chhat- I	aipur ilaspur	•••	•••	99,548 *9,335 \$,22,466 *7,590		1,795
(D)	rug			56,412		1,225
	ntral Provinces			*16,975		9,092
	- 	1927		10,98,782	60	8,594
Berar 4 A	Amraoti Akola Buldana Yeotmal	•		1,47,17 94,979 62,129 76,099	? š	2,16; 940 840 2,765
Total fo	or Berar	{ 		3,80,377		6,720
·—-	· 	(1928		3,14,286	85	15,812
Grand	Total	{ 1937 .		*16,975 14,43,076 19,19	60	13,350

* Revenue derived for excisable †Cost of opium supplied † This includes Rs. 87,478 for

MENT I.—(IMPERIAL.) for 1928.—(Concld.) and 47 are gross.)

under Chapter	ment com takings to a sof the ode applic	which Account	-	-	Deduct fa	om column 48.	
Re- coveries of in- vest- ments in-	Re- coveries of indirect charges from—	Profits from—	Miscellaneous.	Grand Total of columns 1 to 47.	Refunds	Expenditure as per Statement II.	Total not Excise revenue in the year.
44	45	46	47	48	49	50	51
Rs.	Rs.	Rs.	Rs.	Rs.	Rs.	Rs.	
		1	3,679	12,06,054	800		Rs.
***	*** /	•••	2,007			1 4	10,50,353
***	***	***	3,345	5, 47,773 5,56,603	63		5,05,070
449	· · · ·	***	2,07 7	5,53,642	59 , 6 36	51,348	5,05,156
, •••	"		1,276	4,97,431	221	39,666 56,056	5,13,340 4,41,154
							· ———
*** .	***	• • • •	1,283	6,35,483	1,270		5,81,075
***	***	•••	2 7 68	1,30,226	***	22,774	1,07,152.
***	···	•••	800	43,657	746	13,988	29,669
•••	***	· •••		2,40,854	27		2,08,077
			1,735	3,02,280	215	48,393	2,53,672
••		. •••	1,537	3,95,733	120	-40,427	3,55,186
***	•••	•••]	1,61 <i>7</i>	3,77,302	189	49,369	3,27,711
***		•••	779	1,97,734	. 107	29,731	1,67,8,6
	1	i		*1,650		†466	*1,184
***	•••	•••	115	1,48,024	7	29,846	1,18,171
•••	<u> </u>		1,459	4,34,77 +	51	63,145	3,71,578
***	***	•••	2,470	8,12,053 *2,29,135	50	1,12,192 †68,010	6,99,811
	640	•••	1,719	5,41,222	741	66,130	4.74,351
	-	,	•	*66,565		†17,412	49,153
***	***	•••	1,497	3,70,252	247	59,512	3,10,493
7. ,	•••	•••	27,590	79,91,097 *2,97,350	4,803	9,66,006 †85,888	70,20,288
				-197155*			
400	,		31,069	80,60,020	4,524	10,80,650	69,74,846
<u>.</u> 				2,841480		191,142	•1,93,038
:			3,922	11,64,801	977	86.716	10,77,108
•••		411	2,350	10,03,071	62	87,878	9,15,131
- "	***		868	7,56,890	130	72,467	6.8 4,293
•••		•••	6,075	10,03,876	179	53,900	9,49,797
		•••	13,215	39,28,639	1,348	3,00,961.	36,26,329
			11,455	37,74,339	1,954	3,61,599	34,10,786
	-		~	1.10 10 725	6,151	12,66,987	1,08.46,817
	***	•••	40.805	1,19,19,735 2,97,350	0,101	†85,888	2,11,462
•••	`	••	42,524	1,18,34,359 *2,84,480	6,178	14,42,249	1,03,85,632 1,93,038

article issued to States. to States.
Superlatendence.

STATEMENT II.—(IMPERIAL.) Expenditure for 1928.

			Pay of	Allow-	Դ Supp	olies and vices.	Contin- gencies and		Cost of opium	Cost of		Cost of	Assign- ments	Governm mercial takings t chapter	under- o which a of the	
	Name of dist	rict.	officers and establish-	ances other than rewards.	struc- tion and	Other	special charges cther	Rewards.	supplied to the Excise	ganja pur- chased.	charas pur- chas-	bhang pur- chas-	and com- pen-	Accoun app	t Code lies.	Total charges.
1			ment			çharges.			Depart- ment.		ed.	ed.	sations.	Invest- ments in	Loss on	
-	1.		2	3	4	5	6	7	8	9	10	11	12	13	.14	15
_			Rs.	Řs.	Rs.	R's.	Rs.	Rs.	Rs.	Rs.	Rs.	Rs.	Rs.		ş	Rs.
S	aperintendenc	ce‡.	74,228	6,338	100		6,912				***		·	•••	•••	87,478
	Nagput	***	31,287	5,735	44-	133	3,227	2,295	24,746		•••		,		•••	67,423
Da.	Bhandara		₹3.479	,3,515	***	115	709	2,793	22,029		•••	*			••••	42.640
Nagpur	Chanda	•••	30,328	7.959		107	1,493	1,906	9,555						*~~	51,348
8e Z	Wardha		14,462	5,466		1 18	1,106	1,084	17,430		***	•••			***	39,666
	l LBaloghat		14,977	3,591		118	106	2,063	34,206	,			x			56,056
	Jubbulpore		26,167	4,615	•••	36	3,008	2,280	16,948	•••		***	84		•••	53,138
5	Saugor	. <u></u>	10,750	2,811		36	798	457	7,800			٠٠.	122			22,774
Jucouipore Da.	Damoh		9,283	2,244			663	238	. 1,560	***		100,	***		•••	13,988
	Seoni		14,253	2,917	•••	66	1,080	574	13,820		, 	•••	•••	X 101		32,750
	Mandia		^{25,57,1}	5,303	60	103	·2,364)	2,085	12,907	, f	:.			ļ <u>.</u> .	· · · ·	48,393

													. 4	,		1
- 1	Betul	۱	23,719	5,504	•••	21	1,936	3,811	5,405	[, ., .]	,		·	1	•••	40,127
5	Chhind	wara	24,315	6,500	181	,·	1,764	5.757	10,852	\	.940	***	•••	•••	, 191	49,369
3 {	Hoshar	gabad	i2,486	4,011	400	C4	849	809	.11,512			3 /	100		•••	29,731
Neronaga	Narsin	ghpur	8,435	1,971	***	67	576	.737	†466 18,060	/					***	†466 29,84
4	Nimar		21,244	4:719	•••	56	1,730	.1,353	8,955	*23.524	,	*1,018	1 545	,		63,145
· ·	Raipur		33,225	6,745	432	833	2611	956	67,≏go		,		5	400] .	
: { 5 } 1 }	Bilaspu	ır	25,580	6,276	***	248	2,366	1,338	†68,010 30,282	ĺ			444		. ***	1,12,192
֓֞֟֞֓֓֓֓֓֓֓֓֓֓֓֓֓֓֓֓֓֓֓֓֓֓֓֓֓֓֓֓֓֓֓֓֓֓	l Drug	,. .	17,654	4,704	2,958	202	1,171	685	117, 112 32,158					, , , ,	***	66,130 †17,412
		f1928	4,31,513	91,024		2,323		31,421		00.54		-				59:512
To	otal for Central		414.12.2	91,024	.1031	13.3	·35,204	3,1121	3,45,596 †85,888	23,524	"" :	i'018	,7Ŝ2	40.	•••	9,66,006
fr	avinces	1927.	4,25,783	93 871	3,518	3:438	31,966	28,820	4,52,935 †91,442	37,768	715	507	2,044	111	A44	10,80,650
	. <i>p</i> .	Amraoti.	24,672	8,914	•••,	3,38	2,651	971	49:170	,.,	.,.		•••			86,716
	Serar }	Akola	22,169	7,010	***	360	1,684	1,9 55	54,600					.00 5	•••	S7, S7
Di	visioņ. j	Buldana,	17 976	7,055		311	1,737	648	45,210	400,	·		***	•••	•••	1 .
	- (Yeotmal.	25,903	9,090	•••	89	1,213	1,730	15,870			·				72,457
	Cotal for	1928	30,825	32,069	•••	1,099	6,785	5,004	1,64,880	***			. ""			3,00,961
	Berar,	19:7	97,184	35,024	,	1,253	7,323	6,671	2,19,144						-	
	,	(1928	5,22 338	1,23,093	3,631		41,989	·			 -	1 010			*** :	3,61,599
1	Grand	ı (5,221	ZT'898	36,725	5.10.476 †85.888	23,524	"	1,018	752	***	***	12 66,967 †85,818
•	· Tota	1. 1927	5,17,567	1,28,595 ude Rs, 120	ا يخ1	ſ	39,289	35,491	1 4 4 4 1 1 1	37,768	•••	507	2,044			14,12,243

Note.—" Allowances" include Rs. 120 on account of Advisory Committees and Rs. 297 on account of Opium Enquiry Committees.

* Cost of ganja and bhang purchased for all districts in the Central Provinces and Berar.

† Cost of opium supplied to States.

† This includes salaries and allowances: Distillery Expert, Superintendent Excise Crime and their establishment (total Re. 29:114).

	Man	ufacture Numb	e of liquer of—	101	1	Number o	f whole	esale li	cense
Name of district.	Breweries.	Government distilleries.	Private distilleries.	Outstills.	Country spirits.	Liquors other than commercial spirits, imported or manufactured in India and classed as foreign liquor,	Commercial spirits including denatured spirits and medicated wines.	Opium.	Ganja
1	2	3	4	5	6	7	8	9	10
Nagpur Rhandara Chanda Wardha Balaghat	***			8	I I I I	***		***	***
Jubbulpore Saugor ubbulpore Division Damoh Seoni Mandla	*** *** *** ***		1		1 1 1 1	I	***	•••	•••
Nerbudda Division Betul Chhindwara Hoshangabad Narsinghpur Nimar	169 700 180 480		**		I I I		***		
Chhattisgarh Divi- Raipur Bilaspur Drug	•••		***	33	1 1 1	***	***		<u></u>
Total for Central 1928 Provinces. 1927		2 2	1	66	18				-
Berar Division Amraoti Akola Buldana Yeotmai	***			68	18 ————————————————————————————————————		***		
Total for Berar { 1928		1	; ; ;	:]	4	<u>1</u>			- <u>:</u> -
Grand Total \ 1928		3	<u> </u>	86	22	2			<u></u> -
1927	••	3	ī	68	22	- 3			

MENT III.—(IMPBRIAL.)

for the year 1928.

for the sa	le l		ļ			Country	liquors,	•	; 4
ioi the sa	····	, -	[Numb	er of shop	s licen sec	lafor retail	sale of-	
			system	system	system			liquors	liquors
-	•	Number of tappers licenses.	distillery	distillery	outstill		***	Other country fermented liquors (pachwai, etc.) (ordinary licenses).	Other country fermented liquors (Home brewing licenses).
	. •	of tapp	pirits under (permanent).	under oraty),	under inent).	Fermented tari.	Unfermented tari.	country rai, es).	Sountry b brewing
Charas,	Bhang.	Number	Spirits under (permanent)	Spirits under (temporaty),	Spirits unde (permanent).	Fermen	Unferm	Other coun (pachwai, licenses).	Other (Home
. 11	12	13	14.	15	16	17	18	. 19	20
	•••	175	106			57	_ ***		***
•••	***	15 245	90 156		14	9 40		***	***
***	***	270	60	***	4	115			
***		•••	85				•	• •••	•••
		16	106		i————				:-
***	***	3	32	•••		3 2	***	***	
•••		***	1				***		•••
***	· ••	***	94			•••	***	***	***
	\ <u> </u>	·	139		63				
***	•••	5	115			5	•••	***	j
***	147	20	137		ļ	14	***	***	
***	***	6	58 25	1	***	2	***	***	:::
	4	10	90		:00	4	***		
								-	57
	***	5	115	***	33	3	1 =0	***	
	***	2	100		6	1	•••		•••
		773	1,650	<u></u> -	116	256		- - 	
•••		752	1,754		122	261			
		I 13	78			55	••	***	
•••	***	66 	88 72	***	***	30	•••	***	,
		84	113	. "		25			
		293	351			114			
	•••	309	362	***		1 20			
		1,066	2,001		116	370	·		
		1,06;	2,116	•	122	381			***

				;	For tail licenses	eign —Nu	'	or sale			
Name of d	strict.	Malt liquors only.	Forgan liquors to be consumed to on premises and on and off premises.	Foreign liquors to be consumed off premises.	Liquors in hotels, restaurants, boarding-houses and clubs and refreshment rooms and stalls other than railway refreshment rooms (excluding canteens).	Liquors in canteens,	Liquors in railway refreshment or rooms, dak bungalows, dining cars and steamers.	Liquors in temporary refreshment stalls (including other temporary licenses for foreign liquors).	Foreigh liquors—all other special	Rectified spirits and medicated wines (Drugvists' permits).	S Nenatured spirits.
Nagpur Division	Nagpur Bhandara . Chanda .	1	***	5 1		2	2 I	26 		20 2	21. 6 4
	Wardha .	··		1	•••		1	***	•••	3	7
Jubbulpore Division	Saugor . Damoh . Seoni .	• •	***	7 2 1	2	12	4	146	5	14 1	18 7 2 4 3
Nerbudda Division	Betul Chhindwara Hoshangabad Narsinghpur Nimar		•••	1 3 3		2	"1 2 "1	: : 0:	 	 1 2 3	3 5 15 6 9
Chhattisgarh Division.	1 n-m		***	1 2 1] ;	***		3.	8 9 2
Total for Central Provinces.	}	3	1 8	32 30	4	17	17	181	26	50 42	132
Berar Division	Amraoti Akola Buldana Yeotmal		***	2 1 1	***		"" "" "		2	4 1 7	14 17 13 8
Total for Berar	{ 1928			4		<u> </u>	1		2	13	52
	(1927	. 2	- <u>- </u>	36	4	17	1		2	8	56
Grand Total	}	···	8	31	4	15	18 	181 165	12 	!	184

MENT III.—(IMPERIAL.)

for the year 1928.—(Concid.)

lumber of	shops licen	sed for reta	il sale of—	Reta	ail licenses—N	lumber for sa	le of—
Raw-opium.	Ganja.	Charas.	Bhang.	Opium and its preparations for medicinal purposes only. (Ordinary Uruggists' permits.)	Morphia. (Special Druggists' permits,)	Hemp drugs for medicinal purposes only. (Druggists' permits.)	Cocaine, (Druggists' permits.)
31	32	3 3	34	35	36	37	38
45 35 47 26 35	40 34 33 26 35	600 000 000 000 100	4 3 	6	8	### ##################################	
36 30 15 33 21	49 35 19 32 27	950 940 940 940 940	4 4 2 1 1		***		3 1
20 28 38 18	20 25 32 19 28	7.0 200 400 410	3 1 5 3 4	**** *** *** *** *** ***	000 000 000 000 000	909 114 016 118	
72 67 57	63 64 48	***	4 4 1	649		***	***
652	629		48		9		9
55 59 62 48	33 37 36 33	**** *** *** ***	1 2 1	2 1	5	443 _ 444 444 144	4
224	139	***	4	3	2		
238	146	•••	4	2			- 11
876	768		52	14			11 8
934	833	•••	53	11	5		

•			•	Country	spirits.	-
	No. 11 of About a			Issues in imper	rial gailons.	
	Name of district.		At strength of 65° U. P.	At strength of 60° U. P.	At strength of 45° U.P.	Equivalent at London proof of the total of columns 2, 3 and 4.
•	t		2	3	4	5
		-				4
ļ	Nagpur	**	57.397		6,521	23,676
~ · ·	y Bhandara	•••	***	. 38,243	576	15,614
Nagpur Division.	Chanda	•••		111,329	***	44,532
	Wardha	•••	18,105		•••	6,337
	Balaghat	••• :		56,300		22,520
Jub- bulpore Division.	Jubbulpore			57,913	<u>.</u>	23,16
		-			`	; 23,10

-						7	-9-										
						•	<u>:</u>					-	_		Foreign liqu	iors.	,
		*0						ost			eta i		 	I :	mported liqu	Ors.	
		***	ate	s of iss	ne bu	ce.	price per L. P. gallons.			P. P.	ce p gall	er ons.	Spirits in imperial gallons, London proof.		Wines in imperial gallons.	liqi impe	ait uors in erial
_	•	,		6				7			8		_	9	10	_	11
F	₹ 5.	a.	p.				Rs.	a.	р.	Rs.	a.	p.			-		
•	23 19	2 6	0	Issue	price	area) ,	11	8		14 11 to	0					
	11	14	0		- 15		1	an 11	id 3		5 to	0	-	2,537	43	1 2	29,023
- (9	14 14 1 10	0 0 0	٠	11 11 12	*** **	} :	8	o	37 26 16	8 4 14 5	0 0 0	}	242	1	3	5 7 7
		14	0		n					33	to 12 0	0 0					
	5	10	o		J P	•••	ſ	11 and 11	3	18 8 15	to	0	 	132	1:		110
	4. 23	· 1	0		11	•••	<u> </u>		8	5	10 to 8 7	0		•	 		
}	23 19	6	0		"		{	11 and 11		(5 ¹ } 38		ٔ	}	252	11		197
{	14 11	I 14 15 12	0 0 0		99 19 19 2) 15	•••	} .	_	0	38 30 22 9 5	9 0 8 6 2	0 0 6	}	27	***		20
(16	14	0	•	",		 }			22	8 to	0) 				
 	14 I1	6 14	0		11 p2] ;	II and II	8	26 22 18	to	0 0 0	}	2,065	488	17.	235
-	6	14	o		31	•••	'	II	3	9	8	°				•	
ļ	. 4	6	0		,,		j			15		زا					

'STATE Consumption, rates of duties

					Country	spirits	***
	*	·	٤		Issues in impo	erial gallons.	
	Name of district.			At strength of 65° U. P.	At strength of 60°	At strength of 45° U. P.	Equivalent at London proof of the total of columns 2, 3 and 4.
	1		-	2 .	3	4	5
	1 9 - 2		1				
	Saugor Damoh			***	6,213 871	55	2,516 . 3‡8
Jub- Lulpore Division. {	Seoni	•		***	3 0,306	. ***	12,122
(Con- cld.)	Mandia	4		***	166,727	***	66,691
. Y			-				
	Betul			•	128,985	. 186	51,231
						-	•
. !	Chhindwara	•	1		6n #20		
· Ners	· ·			• 44 P	67,720	•	27,088
budda d	:	:				1	
	Hoshangabad			***	12,648	695 ***	\$1059
-	Narsinghpur	, ž			3,701	•••	. 1,480
Ç	Nimar						.
	in i			14,982	22,645	1,277 2371	115,284
·				<u> </u>	[::	,

*For definition of area, †This includes issues of O. P. spirit Represents the

			j			F	oreign liquors	·
		· .	1	Cost	Retail	. 1	mported liquo	rs.
*Rat	es of	ssue price.	. ;	price per L. P. gallons	price per L. P. gallons.	"Spirits in imperial gallons, London proof.	Wines in imperial gallons.	Malt liquors in imperial gallons.
		6		7	8	9	10	11
s. a.	р.			Rs. a. p.	Rs. a. p.			•
16 14	0	21		}	20 0 0	234	15	. 15
14 .6 18 2	0)) 19	74.	1 1 11 3	34.11.0	. 28	9	1
12 8	0	<i>1</i>)	••	} 180	26 4 0	} }	l ·	
3 13	0	J) 19	•••	S. T. O. O.	(5 10 0)		
6 14	0.	11])	IS 0 0]		
	•			1 3 8 0	₹ 16 14 0	74	17	15
3 12	0	91 .	••	<u> </u>	5 10 0]		
<u> 3</u>	0	11	•••	J	3 12 0			
16 14	_ _	,,		b '	C 22 8 0	J		
8 12	0	11	•••	1 8 6	11 4 0	80	10	17.
				ار ، ،	18 12 0	it		-
3 12	ο .	,, "	***	ĺĺ	18 I2 0	ו		
9 6	0	31 33	•••		1 15 0 0	1		•
	•	"			18 12 0			
				{	and		· }	
				180	27 4 °	161	71	200
				1	28 2 0	i I	ł	٠.
5 0	0	, ,,	••	[]	9 6 0 5 12 0	}		
3 12	0	9)	**		ii to i		1	•
				lj l	1 7 8 0	Į į		
16 14	0	1))	780	233	* 42	4,110
7 8	0	"	***	186) to 37 8 0	S 3	•	
4 1	0	19,		2 1 11 8	2 6 0	5	j	454
15 10	0	"	•••	and]	\ "	***	
11.14	0	ii	***	1 11 3	(18 12 0 18 12 0	·	j	
121 14	0	,,	***	li.	to]]	_]	
19 6	ŏ	17	•• !	1 8 6	37 8 0 4 18 12 0	378	40	. 1,101
16 14 14 6	0	. 11 11 ·	#* 11	lí	11 4 0 	1		
14 O	Ö))] [13 2 0	j · }		

vide column 2 of Statement IX. issued for fortification. consumption of 25° U. P. spirit.

		-		Country	apirits.					
		100	Issues in imperial gallons.							
	Name of district		At strength. of 55° U. P.	At strength of 60° U. P.	At strength of 45° U. P.	Equivalent at London proof of the total of columns 2, 3 and 4.				
-	ī		2	3	4	5				
5		1			· · · · · · · · · · · · · · · · · · ·					
1			24		, -					
	•			:		,				
	-	• .			· -	•				
	Raipur		344	78,512		31,425				
4	₹.	•			•					
•				•						
			- (
		٤.				* - * <u>-</u>				
Chats- tisgarh • Division,	: :	•	•		• .	•				
Division,					. -:	· ·				
	Bilaspur	**	***	54,006	7,596	25,7 80				
		٠				-31,				
,		*		•	·	*				
		•				,				
	*.	•		-	.					
	Drug	****		45,589	444	18,235				
		•		•	· •	ر دوری چر پینس				
* -				_	, ,	- 				
Total for Province	T928 Central	••	90,484	880,807	16,025	393,096				
	1927	•••	91,351	866,382	18,081 †326	389,223				

For definition of area, †Represents the

•				Foreign liquor	5.		
•	Cost	Retail	Imported liquors.				
*Rates of issue price.	price per L. P. gallons	price per L.P. gallons.	Spirits in im perial gallons, London proof.	Wines in in in mperial gallons.	Malt liquors in imperial gallons.		
6	7	8	9	10	11		
Rs. a. p.		Rs. a p.			•		
(17 3 o Issue price area		27 12 0 to	7	•	•		
11 14 0 ,	1118	20 10 0		83	88		
960 ,	} and	18 12 0 16 14 0	524	03	. ' •		
780 ,,		1 13 2 0			•		
5150 ,	J	(780	ر ا .				
16 14 0 "	=	30 0 0		•	÷ .		
5 to 0 "		7 8 0	593	110	1,750		
410		5 10 0 to			•		
1.		690					
	ין	26 4 0	J 1				
(12 8 0), 8 12 0),	,,	13 2 0	51	17	211		
5 T5 O H		7 8 0			-		
(4 ì o ,,	ز 		7,571	1,369	£5,959		
				3,524	58,467		
	***		7,316	, ,,,,,,,,			

vide column 2 of Statement IX. consumption of 25° U.P. spirit.

Consumption, rates of duties

	-		Country spirits. Issue in imperial gallons.							
	_									
	Name of district.		At strength of 65° U.P.	At strength of 60° U.P.	At strength of 45°	Equivalent at London procf of the total of columns 2, 3 and 4.				
	1 -	 	2	3	4	5				
•				-						
	Amraoti	•••	46,009	1,388	•••	16,660				
	Akoia		45,329	***	***	15,865				
Berar Division. {	Buldana	•11	33,922	184	644	12,227				
	Yeotmai	-	94,659		•••	†33,132				
	<u>,</u>									
Total for 1	1928 Ветат		2,19,919	1,388	641	77,884				
•	1927	•••	176,114	992	1,066	62,626				
Grand To	1928		310,403	882,195	16,669	470,970				
	1927		267,495	867,374	20,047 ‡326	451,849				

*For definition of area †This includes ‡ Represents the

and prices for the year 1928.—(Contd.)

			F	oreign liquors	•		
	Cast	Reta I	Imported liquors,				
*Rates of issue price.	Drice per	price per L. P. gallons.	Spirits in imperial gallons, London proof.	Wines in imperial gallons,	Malt liquors in imperial gallons,		
6	7	8	9 -	10	11		
Rs a. p.		Rs. a. p.	·		***		
23 2 0 Issue price area. 21 14 0	1 12 9	48 10 0 42 14 0 38 8 0 21 8 0 17 2 0	762	- 69	<i>7</i> 15		
23 2 0 " 21 14 0 " 18 12 0 "	1 12 9	47 2 0 42 I4 0 34 5- 0	} 747	17	16		
(21 14 0 ", 18 12 0 ", (16 14 0 "	} I 12 11 and 1 12 9	47 2 0 to 21 8 0	} 174	2	123		
23 2 0 ,, 19 6 0 ,, 16 14 0 ,, II 14 0 ,,	1 12 9	55 4 0 29 12 0 10 42 8 0 25 8 0 10 0 17 0 0 19 2 0		s-19	434		
***	•••		1,683	88	1,005		
•	***		1,261	108	920		
***		111	9,264	1,457	56,955		
	***		8,577	1,632	59,387		

vide columns 2 of Statement IX.
issues of O. P. spirit issued for fortification.
consumption of 25° U.P. spirit.

				Foreign l	iquors.	Commercial		
Name of district,				Liquors manu India and as foreign	classified	Rectified spirits in imperial gallons.	Ocnatured spirits in imperial gallons.	
				Spirits in imperial gallons, London proof.	Mat liquors in imperial gallons.			
	, i			- 13	13	14	15	
					_			
[Nagpur	•	•••	3,229	27,791	25	9,738	
	Bhandara	,*		54	509	. 180	289	
Nagpur { Division.	Chanda		•••	23	***	***	322	
	Wardha		•••	48	,	1	568	
	Balaghat		·	16		9	176	
-	Jubbulpore		,,,	628	47,522		2,750	
1	Saugor		••.	58			340	
Jubbul-	Damoh		••.	12	•••	4	112	
pore - Division.	Seoni			. 	, 	••	117	
	l L Mandia			8		,,,	. 6 2	
,	Betul			<u>-</u>			69	
Ner-	Chhindwara	•	•••	23	•••		104	
budda Division.	Hoshangabad		 .	409	116	••	483	
•	Narsinghpur	÷	•••	***	•••	***	100	
	Nimar -		•••	99		16	133 684	
•								

MENT IV.—(IMPERIAL.)

and prices for the year 1928.—(Contd.)

spirits.			Opium a	nd other drugs		
	Issues, in seers of excise opium.	Retail sales in seers of other opium (e.g., Punjab grown, Punjab Hill States and Malwa.	Wholesale pi to retail (per s	rice of opium vendors	Average retail price of opium (per seer).	Sales of morphia in ibs., oz. and grs.
Medicated wines in imperial gallons.			Ccst price.	Duty.		
16	17	18	19	20	21	22
			Rs. a. p.	Rs. a. p.	Rs. a. p.	Lbs. oz. grs
180	1,364	·	26 0 0 and 23 5 0	59 0 0 61 11 0	180 0 0	2 10 0
4	922		,,	,,	210 0 0	• •••
***	443	•••	n	,,	120 0 0 to 480 0 0	
7	' 895		· ,,	,,	185 0.0	
***	1,424		J I	,,	150 O O	•••
93	728	•••	,,	13	160 0 0	1 2 195
•••	288	•	") 3	160 0 0	***
8	101		10	91	200 o O	***
1	719		, t	10	180 0 0 to 200 0 0	•••
3	556	***	,,	2)	140 0 0.	
	225		,,	1)	180 0 0	•••
.	644	i	,,	D	160 0 0 to	
14	429 (a) 20	•••	91	11	190 0 0	•••
***	750		» ,	. ,	160 0 0	444
35	375	•••)	13	150 0 0 to 180 0 a snd 160 0 0	***
				İ	300 0 0	

	•		Forign liquors.		Commerica	
			Liquors manufactured in India and classified as foreign liquors.			
Name of district.					Rectified	Denatured
			Spirits in imperial gallons, London proof.	Malt liquors in Imperial gallons.	spirits in imperial gallons.	spirits in imperial gallons.
	1		12	13	14	15
			-			
	Raipur		10			684
Chhat- < tisgah- Division.	Bilaspur	•••	49	•••	***	828
	Drug	•••	8	•••	10	135
Total for Central		•	4,675	75:313	70	17,594
Provinc	es. { 1927		4,171	96,172	51	16,199
	Amraoti	***	797	•••	2	1,823
Berer Division.	Akola	••-	487	- otá		2,185
	Buldana	45-	168		19	690
	 Yeotmal	•••	•4*	- 144		6 .6
Total for	(1928		1,452		21	5,314
r (viai 101	Berar }		1,070	-,		4,424
	1928		6.127	75,313	91	22.908
Grand	Total. 1927		5.211	96,172	53	20,623

MENT IV.—(IMPERIAL.)

and prices for the year 1928.—(Contd.)

spirits.		•	Opium and oth	er drugs.		
Medicated	Issues in seers of excise opium,	Retail sales in seers of other opium (e.g., Punjab grown, Punjab Hill States and Malwa.	Whole sale p to retail (per	price of opium vendors seer).	Average retail price of opium (per seer).	Sales of morphia in lbs., oz. and grs.
wines in imperial gallons.			Cost price.	Duty.		
16	17	18	19	20	31	22
]			Rs. a. p.	Rs. a. p.	Rs. a. p.	ibs. oz. g
16	2,583 120 (a) 2,620	•••	26 0 0 and 23 5 0	59 O O 61 11 O	165 0 0	•••
29	1,259 195 (a) 530	***	29	"	210 0 0	:
	1,674		,,		155 0 0	
393	15,379 315 (a) 3,170	•••	•••	•••	649	3 12 19
378	16,271 302 (a) 3,215			•••	***	0 2 19
56	2,536	**	26 0 0 and 23 5 0	£9 0 0	140 0 0 to 180 0 0	1 7
5	2,323	•	19	,	180 0 0	0 4
. 5	2,141	•••	2)	,,	150 0 0 to 160 0 0	•••
. 10	1,113	•••	. 19	79	210 0 0	***
	8,113			•••		1 :1 6
52	8,775	···			***	***
469	23,492 315 (a) 3,170			•••	•••	5 7 195
430	25,046 302 (a) 3,215	.,,	ige			0 2 19

STATE
Consumption, rates of duties

		-						Opiun	л а па
N	ame of district.			Chai	as.			_	Gan
•			Sale in seers.	Cost price per seer.	Duty per seer.	Retail price per seer.	Sales in seers.	Cost p	
	1	- -	23	24	25	25	27	2	<u> </u>
					. [:		Rs. a	. р.
. 1	Nagpur Bhandara Chanda		***	••• •á• •••	609 PSp 497	150 17 816	1,4!5 848 418	2 	
l l	Wardha Balaghat	•••	***	141	dee deb	994 994	1,037 1,392), (1	
	Jubbulpore	•					1,153	91	
Jubbul- pore { Division.	Damoh '		161 Ph.	***	***	**	3 ² 4 227 678	, ,	,
· ·	Mandla		***				542	,	,
	(Betul	***	,		•••		268	,	,
•	Chhindwara	•••	 			***	€67	,	,
Ner- budda Division.	Hoshangabad	•••	•••	•••			(b) 370 (b) 20	,	,
Division.	Narsinghpur	••		. •••		***	349		
_	Nimar	••		••		***	494		k)

MENT IV.—(IMPERIAL.)

and prices for the year 1928.—(Contd.)

orepara-	Cost price per seer. 32 Rs. a. p. 2 0 0	Duty per secr. 33 Rs. a. p. 5 0 0	Retail price per seer. 34 Rs. a p. 20 0 0 25 0 0	Sales of cocaine in lbs., cz., and grs. 35 Oz. grs. 2 388
565 33 182 19	Rs. a. p.	Rs. a. p. 5 0 0 ""	Rs. a p. 20 0 0 25 0 0	Oz. grs.
565 33 182 19	2 0 0	5 0 0	20 0 0 25 0 0 	.2 388
19	1) 1) 1) 1) 2)	11 21 29 21	20 0 0 20 0 0 25 0 0 20 0 0	0 273£
40	11 11	37 37 22	20 0 0	100
75	n	79	20 0 0 to 25 0 0	
		75 "	75 "	75 n n n 20 0 0 to 25 0 0

				•					Opium and		
					Cha	ras.		Gan			
N ·	ame of d	istric t.	-	Sale in seers.	Cost price per seer.	Duty per seer.	Retail price per seer.	Sales in seers.	Cost price per seer.		
	1			23	24	25	26	27	28.		
Chhat-	Raipur		***		144		{	1,235 152 (b) 640	Rs. a. p		
tisgarh d Division.	Bilasput Drug	•	•••		***		{	1,443 125 (b) 400 864	} "		
T-4-1 6	Cautani	1928	wp.1				{	13,724 277 (b) 1,060	}		
Total for Provin		1927	•••	•••			{	14,715 345 (b) 1,190	}		
	Amraot	i	•••		***			1,858	280		
Berar Division	Akola		•• •				***	1,256	,,		
2.4.3.0	Buldana	ı						820) 12		
•	Yeotma	i .	•••		***	.***		939	, ,,		
Total for	Berar	1928	•••			***	***	4,873	_ <u></u>		
		1927	**	849	***	.***	***	4.517	·		
Grand	Total ·	1928				,,;	{	18,597 277 (è) 1,060	}		
. 2		1927	**		•••	***	{	19,233 345 (b) 1,190	}		

Note:—(1) Issues to States
(b) Issues
(c) The figures for 1928 shown in columns 11 and 13 include 83,787 Bulk gallons
(3) The figures for 1928 shown in column 12 include 333 Proof gallons
Coccine

Balance on 1st January 1928 Received during the year up to 31st December 1928

Total Sales

Balance on 31st December 1028

other drugs.

ja	.	•				Bha	ng.	:							
•	Duty per seer.	Retail price per seer.	Sales in seers of bhang and its preparations.		st pri		Duty se	y pe	rr	Re'a	il pr see	cocaine Oz. ar		oz. an	s of in lbs., d grs.
-	29.	30	31		33.		3							. 35	5
•	Rs. a. p.	Rs. a. p.	. 121	R	. ą.	p.	Rs.	a.	p	Rs.	a.	p.	<u>-</u>	Oz.	grs.
	47 8 o	8: 0 0	5 (b) 50	}	2 0	0	5	0	0	20	٥.	0		***	•
	,	100 0 0	57 40 (b) 30	}	1>			. 37		25	0	o		**	•
_	*1	19	32		,,,			21		20	٥	0		٠.,	
	•••	{	13517 45 (b) 80	}	44			154					 	5	325 ¹³
-	***	{	1,181 05 (b) 120	}	•					, ———— 				3	2071
_	47 8 o	{ 70 0 0 } to }	204	 	2 0	0	5	0	0	{ 20 30	o to o	0	}	o	414
	52	83 0 0 65 0 0	45		1;			11		25	0	0		0	90
	1)	70 0 0 0 1 100 0 0	17		15			"		15		0			
-			266	 	 			. <u>"</u> 						:	667
_			153		- -	_								***	
	616	· {	1,783 (b) 80	}				•••	-					6 3	392‡1
		{	1,334 65 (b) 120	}					-					3	2071

are shown in italics.

Account. Lbs.

o 0	oz. 2 13	grs. 328 ‡ 104 ‡
0	15	433 ₹0
0	6	39278
0	9	401

duty free.

of beer for consumption by troops in Nagpur, Jubbulpore and Hoshargabad districts. issued direct to regiments on payment of duty.

Imports and exports of excisable articles of different descriptions from (b) in bond

								In
,		<u> </u>						Duty
Description of excis- able articles.	From B	ombay.	From C	alcutta.	From F	unjab.	From V	Jnited inces.
•	Quanti- ty.	Amount of duty.	Quanti- ty.	Amount of duty.	Quanti-	Amount of duty.	Quanti- ty.	Amount of duty,
~ I	2	3	4	5	. '6	7	8	9
		Rs.		Rs.		Rs.		Rs.
Spirits (London proof)	6,673	1,38,792	1,830	26,084	•••	•••	51	595
Wines	801	6,996	438	3,871	•••	•••	4	36
Malt liquor	45,951	22,943	7,2 2	3,476	31,532	15,766	48	24
Spirits manufactured in India.	571	***		•••		•••		
Mait liquor manu factured in India.	-		,		27,300	13,630		***
Rectified spirits	49	688		,,,	•	***	23	
Denatured spirits	10,604	•••	6,626		, 541		123	
Medicated wines	446	2,011	49	366		***	•••	
	\]]	
Total .	65,097	1,71,430	16,225	33 797	58,832	29,416	219	655

MENT IV-A,-(IMPERIAL).

and to other British Indian Provinces (a) on payment of duty and in 1928.

ports.			<i>,</i> 			Ex	ports.			•
paid.					Duty	paid.		1	n bond	
From (Central dia.	Т	otal.	T	0	Т	otal.			[
Quanti- ty.	Amount of duty.	Quantity.	Amount of duty.	Quanti- ty.	Amount of duty.	Quanti-	Amount of duty.	To-	To-	Total
10	11	12	13	14	15	16	17	18	19	20
	R3.		Rs.		Rs.		Rs.	-		
594	•••	8.554	1,65,471			***				
744	•••	1,243	10,903		•••	100	***		***	
***	***	84,813	42,209		***		412	. ***		•••
•••' •	•••	573	•••			, .	•••			****
,	•••	27,300	13,650				***		••••	
***	•.•	72	688	•••	 	•	, ""	***	*	244
309		17,662	*45			***	44.	•••	•••	80 0 -
***		495	2,3 7 7		•		•••	•	***	***
) 								-	
. 309	100	1,40,712	2,35,298		700	***	**	•	""	

Number of shops and incidence of consumption

-			Area i	n square	miles.	Populati	on (in the	ousands.
Name of district.			Out-still system.	Distiller	y system.	Out-still system.	Distiller	y systen
			Out-s	Urban.	Rural.	Out-s	Urban.	Rural.
1			2		3	4	5	
Nagpur I handara Chanda Wardha Balaghat		•••	1,151	49 17 12 32 4	3,785 3,606 8,149 2,404 3,553	7	223 41 32 65 7	570 677 622 379 504
Jubbul- Saugor pore d Damoh Division. Seoni Mandla		•	2,159	23 18 5 2	3,88) 5,041 2,813 3,214 2,894	 87	135 62 15 13	611 466 272 336 290
Ner- Betol Chhindwara Hoshangabad Narsinghpur Nimar		•••	414 41 41 414	11 14, 3 5 32	3,958 4,564 3,678 1,971 4,195		17 27 51 24 63	3 17 465 394 291 333
Chhat- Raipur tisgarh { Bilaspur Division, { Drug	· ·	***	2,385 285	10 3 2	7,323 7,615 4,428	162 	56 24 11	1,175 1,208 738
Total for Central Provinces	{ 1918 1927	30-	5,980	249	75,880 75,783	2 64 268		9,6 3 8
Berar Amraoti Akola Division, Buldana Yeotmal		•••	***	23 42 57 17	4,681 4,017 3,658 5,202	874 641 134	77 50 65 32	751 704 639 717
Total for Berar	(1928	•••		139	17,628		264	2,811
	! 1927 ————	•		139	17,628		25;	2,811
Grand Total	1928	***	5,980	388	93,508	264	1,139	12,50
	1927	••	6,077	388	93, 111	268	1,139	12,505

and taxation during the year 1928.

Number	of	square	miles	per	shop.
--------	----	--------	-------	-----	-------

årea.	Distille	ry area.] : 	· .		anja.		aras,	i	Bhang.
Out-still	Urban.	Rural.	Urban	. Rural.	Urban	Rural.	Uzban.	Rural.	Urha	in. Fura
6		\ 7		8		-' <u></u> -	,	0		
	3.2	41'1	3.8	118'3	3.8	140'2				
•••	4.3	41.0	43		4'3	120'2	***	***	12	' '
82'2	3.0	53 [.] 6	6.0		60	300.0			3	•
•••	. 2,3	41.2	6.4		6.4	114'4	•••	***	. 10	
•••	4.0	42.3	4.0	101,2	4.0	101.2		•••	. 4	· .
•••	2'3	40°5	2.6	7.7	2'9	94'9		•••	5	8
•••	2.6	157.8	30		2.0	136.0	•••	***	[6.	0 3,94
•• (5.0	9.9	5.0	_	5'0	156.3	•••	***		0 2,813
34'3	2.0 4.0	31.0	2'0 4'0		2°0 4°0	103.7	***	*** '	2'	. 1
343						194 3			4	0
•••	4.7	34.1	47	226.0	4'7	226.9	·	•••	71	3,858
***	3'5	34.3	4.7	182.6	4.7	237.5	•••	***	14	
**.	0.4	72'1	0,1	1186	0,1	117'1	••• [- 184	0.5	1 - , -
***	1 3 6 4	93'9	10.0	155,4	160	131.4	***	*** 1	16.0	
		49 4		- 133 +			<u></u> -	— .		
72.3	2'5	600	3'3	1407	3',3	16:18			5.0	4,853.5
	1'5	54.8	3.0	115'4	30	120'0	***		3.0	2,538.3
47'5	2.0	44'7	20	79.0	2·0	91.5	•••	•••	2'0	
51.6	3'2	48.3	3.7	139.9	3.8	145'4			6.9	6,821.7
4)*8	3.0	45'4	3.6	130.6	3.8	131-8	···		6.3	9,095'6
-	5.8	63.3				156.0			23.0	***
***	7.0	49.4	7.7 8.4	90°0	7.7 8.4	126.2	***	•-	21.0	
•••	114	55'2	1114	640	11.4	119'3			57.0	***
. 54	5'7	47'3	57	115.6	5*7	173'4	***	***	***	
	810		8'7	81.8	8.7	143'3			34-8	***
	77	. 52'9	 i		-			<u></u>		
	7.0	51.2	-8 <i>7</i>	79'4	87	135.6			34.8	
51.8	4.0	49.1	4.7	125.4	4.7	145.0		***	9.7	8,290.7
49.8	3'7	46.1	4.6	117'2	4*7	132.5	 - -		88	11,054'2

Number of shops and incidence of consumption

	•	•			•	Number	of shops p	er 10,000	
	Name of dis	trict.		Со	untry spir	it.		-	
	Traine or dis			Out-still	Distiller	y area.	Opium.		
u.	<u></u>			атеа.	Urban.	Rural.	Urban.	Rural.	
	1			12	1	3	1	‡	
Nagpur Division.	(Nagpur Bhandara Chanda Wardha Balaghat	***			0.6 1.3 0.9 1.4	1.6 1.3 2.4 1.4	0.6 1.0 0.6 0.8	0°6 0°5 0°7 0°7	
ubbul- pore Division.	[Jubbu!pore Saugor Damoh	***	•		0.7 I·1 0.7 0.8 I·1	1.6 0.5 2.8 4.8	0.7 1.0 0.7 0.8	0'4 0'5 0'5 1'0	
Ner- budda Division.	Betul Chhindwara Hoshangabad Narsinghpur Nimar	*** *** ***	**************************************	***	1'8 1'5 1'4 1'7 0'8	3'2 2'9 1'3 0'7 2'6	1'8 1'1 1'4 1'7 0'3	0'5 0'5 0'6 0'5	
	Raipur Bilaspur Drug	•••	11	4,4	0.8 0.8	0,0	0.8 0.8 0.8	0.2 0.2 0.9	
	Fotal for Central Pro	vinces	{ 1928	4.0	6,0	1.6	0.8	0.6	
			(1927	4.6	1,0	1.7	0.8	. 0.6	
Berar Division	Amraoti Akola Buldana Yeotmal	812 60 66-	•		0°5 0°7 0°8 0°9	1.0 1.2 1.2	0°4 0°6 0°8 0°9	0°7 0°8 0°9 0°6	
-	Total for	Berar	1928		0'7	1'1	0.6	°'7	
	***			4.0					
	Grand 7	[otal	†	4.6	0.9	1.6	<u>0.7</u>	0.4	

MENT V .- (IMPERIAL.)

and taxation during the year 1928.—(Contd.)

of popu	lation.					Consu gallon	mption pe s or seers	r 100 of (to two p	the population	tion in lecimals)
G:	anja.	Cha		Bha	Bhang.		Opium,	Ganja.	Charas.	Bhang.
Urban.	Rural.	Urban.	Rural.	Urban.	Rural.	(distil- lery area).		1		
:	15	1	6	 	17	.18	.19	20	21	22
0.6	0'5			0.3		2.99	0'17	0.18		0.04
1'0	0'4			0.4		3.17	0.13	0,13		***
0.6	0.2	1		1		6.81	0'07	0.00		•••
0.8	0'7			0.5		1:37	0.10	0'21		0'04
1'4	0'7			1.4		4.41	0.38	. 0'27		• • • • • • • • • • • • • • • • • • • •
6.6	0'7			03		3,11	0.10	0.12		0.03
1.0	-0.6		.,,	0.2		0.48	0'05	0.00		***
0.7	0:7			0.7		0.13	0'04	0.08		. 614
-0.8	0'9			0.8		3'47	0.31	0'19		***
1,1	0.2			1.1		22.30	0.19	0.10	***	:
1.8	0'5			1.3		14'08	0.06	0'07		0.01
11	0.2	!	i	0'1		5.20	0'13	0'14	}	0.01
14	0.6	•••	***	0.8	••	1,14	0.10	0.08	***	0.01
1.7	0.2	•••		6.8	•••	0.47	0.54	0.41		0.03
0.3	0.8	•••		0.3	0,1	3.86	0.03	0'12.		0.01
										
0'5	0.4			0'4	***	2.25 -	0.10	0.00		10'0
0.4	015		•••	0.4		2.00	0.10	0.15		***
0'9	0.0	•••		0.0		2'41	0.73	0.11		0'04
							 -			
0.8	0.6			0.4		3'72	0'14	0.13		0,01
08	0'6	•••	•••	0.2	••	3.68	0.12	0'14	-	0.01
0.4	0.1	·				2.01	0'31	0.13		0.03
06	0.2	•••	•••	0'2	•••	2.00	0.50	0.19		*44
6.8	0.5	•••	•••	0.3	•••	1'74	0 30	0.13		***
0.0	0.4	:-	•••			4.42	0.12	0.13	•••	***
			·							
0.6	0'4			0.3		2'53	26	0,16	 .	0.01
o•6	. 0'4	4	•••	0.3	\$00 °	2.04	0.50	0.12	·•• -	***.
0.7	0.2		•••	0.4		3.45	0.17	0.13		0·0i
0'7	06			0,1	~~~	3'31	0.18	0'14	···.	(O)

· • · · ·		-			Ave	rage taxa	tion per p	roof gallo	on or see
	Name of district	•		Country	spirit (di area).	stille ry		Opium.	
			-	Duty.	Vend fees.	Total.	Duty.	Vend fees.	Total.
-	1		- -	23	24	25	26	27	28
			İ				,		<u> </u>
	Nagpur			17:38	81.70	26.08	6101	06.50	157'21
	Bhandara			10.44	8 76	19'20	60.80	86.04	147 74
Vagpur	Chanda			5.77	3'34	6,11	€0.03	67.59	128.51
Division.	Wardha			18 72	10.33	28.05	6o 8g	75'07	135.66
(Balaghat		_ .	5 01	3,33	8.34	60.97	56 32	117.29
	Jubbulpore			12'9),	4'18	17.17	61.82	49,14	110.00
Jubbul-	Saugor		•••	12.03	8'26	23.58	59,12	45° i	104.24
pore 🚽	Damoh		•••	16,41	10'41	20.82	59'14	62.87	12201
Division.	Seoni			4*53	3.12	7.68	61.01	46'19	107:20
	Mandia			1'32	0.91	2.26	60.99	35:5	96.14
	(Betul	- "		3.96	2 63	6.20	60.69	66.11	127'10
Ner-	Chhindwara		• }	4'90	3.08	7.99	óo:92	6101	124'93
budda	Hushangabad		•-	11.30	7:49	18 88	60 92	49'69	110.01
Division.	Narsinghpur		••	11'87	4.88	10.75	60.73	58.25	ò 8.ò8
	(Nimar		-	13.89	6.93	20.81	60.32	77:30	137.65
Chhat-	(Raipur	•	.,	6.14	2.57	8·71	60.13	60.00	
tisgarh	Bilaspur		~	4.16	303	7 49	60'81	62 9 7 87 95	123'09 148'76
Division.	(Drug			3.11	1'28	4'39	60.78	50 54	111.2
			-						
		(1928		6.45	3.63	10'07	62 .14	6, 3,	125.11
Total for	Central Provinces	" { 1927		6.40	3'92	10'32	53 49 .	60.80	114,50
		<u> </u>	_			, 			
	(Amraoti		[17.57	11.83	20'40	60'42	73.38	133.80
Berar	Akola		.	1 8 .30	11'22	29 58	59.03	72.34	133.00
Division.		•	•••	17.14	12'11	29 25	58.7	66 55	125.2
	(Yeotmal			13.82	7.01	20.83	616	81.18	142.21
. •	•	(1938		16'07	9°70	25'77	59.73	point.	100100
Total for	Bernr	}				; -	! -	72'36	132'09
**		C 1947	•••	17'24	12.03	30.12	53.83	66.80	1 20.68
					·				
Grand	Total	1928	•••	8.04	4.63	12.67	60.41	87 - 11	127.59
		we 1							

MENT V.—(IMPERIAL.)

and taxation during the year 1928.—(Concld.)

	Ganja.			Charas.			Bhang.		Average to Excise rever per head of population (based on C umn 48 of Statement 1	nue f ol-
Duty.	Vend fees.	Total.	Duty.	Vend fees.	Total.	Duty.	Vend	Total.		
29	30	31	32	33	34	35	36	37	38	
-	-			•					Rs. a.	1
47'52	34'24	81.76		•••		2,00	4.67	9'67	1 8	3
47 52	36 42	83'94	•••		••-	2.00	16.66	21.00	0 12	
47'48	28 45	75 9.1		~••	. •••	•••	٠.,	•••	0 13	•
47.54	25 21	72.75	***	***	***	2.00	6.18	11.48	1 3	
47'51	25.80	73'.33		•••		2.00	6.28	11.28	0 15	<u> </u>
47'58	34 65	82'23			•••	5'04	6.97	13,01	0 13	3
47.51	32'4↓	79'95	•••	***	101	500	11.00	16.00	0 3	
47 59	31 50	79'03		**	444	2.00	25'00	30.00	0 2	
47.53	26 93	74.16	•••			5.00	14'17	19'17	0 11	
47'49	26.5	7374	_	***	• •	2.00	8.16	13.19	0 12)
47.57	22.43	70'00				5.00	6.18	11.18	1 1	
47'50	24'81	72'31	•••		***	2.00	8.75	13.75	0 12	
47'61	27 95	75'56		***	***	2.00	4'39	9.39	0 7	
47'52	34 43	(1.95		***	,	5'07	7.43	12'50	0 7	
47.50	26.4	73.91			***	5.00	12.00	17.60	ı î	
— — i					- 					_
47'63	28.76	76'39			j	5*00	10.45	15'45	0 9	,
47'51	34.14	81'65			•••	5.00	11'14	16'14	0 7	
47 39	15 03	62'41		***		500	3'28	8.28		1
		İ								
47 53	20.08	76.61	,,	***		5'01	7.00	12'01	0 11	10
42 49	28.10	70'68				4'96	0.00	13.96	0 11	1
471.49							4 90	10,01	1 6	_
47'48 47'54	27'91 25'14	75'39 72'68		* ***	***	5'14 5'00	5'02	10'02	1 4	3
47'50	25.53	-72.73	***	***	424	2.00	18.71	23'71	1 1	;
47'63	30.01	78.54	***	•••	•••	•••	•••		. 1 5	
47'53	27.00	74.86				2,11	5.80	10.01	: 4	
	27.33						11.84	16.84	1 3	_
42'51	30.22	73'08				2.00				
47.53	28.62	76-15		for	•••	5.02	6.83	11.85	0 13	9
43 50	28.75	71'25			•••	4'96	11.61	. 16.57	0 13	-

STATEMENT VI.

Statement showing Demand, Collections, Remissions and Balances in respect of Retail License Fees during the year 1928.

		,	Cent	ral Provin	ices.				Berar.		
•	Head of Excise Revenue.	Demand.	Collec-	Remis- sions,	Balance still to be realized.	Percent- age of balance to total demand.	Demand.	Collec- tions.	Remis-	Balance still to be realized.	Percentage of balance total demand.
	, 1	3	3	4	5	6	7	8	9	10	11
		Rs.	Rs.	Rs.	Rs.	Rs.	Rs.	Rs.	Rs.	Rs.	Rs.
Foreign	for the year under report	91,933	91,930		3	•••	32,205	32,205	•••		
liquor.	Arrears for preceding years	.	***					•••	•••		***
Country	For the year under report	15,01,956	14,93,682	47	8,227	0.2	7,54,520	7,52,973	1,117	430	4.
spirits.	Arrears for preceding years	(a) 37,848	21,910	6,021	9,917		6,2 99	2,001		4,295	
	(For the year under report	2,07,041	2,06,600		441	0.3	1,16,918	1,15,954		964	· o·3
Tari	Arrears for preceding years	(b) 2,40.1	1,718	451	235	***	6,740	4,499	1,591	850	
2 :	(For the year under report	9,89.332	9,82,6 9 6	502	6,134	6.6	5,83,529	5,82,815		714	0.1
Opium	"{Arrears for preceding years	(c) 7,692	6,677	627	388	***	6,225	4.311	1,814	100	1
. .	(For the year under report	3,97,722	3,95,687	195	1,840	0.2	1,32,555	1,32,232	ş ve	323	0.3
Ganja -	Arrears for preceding years	(d) 5,494	3,059	400	2,035	ļ` 	4,683	991	2,919	773	

Bhang and Majum.	For the year under report . Arrears for preceding years .	10,545		10	544	•••	18	19525			***
Cocaine	For the year under report . Arrears for preceding years .	,	55	•••		*** .					***
Total	For the year under report Arrears for preceding years			754 7,499	12,575	o·5	16,21,262 23,965	16,17,714	6,124	2,431 6,018	0.1
	Total for 1928	32,52,12 	5 32,14,652	8,253	29,220	0.8	16,45,227	16,29,537	7,241	8,449	0.2
Total	For the year 1927 Arrears for preceding years.	33,56,05		587 2,169	37,516 16,216	1'1	16,26,725	16,11,230 88,071	639	14,856 9,109	0.0
	Total for 1927	34,26,47	33,69,983	2,756	53,732	1.6	17,31,076	16,99,301	10,810	23.965	1'4

⁽a) Deduct — Rs. 99 credited but not reported in 1927.
(b) , — Rs. 94 credited but not reported in 1927.
(c) Add + Rs. 54 wrongly shown as collection in 1927.
(d) Deduct — Rs. 52 credited but not reported in 1927.

· · · · · · · · · · · · · · · · · · ·		. [- . ·		-		Α.
			Smug	gling.				_
			(a)	(b)	•		-	
Name of d'strict	•		From foreign territory.	From out- still to distillery area and low duty to high duty area.	Illicit distil: !ation.	Illicit manu- facture of tari.	Dilu- tion.	Using false mea- sures,
1			2	3	4	5	6	7
Nagpur Bhandara Chanda Wardha Balaghat [Jubbulpore			 14 	15 3 14 3 12 15 	38 86 149 25 159 34 26 159	7	8 27 29 11 14	12 13 5 3 8
Nerbud- Chhindwara da Divi- Hoshangabad sion. Narsinghpur Nimar		***	1 2 7	8	343 13 1 42	•••	16 2 1	7 4 ₆
Chhat- Raipur tisgarh Bilaspur Division. Drug			23 81 20	7	23 7	***	33 24 19	5 9 4
Total for Central Provinces .	1928		179	122	1,274		256	101
Berar Ak la Division. Buldana Yeotmal			3 3 2		24 43 38 76	****	9 12 7 16	16 5 2
Total for Berar	{ 1928		8 38		181	1	44	29
	(1928			-	1,455	8	300	. 130
Grand Total	(1927	- ••		·	· 	5	295	133

MENT VII.

Opium Laws reported in the year 1928.

Liquor.	-	. •			В.—	Intoxicati	ng drugs.	•	
Other o	offences.		H	emp dru	gs.		Co	caine.	-
				Other o	ffences.	,			
By licen- sees.	By persons other than licensees.	Total.	Illicit cultiva- tion of ganja.	By licen- secs.	By persons other than licensees,	Illicit pos- ses- sion of co- cains.	Un- licen- sed sale of co- caine.	Smug- gling of co- caine.	Total.
8	9,	10	11	12	13	14	15	16	17
97 32 241 63 76 73 19 5 56 91 80 7' 28 85	13 11 13 14 5 10 4 6 2	174 165 476 112 285 161 30 6 109 309 268 456 65 16	4 4 5 2 1 3	21 13 18 7 12 26 17 10 7 5 ——————————————————————————————————	46 66 33 36 52 35 11 1 4 21 8 17	*** *** *** *** *** *** *** *** *** **	**** **** **** **** **** *** *** *** *	100 100 100 100 100 100 100 100 100 100	67 23 21 11 22 83 53 23 15 11 13 12 33 31 20
103	8 9	²⁴⁷	2	31 42		 	***		44 41 564
1,'07	146	3,392	36	293	235		·	- 	
2 48 47 39 277	5 6 23	3,393 310 116 89 422	3 2 3	7 ² 8 16 57	26 p 6 2 3 7				8: 12 22 67
611	3+	937	11	153			***		182
569	27	931	19	1 49	2 1				191
1,918	180	4,329	47	446	253				746
2,010	173	4,324	18	5 19	288	1	···		919

				C	C.—Opium	ı.	•	
						Other o	offences.	
Na	me of district.	Smug- gling of opium.	Posses- sion of opium in excess of the legal limit.	Sale of duty- paid opium without licence.	Offences relating to madak.	By licen- sees.	By persons other than licensees.	Total.
		18	19	20	31		23	
		1 -	⁻ -		\	<u></u>	<u> </u>	,
Nagpur Division.	Nagpur Bhaodara Chanda Wardha Balaghat	1	13 11 4 8	2 3 2 1 5	15 2	31 19 61 12 31	***	6: 3: 6; 2.
	Jubbulpore Saugor Damoh Seoni 9	12 1 5 12 4	111,	1 4 t	43 12 11 20 8	1	5 26 1 3	
Nerbudda Division.	Chhindwara Hoshangabad Narsinghpur	20 7 24	2 8 !!	3	 4 I 2	6 12 14 21 8	***	2 3; 4 3.
	Bilaspur .		26 27 34	6 4 2	9 7 2	43 70 60	2	8: 11; 9:
Total for (Central Provinces {	8 (9	191	29	53	482	3	82
· -		7 141	184	32	33	530	4	91
Berar Division.	Akola Buldana	2	19 12 8 18	3 2 1 3	3 11 5	134 21 53 138	 3 	16 4 6 16
Total for B		2	57	9	19	346	3	43
		. 2	.	7	19	305	3	41
Grand T	(1928) otal √			38	72	828	6	1,26
	1	143	262	39	52	855	7	1,35

MENT VII.


Opium Laws reported in the year 1928.—(Concld.)

·	Keautta or bi		the year 1928	·•	Details of	opium cases.
Nu Prose- cuted.	mber of perso	Im prisoned.	Amount of fines imposed.	Amount of rewards paid to informers, captors, etc.	Total num- ber of opium cases in which convictions were obtained.	Quantity of opium seized
			÷ •			
25	26	27	28	29	30	31
			Rs.	Rs.		M. S. T.
155 115 218 65	150 93 193 53 186	27 32 31 15 26	3,357 3,613 5,657 1,381	2,295 2,793 1,906 1,084 2,263	23 14 5 11 16	0 0 48 0 0 33 0 0 4 0 0 36
143 56 26 53	· 121 49· 19 45	19 6 	7,265 3,910 1,116 520 2,190	2,280 457 238 574	10 17 3 12	0 1 47 0 0 75 0 0 9
196 391 72 36	153 320 63 31	16 . 12 . 8 9	5,770 13,035 2,713 790 2,837	2,085 3,811 5,757 809 737 1,353	3 15 21 16 23	0 0 10 0 0 3 0 0 11 0 15 20 0 1 71 0 28 1
131 222 194 97	96 175 170 80	6 21 1	4,307 5,503 2,338	956 1,338 685	35 37 30	0 0 33 0 0 60 0 0 50
2,606	2,187	252	74,922	31,421	299	1 12 5
2,521 94	2,097	237	74,347 2,720	28,820	328	2 18 71 0 1 17
89 77 150	73 71 169 131	21 29 47	2,310 2,211 2,437	1,955 648 1,730	25 8 24	0 0 41 0 0 11 0 0 22
410	3 14	121	9,678	5,304	81	0 2 11
492	404	160	84,600		380	1 14 16
3,016	2,531	373	86,864	35,491	430	2 25 75

STATEMENT No. VIII.

Cultivation of Ganja in the Nimar district and transactions at the Khandwa Ganja Store-house in the year 1928.

				Quantity of		Amount	of cleaned	l ganja is	sued to—	Quantity			
Number of cultivating licenses granted.	Area for which granted.	Area under cultivation.	Balance at the begin- ing of the year.	unclean- ed ganja deposit- ed during the year.	Total columns 4 and 5-	Central Prov- inces and Berar.	Feudatory States, Central Provinces.	Other Prov- inces.	Native States outside Central Prov- inces.	of refuse des- troyed and dry- age.	Total ol columns 7 to 11.	Balance, i.e., column 6 minus column 12.	Pompulsa
]	2	3	4 .	.5	6 .	7	8	9	10	11	12	13	14
			Mds. s.	Mds. s.	Mds. s.	Mds. *•	Mds. s.	M ds. s.	Mds. s.	Mds. s.	M ds. s.	M d3. s.	
42	54'37	55'17	469 7	1,454 6	1,923 13	495 39	***		••• 	890 16	1,386 15	:36 38	
		.1		·			-						
				.		_					ļ		
		ļ											
					8/		ĺ						



Country Spirits—Consumption, license fee demand, issue price rates, incidence of taxation and rates of retail price for the different areas under the supply system of for the year 1928.

\ District	rict. Name of area.		Consumption in	License fee	Inci licen dem	of s e f	ee	prie	sue ce p	er		axa	tion	cidence per pr for the	oof		(in annas) (One-sixth	etail price per bottle of a gallon) U.P.
			gailons.	{demand.	per gal	pro llon,			illon			evio ear		Year reg	un		Urban.	Rural.
3	-	2	3	4		5			6			7			8		9	10
				Rs.	Rs.	a,	p	Rs.	a.	p.	Rs,	a.	р.	Rs.	а,	р.	Aonas.	Annas.
		Nagpur and Kamptee towns	1 1,177	1,33,100	11	14	6	23	, 2	0	34	6	9	35	0	б	6 dram at 30 3 dram. at 16.	}
Nagpur	- 	Twenty shops in Ramtek and Saoner mining area.	7 ,3 57	25,445	3	7	4	11	14	٥	16	4	7	15	5	4		14 to 18 [or 65° U. P., 20 for 45°
		Rest of the district	5,142	41.966	8	ı Ş	0	19	6	0	31	3	6	28	5	•	32	U. P. 24 to 32 for 65°
	Ì	Bhandara town and surrounding	956	15,400	16	I,	9	16	14	١٥	35	7	10	32	15	9	41	U. P.
		Gondia town and sorrounding villages within a radius of three miles.	739	7,200	, 9 1	£1 1	13	ıб	14	•	38	6	5	26	9	11	37	•••
Bhandara		Low duty area in the Sakoli tahsil.	719	1,815	2	8	5	5	10	0	ō	14	t	8	2	-5		11
•		Five shops in the Gondia tahsil and six shops in the Sakoli tahsil.	1,256	5,075	-4	0	8	9	I	•	11	3	11	13	ı	8	•••	, 18
•	u	Rest of the district	11,944	1,07,220 {	8	15	8 }	1 t	14	0	20	5	0	20	13	8	•••	28

윩		(Warora and Chanda town shops	2,816	24,700	8 12	١ ا	16 14 0	3	I	3	0	25	10	4	28 to 36	*** /
NAGPUR			Rest of the Warora tabsil and shops round Chanda town.	3,536	24,645	6 15 .0	5	16 14 0	2	8 :	lo I		23	13	6	•••	24 to 32
ٳٞ	:		Rest of the Chanda tabsil and Brahmapuri tabsil.	8,647	46,48o	5 6	,	10 15 0	. 1	7	9 1	٥	16	5	اه	***	16 to 20
ĺ	Chanda	{	Garchiroli tahsilkhalsa excepting south-eastern portion.	6,778	27,190	4 0 4	١	5 10 0	1	9	0	5	9	10	2	***	9 to 16_
			Northern Zamindaris of the Garchiroli tabsil, Sironcha tahsil khalsa and the rest of the district under supply system.	22,755	40,961	1 12 9	,	4 1 0		5	(1)	9	5	13	9	***	6 to 8
 		ĺ	Wardha, Arvi, Pulgaon and Hinganghat towns.	1,728	29,050	16 13 0	•	23 2 0	4	8	14	٥	39	15	٥	46 to 50	,
į	Wardha	`₹ !	Rest of the district	4:609	34,416	776	;	19 6 o	3	I	1	5	26	13	6	3,2	24 to 40 for 65°
'	,	ļ	Balaghat town	650	6,000	938	3	14 1 0	2	7	0	8	23	4	8	3 1	. U. P.
	Balaghat	₹	Baihar town	552	1,600	2 14	5	' 5 15 O		•	•••		8	13	5	411	Io
4			Rest of the Baihar tahsil	14.278	14,487	10	,	3 12 0		4	13 1	ı	4	12	3	•••	5 1
	L -	j,	Rest of the district	2 ,010	53,090	178	3	11 14 0	. 1	7	2	8	19	6	8	***	24
	•	ſ	Jubbulpore town high duty area	16,892	70,700	4 3 (,	16 14 0	2	I	3	4	21	Ţ	0	22 to 24	22 to 24
DIVISION	[:		Murwara town high duty area		. 5,750	6 5 8	3	14 6 0	2	2	9	4	20	11	8	- 24	•••
	Jubulpore		Kundam tract in Jubbulpore tahsil.	990	1,397	15	,	4 6 o		5	. 0	•	.5	12	7	***	7
UBBULPORE			Patan tahsil, Jubbulpore tahail, excluding the Jubbulpore town area and Kundam tract and the western portion of Sihora tahsil.		14,939	7 4 :	;	11 14 0	1	7	0	5	19	2	3	•••	110 to 24
<u> </u>			Bargi tract and the rest of the district,	2,322	4,751	200		6 14 0		8	3 4	•	8	14	9		. Io to 16

=

STATEMENT IX.

Country Spirits—Consumption license fee demand, issue price rates, incidence of taxation and rates of retail price for the different areas under the supply system for the year 1928.—(Contd.)

		,		Consump-	License	Incidence cf license fee	Issue price per	taxation	idence of per proof for the	Rates of re (in annas) (one-sixth of	per bottle of a gallon)
	Distri e t.		Name of area.	proof gallons.	fee demand,	demand per proof gallon.	proof gallon.	Previous year.	Year under report.	Urban.	Rural.
	<u> </u>		2	2	4	5	6	7	8	9	10
,					Rs.	Rs. a. p.	Rs. a. p.	Rs. a. p.	Řs. a. p.	Annas.	Annas.
	Saugor	{	Saugor town, the shops surround- ing Saugor town, Khurai, Etawah and Bina towns of the Khurai tahsil.	_	17,964	8 3 3	16 14 0	29 10 8	25 1 3	24	28
		\	Rest of the district	327	2,289	7 0 0	14 6 0	18 14 4	21 6 0	, 26	28
	Damoh	 .	Damoh town	318	3,625	10 6 8	18 2 0	29 ±0 10 	28 8 8	37	***
		(Seoni town shops	751	10,300	13 11 5	12 8 0	21 2 3	26 3 5	. 28	•••
	Seoni	{	Rest of the Seoni tahsil except four shops.	3,300	18,536	5 9 10	10 0 0	13 15 3	15 9 10		16 to 20
			Lakhnadon tahsil and four shops of Seoni tahsil.	8,072	9,236	1 2 4	3 12 0	5 2 10	4 14 4	***	6

	:	ſ	Mandla and Nainpur towns	1,961	12,800	. 6	8	5	1 6	<u>.</u> 14	. Φ,	_]]	, 13 1	lo	6 j	1	3 (5 5	. 18[
	Mandla .		Chhabi, Bichhia and Ghugri tracts in the Mandla tahsil Mehdwani und Shahpura tracts in the Niwas tahsil and portion of Dindori tahsil.	49,469	36,415	o	9	10	2				3 ,	2	5	2	2 12	2 10		фх
ļ			Rest of the district under supply system.	15,261	18,511	1	3	5	3	12	0	, ,	5	ľ	•	. 4	1 15	5 5	***	6
	Betul	·	The Betul headquarters circle except the Gochi and Mardwani shops, the Multai tahsil, except Ratera, Dunawa and Bordehi tracts, and the Bhainsdehi tahsil except Tapti Valley shops and Khomai shop.	17,241	69,645	4	0	7	8	12	. 0	1	14	7 1	o	12	2 12	3 7	16 ta 20	12 to 20 ·
	•		The Khomai shop (on the Amraoti border).	208	605	. 2	14	6	16	14	. 0	2	2 1	15	۰	, 15	9 12	: б		24
Ì		į	Rest of the district	33,782	61,300	1	14	5	3	12	0	ļ*	5 1	13	3	٠. و	; ; 10	5		. 0
NERBUSHA DIVISION:			The Bhatodia and Lawaghugri tracts, Khireti, Bijora and Bilawar shops and the Jagirs, excluding Pagara and Lahgad- wa tracts.	13,410	20,957	t	9	0	3	21	Ò		Š,	o	8		5 5	5 0	•••	5½ to 8
			The Ambara tract of the Sausar tahsil.	3,472	11,225	3	3	9	5	O	0		7	4	۰	`	3 3	3 9	-	8 to 10
	Chhindwara	- 4	The Khalsa area of the Amarwara tahsil and the rest of the Chhindwara tahsil, the Pagara and Lahgadwa tracts of the Jagirs, the Khamarpani tract and the villages of Junnor Dawami, 'Junnor Bistsala and Jamai Ryatwari.	6,991 i	34,661	4	15	4	Ş	6	i·o	1		11	2		4	5 4	20 for sale in bulk 29 to 30 in bottle.	14 to 18
 		-	Rest of the Sausar tahsil and Mangruli shop of the Ambara tract.	3,215	15,265	4	12	0	11	. I4	. 0	,	19	3	7	16	5 10	0	20	18 to 20

Country Spirits—Consumption dicense fee demand, issue price rates, incidence of taxalion and rates of retail price for the different areas under the supply system for the year 1928.—(Contd.)

	District.	Name of area.	Consump- tion in proof	fee	Incidence of license fee demand	Issue price per proof	taxation	cidence of per proof n for the	(in annas)	etail prices per bottle of a gallon) U.P.
			gallons,	demand.	per proof gallon.	gallon.	Previous year.	Year under report.	Urban.	Rural.
_	1	2	3 .	4	5	6	7	8	9	10
	,			Rs.	Rs. a. p.	Rs. a. p.	Rs. a. p	Rs. a. p	Annas.	Annas.
		Hoshangabad, Itarsi and Harda town shops and five rural shops adjoining them and the Pach- marhi town shop.		18,380	12 15 5	16 14 0	28 6 1	29 13 5	35 to 40	24.
	Hoshangabad	Bori Range (Sohagpur tahsil) three shops,	235	145	0 9 10	4 1 0	4 7 5	4 10 10		8 to 10
Division (Concild.)		Three shops in Kesla tract and Kaida shop.	536	1,145	2 2 2	7 8 o	976	9 10 2		12 to 16.
<u>)</u>	Į	Rest of the district	2,870	18,238	6 5 8	12 8 o	17 5 5	18 13 8	28	18 to 25
'ISIOM	Narsinghpur {	Narsinghpur and Gadarwaia towns.	632	3,380	5 5 7	15 10 0	23 8 9	20 15 7	22 and 26	
ă	(Rest of the district	848	3,841	486	11 14 0	16 14 4	16 6 6	23 to 24	16 to 22
,	Ş	Khandwa town shops	1,439	18,700	12 15 11	21 14 0	30 6 3	34 13 11	32	
ļ		Four shops surrouning hand- wa town.	360	1,450	4 0 5	19 6 0	28 o 1	23 6 5	Pes	32

		-	Burhanpur town and Lalbag	1,063	141200	13 5	8	21 14 0	4	4 11	_ g ¹	35 3	ֈ 8	28 to 32	
i		,	Four shops surrounding Burhan- pur and three shops in the Burhanpur tahsil on the Khandesh border.	: °	5,605	6 8	8	19 6 0	. 28 	8 12	4	25 14	8		24 to 28
, 	Nimar	{	Kanopur, Beria and Burnd tracts.	1,466	5,407	3 41	0	500	; 12	2 12	2	8 11	0 1	***	12 to 4
			Rest of Burhanpur tahsil	2,338	12,215	5 3	7	16 14 0	30	0 1	11	22 1	. 7		24-
	,		Harsud tahsil excluding the Jubgaon tract and the shops at Bnigawa and Khar.	1,071	5,730	\$ 5	7	11 14 0	1 <i>6</i>	5 11	11	17 3	3 7	·	20 to 26
		į	Rest of the district,	€,690	37,775	,5 IO ·	4	14 6 o	2(D 3	1	20 σ	J 4		24 to 32
		(Raipur town and shops within five miles thereof.	3,612	24,000	6 9	5	17 3 0	2	3 12	2	23 15	; 5	291	
 			Bhatapara town and shops within five miles thereof.	384	2,250	5 13	9	11 14 0	16	6 8	11	17 11	. 9	22	
 		,	Dhamtari town and shops within five miles thereof.	1,544	10,400	6 1 ₁	9	IO O O	ri	5 11	6	16 11	! 9	24	•••
			Rural area of the Raipur tahsil and Baloda Bazar tahsil lying to the west of Mahanadi tiver.		9,665	4, 4	3	960		•••		13 10	, 3	•••	12 to 20
====	Raipur	 ₹	! , ,	3,033	17,180	3 11 (0	780	10	o 8	8	, 11 з	o .		
!		!	Rest of the district under supply system.	20.533	{	1 2	2	5 15 0		5 14	1	7 T	1 2		8
1	Bilaspur		Bilaspur town and fifteen villages surrounding it.	2,332	24,000	10 4	8	16 14 0	2	3 15	9	27 2	28	28	

Country Spirits—Consumption License fee demand, issue price rates, incidence of taxation and the rates of retail price for the different areas under the supply system for the year 1928.—(Contd.)

District.	Name of area.	Consump- tion in	License fee	Incidence of license fee demand	Issue price per proof	taxation	cidence of per proof for the	(in annas) (one-sixth	etail prices per bottle of a gallon) U.P.
2734.04		gallons,	demand.	per proof gallon.	gallon.	Previous year,	Year under report.	Urban.	Rural.
1	2	3	4	5	6	. 7	8	9	io
	•	Rs.	Rs.	Rs. a. p.	Rs. a. p.	Rs. a. p.	Rs. a. p.	Annas.	Annas.
	The Syong Kolga tract (comprising Patwari circles Nos. 16 to 19 of the Korba zamındari) and Polmi tract (comprising Circles Nos. 26 to 31 of the Pandaria zamindari).		815	0 4 10	1 14 0	г 14-3	2 2 10	***	
Division (Concid.)	The Uprora zamindari excluding the portion to the south of the Tan river, the Matin zamindari, Patwari circles Nos. 1 to 10 and 11 (with the exception of villages Negwahi, Andhi, Dumarkhera and Kudwahi), 12 13, 18, 16, 23 and 24 (with the exception of Anjni, Goraknpur, Jhagrakhar, Kanhari and Telumura Khurd) of the Pendra zamindari, Kartala and Chainpur shops (comprising Patwari circles Nos. 20 to 22 of the Korba		12, 9 89	1 5 2	4 1 0	5 3 1	5 6 2		6 to 7-

Синаттізоавн	zamindari), the Chandrapur circle; the Sakreli Hardi and Akalsara shops of the Janjgir tahsil (comprising Patwari circles Nos. 234, 235, 241, 243 to 248 and Lahanga and Sarwani villages of Patwari circle No. 242).								
	The rest of the Katghora tahsil, Sheotarai, Nirta, Parsada, Koni, Saraipali and Damonpur, seven shops of the Pandaria Lormi tracts, Pandatara (comprising zamindari Patwari circles Nos. 1 to 5 and 15 to 27 and Khalsa Patwari circles Nos. 1 to 6 and 8) and the whole of the Lormi Government forest.	<u>\$,844</u>	9,529	1 10 1	5 10 0	7 3 11	7 4 1	•••	•
	Nagwahi, Andhi, Dumerkherwa and Kudwahi of Patwari circle No. 11 (of Pendra zamindari) and Anjni, Gorakhpur, Ihagrakhar, Kanhari, and Telumurakhurd of Patwari circle No. 24 (of the Pendra zamindari) and the rest of the district.	5,056	31,1:6	6 1 11	8 12 0	12 7 10	14 13 11		14 to 2
j	Drug town	419	4,750	11 5 5	12 8 0	24 4 1	23 13 5	28	***
	Northern tract of Balod tahsil (15 shops).	2,687	3,685	2 5 11	5 15 0	601	7 4 11		*
Drug	Rest of Balod tahsil under supply system and thirteen shops of Bemetara tahsil.	13,102	11,659	0-14-3	4 1 0	3 12 3	4 15 3		•
	Rest of the district under supply system.	2,027	3,119	187	8 12 0	8 12 4	10 4 7		13 to 1

.1v.

Country Spirits—Consumption License fee demand, issue price rates, incidence of taxation and the rates of retail price for the different areas under the supply system for the year 1928.—(Concld.)

			Consum-	License tee	Incidence of license fee demand	Issue price	taxation	idence of per proof for the	(one-sixth	per bottle per bottle of a gallon) U.P.
Distric	: t.	Name of area.	proof gallons,	demand.	per proof gallon.	gallon.	Previous year.	Year under report.	Urban.	Rural.
<u>.</u>			3	4	5	6	7	8	9	10
		,	Rs.	Rs.	Rs. a. p.	Rs. a. p.	Rs. a. p.	Rs. a. p.	Annas	Annas.
ĺ		Amraoti, Ellichpur and Badnera town shops and the shop at Balgnon.	3,956	68,200	17 3 10	23 2 0	39 1 2	40 5 10	40 to 48	40 for 65° U. P.
,	· [Katkhumb shop in the Melghat taluq (to be supplied from Bhainsdehi Warehouse).	\$55	1,600	2 14 2	8 12 0	12 3 5	. 11 10 5	***	16 for 60°
Amraoti	,, {	Fifteen shops on Ellichpur- Morsi border and three shops of the Melghat (Chikalda, Dharmadoh and Gaulkheda).	2,07 L	17,875	8 10 1	1960	32 13 3	28 0 1	***	24 to 400 for 65° U, P.
		Rest of the Melghat except Chikalda, Dharamdoh and Gal- kheda shops.	2,965.	1 5,995	5 6 4	14 6 0	22 ,4 5	19 12 4	**	20
	Ч	Rest of the district	7,113	93,900	13 3 3	21 14 0	38 6 4	35 1 3	* ***	32 to 40
	וֹן	Akola town	2,27	41,000	18 об	23 2 0	35 5 O	41 2 6	36 to 40	28 to 40
Akola		Mangrul and Basim taluqs and six shops to the south of Pala-pur taluq.	5,58 ₂	43,070	7 11 5	18 12 0	27 10 11	26 7 5	40	24 to 40
	ij	Rest of the district	8,009	93,260	11 10 4	21 14 0		#33 8 4	36 to 40	26 to 40

BERAR	Malkapur, Khamgaon and Jalgaon talugs except two shops of the Malkapur talug on the Hyderabad border.	_	93,000	15 11	3	21 14, 0	39	7	8	* 37 9 3	40 to 44	28 to 40
Buldana	Mehkar and Chikhli taluqs except sixteen shops on the Hyderabad border.	3,453	43,350	12 8 1	10	18 12 0	31	12	9	31 4 10	40	24 to 32
	Sixteen shops of the Chikhli and Mehkar taluqs and two shops of the Malkapur taluq on the Hyderabad border.		10,900	3 13	2	16 14 0	21	11	6	20 11 2]]	20
	Yeotmal town shops	917	19,100	20 13	3	23 2 0	38	4	3	43 15 3	52	***
	Yeotmal circle and Ladkhed Lohi and Darwha Revenue Inspector's circle in Darwha	4, 135	45,600	10 4	6	1960	31	9	. 3	29 10 6	40	28 to 36
Yeotmal	Twenty-three shops within six miles of Yedlabad border.	7,877	20,405	2 9	5	11 14 0	16	2	4	14 7 5	•••	16 to 18
. i	Rest of the district	10'001	1,47,165	76	4	16 14 0	26	5 4	2	24 4 4	•••	24 to 32
							•		,			
				•	-		-					

Conviction for drunkenness in Municipal areas

+ + × - + + + + + + + + + + + + + + + +	1	•		ļ.,	
District.		Name of Municipa	ality.		Population as per census of 1921.
	ļ				
*	·]	.•			ı
				1	
		2			3
	اء	NY.			
	. !!	Nagpur Kamptee	•	:	t,45,193 20,226
		Ramtek	***	<u></u>	8,580
•	1 1	Umrer	•••		15,061
agpur		Katol *	1.1	•••	9,795
Δ1 ··=	- il	Mowad _	••	•••	4,795
	11	Saoner			7,078
	11	Kalmeshwar	•••	••	4,851
	L	Khapa		•••	7:510
, ,		Bhandara			13,399
,)	Tumsar	***		6,692
handara)	Pauni	***		10,481
		Gondia	661	44.	10,617
······································		Chanda		-	22,981
handa	· {	Warora	**	***	8,80 9
	- -	117 11		·	
• •	- !!	Wardha	***		16,044
•	- ! !	Hinganghat Arvi	•••	••	17,290
Vardha		Pulgaon .	•••	•••	1 *,248
•	íl	Deoli	•••	***	7,443
	- 11	*Sindi	•••	***	5,991
	——Ì			· ——- -	5:444
Balaghat		Balaghat	***	/ -	7,300
		Jubbulpore Jubbulpore Cantonment	***	•••	36,796
ubbulpore	}	Sihora		141	21,597
· •	- (Murwara	***	***	6,387
	<u> </u>	l —— —— —— —			19,682
	ſ	Saugor town	400	.]	28,571
	· .	Saugor Cantonment	•••	•••	10,748
Saugor		Khurai	••• 1	•••	10,748 6.078
	į	Deori Etawah	407	•∤	5,369
	Ì	*Bamora	***		9,226
		<u> </u>	- 		1,515
Damoh — —		Damoh			~15,296
Seoni	·	Seoni	***		12,772
Mandla		. Mandla			8,784
	(Betul	•••		6,954
Betul	}	*Betul Bazar	100		5. 7 73
	r	.¦ *Multai	* **		4,059

MENT X.

during the year 1928 and two previous years.

19	26.	1927	·•	192	8.
Number of persons convicted for drunkenness.	Proportion to 10,000 of population.	Number of persons convicted for drunkenness.	Proportion to 10,000 cf population.	Number of persons convicted for drunkenness.	Proportion to 10,000 of population.
4	. 5	6	. 7	8	9
73 11 3 3 1	5 0 5 4 4 2 0 4	132 5 2 2 7 1	9'1 2'5 2'5 2'3 9'8 0'9	1 1 2	8 4'
***	***	5		2	
30 26 2	3.5 7.3 	48 4	5.5 1.8	44 3 1	5′′
8 I	2·8 1·6 1·9	**** **** ****	**** **** *** *** ***	010 000 010 010 010	
	1'3		0.8		0.1
	2'3	4	• 4.6	1	1.
984 .	***	***		* ***	- ••• •••

STATE Convictions for drunkenness in Municipal areas

:			•		
District		Name of Munic	ipality.		Population as per census of 1921.
					3
hhindwara	{	Chhindwara Sausar	•••	::	13,383 5,318
· · · · · · · · · · · · · · · · · · ·		Pandhurna	···		8,611
I o shangabad	\ \ \ \ \	Hoshangabad Harda Seoni-Malwa Pachmarhi	***	, 10 100 10	12,048 11,077 6,004 4,568
ivanangavav	Ţ	Sohagpur *Itarsi *Pipariya	***	•••	7,053 7,007 3,213
Varsinghpur	{	Narsinghpur Gadarwara Chbindwara *Kareliganj	***	***	9,839 8,539 3,836
Vimar	` <u> </u>	Khandwa Burhanpur	***	***	2,170 26,803 35,916
Raipur	{	Raipur Dhamtari *Bhatapara	110	***	38,341 12,721 4,714
Bilaspur	`	Bitaspur	.,		24,295
Orug		Drug .		•••	11,274
Amraoti		Amraoti town Amraoti Camp Ellichpur city Ellichpur (Civil Station)	7*1 * 125		40,694 4,775 23,899 7,743
Akola -	{	Akola Akot Karanja Basim	**************************************	***	37,86 ; 16,887 13,645 10,970
Sulcare		Murtizapur Buldana Jalgaon Malkapur	***	99- 99- 99-	10,552 5,691 10,207
•	į	Khamgaon Shegaon	•••	•••	14, 94 7 19,963
Yeotmal	{	Yeo(mal Wun Digras			14,531 17,238 6,841 7,857
-	•		Total	-	11,39,777

MENT X.—(Concld.)
during the year 1928 and two previous years.

	. 19	2 6.			19:	27.		!	1938.		
per: conv for fr	ber of sons ricted unken-	Propo to 10,0 of popula	n 100 E	Numb pers convi for dru nes	ons cted nken-	Propo to 10,0 ol popula) 	Number persons convicte for drunk ness.	d	Propert to 10,00 of populat	0
4		5		6	· ·	7	. ———	8	_	9	
	••	•••	•		F	9 av	•	·	9 4	•••	6· 7
	••				1	•••	1.8 0.0	411	5		4° 0'
•	•	•••			1		1'4		, 		1'
·	•	896 897 846				, 440 448 444		*** *** ***		***	
•	1	***	0'3		3 2		1,1		3 2		0.0
	3 2		0.8	***	15	···	3'9		7 8		1'8 6'3
	3	· · · · · · · · · · · · · · · · · · ·	1.3		6		2'5		<u>'</u>		0.4
•••	9	***	2.2		5		0'9		4		0,0
***		• •••		•••	2	•••	· o·8		8 3	.49	3.3
	6	<u>-</u> ,	1.6	761	4	····	1.0	***	و	***	2'4
»•	2 2	······································	1.8		3		2.8		-	<u> </u>	0.0
***		***		154		405 405 444		*** *** ***		 	
		•••	0.6	····	-		0.6				1'4
***		***		·					- -	<u></u>	1'5
	187		16		262		2.3	2	5 4 '		2.5

				,	Foreig	gn spirits a
			S	old uuder sh	op licenses.	
	District.			On fixe	ed fees.	
				Sa	les thereunder.	
			Number of licenses.	Wines.	Spirits.	Beer.
<u> </u>	I ,		2	3	• 4	5
				Gals.	Pr. Gals.	Gals.
	(Nagpur	•••	6	38°	5,649	30,57
Nagpur '	8handara	•••	1	13	286 286	57
Division.	← Chanda	91	1	12	125	II
	Wardha Balaghat	**.	1	9	· 43	18
· · · · · · · · · · · · · · · · · · ·	(Jubbulpore		8	468	2,290 (a) 333	9,17
Jubbul- pore	Saugor	•••	2	13	267	6
Division.	∛ Damoh I Seoni	••		. 9	40	·
	Mandia	••.	1	17	81	15
	(Betual	•••	1	10	18	17
Ner-	Chhindwara	••	2	71	161	20
budda	Hoshangabad	•••	4	33	328	31
Division.	Narsinghpur Nimar	•••	. 3	36	451	79
Chhat-	(Raipur		1 1	18	507	55
tisgarh Division.	Bilaspur Drug	•••	2 1	109	638 58	1,73
	Central Provinces		36	1,278	11,200	44,85
			-		(a) 333	
	(Amraoti		2	69	1.559	71
Berar Division.	Akola Buldana			17 2	1,234	16.
DIAIBIOU.	Yeotmal	***	l i	2	330	
	Total for Berar	•••	5	88	3,123	909
	Grand Total	•••	41	1,366	14,413 (a) 333	45,759

^{*}These licenses were granted †Special ilicense (a) Issued to Regiments

1

23

75

230

26

27

265

312

12

12

312

..,

632

311

13

2,285

83,787

96

96

2,381 83,787

3:044

MENT XI.
and fermented liquors during the year 1928.

•••

•••

... 9

56

56

18

18

•••

fermented liquors. Sold under railway refreshment room, restaurant licenses. Sold under hotel or dak bungalow licenses. Sales thereunder. Sales thereunder. Number *Number of οf Wines. Spirits. Beer. Wines. Spirits. Beer. licenses. licenses. 6 8 7 و٠ 10 1 [12 13 Gals. Pr. Gals. Gals. Gals. Pr. Gals Gals. ı I 10 595 34 82 †1 *2 25,649 4 I 1 10 ... 5 . . . ••• ••• 1 2 15 ٠., I 46 18 2 _ 224 2 266 24 ... I 2 55,094 ••• ı 2 25 132 ... •••

117

•••

541

341

1

1

2

I

.1

1

1

16

I

1

17

*****16

*****2

9

4

2

1

32

41

32 41

•••

to Canteen tenants.

•••

...

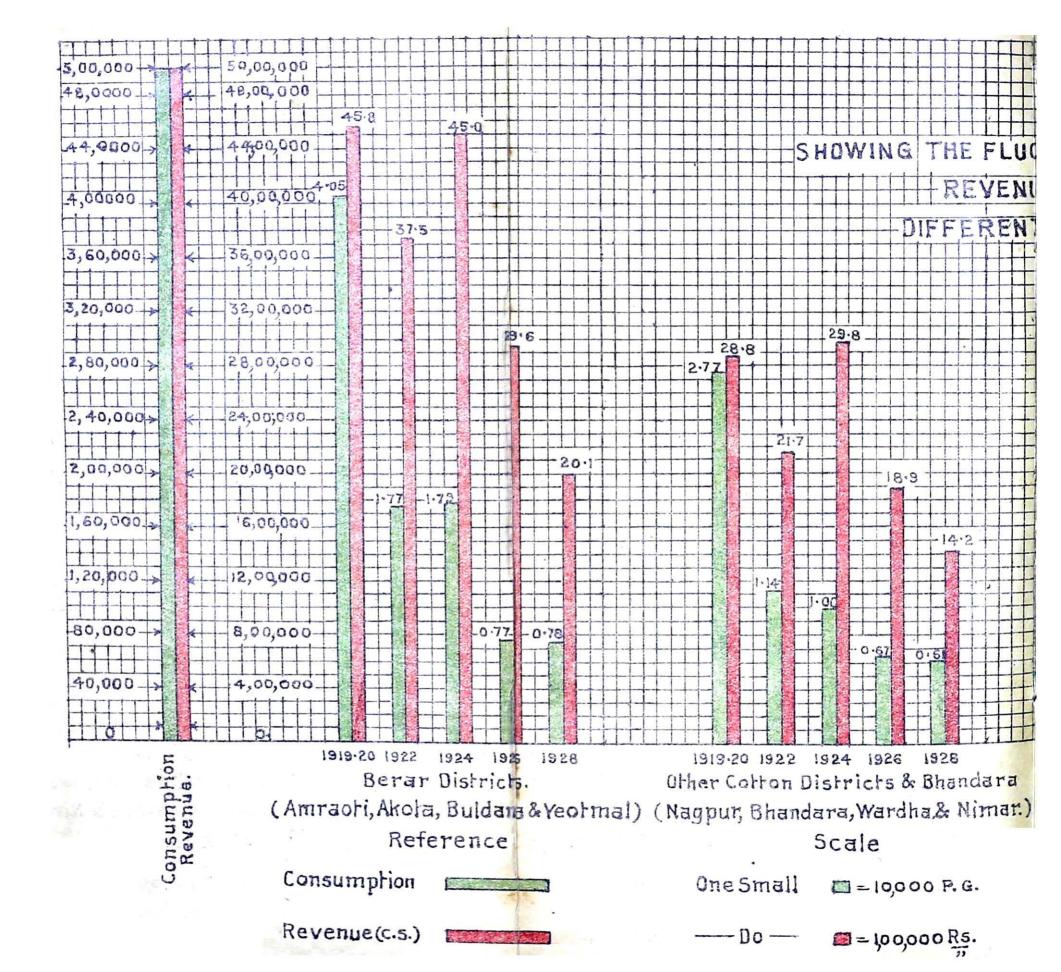
...

†i

4

to club

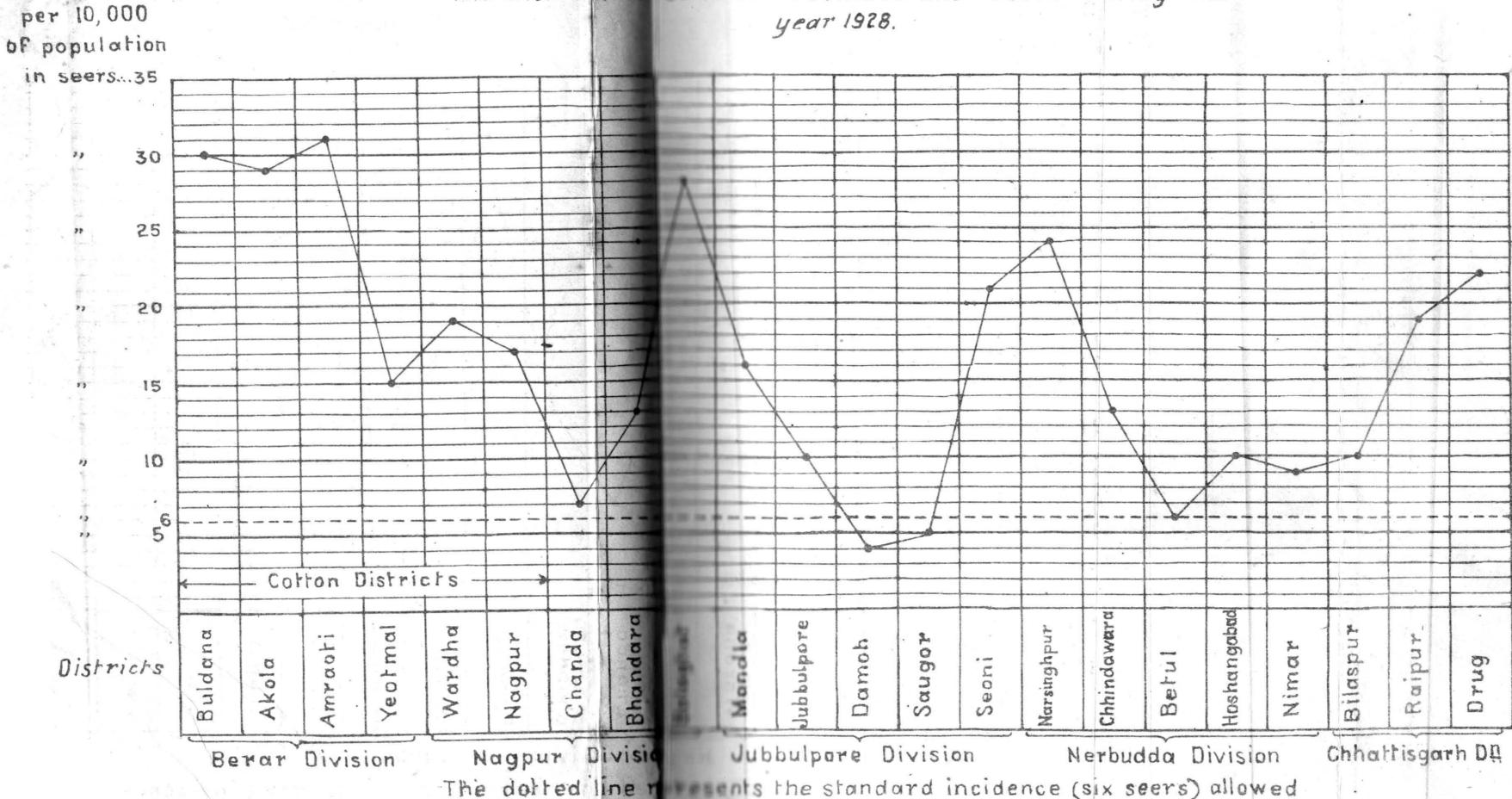
direct on payment of duty.



GRAPH

Showing the Consemption of opium in seers per 10,000 of population in the districts of Central Provinces and Berar during the year 1928.

Consumption



by the League of Nations.